

THE HARBOR DEFENSE RAM KATAHDIN.

A vessel which stands alone in its class, the first vessel of our new navy built solely to be used as a ram, and one which is laid out on original lines as compared with work in a similar direction in foreign navies, was launched at the Bath Iron Works, Me., on February 4. Not belonging to any of the classes of vessels for which names are provided by law, it was christened Katahdin, after Mount Katahdin, the highest mountain in Maine. A distinguished company of guests was present at the ceremonies attending the launching, including the Assistant Secretary of the Navy, James R. Soley, Senators Hale and Frye, Thomas A. Edison, and the members of the Maine Legislature in a body. The launch was a success, the vessel sliding gracefully and easily into the water.


The Katahdin is a twin screw armor plated vessel, built from the designs of Rear Admiral Daniel Ammen, and is based upon the personal experience of the admiral in the use of and the defense against rams in our civil war, 1861–65. The plans were made in the Bureau of Construction and Repair, under the supervision of 43 feet 5 inches; breadth on water line, 41 feet 6

Commodore T. D. Wilson, in consultation with Admiral Ammen, and the machinery was designed in the Bureau of Steam Engineering, under the supervision of its chief, Commodore George W. Melville. The bids for her construction were opened at the Navy Department on December 20, 1891. There was one bidder only, the Bath Iron Works, and on January 28, 1891, the contract was awarded to this company to build and equip the vessel and machinery and to place the armor for \$930,000, to be completed by July 28, 1892.


On March 27, 1891, the Navy Department approved the proposition of the contractors to lengthen the vessel eight feet, the corresponding increase in the displacement (133 tons) to be utilized in increasing the coal supply and providing a battery of four 6-pounder rapid-firing guns for defense against torpedo attack, the original design having no battery whatever. The type and size of the boilers were also modified. With these changes the dimensions of the vessel are as follows: Length over all, 251 feet; length on the normal water line, 250 feet 2 inches; extreme breadth, 43 feet 5 inches; breadth on water line, 41 feet 6

inches. The total depth from the base to the crown of deck amidships is 22 feet 10 inches, and the normal draught of water is 15 feet, the corresponding displacement being 2,155 tons. The lower portion of the hull is dish shaped up to a sharp knuckle, which runs all around the vessel 6 inches below the normal water line, the angle of the knuckle amidship being about 90 degrees. Above this knuckle the shape of the hull is a circular arc, with a radius amidship of 39 feet, rising from 6 inches below to 6 feet above the normal water line. This curved deck is armor-plated throughout, the thickness of the armor tapering from 6 inches at the knuckle to 2 inches at the crown of the deck. Above this deck is a conning tower of 18-inch plate, a smokepipe and ventilators, and two light barbettes, within which the guns will be mounted, and skid beams for carrying the boats. Longitudinally from the point of the ram to the stern the lower portion of the hull is shaped in a fair curve, but the upper portion is straight from the head of the stem to within about thirty feet from the stern, from which it rounds

(Continued on page 100.)



THE HARBOR DEFENSE RAM KATAHDIN, LAUNCHED FEBRUARY 4, AT THE BATH IRON WORKS.



THE BATH IRON WORKS AND SHIPBUILDING YARD, BATH, ME.

© 1893 SCIENTIFIC AMERICAN, INC.

ESTABLISHED 1845.

MUNN & CO., Editors and Proprietors. PUBLISHED WEEKLY AT

No. 361 BROADWAY, NEW YORK.

A. E. BEACH

O. D. MUNN.

TERMS FOR THE SCIENTIFIC AMERICAN. One copy, one year, for the U.S., Canada or Maxico......\$3 00 1 50 One copy, six months, for the U.S., Canada or Mexico......

One copy, at a month, for the U.S., canada of high control in the Copy of the MUNN & CO., 361 Broadway, corner of Franklin Street, New York.

The Scientific American Supplement

The Scientific American Supplement is a distinct paper from the SCIENTIFIC AMERICAN. THE SUPPLEMENT is issued weekly. Every number contains 16 octavo pages, uniform in size with SCIENTIFIC AMERICAN. Terms of subscription for SUPPLEMENT, \$5.00 a year, for the U.S., Canada or Mexico. \$6.00 a year to foreign countries belonging to the Postal Union. Single copies, 10 cents. Sold by all newsdealers throughout the country. See prospectus, last page. Combined Rates, The SCIENTIFIC AMERICAN and SUPPLEMENT will be sent for one year, to one address in U.S., Canada or Mexico, on receipt of server dollars. To foreign countries within Postal Union, *(ight* dollars and fifty cents a year.

Building Edition.

Building Edition. THE ARCHITECTS AND BUILDERS EDITION OF THE SCIENTIFIC AMERI-CAN is a large and splendid illustrated periodical, issued monthly, con-taining floor plans, perspective views, and sheets of constructive details, pertaining to modern architecture. Each number is illustrated with beautiful plates, showing desirable dwellings, public buildings and archi-tectural work in great variety. To builders and all who contemplate build-ing this work is invaluable. Has the largest circulation of any architec-tural publication in the world. Single copies 25 cents. By mail, to any part of the United States, Canada or Mexico, 82.06 a year. To foreign Postal Union countries, \$3.00 a year. Combined rate for BUILDING EDITION with SCIENTIFIC AMERICAN, and SUF-PLEMENT, \$9.00 a year. To foreign Postal Union countries, \$11.00 a year.

Spanish Edition of the Scientific American. Spanish Edition of the Scientific American. LA AMERICA CIENTIFICA E INDUSTRIAL (Spanish trade edition of the SCIENTIFIC AMERICAN) is published monthly, uniform in size and typo-graphy with the SCIENTIFIC AMERICAN. Every number of La America is profusely illustrated. It is the finest scientific, industrial trade paper printed in the Spanish language. It circulates throughout Cuba, the West Indies, Mexico Central and South America, Spain and Spanish posses-sions-wherever the Spanish language is spoken. 8:00 a year, post paid to any part of the world. Single copies 25 cents. See prospectus. MUNN & CO., Publishers, S61 Broadway, New York

137 The safest way to remit is by postal order, express money order, draft or bank check. Make all remittances payable to order of MUNN & CO. The readers are specially requested to notify the publishers in case of any failure delay, or irregularity in receipt of papers.

NEW YORK, SATURDAY, FEBRUARY 18, 1893.

Contents.

(Illustrated articles are marked with an asterisk.) Asbestos porcelain...... Atmospheric pressure*..... $\begin{array}{c} 100 \\ 102 \end{array}$ 104 97 102 Axles, steel..... Bath, Me., shipyard*..... City pavements..... ty pavements...... dman, Henry S..... Jumbian Exposition. 102 103 102

marked with an asterisk.) Glacial period, the..... Labor troubles in England..... Lost people walking in circles... Matches, safety, danger of Parades illuminated from trol-ley wires. Patent Commissioner's report. Railway coach, Tillson's". Shop, to free from steam.... Spiders, the silk of Sugar industry, the. in Cuba*... Telegraph equitable printing". Valve for water gauges, Fish-burn's". 105 98 101 106 107 104 99 98 98 101

TABLE OF CONTENTS OF SCIENTIFIC AMERICAN SUPPLEMENT

No. 894.

For the Week Ending February 18, 1893.

Price 10 cents. For sale by all newsdealers PAGI 1. AEROSTATICS.-Motors for Aerial Machines;-A detailedexami-nation of the possibilities of weight for power attainable in prime

- ontilize tree stumps and produce does and the in-len, 3 illustrations. . IN VENTION.—The Modern Iron Plow.—The history of the in-rention of the iron plow.—Joseph Smith and his early inventions. 1428
- vention of the iron plow.-Joseph Smith and his early inventions. 2 illustrations. . METEOROLOGY.-Explorations of the Upper Regions of the Atmosphere.-A plan for determining the meteorological data of the upper atmosphere by self-registering instruments carried up-ward by balloons.-3 illustrations. The Mont Blanc Observatory.-An observatory to be erected on the snow on Mont Blanc, with view of the structure.-1 illustra-tion. IX. . 14290
- 14291

February 18, 1893.

telephony have recently taken place in this city. The from New York to Chicago. The next one was a public exhibition of the capacity of that line given by the transmission of music over the thousand miles intervening between here and the City of the Lakes. The music was so perfectly reproduced as to be heard by members of a large audience. To day New York is in telephonic communication with Chicago, and the oral transmission of intelligence has become an everyday affair. When the telephone was first introduced, it was believed that it would never have a very extensive application. It seemed impossible that all the leading business offices in such a city as New York should be put in communication with each other in any practical way by the almost impracticable invention of seventeen years ago. After the development of the telephone with microphonic transmitters for short distance work had become an acknowledged fact, the troubles offered by induction and the static capacity of long lines caused many to believe that the telephone could never be a long range instrument. As in the case of many other things in this world, it was found that the best appliances secured the desired results. The construction of an absolutely first-class copper line of large caliber wire and of the most perfect details of mounting has removed the thousand miles intervening between here and Chicago effectually, and now conversation can be held with Chicago even better than ordinarily with New York City connections. The success of long distance telephoning in the present case is merely one of the additional triumphs of the best.

On February 7 of the present year, a still greater achievement was commemorated. On that day was witnessed the opening of the telephone line from Boston to Chicago. Telephoning is successfully carried on over 1,250 miles of wire, owing to a somewhat circuitous route followed by the line. All distances hitherto covered are insignificant compared to this. The possibilities it holds for the future cannot well be overestimated. A step beyond Chicago and the banks of the Missouri will be reached, and we may yet see Omaha and San Francisco connected by a line which will form the final link in a chain bringing San Francisco and New York within speaking range of each other. When conversation is carried on perfectly as it now is over 1,250 miles of wire, the extension of distance becomes a matter of detail.

A few days after this reaches our readers, the original Bell telephone patent, to which the courts have awarded an unprecedentedly wide scope, will have expired. The expiration of the patent and opening of the field of telephony to the nation is, under the cir cumstances, a signal epoch in the history of invention. Seventeen years ago the patent was granted. Under energetic business management the industry based on this patent attained an enormous development, and it is interesting to note that these monumental achievements have only been accomplished during the last days of the life of the patent. The invention has not lived out a short life of usefulness to be relegated to obscurity. It has increased continually in importance and it is only at the end of its monopoly that its greatest developments have taken place. The connection of the two metropolises is a fitting work for the year of the Columbian Exposition. The American invention of the telephone will have in these commercial lines erected for everyday use its most impressive exposition -an exhibit which will far surpass anything that can be shown in the great halls of the electrical building of Chicago. It is an exhibit requiring the area of six or more States for its display.

The value of this invention in a money-making sense has been enormous. The price paid by the inventor of the telephone for his protection, technically speaking, becomes payable in a few days. The price paid for a patent is its surrender in statutory time to the public. The patent fee is merely designed to cover the expense of the office, and is no part of the consideration given by the inventor. But if we take an enlightened view of the matter, we will see that during its existence the tion of the construction and principle of the latter,

THE CROWNING ACHIEVEMENTS OF THE TELEPHONE. | lic has received from the invention, had the return Two exhibitions of recent achievement in the line of been one hundred fold to the owners of the invention. the reward even then for what has altered the whole first one signalized the opening of the telephone line face of business and commercial life would have been not a particle too much. The spirit of our patent system is admirably illustrated in the whole matter. An invention is made; the incitement for making the invention is the award by government of a short monopoly conditional on its being patented; that is, disclosed to the public. Thus incited, the inventor works to achieve his result, achieves it, and obtains what return he can in the seventeen years of its life. Then, in the full vigor of an assured success, with the most brilliant prospects before it, after having revolutionized the business world, the invention becomes public property and the inventor loses all claim upon it.

> The moral in the history of the telephone applies well in the case of the would-be minimizers of patent rights. For just as the invention is in its most advanced state of development and has the most brilliant future before it, when the returns from it should be of unprecedented and of growing largeness, it becomes public property and part of the capital of the American nation at large.

THE ANNUAL REPORT OF THE COMMISSIONER OF PATENTS.

The annual report of Commissioner Simonds, dated January 31, has been issued. It is contained in the Patent Office Gazette of February 7. The general report deals with the old questions which unfortunately are very live questions-questions which we have repeatedly dilated on in these columns. Want of room, want of facilities and want of help are the crying needs of the office. The delay in disposing of patent cases is very great, but no relief is granted by Congress.

From the report we learn that there are now 605 officials and employes, with salaries varying from \$5,000 to \$360 per annum. The three superior officers are appointed by the President, 464 are under civil service rules, the remainder in the unclassified service are appointed.

For the World's Fair an exhibit including some 2,500 models, nearly all working models, is in preparation. It will include many loans from inventors in addition to original models in possession of the office, and will form an exhibition of interest quite unique. One of the models goes as far back as 150 B.C.; another illustrates a harvester used in the first century of our era.

The net receipts of the office were \$1,286,331.83. The expenditures were \$1,110,739.24. The balance in the United States Treasury to the credit of the office reached on January 1, 1893, the sum of \$4,179,910.26. During the year 1892, 39,514 applications for patents for inventions were received, 104 for reissues and 1,130 for design patents; 23,478 patents were issued and 81 reissues were granted; 13,291 patents expired during the year. Among the grantees of patents next to America comes England with 653 United States patents granted. Germany presses close to her with 507 patents. New York heads the list of States and Territories with 3,781 patents; Oklahoma is at the foot with 3. Connecticut is the most inventive State, with one patent to every 955 inhabitants; Mississippi is the least, with one patent to every 23,447 inhabitants.

The report is of unusual interest throughout, and in our brief summary we have left much of it untouched.

PROGRESS OF LONG DISTANCE TELEPHONY.

"The Telephone and How We Talk from New York to Chicago" was the title of an interesting experimental lecture given before the New York Electrical Society, at Columbia College, New York, on the 8th inst. Mr. J. J. Carty, the electrician of the Metropelitan Telegraph and Telephone Company, explained the nature of sound and the mechanism of speech, its propagation and reception by the ear, the physiology of the ear, the evolution from the speaking tube and string telephone to the electric, telephone, a descrip-

14284

Bell pat at, by the convenience it has afforded the and the construction of the transmitter, induction public in the transaction of business, has awarded the coil and the battery. By means of an electric arc lanpublic a rich return for the monopoly granted. The tern, diagram lanter slides were projected on the convenience alone is invaluable, and the money return screen, illustrating very fully the points Mr. Carty to business men in the transaction of important matmade.

ters cannot be overestimated.

Following him, Mr. F. A. Pickernell, the accom-The completion of these great long distance lines plished chief engineer of the American Telegraph and Telephone Company (the Long Distance Company), marks the beginning of a epoch when telephony will acquire a new importance. Were the patent awarded gave an entertaining account of the growth and extent of long distance telephony. As telephone lines began a further existence, every year would witness for it an to be extended, it was found a wire weighing sixty-five increase in value. The returns received for the patent pounds to the mile would answer. But with the introhitherto have been in great part based upon what it did during its struggling years of business, and during duction of metallic circuits, which gave results free from the induction, experience demonstrated heavier a period of great uncertainty when it was quite problematical what its results were to be. Now that it has obwires with less resistance were the most satisfactory. In learning these things they had found it necessary tained a firm lease of life, now that the telephone itself is in the full strength of a matured existence, the pato lay aside the empirical rules certain noted electent lapses. It is the old story; the inventor obtains tricians had made and establish a standard of their the least reward for his exertions; the true beneficiary own, as it appeared to be a special science, requiring is the public. Estimating the benefit which the pub-special conditions. The early experiments were tried

on wires already existing in 1884 between New York established. If unison is disturbed, the machines at the positive electrode under the conditions imposed of and Boston. Later a special line was built between once stop until by touching a lever they are again the same cities, which gave fairly good service. The next line was established between New York and Philadelphia, heavier wire being used, which gave results so superior to any previous line that it led the company to enlarge in the same direction. Other lines then followed from New York to Troy, Troy to Buffalo, Philadelphia to Pittsburg, Philadelphia to Washington, and from Pittsburg to Erie, Pa.

By a certain combination of several of these lines, a continuous circuit of 800 miles or more was effected and experimental tests made. The trials gave the engineers an insight as to the practical possibilities of the construction of an efficient line between New York and Chicago, and by further calculations they were able to determine what the size of the wire should be. Hard drawn copper wire, weighing 435 lb. to the mile, was finally adopted, and its use on the line to Chicago has fully verified the calculations. It operated perfectly in all kinds of weather, and would work well with an additional 250 miles added on to either end. A new special line had just been opened between New York and Boston, of the heaviest wire, which enabled conversation to be carried on perfectly between Boston and Chicago. In transmitting sound by electrical pulsations over these great distances, it was somewhat diminished in volume, but was very distinct and perfectly understood. In remarking upon the instantaneous nature of the transmission, he gave two comparative illus_ trations. Taking the hawk for example, if it could fly at its fastest speed it would take six hours to go from New York to Chicago; or, if a rifle was fired at its highest velocity from New York to a target in Chicago, it would take one hour's time. But in the telephone the goes to the instrument. element of time was eliminated, the impulse traversed the distance instantaneously, and the reply returned as quickly. Its rapidity is inconceivable.

Lantern illustrations were given of the interior of the New York Long Distance office, also of the Chicago is small. office, and of the terminus at Jersey City, the subway pipes, the different pole lines passing out of the city, plans for putting up poles, the old and new system of fixtures for house top lines, and views in the country showing the lines of poles and cross arms.

Everything about the long distance lines is constructed in a solid, permanent character, provision being made for further enlargement when demanded.

At the end of his interesting talk he invited the audience to listen through the forty telephones in circuit to the music of a cornet and banjo that would be played in Chicago, and to any conversation that might be carried on.

The companies had connected the wires temporarily with the lecture room for this purpose. The experiment was most successful, every note and fluctuation in the notes of the Chicago cornet were heard with a volume and distinctness that was quite remarkable. while the intervals between the notes were absolutely quiet, not the slightest interference of the usual telephone induction sound being observed.

It should be mentioned that the views thrown upon the screen were made by Mr. Edward H. Lyon, the gentleman who officiated at the Chicago end of the line when its inauguration took place last October.

Votes of thanks were passed to the lecturers and the telephone companies, and everybody seemed to be satisfied that long distance telephony was to be the coming method of communication. The officers of the society-Mr. Joseph Wetzler, president, and Mr. George H. Guy, secretary-are to be congratulated in bringing about such an instructive and unusual entertainment, and the enterprise of the telephone companies in aiding them also merits favorable mention.

THE EQUITABLE PRINTING TELEGRAPH.

The defects of the telephonic transmission of intelligence sometimes become unpleasantly obvious. When a conflict ensues as to some message that may have been sent at a previous time, there is no way of verification afforded. There is no record of the case. This want has been seriously felt in many instances. In this respect the telephone is inferior to the old time rinting telegraphs

started in unison. The entire operation of the machines is so simple that it can be learned in ten minutes. Up to distances of fifty miles the system can be used on direct circuit, for greater distances a relay connection with local battery is employed. A pair of instruments can be connected in a telephone circuit and would form a valuable auxiliary to that service. A speed of forty-five words a minute can be obtained.

In practice, a button or key with the desired letter on it is pressed down. When the click announces the printing of the letter, the key bearing the next letter is pressed down, and so on.

There is no need to call any one at the distant end when a message is to be sent. The message is simply



THE EQUITABLE PRINTING TELEGRAPH.

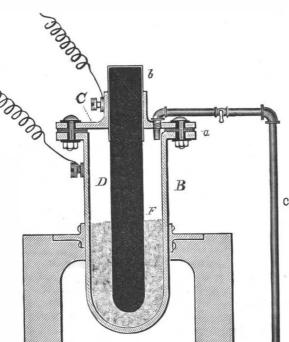
transmitted, and is on the tape when the recipient

The system is controlled by the Equitable Manu facturing and Electric Company, 44 Broadway, New York. It presents an admirable simplification of telegraphic service. The expense of these instruments

Edison's New Art of Generating Electricity.

Ten years ago Mr. Thomas A. Edison applied for a patent for this invention, but in some way the Patent Office has managed to withhold the issue of the patent until the present time. The following is an abstract of Mr. Edison's description as contained in the patent issued on the 31st ult. :

The object I have in view is to generate powerful continuous currents of electricity from the elements, and salts or compounds thereof, by dry chemical reaction in a simple and efficient manner. This I accomplish by the use of positive and negative electrodes, placed in a chamber exhausted to the point where the gases generated by the reaction become good conductors of electricity, and subjecting such chamber to the action of heat, to assist the chemical reaction and increase the electrical conductivity of the gases, the positive and negative electrodes being surrounded by a de-



heat and rarefaction, while the negative electrode can be any conducting element not attacked by the active compound used. If the result of the action of the compound on the positive electrode is a gas (as would be the case with a carbon electrode attacked by an oxide). the action may be cumulative, or reciprocal as will be presently explained, and a gas being generated, the exhausting apparatus will have to be kept in operation continuously to maintain the desired degree of rarefaction; but, if the result of the action is a solid (as with a metal attacked by an oxide), the action would not be cumulative, and no gas being generated, only sufficient action of the exhausting apparatus would have to be maintained to overcome the leakage, and this might be done by a continuous or intermittent operation of the exhausting apparatus.

In carrying out my invention, I employ a suitable pot or vessel, for instance one of iron, having a tight cover, and connected with suitable exhausting apparatus for producing the proper degree of rarefaction therein. The iron pot may form the negative electrode of the apparatus. By the cover is supported the positive electrode of carbon, which makes good contact therewith and hangs down into the pot. This carbon electrode may be a cylinder made by compressing powdered bituminous coal and then coking the same slightly, the compression being continued during the coking, or a piece of wood may be carbonized under pressure to produce the electrode. The upper end of the electrode is copper-plated, to make a close fit with the sides of the opening in the cover through which it passes, and to make good electrical contact with such cover, or the cover may be solid and the carbon electrode be hung from the under side of the same.

The vessel is provided with a metallic oxide partly filling the same and surrounding the carbon electrode. Oxide of iron is suitable for the purpose. This vessel is mounted in a suitable furnace for giving the necessary heat to produce rapid chemical reaction. The temperature being raised to the point where the carbon will be attacked by oxygen, carbonic oxide will be formed, which being a powerful reducing agent will reduce the oxide of iron, producing metallic iron and carbonic acid. The carbonic acid will attack the carbon, consuming a portion thereof, forming carbonic oxide and changing the carbonic acid to carbonic oxide. The increased volume of carbonic oxide will act on the oxide of iron, reducing the oxide of iron and forming carbonic acid, whick again attacks the carbon, and so on, this cumulative or reciprocal action continuing until the oxide of iron is all reduced or the carbon all consumed. While the cumulative action is taking place, the exhausting apparatus is kept in action, maintaining nearly or quite a definite degree of rarefaction in the vessel, which, with the heat, gives the gases high electrical conductivity, making possible the generation of powerful electrical currents by the cumulative dry chemical reaction described. When the result of the dry chemical reaction is a solid, or a gas which does not decompose the compound, the reaction will not be cumulative. For instance, the positive electrode might be a metal, as zinc, and the compound a metallic oxide, such as oxide of lead, the resulting oxide being a solid, but I prefer to use carbon and an oxide. The body of the vessel and the carbon form the two electrodes of the generating apparatus, and these being properly connected in a circuit, the powerful currents generated can be utilized as may be desired. \cdot A number of vessels of this character could be connected with the same circuit, in multiple arc, in series or in multiple series, according to the character of current it is desired to furnish.

In the accompanying drawing, forming a part hereof, the figure represents a vertical section and partial elevation of the apparatus.

A is a suitable furnace, upon which is mounted the iron pot, B, having cover, C, secured tightly thereto, but insulated therefrom by the packing (a) of asbestos and cement.

D is the carbon cylinder, passing tightly through the cover, and having its upper end (b) copper-plated for the purposes already stated.

E is an exhaust fan driven by any suitable source of

In the Equitable Printing Telegraph, a new and ingenious invention, the difficulty is overcome. In it is A presented a printing instrument worked by a keyboard like a typewriter and printing from rubber type its message upon paper tapes. The connection and operation are the acme of simplicity. As an example a pair of instruments were recently set up and connected and put to work in this office in a few minutes.

The transmitting and receiving instruments are

identical in all respects, resembling to a certain extent a pair of typewriters. When a message is sent both print it, so that the sender and receiver both have electrode and is decomposed, the reaction generating powerful continuous currents of electricity, which are coppies of the message.

The great feature of the machines are their automatic unison. The trouble with printing and index For the positive electrode may be used any of the forth. metals or metalloids, or carbon, the surrounding demachines has been in securing unison of the two instruments, so that both should print the same letters. composable compound being an oxide, chloride, or In the present system this unison is automatically other salt or compound of an element which will attack 821 feet.

power, and connected by a pipe (c) with the interior of the vessel, B.

> F is the metallic oxide placed within the vessel around the carbon.

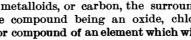
> 1 and 2 are the circuit connections. Nine claims are made, of which the first is as follows:

> 1. The improvement in the art of generating electricity, consisting in causing the dry decomposition of a

composable dry chemical compound, which under the chemical compound, in a rarefied atmosphere and in conditions of heat and rarefaction attacks the positive the presence of a positive element which is attacked by such compound and is electrically charged thereby, and a negative element which is electrically charged utilized in a circuit in which the electrodes are located. by the dry chemical reaction, substantially as set

ROEBLING's railway bridge at Niagara has a span of

EDISON'S NEW ART OF GENERATING ELECTRICITY.



THE HARBOR DEFENSE RAM KATAHDIN. (Continued from first page.)

down to the knuckle. An armor belt, from 6 inches to 3 inches thick and 5 feet deep, extends below the knuckle.

The hull is framed by continuous longitudinal girders,

both below and about the knuckle, which, gathering together at the bow and stern, make a rigid structure. A continuous water-tight inner bottom two feet from the outer skin is carried nearly the whole length of the vessel and up to the armor shelf on each side. The vessel is really designed upon the longitudinal bracket system, the frames and beams being intercostal-that is, placed between the ribs. The double bottom is divided and subdivided by longitudinal and transverse frames, so that there are seventytwo water-tight compartments. The inner hull is further subdivided by water-tight bulkheads, both longitudinal and transverse.

The ramhead is of cast steel (see cut), extending back eleven feet in a vertical line, and it is supported by longitudinal braces in such a way that the force of the blow delivered by it is designed to be distributed through the vessel. The maximum estimated speed, at full power, 'is seventeen knots, and the impact of the ram is designed to be equivalent to the blow

of a hammer weighing over two thousand tons moving | may be seen the Katahdin, as drawn by our artist prior at this rate of speed-a blow which, if fairly delivered, to the launching.

would crash through the sides of any vessel afloat.

The motive power consists of two sets of horizontal triple-expansion engines, and there are two doubleended and one single-ended cylindrical horizontal fivetube boilers placed in water-tight compartments. The estimated maximum horse power is 4,800. There will stance. The fibers of asbestos are exceedingly fine, be a complete installation of electric lights, sufficient their diameter varying between 0.00016 millimeter and

our new navy have been launched from this yard, two paratively easy when the proper apparatus is employof which are shown at the docks in our first page illustration.

The yard is amply equipped with the most modern appliances in its extensive forge, machine and carpenter shops, and on one of its three launching ways temperature of 1,700° Centigrade, a porcelain is ob-

RAM KATAHDIN-LONGITUDINAL SECTION OF STEM.

ed. From this powder a paste is made by mixture with water, and this paste is kneaded, diluted with water, dried and kneaded again, and then moulded into the proper form. By heating the objects in a crucible to a

> tained with a translucency comparable to that of ordinary porcelain, and for this reason the inventor has given the name of asbestos porcelain to the substance. If it is heated for 18 hours at a temperature of 1,200° Centigrade, then porous asbestos porcelain is obtained of a light yellow or white color,

if care be taken to wash the asbestos powder with sulphuric acid. Professor d'Arsonval states that porous cups made of asbestos porcelain used in electric batteries have much less resistance than the ordinary porous cups, and it has been found that this substance is about 2.75 times a better insulator than the porcelain in common use at this time.-Electricity.

Why Lost People Walk in Circles,

The fact that people lost on a desert or in a forest invariably walk in a circle is due to slight inequality in the length of the legs. Careful measurements of a series of skeletons have shown that only ten per cent had the lower limbs equal in length, thirty-five per

cent had the right limb longer than the left, while in fifty-five per cent the left leg was the longer. The result of one limb being longer than the other will naturally be that a person will unconsciously take a longer step with the longer limb, and consequently will trend to the right or to the left, according as the left or right is the longer, unless the tendency to de-

The left leg being more frequently the longer, as

RAM KATAHDIN-CROSS SECTION AMIDSHIPS.

for lighting all parts of the vessel. It is arranged that 0,0002 millimeter, and consequently a very fine powder | evidenced by measurement of the skeleton, the inclithe vessel may be submerged to her fighting trim by can be obtained from these. If it were possible to nation should take place more frequently to the right means of fourteen 8-inch Kingston outboard valves, amalgamate these small particles without the addition than to the left, and this conclusion is quite borne out one in each transverse water-tight compartment of the of any foreign substance, it is evident that a substance double bottom, and sluice valves are fitted in the ver- could be obtained which would be porous in nature. tical keel and water-tight longitudinals in these com- but with pores so fine that they could hardly be seen the arms, it is found that in seventy-two per cent the partments. When not so submerged the vessel is de- under the microscope. This substance is formed by signed to have sufficient freeboard for coasting service. pulverizing the asbestos, a process which is rather dif- per cent the left arm is the longer, showing that a con-

....

STEERING ROOM

...

YILM Rold

by observations made on a number of persons when walking blindfolded. Further, on measurement of right arm is longer than the left; while in twenty-four The accommodations for both officers and men will 'ficult if the ordinary mortar is used, but which is com- siderable majority of persons are right handed and

....

RAM KATAHDIN- CROSS SECTION NEAR POINT OF RAM.

. . .

PANTRY

left legged. The inequality in the length of the limb is not confined to any particular sex or race, but seems to be universal in all

respects.-Ex-

 $change - n \ a \ m \ e$

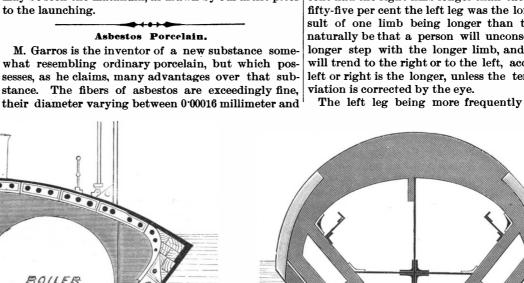


BOILER

.....



TRIMMING TANKS



CROSS SECTION

THROUGH A A



BOILER

deck, just abaft $\mathbf{t} \mathbf{h} \mathbf{e}$ engine-room bulkhead, and the wardroom has seven staterooms and a pantry. Théforward berth-deck is designed entirely for

be roomy and as

comfortable as

can be made on

any vessel of simi-

lar build. The

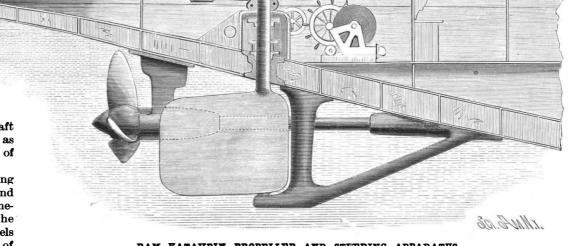
quarters for the

officers will be on

the after berth-

the crew, but there is an apartment abaft the officers' quarters which may be used as additional berthing space for a portion of the crew.

The Bath Iron Works and Shipbuilding Yard, where the Katahdin was built, extend over a large area, on the banks of the Kennebec River, twelve miles from its mouth, the depth of water here being ample for vessels of the greatest draught. Several vessels of



...

•

unknown. WE have received a sample of the latest improved "Landry" pupilometer made by the well known firm of E. Kirstein's Sons Co., of Rochester. This pupilometer

gives correct mea-

surement from

the center of each


eve to the center

of the face.

RAM KATAHDIN-PROPELLER AND STEERING APPARATUS.

AN IMPROVED DRILLING MACHINE.

The illustration represents a machine more especially designed for drilling coal, rocks, etc., in which a small rotary engine is arranged centrally on the drilling shaft to drive and feed it, the engine being driven by each side of the car from end to end, such steps being compressed air, steam, or other motive agent. The improvement has been patented by Mr. H. H. Wilder- ture of the improvement is not represented in the illusman, of Belleville, Ill. The drill shaft is mounted to tration. The doors at the sides are hung in pairs, so slide and turn in a hollow shaft journaled centrally in the engine cylinder, and on this hollow shaft, within the cylinder, is fastened an oval-shaped piston, whose outer ends extend close to the inner surface of the rim of the cylinder. On the rim of the cylinder are trunnions to facilitate supporting the machine in operative position. The piston has internal cavities to contain the lubricant, and apertures through which it may pass outward by centrifugal force to lubricate the cylinder when the machine is running, and the motive agent passes into the cylinder at opposite sides to press on both ends of the piston. The drill shaft is held in



THE WILDERMAN AIR DRILL.

the nollowshaft by keys engaging longitudinal grooves so that the drill shaft is free to slide while receiving a rotary motion. The shaft has screw threads engaged by half nuts sliding in a casing with a conical head fitting into a two-part sleeve secured by a set screw on a hub on the end of the cylinder, there being a coiled spring at the back end of the conical hub of the casing. By this construction, when the drilling tool strikes a harder substance than the ordinary feed is arranged for the hub of the casing is pushed backward on the spring, retarding the forward movement of the drill shaft while still permitting its rotary motion. This feed mechanism stops all crowding of the machine and prevents choking down in very hard material, or the breaking of the drilling tool and connected parts, the feed of the drill varying automatically according to the hardness of the substance to be drilled.

AN IMPROVED RAILWAY COACH.

A passenger car so constructed as to afford ready entrance and exit at its sides is shown in the accompanying illustration. Opposite each seat is a door in the side of the car, and means are provided whereby all of the doors may be simultaneously locked or unlocked, while any one of the doors may be unlocked without moved, and the valves immediately seat themselves by disturbing the others. Fig. 1 is a view in perspective the force of the steam and water from within the of the car, Fig. 2 being a partial side elevation, looking | boiler, the escape of steam and water being prevented.

from the inside, Fig. 3 a vertical section through one of the doors, and Fig 4 a partial exterior view.

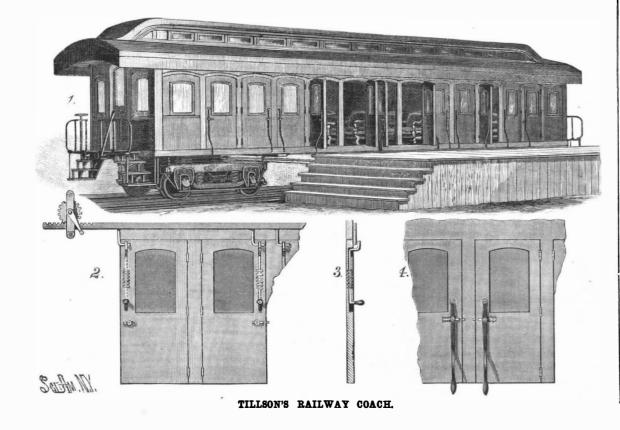
In connection with this construction it is designed, where deemed desirable, to have steps extend along auxiliary to the usual end platform steps, but this feathat when both doors of a pair are open their outer faces come together, the doors thus not interfering with each other, and each door has a horizontal springactuated latch, operated from the inside by an attached knob, or from the exterior by means of a lever which extends downward in position to be grasped by a person at the side of the car, as shown in Figs. 1 and 4. Above the latch is a vertical bolt, sliding in a groove in the door, as shown in Figs. 2 and 3, and to be operated only from the interior of the car, the upper end of the bolt being carried inwardly and upwardly, to form a socket between it and the door, while its lower end is bent outward and provided with a knob. A rack bar, held to slide over the doors on each side of the car, has toothed surfaces near one end engaged by a pinion journaled in suitable brackets and turned by a crank arm, and each of the bars has downwardly projecting L-shaped arms, adapted to engage the upper ends of the vertical bolts, as shown in Fig. 2. The rack bars may be operated independently, or the pinions may be connected to actuate them simultaneously on each side of the car, the movement of the bars in one direction, when the doors are closed, locking all the doors, while by a reverse movement the doors are all unlocked. Each door may be independently opened by drawing down its vertical bolt, which is thus disengaged from the rack arm, the bolt being normally pressed up by a spring.

It will be seen that, with this construction, should a car take fire, or any other accident take place, all the passengers have a convenient exit at hand, and any necessity for crowding through the end doors or forcing a way out of the windows is avoided.

Further particulars relating to this improvement may be obtained of the patentee, Mr. Jesse P. Tillson, Union City, Ind.

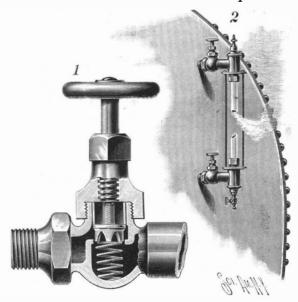
A SAFETY VALVE FOR WATER GAUGES.

The illustration shows a simple form of valve, patented by Mr. John Fishburn, and designed to automatically seat itself in case of accident to the gauge glass, to prevent the escape of steam, water, etc., Fig. 1 representing one of the valves in section and Fig. 2 showing the application of the improvement. Attached to the stand glass are the usual top and bottom T's provided with globe valves, each of the latter having a valve seat on which is adapted to be seated a check valve, held normally off its seat by a spring in the bottom of the valve. A valve stem engages the upper end of the valve to force it to its seat against the tension of the spring. In the check valve for the upper globe valve is arranged a small opening or aperture, indicated in dotted lines in Fig. 1, through which steam can pass from the boiler when the valve is seated, causing an equalizing pressure beneath the check valve, the upper end of this aperture being closed by the lower end of the valve stem. Both valves are normally held off their seats by the springs, permitting steam and water to enter the gauge, but should the glass break, the equalizing pressure is re-



When a new glass is to be inserted, the valve stems are screwed down to hold and lock the check valves to their seats.

Further information relative to this improvement

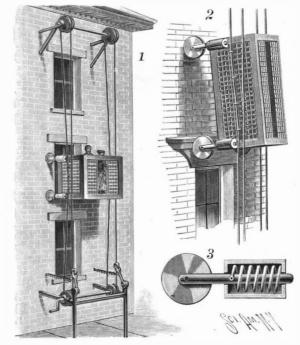


FISHBURN'S SAFETY VALVE FOR WATER GAUGES.

may be obtained of Mr. John A. Cameron, Warden's office, State Penitentiary, Walla Walla, Washington.

AN IMPROVED FIRE ESCAPE.

The device shown in the illustration is of simple and inexpensive construction, designed not to injure the building to which it is attached, and affords special facilities for rescuing women and children. On the ground near the building, beneath a vertical row of windows, is located a windlass having end sheaves on a shaft and an operating crank, and in a line therewith at the top of the building, on a shaft journaled in suitable brackets, are corresponding sheaves, wire hoisting ropes passing over these top and bottom sheaves, to carry the cage, as shown in Fig. 1. The cage is open on the side facing the wall, and is fast-



BRUCE'S FIRE ESCAPE.

ened to the hoisting rope by hooks or staples in such way as to hold the cage close up against the wall. To enable the cage to travel over window caps and cornices, as shown in Fig. 2, clearer wheels are attached to its inner corners, these wheels being journaled in yielding bearings, as shown in Fig. 3, preventing undue friction of the cage against the wall in the up and down movement of the cage. The entire device is of steel or iron, so that it cannot be burned. That the tension of the hoisting rope may at all times be maintained, an idle wheel on a pivoted arm of the windlass is arranged to be drawn against the rope by a spring. The device may be supplied with any desired form of brake mechanism, or the cage may be lowered by slowly turning the crank.

Further information relative to this improvement may be obtained of the patentee, Mr. R. N. Bruce, Sperryville, Va.

THE New York Sun explains the reason why most of those engaged in the electric business are young men, in the fact that the development of electricity as a factor in practical life came so suddenly that electricians have not had time to grow old, and many of the responsible men in the telephone and electric lighting business are yet below 40. Every problem presented by the application of electricity to every-day life is now the subject of study by a score of young men trained in a practical school, yet acquainted with the latest discoveries in the theoretical science.

On the Quality of American Files. To the Editor of the Scientific American:

My attention has been called to remarks made by Mr. A. D. Pentz, in your publication of February 4, practically putting his experience as against my know ledge obtained within the four walls of my manufactory. To correct Mr. Pentz in the supposition that this knowledge has been obtained from one source, I would say that from seventeen to twenty-five years of age, I was every day handling and selling and talking to dealers and consumers the Grobet, Stubs, Reilly Carr, Jowett, Morse & Gambell, John Martin, Greeves, and other makes of English files. I began my experience with a firm who were large and direct importers of the Grobet and Stubs files, and exclusive agents for John Martin's English files, of which they imported some 500 casks. I ended my experience, before going into the manufacture of files direct, as agent for a house who carried in New York a stock of \$40,000 in imported files. I know of no better way of getting a correct opinion as to the quality of goods than to deal with the unprejudiced and prejudiced mechanic. One soon has an opportunity to sift the good from the bad, and I claim that the information which I obtained in handling imported files of various makes for ten years, prior to going into the manufacture of the domestic article, was more accurate knowledge and better information as to various qualities of files than Mr. Pentz was able to obtain in his thirty years' experience as a practical machinist. In justice to myself I would not wish the public to form the impression, through what Mr. Pentz has said, that my knowledge was confined exclusively to my own product.

New York, Feb. 7, 1893. J. D. FOOT.

A Pharmacial Columbus.

The celebration of the year 1893 is not exclusively one devoted to the discovery of America, as far as pharmacy is concerned.

Contemporaneous with this greatevent, just 400 years ago, a man was born of whom it may justly be said he was the "father of pharmacy." On December 17, 1493, in Maria Einsiedeln, Germany, was born an individual who was named Theophrastus Bombastus von Hohenheim. Possibly because of this high-sounding name. but more probably to avoid criticism of being designated as "bombastic," a term applied to his utterances, he assumed the name of Paracelsus; and as such he is known to pharmacy.

Paracelsus is the founder of introchemistry, through which the tendency of the middle ages to speculate upon the transmutation of the metals was turned in the direction of the search for the "elixir ad longam vitum," or the elixir of long life. Paracelsus believed that specifics could be found among plants and animals for all the ills that flesh is heir to. The tincture of aloes and myrrh is a survival of the "elixir proprietatis," or "elixir Paracelsi," which originally contained a much greater number and variety of ingredients.

It is more than a coincidence that the eventful year of 1893 should also be the quadri-centennial of the birth of this pioneer in pharmacy. The great convocation of pharmacy on the continent whose discovery simultaneously with his birth lent such great impetus to the world's materia medica, might well honor this polynymous and polypharmaceutical character.-Western Druggist.

Henry Sargent Codman.

Henry Sargent Codman died suddenly, after an operation for appendicitis, on the 13th of January, at Chicago, where he had charge of the landscape department of the Columbian Exposition. No man at his age had ever accomplished more in his profession, or gave brighter promise of what could confidently be expected from his matured powers.

19th of June, 1864. He graduated at the Institute of must also be remembered that as we ascend above the Technology in 1884, and almost immediately entered sea level the atmospheric pressure grows gradually the office of Mr. Frederick Law Olmsted. In the sum- less, and the boiling point of water is correspondingly mer of 1887 he traveled with his uncle, Professor C. S. | lower. Water boils readily on Mount Washington at

has yet appeared.

Scientific American.

He invariably gained the confidence and esteem of all with whom he came in contact professionally, and he ment. I should rank the materials under this classiwas remarkably successful in impressing his opinions upon them and leading them to see things from his point of view. That he won the affection as well as the respect of his associates was remarkably manifested in his Chicago work, where he came into warm comradeship with almost the entire corps of artists, and where he helped, no doubt, materially, to bring about that sympathetic co-operation and unity of purpose which has been so marked among them. This was due partly to the fact that from his position he stood for the one uniting element and represented among the various professions and crafts the general design in its comprehensiveness and consistency. But his professional position was made effective by his personal qualities and accomplishments-by that broad, liberal, and catholic cultivation which brought him into cordial and appreciative relationship with all the artists in all their varied fields. His leadership was, therefore, natural and spontaneous, for, although he was modest almost to diffidence, he never shrank from assuming responsibility. He had the moral qualities which mark the master, in addition to the highest intellectual appreciation of the possibilities of his profession, and in view of what he was and of the relations he had established with so many of the foremost architects of the country, his untimely death must be lamented as a serious loss to rural art in America.-Garden and Forest.

ATMOSPHERIC PRESSURE.

Completely fill a tumbler with water, and carefully cover it with a small sheet of thick paper, press the paper firmly upon the surface of the fluid with the

palm, then cautiously invert the tumbler, and remove the hand. The paper will be held in place, and the water thus prevented from flowing out, by atmospheric pres sure, as shown in the cut. The influence of this surface pressure on the boiling points of liquids is plainly illustrated by an experi-

ment shown below, and described as follows: Half fill a Florence flask with water, boil the water until air is displaced and the dome of the flask is filled with steam, cork tightly, quickly remove the Bunsen burner, and invert the flask. When the flame is re moved the temperature of the water will not be more

than 100° C. (212° Fah.), and by the time the flask is inverted and boiling ceases it will naturally fall below the boiling point. If cold water be now poured carefully over the top of the inverted flask it will cause the water to boil fervently. The cold water, of course, lowers the temperature of the water in the flask still further, but it also condenses some of the steam, and, by thus forming a partial

to boiling. There being enough heat left in the water to accomplish this lessened amount of work, the water boils again until stopped by accumulation of pressure. The flask may be drenched and the water made to boil a dozen times in succession with a single heating, or the experiment can be made more striking by plunging the whole flask under cool water.

At the sea level water boils at 212° Fah., under or dinary atmospheric pressure, which is stated to be 14.7 (nearly 15) pounds to the square inch. If the atmospheric pressure be reduced or removed, by means of a vacuum apparatus, the boiling point is reduced -to 100° Fah. or less. If the pressure be increased, as it is in a steam boiler, the boiling point of the water Mr. Codman was born in Brookline, Mass., on the is proportionately increased-to 850° Fah. or more. It

published in this journal, was the most complete that crevice, no sliding off from a rounded summit. Besides, no such effort is required to start a heavy load as is necessary in starting on a stone or brick pavefication as follows: Sheet asphalt, macadam, cedar block, brick, granite, cobble stone.

> I doubt the utility of tables giving the cost of pavement for so long a term as fifty years. There may be several better pavements invented than any we now know of within the next ten years. One generation is about as far ahead as we ought to look.

In the present state of the art, I believe that for Chicago and its immediate vicinity there are but two kinds of pavement to use: First, if the abutting property can stand it, sheet asphalt; second, sapless cedar blocks.

On the Danger of Safety Matches, BY B. L. PROCTOR

A few weeks ago one of my staff, when lifting down from a high shelf a few packets of patent special safety matches, let two of the packets (each containing a dozen boxes) fall to the floor. This was followed by a sudden burst of smoke from each of them-a result I had not at all anticipated, but which prompted the inquiry how far the matches could be regarded as safety matches, and whether they were really free from phosphorus, as is generally understood.

One thing evidently in favor of safety was that the fire, which destroyed several boxes in each packet, left as many more uninjured. There was fire, but it was all confined within the thin paper wrapper which contained the dozen boxes.

Chemical examination soon proved that the matches did not contain phosphorus, and experiment further proved that the statement was not true which says that the matches will light only on the box.

As this fact was unknown to me up to the present experience, it will probably be new to many others who deal with these articles and who ought to know how far danger may be increased by the supposition that danger does not exist.

It was soon found that by pressing the tip of one match against the tip of another and then suddenly drawing one across the other, one or both of them were ignited. This was, no doubt, the way in which ignition took place within the boxes, where the match tips were, of course, in contact, and where that particular short, sharp friction would be produced by the concussion of the packet upon the floor.

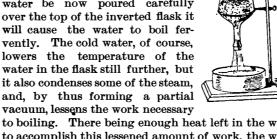
I find Roscoe and Schorlemmer,* under the head of "Phosphorus," give a formula as follows :

; 8		
Potassium chlorate	32	parts.
Potassium bichromate	12	
Red lead	32	**
Sulphide of antimony	24	**

This mixture contains no phosphorus, and, as a rule, it will only ignite on a surface strewed with a mixture of amorphous phosphorus and sulphide of antimony. If, however, these so-called safety matches be quickly rubbed over a surface of glass or a smooth sheet of paper, they can be made to take fire.

I do not know whether I had seen Roscoe's statement previous to this little accident, but if so it had not impressed me. Experience is a more emphatic teacher than a text book.

Previous to my reference to Roscoe I had found it possible to ignite the safety matches upon the pages of the day book, upon the office window, upon a long palette knife, upon porcelain jars (glazed or unglazed), and some other materials, a long, rapid stroke being most effective. Subsequently I repeated the experiments and had failures with the same kind of matches made by the same maker. It may be that the matches vary a little in composition unintentionally, or they may change a little with keeping, or it may be that it depends upon the degree of dryness. The matches with which the accident occurred, and which ignited on various surfaces without much difficulty, had been in a warm dry position for a month or so, while those with which failure to ignite with simple friction was experienced had been kept in what might be considered normal conditions—conditions which did not interfere with their lighting on the box, but which made it very difficult, if not impossible, to strike them effectually upon common materials. After two or three hours' drying before the fire, striking on paper and porcelain again became effective, though not easily so. The conclusions indicated are: That the matches do not contain phosphorus. That it is not true that they will strike only on the box.





Sargent, through England, France, Germany, and 200° Fah., and upon Mont Blanc at 185° Fah.-Bulletin Italy to study living collections of plants, nurseries, of Pharmacu. parks, and gardens. Soon after, he went to Paris and pursued his professional studies for more than a year under the direction of Edouard Andre, and on his return he was taken into partnership by Mr. Olmsted. Since then he has been intimately associated with Mr. Olmsted in all the important works that have been carried on by that firm, including the design of the Exposition Grounds in Chicago, in the construction of which he has been practically the executive head from the outset. Mr. Codman was tall, strong, of commanding appearance, and apparently of great constitutional vigor. He had inherited a profound love of natural beauty, and his taste had been disciplined and refined by close observation and wide reading. He was asphalt should be transferred to the other end of the thoroughly acquainted with the literature of his pro- list. It has such a perfect surface that a horse's hoof fession. His library in this department was unequaled comes immediately into position for work, there is no in this country, and his index of works on the subject, rocking of the fetlock joint, no slipping down into a

City Pavements.

Mr. Thomas Appleton says: It is a common, but I believe erroneous, notion that the joints or seams between the blocks of a pavement are essential for a foothold for horses. I grant that with any hard stone which polishes under wear it is absolutely necessary that there should be a limit to the polished surface in order that the horse can stand up at all, but a horse is less liable to fall upon a macadam or asphalt pavement than upon a stone pavement, and the yielding surface of the cedar block pavement gives a better foothold than brick or stone. In my opinion, sheet

That when very dry concussion may ignite the boxful.

That in case of ignition the fire does not spread readily, as it would do if the matches contained common phosphorus or free sulphur.

That a small degree of dampness which may be considered normal under ordinary circumstances does not interfere with their use according to rule, and renders them practically free from danger.—Chemist and Druggist.

^{* &}quot;Treatise on Chemistry," 1877, vol i., page 474.

The Glacial Period.

BALPH S. TARR.

(Continued from page 86.)

There have been two other explanations advanced to account for the glacial period, one geographical, the other astronomical; but I shall not discuss them further than to state them. The first is that the Gulf Stream was in some way prevented from entering the north temperate regions, which were then rendered much cooler. That this might easily happen is admitted; and that if it should happen it would produce a marked effect upon the climate of the North Atlantic basin is certain. The second theory is that, owing to certain rather complicated astronomical changes, the climate of the north was rendered cooler. That these changes occur, all will admit; but whether they are sufficiently marked in their effect to revolutionize the climate is a matter which even the former advocates of the theory do not press with the vigor which they formerly did. Astronomical combined with the geographical causes above mentioned is the theory now advanced most commonly; but for my own part I am inclined to place more stress upon the latter than the former, though, at the same time, it must be admitted that neither theory can be pressed with confidence.

How long did the glacier remain? Here again we can give no definite answer; indeed, we are even more at loss than in the attempt to explain the glacial period. Some believe that the ice covered the land for a great many thousands of years, even hundreds of thousands, and that it was not a single glacial period, but several, between which were periods of warmth, when the ice melted and the land was again clothed with vegetation. American geologists, in most cases, believe there were two periods of glaciation, while some leading European glacialists believe there were four or irregularities of the drift deposit. In Minnesota there five such periods. On the other hand, there are some, both in America and Europe, who believe that there was but one glacial period, and that this was a comparatively short one, perhaps not lasting more than thirty or forty thousand years, which, when compared with geological ages, is but a short time.

Another question which may be asked is, When did it disappear? Here again we are not in a condition to state anything definitely, though we are fortunately possessed of some data upon this point which are of value. It is known that before the oncoming of the and even south of it when they received their supply last glacial epoch the drainage of the great lake region from the glacier. Many other forms were produced by was quite different from the present. There is near the Niagara River a channel, which crosses the river at the Whirlpool, and is the cause of this whirl, which in preglacial times was formed and occupied by a river, the predecessor of the Niagara. It was filled with drift by history of our country might have been quite different, the glacier, and so, when the ice left the land, the for perhaps even the present climate is a relic of the drainage had to form a new channel, being forced out ice advance. There certainly has been a time when of its own. This it is now doing, having started at the life of temperate zones extended far within the Queenstown and cut its gorge back to the present Falls of Niagara. This work is chiefly, if not entirely, postglacial, and if we could obtain a measure of the rate of gress, but which in a few hundred years is inapprecierosion we could estimate roughly the length of time able. required for the work, and hence the date when the ice left the land at this point uncovered.

Seeing the importance of this, the New York State Geologist had a map made of the falls nearly fifty years ago, and a few years since a resurvey was made, so that there was a basis for an estimate of the time required for the construction of the gorge. In forty eight years the American fall retreated 30 feet and the Horseshoe fall 104 feet. The total length of the gorge is about seven miles. There are many variable factors more rainfall formerly, the amount of sediment may drift, and other variations may have occurred. Those who have studied the problem carefully and have given the results of their study in figures have placed the amount of time required at from 7,000 to 20,000 years. while Lyell has estimated 35,000 years.

A study of the Falls of St. Anthony, in Minnesota, which have had a similar history, shows that they have retreated about 900 feet since 1680, when they were discovered, and upon this basis the estimate has been made that the close of the glacial period was from 7,000 10,000 vears and There are other evidences which seem to show that the end of the glacial period was not of steps will lead to the entrance, and at the foot of more than 10,000 years ago. This evidence comes the steps will be two reproductions of celebrated marchiefly from a study of the deposits left by the glacier. which, in many cases, are surprisingly unchanged by erosion. This could hardly be the case if they had been exposed to the destructive action of atmospheric the panels over the doors will be relief portraits of agencies for a much longer period than 10,000 years. Still, estimates in years must be considered somewhat untrustworthy. is all that can be given in so short an article. It completely altered all details of scenery and of soil. In and on the ice near its end there were quantities of gravel, form. There will be no galleries to obstruct the vision clay, and bowlders, while beneath it these materials were dragged along as a ground moraine. While the ice was moving, this drift was used by the ice to plane down the hills, to wear out the valleys, and to crush up the loose material into the finest clay. Like a piece upon what works should be admitted have pretty gen-

freshly exposed ledge in a glaciated region, or the pebbles themselves which occur in the till or unstratified drift. The ice plucked off bowlders and pried off fragments with which to scour the rocks, and there is a school of glacialists which holds that this scouring action of the ice was in places of great force, even causing the formation of deep rock basins, in which lakes now exist.

The more moderate school, however, is of the opinion that the effects of the glacier were constructive rather than destructive, and these effects are certainly more apparent. The soil of the country was completely removed, and in its place was left a bowlder clay, often, as in New England, far too rocky for the agriculturist. The soil is strong because it contains all the elements of the rock, ground to a flour, and never robbed of its plant-forming elements. Before the ice came the soil of New England was very much like that of the Highlands of New Jersey south of the terminal moraine, and one can see the difference in the soil in that State north and south of this line.

The river courses were changed by the sheet of drift which the ice deposited without regard to the contour of the country. Many rivers, such as Niagara, were forced to carve out new channels, and hence the waterfalls and gorges which abound in the glacial region. Others remained in their valleys, but here and there were partly turned aside from their old channels, and in these cases we have small gorges and rapids, where they have settled down through the drift on some rock spur. Where their channels were crossed by drift barriers, lakes were formed, and in the terminal moraine, as the material is called which was deposited at the margin of the melting ice, many lakes are found in the are fully ten thousand lakes in one way or another the result of the recent glaciation. In New England there are also thousands of lakes and lakelets and swamps which are in many cases nothing but filled up and partly drained lakes or ponds. The Great Lakes are also partly the result of drift barriers.

The streams flowing from the melting glacier were flooded with water and filled with sediment, and terraces were formed, such as those of the Connecticut and of many other streams in the glaciated regions. the ice, the kames, drumlins, moraines, and others, all of which add novelty to the scenery of the region where they are found. We owe much to the glacial period, and it is probable that had it not occurred the Arctic circle, and it is not for us to say that there is not some great cycle of climatic change even now in pro-

The World's Columbian Exposition.

In ground frozen hard the foundations were recently commenced of the large structure to be known as Festival Hall, near the Horticultural Building. Cold chisels and sledge hammers were necessary to start the work. It is promised the new building, which will be one of the notable architectural features of the Fair grounds, will be completed before April 1. It will be used for a choral hall and dedicated solely entering into the problem, for there may have been to music. In style it is pure Doric, which makes it simple and severe in architectural treatment, but mashave varied, a part of the channel may have been of sive and striking in appearance. Added to its other charms is the location. Directly fronting the lagoon, across which will be the wooded island with its treasures of landscape gardening and green shore, no more favorable spot could be chosen for a temple to inspiration. F. M. Whitehouse, of Chicago, is the architect. In form the building will resemble an amphitheater surmounted by a dome. On the four sides will project porticoes, the one facing the lagoon being the principal entrance. The porticoes will be enriched with fluted Doric columns six feet and a half in diameter From the front portico a spacious flight ble statues of the great composers-Handel and Bach. On either side of the main portico will be panels in relief work representing the progress of music, and in Gluck, Berlioz, Wagner, Schumann, Schubert, Mozart, Mendelssohn, Bach, Handel, and Beethoven. The interior is designed after a typical Greek theater, except A word or two about the effects of the glacial period that the chorus of 2,500 voices will occupy the space assigned by the Greeks to the stage, which will have the effect of rendering the interior amphitheatrical in or deteriorate the acoustic properties of the building, which will seat 6,500 people. In the selection of works of art to be displayed in the Palace of Fine Arts, the juries appointed to decide the highest practical power, in the best atmosphere, of sandpaper, it moved, over the rocks, polishing and erally concluded their labors. In each of the greater 15 miles distant.

grooving them, as any one can see who will examine a cities of this country there have been submitted hundreds of paintings, and from these have been selected the very best. In New York more than 800 canvases were hung for inspection and 375 were accepted. In Boston the examination was even stricter, and 128 out of 600 were accepted. The Philadelphia jury rejected 400, and will send to Chicago 112 paintings. Of the American canvases owned in Europe, the inspection was equally strict. The Paris jury, composed of the very best art critics of the day, accepted 156 canvases out of a total of 840 submitted. And so it was in London, Rome, Berlin, Venice, and Naples. The work of installation in the art palace will begin about March 1.

The extensive exhibit of the great Krupp Company. of Essen, Germany, is beginning to arrive on the grounds. The first consignment of material arrived by the British steamer Gardafee at Baltimore early in January, and special cars were built for its transportation by the Pennsylvania Railroad Company, the gun trucks being from designs furnished by the Krupp Works, and being the largest ever built. The car that will carry the great 124 ton gun, which has not yet arrived, is a flat truck on thirty-two wheels. The carriage of the big gun, which has first arrived, weighs 38,500 pounds, and the frame weighs 55,000 pounds. Among the other first arrivals are the carriage and frame for a 30.5 centimeter gun, whose combined weight is 80,960 pounds, carriage and frame for a 21 centimeter gun, weighing jointly 19,490 pounds, an 85 ton traversing crane, with its equipments, the whole aggregating 56,650 pounds. One 12 centimeter gun, weighing, with carriage and shield, 18,150 pounds, one 8.7 centimeter gun, weighing, with carriage, 7,854 pounds, and one 75 centimeter gun, weighing 4,576 There are also thirty-two railroad tires, nounds weighing 31,224 pounds, two locomotive driving wheels, thirteen pairs of car wheels on axles, and two car wheels without the axles, besides a number of pressed steel articles, empty projectiles, armor and boiler plates, and miscellaneous forgings and steam pumps.

The display to be made by Germany at the exhibition will be very large. The appropriation of the German government for Fair purposes is larger than that of any other foreign country, and the list of German exhibitors now contains 5,077 names. Represented in it are 230 cities and towns of the empire, and of these 40 cities send more than 10 exhibits each. Berlin leads with 283 exhibitors; Munich follows with 187; Leipsic with 149; Frankfort, 55; Hamburg, 57; and Chemnitz. 41.

Nearly \$6,000,000 has been appropriated by foreign governments and about \$3,000,000 by the several States of this country for appropriate representation at the Fair, as follows:

FOREIGN APPROPRIATIONS.

Argentine\$100,000	Hawaii
Austria 102,300	Honduras 20.000
Belgium 57,000	Hayti 25.000
Bolivia	India 30,000
Brazil 600,000	Japan 630,000
British Guiana 25,000	Jamaica 24.333
British Honduras 7,500	Leeward Islands 6.000
Barbadoes 5.840	Liberia
Colombia 100,000	Mexico
Costa Rica 150,000	Morocco 150,000
Canada 100.000	Netherlands 120,000
Cape Colony 50,000	Nicaragua 31,000
Ceylon	Norway 56,280
Cuba 25,000	New South Wales 243,325
Denmark	Orange Free State 7,500
Danish West India 1,200	Paraguay 100,000
Dutch Guiana 10.000	Peru
Dutch West India 5,000	Russia 46.320
Ecuador 125,000	Salvador 12,500
France	San Domingo 25,000
Germany	Spain
Great Britain 291,000	Sweden 108,000
Greece 60,000	Trinidad 15,000

STATE APPROPRIATIONS.

Arizona \$30	,000	Nebraska	\$50,000
California 300	,000	New Hampshire	25,000
Colorado 100	,000	New York	300,000
Delaware 10	,000	New Jersey	20,000
Idaho 20	,000	New Mexico	25,000
Illinois 800	,000	North Carolina	25,000
Indiana 75	,000	Ohio	100,000
Iowa 125	,000	Pennsylvania	300,000
Kentucky 50	,000	Rhode Island	25,000
Maine 40	,000	Vermont	15,000
Massachusetts 75	,000	Washington	100,000
Michigan 100	,000	West Virginia	40,000
Minnesota 50	,000	Wisconsin	65,000
Missouri 150	,000,	Wyoming	30,000
Montana 50	,000,	~	

It is proposed in Paris to construct a gigantic reflecting telescope, the mirror of which is to be 10 feet in diameter and the length of the tube 140 feet. It is to be ready for the exhibition which is to be held in Paris in 1900. The mirror is to be silver on glass.

M. Trepied, director of the Observatory of Algiers, discusses the magnifying power of such an instrument. The French papers, in announcing the project, made the statement that this instrument would bring the moon within one meter. M. Trepied shows that with the moon would be seen as if it were 25,000 meters or

Steel Axles.

taken from the ruins, the government sending out troops with tents and provisions for the homeless. One of the most specious arguments used against steel, the Railroad Gazette says, is deduced from the February 2 and 3 other severe shocks occurred, which mileage of broken axles, which often show that the are said to have wrecked more than a hundred houses average mileage of the broken steel axles is less than in the city of Zante, and proved very disastrous to that of the iron. This is by no means a conclusive several villages on the island. Thousands are said to argument; for if the statistics of the axless till running | have left the city to sleep in the fields.


be examined, it will almost invariably be found that steel has proved more durable than iron. The explanation of this seeming anomaly is simple. A new steel axle which has a flaw or is "nicked" in any way is doomed from the start. The crack will gradually but surely spread in the homogeneous material, and the axle will fail or be condemned for a growing flaw after a comparatively short life. The remaining axles, being sound, will continue to run and give a long mileage, and when finally removed will still be sound, though worn below the minimum size. The iron axles, on the other hand, begin the progress of disintegration^F at once. The more or less imperfectly welded fibers begin to separate, and after a certain time the great major-

ity have been condemned, while the greater number of the steel axles are still running, though possibly none of the iron axles failed as soon as the faulty steel ones.

Steel, however good and suitable in quality, cannot stand unless it is also of suitable form. Some have very incorrectly stated that the section of steel exposed to heavy service should be alike throughout. A car axle, according to this dictum, should be of the same diameter throughout its length. This form, however, was abandoned in the very early days of railroads, owing to the persistency with which fractures occurred just inside the wheel hubs. The true law is manifestly that the section should vary according to the strain, and that the strains should be as nearly uniform as possible throughout the axle, subject to the proviso that there should be no sudden change of form. It will be found that steel fails where this rule is disregarded and stands where it is observed.

One instructive instance is found in the well known

tween the armor plate and the skin of the hull compresses when the armor is struck by a shot, and its rebound fractured all the bolts tried until Palliser brought out a bolt in which the shank was reduced until its cross section was somewhat smaller than that at the bottom of the threads. When the rebound took place, this bolt stretched a percentage of the whole length of the shank, while with an ordinary bolt the stretch could only take place at the bottom of the threads, and this distance was too short in which to cushion the blow. A large number of failures of steel would never occur if attention were paid to the principle here involved and concentration of the maximum strain carefully avoided.




lowed by the furnace men, and those employed at the steel works had to follow suit. Thus three thousand men have been thrown out of employment all on account of a donkey engine. The difficulty was all pieced up with the exception of the locomotive men, to a ship's side. The hard wood backing used be-lagain taken on. The men demanded this, and the ing machinery. Many of the small plantations with

NOTES ON THE SUGAR INDUSTRY IN CUBA. BY HUMPHREY J. KIELY.

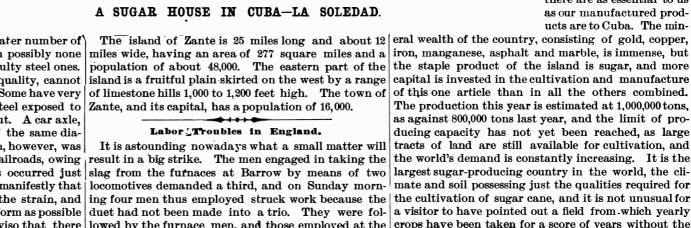
It is interesting and gratifying to note the rapidly increasing volume of business between the United States and Cuba. The wonderful natural resources of this fertile island, appropriately called "The Pearl of the Antilles," offer many opportunities for the profita-

ble investment of capital and for the consequent introduction of machinery and various mechanical appliances useful and in many cases necessary in the preparation of the products of its fruitful soil. The island is about 600 miles long, 21 miles wide in the narrowest part and 111 in the widest, and is distant 130 miles from Florida. It abounds in forest woods and produces all the fruits of the tropics in great abundance. It is only within recent years that our trade has increased with this country, and the late reciprocal arrangement has done much to extend that trade, especially when it is remembered that the agricultural commodities produced there are as essential to us as our manufactured products are to Cuba. The min-

The production this year is estimated at 1,000,000 tons, as against 800,000 tons last year, and the limit of producing capacity has not yet been reached, as large tracts of land are still available for cultivation, and the world's demand is constantly increasing. It is the largest sugar-producing country in the world, the climate and soil possessing just the qualities required for the cultivation of sugar cane, and it is not unusual for a visitor to have pointed out a field from which yearly crops have been taken for a score of years without the aid of fertilizer of any kind. Before the emancipation of the slaves, about twenty years ago, when the plantations were numerous and the price of sugar high, the margin of profit was so great that little attention was case of the bolts by which armor plates are attached who, having left their work without notice, were not paid to economy in production or the use of labor-sav-



It is difficult to conceive, without a personal inspection, the immense size and magnificence of the equipment of these central factories but some idea max be gained from the fact that they each represent an investment ranging from \$200,000 to \$1,800,000, and comprise in some cases 10.000 acres each. Central Caracas, probably the finest estate on the island, is valued at \$1,800,000. The central factories are usually an assemblage of very large roomy frame



An Earthquake in Greece.

Early in the morning of January 31, the island of Zante, on the west coast of Greece, was severely shaken by an earthquake, during which many business houses were wrecked and the roof of a prison fell



This engraving shows the bagasse carrier arranged on top of the furnaces, through openings in which the bagasse is delivered, and es to the fires.

A SUGAR MILL, CUBA-THE BAGASSE CARRIER.

in, wounding many prisoners. Two hours later the city general manager promised to deal leniently with them, structures, in which work loes on night and day withof Zante was shaken by repeated shocks, houses fell in but refused to take them back into the employ forthall quarters, and the prison became so unsafe that many with. Hence the continuance of the strike on so prisoners were removed. The people, in a panic, fled | frivolous a pretext. And this at a time when trade is from the houses and crowded the streets and market exceptionally bad, when orders are scarce and profits place. Scores of families left the town to camp in the practically *nil*, and when trade prospects are as gloomy fields on the outskirts, and many dead bodies were as they well can be !- Ironmonger.

out intermission during the entire grinding season, which commences late in December and ends in May. In some factories work is suspended a few hours Sunday morning for the purpose of oiling and cleaning the apparatus, but this practice is not general. The cane is plentiful and each vies with the other in strivmarket being found for their entire production. Every hour's delay, therefore, means its equivalent financial loss to the planter, and a serious accident to the machinery, entailing suspension of work, brings with it disastrous results. To guard against this every pre-

stantly on hand, and the resources for making quick repairs include on the principal estates a fairly well equipped machine and blacksmith shop, and in one case at least-"Central Constancia"-a foundry also. The large estates are also traversed by their own railroads, and locomotives and cars for transporting the cane form part of their equipment. These factories are filled with the most costly machinery of the best workmanship and material, and the whole process of manufacture is, by means of mechanical appliances, almost automatic in its character, as evidenced by the comparatively few laborers found employed. The field hands are, however, numerous, and include males and females of all ages. They are employed cutting cane in the fields, which is transported on railroad cars and heavy carts drawn by powerful oxen to the factory, and there deposited on the slowly moving cane conductor. This is the initial step in the manufacture, and the manual labor practically ends here, as from this time until the sugar is

supply of cane and necessitates the shutting down of constructed with forced draught for burning this ma the entire plant. The conductor is, therefore, of the terial. best construction, and is usually 125 feet long by 6 feet wide, and extends outside of the main building to cane, just as it is cut from the fields, contains within allow the cars and carts to run alongside and dis- itself not only the raw product, but also the fuel from charge their contents upon its surface. The cane is which the motive power to convert it into the finished piled on haphazard and usually lies in a mass about article is derived. This is a most important considera-

2 feet deep on the carrier, as it approaches the crushing rolls at a speed of 15 feet per minute.

The mills through which the cane passes are composed of three heavy chilled steel rolls 38 inches diameter by 7 feet 6 inches long,each weighing 12 tons, and connected by massive gearing. The power required for their operation averages 180 horse power. Notwithstanding their immense size, these rolls spring when grinding, as the great mass of cane is forced through a very small space, the receiving inlet being 1½ inches and the outlet 1/4 inch. Their average cost, including the engine, is \$30,000.

The cane emerges from the rolls crushed and hraddad the extracted

ing to produce the greatest number of tons, a ready the general marked improvement made in recent years is here afforded for improved machinery and laborin sugar machinery.

By the present method the green bagasse is discharged direct from the mill on to a bagasse carrier, practically impossible to produce the product with which consists of two endless link belts running parallel in a wooden trough, with hard maple flights at these advantages. The United States is certainly in caution is taken, and duplicate parts are kept con- tached at suitable intervals. In this conveyer the a most favorable position to develop and by energetic

saving appliances, and also how valuable and essential they are to the planter, as without their aid it is sufficient economy to compete with others possessing

105

canvass greatly increase

this trade, as the present reciprocity treaty admits

machinery of American

manufacture free of duty,

and imposes a heavy tax

on the same machinery of

foreign manufacture. Coupled with this great

advantage is the fact that

frequent steamers from

New York arrive there

within four days, while the

comparatively few freight

steamers from Europe are

The average selling price

usually 16 days in transit.

of a bag of sugar is \$10.

and the estimated cost of

manufacturing same \$6. It

has been stated by those in a position to know that

the average net profit to

the manufacturer is \$1.50

per bag, and as few of the

estates turn out less than

50,000 bags per season, it will be seen that the neces-

sary large investment is

warranted by the hand-

Illuminating Parades from Trolley Wires.

In Wilmington, N. C.,


the Street Railway Com-

pany, of which John H.

Barnard is general man-

ager, exhibited during a

some returns.



The endless belt cane carriers are seen in the distance. The cane is brought from the fields in carts alongside the carrier belts and thrown upon them, and by the carrier belts the cane is delivered to the crushing rolls.

A SUGAR MILL, CUBA-EL SAN FRANCISCO.

bagged the process is almost entirely mechanical. The bagasse is transported usually a distance of two or cane conductor is one of the most important parts of three hundred feet to the bagasse burners, and is there the equipment, as the stoppage of this cuts off the automatically discharged into the furnaces especially

From this brief description it will be seen that the

recent trades parade an extremely simple solution of the problem of satisfactorily illuminating floats for night parades. For the interesting occasion, the Willmington Street Railway Company offered to take contracts for lighting the floats with incandescent lamps. By several this offer was accepted, and so gratifying were the results that it is most probable that hereafter this method will be exclusively employed. To obtain contact with the trolley wire a very simple trolley was devised. A piece of stiff spring brass wire was coiled in two planes, the lowest

coil being fastened to the float. The horizontal coils afforded ample side motion, while the vertical ones gave good upward pressure against the trolley wire. From this various circuits were led about the float, the lamps being connected up five in series. The ground connection was very easily obtained by a little car with iron wheels six inches in diameter, built to fit the gauge of the track, which was towed under the wagon on which the float was built.

Thirty 16 c. p. lamps were found to give a splendid illumination to a very large float, and this, with the simplicity and small cost of the arrangement, makes it quite certain that practically all floats shall be so lighted in the annual parade next year. As their own exhibit the Wilmington Street Railway Company arranged a float on which was seated Benjamin Franklin drawing electricity from the clouds. His kite string consisted of a light bamboo pole, on the end of which was a broad sheet copper contact shoe. This shoe

juice running by its own gravity in canals to the defecators, from which it passes through the various stages of manufacture until finally discharged from the centrifugals in dark brown crystals ready for bagging.

In nearly all centrals two mills and in some cases three are used, in order to



The crushing rolls are seen at the right, also the cane carriers, which deliver the cane to the rolls.

A SUGAR MILL, CUBA-EL SAN FRANCISCO.

was entirely hidden by the kite, while the bamboo pole get the greatest possible extraction of juice from the tion when it is remembered that the cost of coal averwas concealed by a dark colored covering, from which cane. ages \$14 per ton delivered. The owner of one estate fourteen incandescent lamps protruded. The fif-The crushed cane, after passing through the last paid \$12,000 for coal in 1889, and in the following year teenth was dropped and illuminated the Leyden jar. mill, is called bagasse, and was formerly taken by hand saved that amount by the introduction of bagasse This float being built on a flat car, the ground conburners and carriers. This system is now in use in and spread to dry in the sun, and when thoroughly dried carried back and used as fuel. The sys- nearly all of the estates. tact was obtained through its wheels.—Street Railway

tem now employed, however, is more in keeping with I t will readily be seen what an important market Review.

How to Keep the Make Shop Free from Steam. Quentin McGall, of the firm of McGall Brothers, of Orange Valley, has just devised one of the most useful inventions for the hatting trade that can be imagined, and he not only has devised it but he has demonstrated that it will work by practical tests. Every hatter is aware of the difficulty experienced in keeping the sizing department free from fog or condensed steam in the winter months, and many have been the plans devised for obviating the trouble. Hoods with exhaust fans have been placed over the kettles and fans have been placed in ceilings and on the sides to suck out the moisture, but none have been satisfactory, although the hoods over the kettles have worked the best. Since the trouble was caused by the cold air from the outside finding its way into the shop and there being condensed by striking warm moisture-laden air inside, Mr. McGall decided that if the air which came in could coping of a wall, it will give the idea of a series of debe heated it would help the matter. Consequently he fenders of the obstacle.

had a large steam coil made, four feet square, and placed at one end of the new sizing shop recently put up by the firm. This he incased in a pine box, open at both ends. On the outer end he placed a large steam fan, speeded up to a high point.

When the apparatus was ready for the test the day was one of the coldest of the present season, and a good one to test the plan. The room was full of fog at the time. The effect when the fan was started was almost magical. The steam began to disappear at once, and in a few moments the room was as clear as the outside air and remained so as long as the fan was kept going. When the fan was stopped the steam at oncebegan to accumulate, and in a few minutes the room was as bad as ever. The firm is now arranging to place the device in all their make shops, and other manufacturers have arranged to do the same. The advantages of being able to keep the making departments free from steam are many. The conditions are much healthier, and a better grade of work can be turned out.-American Hatter.

THE FONTAINEBLEAU PROV-ING GROUNDS.

The time when proving grounds were of limited size, and their organization included only a butt and a few epaulements, is already very remote. New conditions have been imposed by the fact of progresses of all kinds realized by artillery. The proving grounds of the present day must necessarily be of great extent and be equipped in such a way that it shall be easily possible to solve most of the problems that are submitted to the art of war. In order to set forth more clearly the economy of such theaters of instruction, it is well to take one example, and we shall, to this effect, select the Fontainebleau proving grounds.

These grounds, directed east and west, occupy in the forest (very near the city) a strip of cleared land, 5.6 kilometers in length by 200 meters in width. Aside from a few hillocks, exercising upon their environs a

earth and a redan with escarpment wall, magazine shelter and guns in place. The redan is represented at B, in Fig. 2, which shows also a village with its church, A, a hermitage at H, and a certain number of pieces of walls. The village is made of boards. As for the walls figured, they consist of scantlings nailed to laths and painted white. The upper part, painted red, represents the coping, and a rectangle painted yellow, a door, etc. To an observer placed at a distance, the illusion is complete.

The study of the processes of representing troops is just as interesting. A board painted black and cut in such a way as to represent the head and shoulders of a man is held vertically by means of a picket driven into the earth. Here we have a sharpshooter crouching. An alignment of similar silhouettes offers the aspect of a line of infantry upon the knees. Nailed to the

opportune moment, to effect rapid changes of objectives. Now, such changes are obtained by a play of silhouettes arranged in such a way as to appear or disappear as many times as necessary, and that, too, at the will of the instructor. We give here, by way of example, a description of a line of disappearing infantry, represented in the foreground at C, Fig. 2.

The apparatus consists essentially of a large wooden axle supported by wooden bearings and established, perpendicularly to the line of fire, at the bottom of a trench in the form of a flattened V. The object of this arrangement is to protect both the axle and the silhouettes that it controls from the effect of bursting projectiles. The silhouettes consist of a wire frame simulating the human form and over which is stretched a black fabric. Levers are arranged to permit of revolving the axle, and consequently of raising or lowering the silhouettes at will. The maneuver of them is intrusted to men who actuate them by means of an



TELEPHONING FROM BOSTON TO CHICAGO.

Opening of the American Telephone and Telegraph Company's Telephone Line from Boston to Chicago, by the Governor achusetts, February 7, 1893. The picture shows a group of telephone officials assembled at the Telephone Building, 125 Milk Street, Boston. His Excellency Governor Russell speaking to Chicago; next behind the governor stands Lieut.-Gov. Roger Wolcott ; at the right Adj.-Gen. Samuel Dalton.

command of 5 or 6 meters, this strip is quite level. Three scantlings, 1:33 meters in height, are painted a plate assuring the protection of the latter; and,

iron wire cable, C (Fig. 2). The Fontainebleau proving grounds are equipped with eight lines of disappearing infantry, each 20 meters in length. Placed one behind another, they occupy an interval of 1,800 meters, whence it follows that their system, methodically utilized, permits of figuring the marching of a body of infantry gaining ground by successive bounds, and consequently constituting a movable objective. We also find in the proving grounds under consideration special apparatus designed to represent troops on a march and advancing and falling back in a continuous manner. A movable object of this kind (Fig. 2, F) consists of a system of two wheels or drums connected by an axle carrying uprights, to which are nailed horizontally arranged laths. Upon these latter are fixed silhouettes of infantry or cavalry soldiers. The traction, which may be effected in one direction or the other, is done by means of a cable drawn by a team of horses. The travel is about 700 meters. We must express our regret that, for want of space, we cannot here go into the very interesting details of this method of traction.

The installation, maintenance and maneuvering of these different objectives imply the organization of a force of operators, Now, as the maneuvering has to be executed in the course of the execution of the firing, this special force must necessarily be able to have at its disposal a certain number of shelters. Fig. 2 represents, to the left, the shelter formed for the men whose business it is to maneuver the line of disappearing infantry, C. Fig. 1 shows on a larger scale a few details of construction of this structure of security.

Essentially dismountable and of easy installation, a new model of low shelter comprises a full center arch of corrugated iron 1.5 mm. in thickness, composed of three parts riveted together and connected by angle irons; a plate closing the front provided with a sight hole 10 millimeters in height; a plate in the rear barring entrance to the shelter;

It rises solely by 50 meters at each of its extremities, which are, on the one hand, an eminence called Mail Henri IV., and on the other, a rocky plateau. In artillery practice, the firing is done in the east-west directhe Mail side, and fire their projectiles toward the plateau.

As for the objectives, the arrangement of these is such that they present to the *personnel* charged with black, to invest them with old wearing apparel. the execution of the firing the aspect of a striking reality. They are representations, as faithful as possible, of defensive means or various obstacles-of troops in the act of marching or that have come to a halt; guns in battery or drawn by horses: men on foot or on horseback, and in dispersed order or in mass, etc.

A few details here will not be out of place.

In the way of obstacles, we remark in the proving grounds under consideration various epaulements of service of instruction, it is necessary to be able, at an

black, and assembled jointedly in such a way that the one in the center exceeds the two others by 30 centimeters. Here we have a man upright upon his legs. Let

a certain number of these very simple apparatus be tion, in other words, the pieces are put in battery on juxtaposed, and we shall have a line of infantry standing (Fig. 2, D). If, in distributing sharpshooters over the ground, it is desired to come still nearer the truth, it is necessary, instead of painting the scantlings

> Manikins of analogous structure and organization may serve to represent combatants grouped in a special manner, or staff officers, etc. As for the campaign guns, caissons and teams, they are, as well known, figured in conformity with the prescriptions of the committee of artillery of April 22, 1884. Silhouettes of sharpshooters are employed to represent the

gunners.

finally, a mask protecting the front. The weight of the iron plates does not, as a whole, exceed 950 kilogrammes.

In order to effect the mounting of the shelter, it is well to proceed as follows: Upon the bottom of an excavation 1.2 meters in depth are established the arch and the front and rear closing plates and the mask. These four elements once in place, a ditch is excavated around the whole, and the earth therefrom serves to cover the arch to a depth of 1.5 meters. On the side of the batteries the shelter must be protected by a mass of earth 35 meters in thickness, in which are methodically buried two walls of dry stones. The organization of the Fontainebleau proving grounds includes a dozen shelters of this kind, each of sufficient size to accommodate eight persons.

The schools of instruction in firing would not be a In order to satisfy, in the rules, the exigences of the true means of teaching if the troops called upon to take part in them were not, at every instant, informed

FEBRUARY 18, 1893.]

as to the results, good or bad, of their firing. It has, therefore, been necessary to organize a rational service of observation. To this effect the sites of the objectives have been numbered from 1 to 30, and small boards carrying numbers distributed as follows have been inserted in the earth: The proving grounds having been divided into three longitudinal zones, the sites numbered from 1 to 10 occupy methodically the left part, the sites numbered from 11 to 20 the middle portion, and that sites from 21 to 30 the right part. The

sufficient number of datum points and permits of designating all the points of the ground with sufficient accuracy. The observers take their places in stations provided for the purpose, which are: (1) For campaign firing, the low shelters of the western route numbered from 1 to 4; those of Cormier, numbered 2 and 3; and (3) those of Salamandre and Redan; and for siege and place firing, the high shelters of Mont Morillon, Mont Aigu and of the Signal of Cormier. Each observer has assigned to him a transverse band (clearly determined) of the firing field. Thus, for example, the eight lines of disappearing objects pertain to the Cormier post No. 2. The results of the firing, duly observed, are immediately transmitted to the proper person by means of the telephone, for the grounds are provided with a telephone service. Two distinct lines, both starting from the Mail station, run, one of them along the north and the other along the south edge of the forest. These lines connect, between them, all the stations and shelters appropriated to the personnel of the different services-maneuver of the objectives, observation, telephone, and service of security.

A word or two touching the mode of execution

essence, such execution is nothing less than easy, considering the exceptional conditions of the grounds in question. The Fontainebleau proving grounds are, in fact, crossed by four frequented roads and a large number of paths. It is, moreover, surrounded with woods.

In order to prevent, as far as possible, all chances of accidents, vedettes and orderlies, as well as sentinels installed in stations, are employed. Charged with the service of surveillance at a great distance, it is the duty of the vedettes to bring pedestrians, horsemen and vehicles upon the roads, which, crossing the grounds, are carefully guarded. These roads are barred by orderlies, whose instructions are to open them only upon the order of the commandant of the firing schools. Posts of surveillance are installed around the grounds, the principal of these being that agroup of batteries to perform exercises of such a naof the Mail, which occupies a dominant position. In ture as to bring into relief the role that the artillery of the value of genius when it makes a hit.

that is to say, when the zone to be interdicted is maximum, there is a concurrent and simultaneous operation of five posts of security (not including that of the Mail), each having its particular orders, viz. : Three posts of orderlies employed in guarding the Ronde, Orleans and Nemours roads; one post at the Puits du grounds. All these posts are connected by telephone establishment of this system of boards furnishes a and communicate with each other by the aid of sig-begin the artillery duel; the enemy's artillery disap-

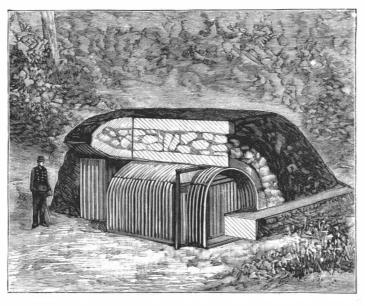


Fig. 1.-A LOW SHELTER OF THE FONTAINEBLEAU PROVING GROUNDS.

of the latter, which is of prime importance: In its nals, consisting of wooden frames covered with white cloth, which, when maneuvered, detach themselves very well from the dark background of forest trees. Moreover, acoustic signals are made when need be by a dozen trumpets. Upon the whole, the Fontainebleau proving grounds are, in a measure, a true stage upon which the low shelters (which are as it were the side scenes of it) permit the commandant of the schools of firing to operate changes of scenery, and even of view, at his will. This officer, in fact, cap, at will, move almost all the objects, cause the appearance or disappearance of batteries, lines of infantry and sharpshooters, and represent troops in march, etc. Hence it follows that it is possible for him to give representations' of actions of war possessing the stamp of reality.

A director of maneuvers is, for example, able to cause

case the batteries are firing from the foot of the Mail, is called upon to play when it is a question of its sustaining an attack and of afterward seconding a defense. The programme of such operations would be, for instance, as follows: The setting in action of a battery of the group (vanguard battery) to fire upon the first infantry troops of the enemy and cause the latter to deploy; the enemy retiring and the infantry having, Cormier to watch the center of the field of fire, and by supposition, gained ground, the marching forward one at the Salamandre to watch the back of the of the group in order to put itself in battery against a line of the enemy's artillery already in position, and to

pearing, the changing of objective in order to fire upon the infantry as well as upon a village supposed to be garrisoned with troops; the taking of position in front of the village by the enemy's artillery, in order to support the attack of the infantry and that of a line of cavalry charging one of the batteries.


Now if the reader will be kind enough to impress his mind with the descriptive details above given, he will be soon convinced that such a programme can be easily carried out upon the perfected proving grounds of Fontainebleau. It is an intelligently equipped stage upon which are produced scenes that one has a right to take for true images of the operations of war. The young student officers of the School of Application who take part in these interesting exercises can but acquire therein correct ideas as well as the precocious experience indispensable to him who wishes to practice the difficult profession of artillerist with distinction.-La Nature.

The Silk of Spiders.

In the Revue des Sciences Naturelles Appliquées for March, 1892, there is a paper by Rev.

P. Camboue on the silk of spiders. After giving a history of the attempts to obtain and use the silk of spiders, he gives some interesting experiments of his own, made on a large orb-weaving spider of Madagascar, Nephila madagascariensis Vinson. He finds that the spider furnishes the most silk after she has laid her eggs. From one spider there was obtained in twentyseven days nearly four thousand meters of silk-over three miles. The silk was of a golden yellow color. He gives the plan of an apparatus for winding the silk, which, however, as he says, is imperfect. Nothing, however, was done as to the raising and keeping of the spiders in large numbers, undoubtedly the most serious question.-Nathan Banks.

THE \$3,000,000 which the hat manufacturers of the country have got to hand over to the inventor of the sweat band used on hats affords a striking illustration



A. Village. B. Redan. C. Line of disappearing infantry. D. Line of standing infantry. E. Line of sharpshooters. F. Line of movable infantry. H. Hurmstage. Fig. 2.-WESTERN PORTION OF THE FONTAINEBLEAU PROVING GROUNDS.

RECENTLY PATENTED INVENTIONS. Engineering.

BOILER FURNACE.—Thomas J. Grosh, Savanna, Ill. The exterior cylindrical shell of this furnace has an inverted cone-shaped lower end forming a water compartment within which is the fire box, water flues in the inner surface of the sides and top of the shell extending within he combustion chamber, while a sleeve connects the top of the fire box wi h the removable cover of the shell, and a filling tube extends through he sleeve to deliver fuel to the fire. The water flues have their ends expanded and calked in the top and sides of the fire box, and the boiler is designed to be very effective, while avoiding all possibility of leakage at the tubes.

VALVE GEAR FOR STEAM ENGINES. Thomas M. Pusey, Westchester, Pa. Within a casing mounted to turn and driven from the main driving shaft is a wing mounted to oscillate, and acted on by steam leading to he casing from the steam chest, while springs press on opposite sides of the oscillating wing and a shaft carrying the wing has a crank arm connected with the sliding valve for the inlet ports of the engine. The construction is simple and durable, and the valve is designed to utilize the steam to the fullest advantag

VALVE FOR HYDRAULIC MACHINERY, ETC.-John W. Cabot, Boston, Mass. The valve body, according to this improvement, has connected cylinders with an inlet and outlet, and exhaust, in combination wih two apertured valve seats, one between the inlet and outlet and he other between the ou let and the exhaust, apertured valves turning on hese seats, and so ar ranged that when one opens the other closes. No gas kets, soft packing rings, etc., are employed in the valve, which is arranged to take up all wear and prevent leakage, so that, without any especial adjustment or attention, the machinery in connection with which it is used will stand motionless at any desired position without requiring additional hydraulic pressure

STEAM BOILER AND WATER HEATER. —Thomas C. Andrews, New York City. This boiler comprises several sections, one on the other, secured together, with a central heat compartment and a hot water chamber around it in each section, all communicating, while there are communicating water return chambers exterior of the hot water chambers. The construction is designed to afford low pressure steam if desired, or hot water, for house warming purposes, in the most efficient

Railway Appliances.

CAR COUPLING.—Arthur F. Nesbit, Milton, Pa. An arm having a projecting lug extended vertically into the link recess of the drawhead and rests against shoulders, while a lever fulcrumed on he drawhead carries the pivot for the upper end of the arm, he lug on the latter engaging the under side of the lever. The device is of simple and durable construction, the coupling taking place automatically as he cars come together, while he uncoupling may be effected ei her from the side or top of the car.

CAR COUPLING.—George S. Gaines, Corona, Ala. This is an improvement on a formerly patented invention of the same inventor, where swinging fenders were used to guide an arrow-head coupling link between the pin and a spring-bearing plate, to hold he link in coupled position. By the improved construction, the fender plate is rigidly held in the drawhead, and the rear end of the link is allowed free lateral play, while the apex or bent edge of the fender is arranged slightly in advance of he pin, and the link head is guided to pass the pin and engage the yielding spring plate.

Mechanical.

CARPENTERS' SQUARE.—Harry M. Stocking and Eugene L. Vroom, Castleton Corners, N.Y. This is a separable square, its arms being readily taken apart to pack the tool in small space, while it is of he exact shape of a one-piece square when its arms are locked in position. The locking mechanism is so located that it is not visible, and cannot interfere in any way with the use of the square, and this mechanism can be operated by a nail, the shank of an awl, etc.

CAM.-Giacomo Parcho, Sierra City, Cal. This improvement consists of two cam arms, each having a half hub, one of the arms having a slot extending on both sides of the half hub and adapted to be engaged by a tongue extending to both sides of the half hub of the other cam arm. The cam thus constructed may be conveniently and securely attached to a shaft without disturbing the other cams, or removing the shaft from its bearings.

GUIDE FOR STAMP MILLS.-Edmund Major, Terraville, South Dakota. This is an improvement on a formerly patented invention of the same inventor, providing for quickly and conveniently adjusting the several parts to take up wear, and without removing the blocks. The invention consists of a keeper adapted to be fastened to a girtor rail formed with downwardly and outwardly inclined sides, a flange being held adjustably on the keeper.

which are barriers to deflect and scatter he seed as it use of students, builders, and architects. On the whole, leaves the spout, there being also in the rear section of the spout a valve to control the quantity of seed delivered. The spout is turned or thrown from side to side to throw out the seed with force, and scatter it over a large area The spout may be removed when going to or coming from the field, and the whole device takes up but little room.

ANIMAL HOLDER.-Oliver M. Kelso, Rock Rapids, Iowa. This is a cheap and convenient device for fastening together the feet of a hog, sheep, calf, or other animal, holding them comfortably and so the animal will not be injured. A bar with reduced rounded portions fits against the legs, and sliding yokes span its reduced portions, the yokes embracing the legs of the animal, here being sliding clamping pieces on the yokes, and fastening devices to secure hem in position.

Miscellaneous,

KITE.-John W. Davis, New York City. This is a strong and collapsible kite, which may be folded in small space and carried on shipboard, and to be connected with lines so that it can be steered to carry a life line ashore or to drag a spar, buoy, or other article to the shore. On opposite sides of the center of the kite are secured bridles comprising several cords having their attached ends in alignment, flying lines being secured to the free ends of the bridles, and he kite has cross ribs, wi h a separate steering line secured to a cross cord connecting two of its projecting ribs.

STONE SEPARATOR.—James Cornelius and Edmund R. Collins, Brooklyn, N.Y. This is an improvement in machines for extracting stones from clay, that the clay may be cheaply and easily worked to produce a fine article in the way of porcelain, tile, and similar materials. The clay-feeding machine has a discharging nozzle, in which screens are held and adapted to move transversely, so that one screen follows and replaces ano her, the screens having inwardly extending stoneemoving flanges.

TICKET PRINTING APPARATUS. - Albert R. Abbott, Boston, Mass. This is an apparatus designed to print all kinds of tickets, number hem consecutively, and count the total of all the tickets issued as well as the total of each especial kind. The apparatus is more especially designed for use in heater ticket offices, on railroads, etc., enabling he operator to at once print and issue a ticket to any point or for any seat, and pre

erve a complete record of all the tickets thus issued BANK CHECK, ETC.-William T. Dore-

mus, Flatbush, N. Y. This is an improvement on a formerly issued patent of the same inventor, providing an improved form of bank check, draft, or other like money order, to prevent changing, altering, or raising the instrument, which is made with spaces, numerals, aud lines so arranged as to prevent fraud when filled out. A stub-like extension has spaces in each coupon division to contain a separate figure of the series in regular order, facilitating the writing of the signature under proper numerals, and serving as a readily discernible check on the amount.

TROUSERS HANGER.—Adolph Feiner Lexington, Ky. Two body strips are arranged parallel and adapted to slide independently, and removably connected thereto are tabs constructed to received buttons and arranged in pairs, the tabs of each pair having a hinge connection. The device is simple and inexpensive, and can be quickly applied in such manner as to support the trousers to give to them the most desired shape

CLOTHES PIN.-John B. Lockwood, Helmville, Montana. This pin consists of two pivoted members, one end forming a handle and the o her a clamping jaw, there being a cam surface on the outer face of one handle section and a latch pivoted to the handle of the opposite section. The pin may be quickly and conveniently locked upon or unlocked from a line by using only one hand.

CAKE CUTTER.—Anders A. Soderberg, oston, Mass. A frame carrying two rollers is designed to be run over the dough of which the cakes are to be made, the rollers being each armed with part cutters, whereby one part of each cake is cut by one roller and the other part by the other roller. The device is designed for both bakers' and family use.

Designs.

PATTERNS FOR TEXTILE FIGURES.-Jean Pierre Gelas, St. Etienne, France, has obtained three patents for designs, of which the leading feature of one is a button-like figure consisting of intersecting band like figures, each composed of parallel strands, giving a ground work of hatched appearance. Ano her design has intersecting right-angled band-like figures, the middle portions being given a twisted columnar appearance, and the background having a wavy surface. In he third design, band-like and strand-like figures are produced in low relief, and are given a broken or plaid-like appearance, serving as a background for the strands and bands.

it bears companion with Parker's Glossary of Architec ture.

THE CELESTIAL PLANISPHERE. Price \$3.00.

THE CELESTIAL PLAINSPHERE HAND BOOK. Compiled and edited by Jules A. Cowlas. Chicago: Poole Bros. 1892. Pp. xiv, 110. Price \$2.

It is difficult to imagine how astronomy could be studied under more favorable auspices han wi h this planisphere and the very elegantly illustrated descriptive hand book accompanying it. The planisphere is of he usual type except hat, askeletonscreen being used, almost the entire sky area is uncovered. This in itself is a distinct advan tage. Special scales for measuring polar distances and declinations accompanying the planisphere. The book and planisphere together give an admirable popular pre sentation of the heavens, and the two used as companions will, we are sure, meet with much appreciation. We feel that they can be warmly recommended to the public who are interested in distant worlds.

KASMAL IDIOMA. Gramatika uti Nove Prata Kiamso Orba. Da José Guardiola. Paris: Garnier Hermanos. 1893. Pp. 97.

The above is the title in the new Orba tongue of a little grammar for beginners in Sr. Guardiola's rival to Volapuk. The translation of the above title is "Universal Idiom. Grammar of a new language called Orba. By Jose Guardiola." The work marks a new attempt to create a universal language for use in commerce and for travelers. The author has not studied Volapuk. He therefore starts upon an unprejudiced basis. He aims at the production of a melodious language, trying to cut out all disagreeable sounds. Twenty-one of our letters suffice for his alphabet. Simplicity has been selected as the author's guiding star. One conjugation, undeclined nouns, the use of prepositions for the oblique cases are characteristic features. Less than three pages comprise he necessary syntax. The text of the book is in Spanish, and he treatment of the subject is remarkable for its scope and style.

Any of the above books may be purchased through this office. Send for new book catalogue just pub-lished. MUNN & Co., 361 Broadway, New York.

SCIENTIFIC AMERICAN BUILDING EDITION. FEBRUARY, 1893, NUMBER.-(No. 88.)

TABLE OF CONTENTS.

- 1. Elegant plate in colors, showing a very picturesque dwelling at St. David's, Pa. Floor plans and perspective elevations. An admirable design. Mr. N. Trumbauer, architect, Philadelphia, Pa.
- 2. Plate in colors showing a residence at Bridgeport, Conn. Two perspective views, one interio and floor plans. Messrs. Longstaff & Hurd, architects, Bridgeport, Conn. An excellent design.
- 8. A model dwelling at Holvoke. Mass., erected at a cost of \$6,000 complete. Perspective views and floor plans. H. W. Coolidge, architect, Holyoke. A pleasing design.
- 4. A cottage erected at Cranford, N. J., at a cost of \$5,000. Floor plans, two perspective views, etc. F. W. Beall, architect, New York.
- 5. The First Baptist Church recently erected at Warberth Park, Pa., at a cost of \$6,000. A unique design in he Gothic style of architecture.
- A residence recently erected at Bridgeport, Conn., at a cost of \$5,900 complete. A picturesque design. Perspective elevation and floor plans. Mr. C. S. Beardsley, architect, Bridgeport.
- An elegant residence recently erected at Newton Highlands. Mass. Perspective view and floor plans. Cost complete \$6,472.
- An attractive design for a suburban dwelling at Holyoke, Mass. Perspective elevation and floor plans. Messrs. Gardner, Pyne & Gardner, architects, Springfield, Mass.
- 9. A row of model dwelling houses on West Sixtyeighth Street, New York City. An exquisite design. Floor plans and perspective.
- 10. A cottage at St. David's, Pa., recently erected at a cost of \$5,100 complete. Floor plans and perspective elevation. Messrs. F. L. & W. L. Price, architecta, Philadelphia,
 - Views of the extensive red sandstone quarries at Potsdam, N. Y., together with views of various public and private residences built of Potsdam red sandstone.
 - Perspective and floor plans for an architect's resi dence at Buffalo, N. Y.
- 13. Miscella contents: Architecture in brick-Architecture and the phonetic arts .- The housing of workers.-Coller roofs __Roman temples

Business and Personal.

The charge for Insertion under this head is One Dollar a line for each insertion; about eight words to a line. Advertisements must be received at publication office as early as Thursday morning to appear in the following week's issue

Acme engine, 1 to 5 H. P. See adv. next issue.

"U. S." metal polish. Indianapolis. Samples free. Stave machinery. Trevor Mfg. Co., Lockport, N. Y.

Cheap 2d-hand lathes & planers. S. M. York, Clev'd, O. Universal and Plain Milling Machines Pedrick & Ayer, Philadelphia, Pa.

For Sale-A valuable patent in the carriage line. Address "Carriage Patent," P. O. box 773, New York.

Steam Hammers, Improved Hydraulic Jacks, and Tube Expanders. R. Dudgeon, 24 Columbia St., New York. Screw machines, milling machines, and drill presses. The Garvin Mach. Co., Laight and Canal Sts., New York. Centrifugal Pumps. Capacity, 100 to 40,000 gals. per minute. All sizes in stock. IrvinVan Wie, Syracuse, N.Y. Portable engines and boilers. Yacht engines and boilers. B. W. Payne & Sons, Elmira, N. Y., and 41 Dey Street, New York.

For Sale-Names and addresses of machine shops in Ohio, Indiana, and part of Pennsylvania for \$1.50. Adtress S. P. Hick, Sidney, Ohio.

To Let-A suite of desirable offices, adjacent to the Scientific American offices, to let at moderate terms. Apply to Munn & Co., 361 Broadway, New York.

Fine Castings in Brass, Bronze, Composition (Gun Metal), German Silver. Unequaled facilities Jas. J. McKenna & Bro., 424 and 426 East 23d St., New York.

For the original Bogardus Universal Eccentric Mill. Foot and Power Presses, Drills, Shears, etc., address J.S. & G. F. Simpson, 26 to 36 Rodney St., Brooklyn, N. Y. The best book for electricians and beginners in electricity is "Experimental Science," by Geo. M. Hopkins. By mail, \$4; Munn & Co., publishers, 361 Broadway, N. Y.

Kennedy Valve Mfg. Co., manuf'rs of brass, iron gate valves, patent indicator valves, fire hydrants, globe, an-gle, check, radiator, and safety valves, 52 Cliff St., N. Y.

Canning machinery outfits complete, oil burners for soldering, air pumps, can wipers, can testers, labeling machines. Presses and dies. Burt Mfg. Co., Rochester, N.Y.

Competent persons who desire agencies for a new popular book, of ready sale, with handsome profit, may apply to Munn & Co., Scientific American office, 361 Broadway, New York.

Send for new and complete catalogue of Scientific nd other Books for sale by Munn & Co., 361 Broadway, New York. Free on application.



HINTS TO CORRESPONDEN'I'S.

- HINTS TO CORRESPONDENTS.
 Names and Address must accompany all letters, or no attention will be paid thereto. This is for our information and not for publication.
 References to former articles or answers should give date of paper and page or number of question.
 Inquiries not answered in reasonable time should be repeated; correspondents will bear in mind that some answers require not a little research, and, though we endeavor to reply to all either by letter or in this department; each must take his turn.
 Special Written Information on matters of personal rather than general interest cannot be expected without remuneration.
 Scientific American Supplements referred to may be had at he office. Price 10 cents each.
 Books referred to promp Iy supplied on receipt of price.

Minerals sent for examination should be distinctly marked or labeled.

(4668) G. E. J. asks how construct a bell circuit so that he can place a bell at each end of the line, and ring up from either end on the same circuit, using an open circuit battery. A. You can arrange an open circuit bell to be rung at either end of the line by employing two wires, placing one bell, one battery and one push button in each wire, and using he ground for return in either case. 2. Please explain how to construct an electric telephone receiver for private use. A. You will find electric telephones described in SUPPLEMENT, Nos. 575 and 142.

(4669) A. H. writes: Please inform us what the standard rule is as to the number of cubic feet to a ton of ice. A. Solid ice is 381/2 cubic feet to the gross ton, or 341/2 cubic feet to the net ton. Ice in storehouse packed solid 42 cubic feet and 38 cubic feet respectively per ton.

(4670) P. F. D. asks what the process is for tinning or whitening small articles of brass. A. Immerse the brass articles, previously made perfectly clean, in a solution, boiling hot, of

, 8 -,	
Ammonia alum	0 Z.
Boiling water	"
Boiling water121/2 Protochloride of tin1	44
Vhen properly whitened, wash in hot water.	

(4671) J. C. A., Jr.-A good cat in your

BUTTON TURNING MACHINE.-Martin Woods, Newark, N. J. A hollow drive shaft capable of divide the surface into rectangular figures, in each of endwise and rotary movement has at one end an interior beveled surface and is connected at the opposite end with a clutch, a spring bearing at one end on a fixed support and at the other end against the clutch, while a shaft turning in the hollow shaft has at one end a chuck with a conical surface to engage the beveled surface of the hollow shaft, a lever being connected with the clutch, by the manipulation of which the drive shaft is carried into frictional engagement with the chuck. The machine is very simple, works rapidly, and the cutting tool may be conveniently sharpened.

Agricultural,

H. Franzen, Golden, Ill. The seed is carried in a bag suspended by a strap from the shoulder of the operator, telescopic sowing spout, in the outermost section of ine art volume, but is a thoroughly practical work for the

ORNAMENTATION OF GLASS.-William

L. Pilkington, St. Helen's, England. In the surface of the glass oblique, parallel V-shaped grooves intersect and which is a depression, the four walls of the depression converging to a common center.

Note.-Copies of any of the above patents will be furnished by Munn & Co., for 25 cents each. Please send name of the patentee, title of invention, and date of this paper.

NEW BOOKS AND PUBLICATIONS. THE AMERICAN GLOSSARY OF ARCHI-TECTURAL TERMS. By Geo. O. Gam-sey. Chicago, Ill. Large 8vo, cloth. Price \$2.00.

The definitions are concise, and the illustrations are BROADCAST HAND SEEDER.-Harm printed on the left hand page and definitions on the right hand page. The work is undated, and we regret to say unpaged, but we learn from the preface that it is the third and from one side of the bag at its bottom extends a (1892) edition. The work makes no pretence to being a

An automatic perspective machine, illustrated. Drake's Columbus drinking fountain .-- Sleigh bells.-A planing machine requiring little room, illustrated.-An improved side and roofing tile, illustrated .- An improved spring hinge, illustrated.-An improved hand planer and jointer, illustrated .- To darken oak .- An improved automatic water gate, illustrated.

The Scientific American Architects and Builders Edition is issued monthly. \$2.50 a year. Single copies, 25 cents. Forty large quarto pages, equal to about two hundred ordinary book pages; forming, practically, a large and splendid MAGAZINE OF ARCHITEC-TURE, richly adorned with elegant plates in colors and with fine engravings, illustrating the most interesting examples of Modern Architectural Construction and allied subjects.

The Fullness, Richness, Cheapness, and Convenience of this work have won for it the LARGEST CIRCULATION of any Architectural Publication in the world. Sold by all newsdealers.

> MUNN & CO., PUBLISHERS, 361 Broadway, New York.

cellar or garret would probably soon rid your house of rats and mice, but if you prefer trying some other means, we would suggest baiting the rats and mice for a few days in one place, and afterward placing a trap of approved construction in that place, when you will probably be able to clear the house

(4672) J. McR. asks: What is my best plan to erect building for storing stone lime to prevent slaking? A. Lime if to be stored for any length of time should be packed in tight barrels in a dry atmosphere or as soon as drawn from the kilns, and placed in a building that if made for the purpose should stand entirely clear of, he ground, wi h a clean wind sweep under it and so arranged that the storage room can be opened free to the air when dry, and closed when the atmosphere gets moist or in rainy weather.

(4673) J. K.-You cannot operate a single incandescent lamp to advantage wih storage batteries, and primary batteries are out of the question. Any storage battery that would operate a single incandescent lamp would furnish current enough for a series of lamps. Primary batteries require continual attention, and the light produced by them is expensive.

(4674) S. P. asks: 1. What is the usual boiler? Is it feasible to do the work with steam and way to fix railings, grills, etc., in concrete, in brick, or stone? What materials are used, how mixed and applied ? A. Lead is generally used for fastening railings to stone. Holes drilled from 3 to 4 inches deep. Spuds or posts roughened at bottom, lead poured and calked when cold. Pure Portland cement makes a good fastening for bricks, stone, or concrete, only requiring a little deeper setting, say 5 or 6 inches for stone and 6 to 8 inches for brick and concrete. The Portland cement should be mixed thic't and driven in with a tamp. 2. Is there anything that can be applied to wood to make it impervious to water under pressure say of 150 pounds per square inch, as water pipes for instance? A. Wooden water pipes can be made impervious to water by immersion in hot asphalt for a few minutes and the asphalt drained out. Hot paraffine may also be used, but does not penetrate the wood as well as asphalt. 3, Suppose I wish to convert decimals of small denomi nation as 0.0001265 into the metric system, as equivalents, what should I call it? I find nothing lower than a millimeter. A. The reduction of a decimal value of any unit into a metric unit is made by multiplying the decimal by the ratio of the metric value to the primary unit value; so if your decimal 18 of one inch, your multi-1

plier will be $\frac{1}{0.03937079} = 25.4 - \times 0.0001265 = 0.0032131$ of a

millimeter. 4. What is lapping and how is it done? It is a finish I am told after grinding fine work in machine, etc. Are there any books on grinding and lapping published? A. Lapping is truing a surface on a flat wheel, which may be of metal charged with fine emery, or on the flat side of an emery wheel. See "Hand Book for the Artisan, Mechanic and Engineer," by O. Byrne, \$5 mailed. It has a full description of polishing and lapidary work.

(4675) C. K. F. writes: 1. In a book by T. O'Conor Sloane he tells how to make a Lalande Chaperon battery. He takes an empty tomato can places a quantity of oxide of copper on a layer of iron borings, clippings, etc., on the bottom of the can; a porous cup is then placed in the inside of the jar filled with a 10 per cent solution of caustic soda, a zinc placed inside of this. He says the battery will give electromotive force 0.75 of a volt. How long do you think such a battery would last? Do you think it would pay to make some? Would it give the E. M. F. named above? Would it do as well to omit the porous cup and fill the can with the solution and suspend the zinc plate from the cover? Does a battery of this type emit any fumes or smell while at in the month, and when the wires are touched to the work? Do you think it would work? A. The porous cup or some equivalent is necessary in the battery as described, only to keep the zinc from touching the iron. An iron wire gauze cup might be used if the zinc were kept from contact therewith by blocks of wood. It gives a low E. M. F. 0.50 to 0.75 volt, has rather low re sistance, but is not what is known as a strong battery by any means. It, will last quite long and is excellent for open circuit work. The battery emits no fumes 2. We made a motor of the Siemens type armature and wound for a series motor. It would not run when connected as a series machine on one large cell of the Ideal storage type; when we connected it as a shunt, it ran very fast. We have 6 coils No. 20 A. W. G. on armature, and No. 18 on field magnet; the armature is made up of iron washers with one-half pound of wire, Can you give explanation? A. Your motor, we presume, was of too high resistance for your battery. It ran on lower E. M. F. when connected in shunt.

(4676) J. J. K. writes: A says that the sharp cracking sound heard in steam pipes when steam is turned on in the morning is caused by the water re maining in the pipes, which is the condensed steam of the night previous. B contends these sounds are produced by the rapid expansion of the pipes in cons quence of the steam rushing through them, and that the water produces only a low gurgling sound, which may be heard at any time steam is turned on. A. The cracking or hammering in steam pipes is made by the surging of the water of condensation from the steam It may be water that has remained over night in the pipes if they have not been thoroughly drained, or the water condensed in cold pipes, which condenses the steam very fast when first turned on. The hammerin may also occur at any time by neglect in properly pr viding for the drainage of all the pipes in the supp and return as well as the coils or radiators. The me passage of the steam only causes a whistling nois and the expansion and contraction of the pipes caus no noise whatever, unless a very great length of pi drags on a solid fastening or support.

(4677) J. R. P. asks how to mend glas jars. A. The Pharmacist recommends the following a proved recipe : "Take 1 ounce of Russian isinglas cut it in small pieces, and bruise well, in order to sep rate the fibers, then add 6 ounces of warm water, as leave it in a warm place that the isinglass may dissolv which will require from 24 to 48 hours. Evapora this to about 3 ounces. Next dissolve 1/2 ounce mast in 4 ounces of alcohol, and when this is ready, transf the isinglass from the evaporating dish to a tin can (empty ether can will be found convenient), heat bo solutions, and add the mastic solution to the isingla in small quantities at a time, shaking the can violent after each addition. While still hot strain the liqu through muslin cloth and put up in 🕉 onnce bottle This cement is very valuable, and articles, such mortars, graduates, etc., mended by it have been use for years, and, in fact, seem to be stronger th they were originally." From the "Scientific America Cyclopedia of Receipts, Notes and Queries.' (4678) E. P. W. asks: What hor power engine would it take to drive a pump forci water into a cylinder under a pressure of one thousa pounds to the square inch, the cylinder having an ope ing or discharge pipe of 1/2 inch in diameter, the ope ing of 1/2 inch to be open all the time and the pressure be maintained at 1.000 pounds? A. You will require horse power for maintaining the pressure as stated.

hot air mixed in proportion of two to one-two of steam and one of hot air? If so, is there any economy in it? The working pressure is to be 100 pounds a square inch. A. There is no economy in pumping air into a boiler to use with steam. It costs more to compress air than the work it returns. There is no danger, and it is feasible, to use aerated steam in any desired proportion. The only economy ever claimed was the saving of the latent heat of the steam that the air displaced, but it costs more than the heat expended in compressing the air by a steam-driven com-

(4680) S. E. B. asks: Is there any foundation for the oft-advanced theory that burning zinc (in small pieces occasionally) in soft coal heaters will remove soot from stove pipes and chimneys? If not, is there any way to keep them free except by taking them down ? A. There is a possibility that the zinc in oxidizing and passing through vertical pipes and chimneys deposits a coat of white oxide upon the surface, which may detach the soot that is afterward deposited and cause it to fall, when it may be readily cleaned out. We have no evidence that the soot is burned or destroyed by the zinc. We know of none but the old way of cleaning that is reliable.

(4681) J. C. W. writes: Please explain the following: During the present cold spell, many of the water pipes in our dwelling houses have been frozen, and singularly enough the hot water pipes were oftener closed than the cold ones, where hot and cold water were in use. Upon inquiry I find that this was not in isolated cases, but very generally, and in many instances the hot and cold pipes lie together. A. The heating of the water expels the air, which is often seen to sputter from the hot water faucets. Water without air, or from which air has been expelled by heat or otherwise, freezes slightly easier than aerated water.

(4682) G. W. R. asks how wide Behring Strait is at its narrowest point, and also the depth of the Strait at this point. A. Behring Strait is 60 miles wide. A small island is in the Strait 40 miles from the Alaska shore. Water of the Strait 25 fathoms deep.

(4683) F. K. H. writes: I would like you to please give me an answer why a bell worked on one wire, a galvanized wire, the wire three blocks distance, and I use the ground for return, have got six cells of battery. At the end of the line where the bell is, the current is so strong it can hardly be held bell it does not ring. I know that it is not the fault of the bell, because when it is connected direct from the battery it rings. A. Probably the difficulty with your electric bell is that its resistance is too great, or that you have not sufficient battery power to overcome the resistance of both the line and bell.

TO INVENTORS

An experience of forty years, and the preparation of more than one hundred thousand applications for patents at home and abroad enable us to understand the laws and practice on both continents, and to possess unequaled facilities for procuring patents everywhere. A synopsis of the patent laws of the United States and all foreign countries may be had on application, and persons contemplating the securing of patents,eit er at home or abroad, are invited to write to this office for prices which are low, in accordance with the times and our extensive facilities for conducting the business. Addre MUNN & CO., office Scientific American, 361 Broad way, New York.

INDEX OF INVENTIONS For which Letters Patent of the United States were Granted February 7, 1893,

AND EACH BEARING THAT DATE.

[See note at end of list about copies of these patents.]


		sulphurizing furnace. Smoke consuming fur-	lator.
ring	Acid, making nitric, O. Guttmann 491,481	1800. (01115)	Rein button, J. T. Swartz
pro-	Air compressor, hydraulic, G. H. Walker 491,391	Furnace, M. W. Keene	Rolling and bending metal into spiral forms,
ply	Aluminum and forming alloys thereof, elec-	Gauge See Coupling gauge.	machine for, W. D. Eynon 491,341
P.3	Aluminum and forming alloys thereof, elec- trically reducing, T. L. Willson	Gauge. See Coupling gauge. Game apparatus, C. Trogdon	Roofing, paying, etc., composition for, D. A.
iere	Animal trap. G. Andrews	Game board, G. H. Monks 491.293	Wray
ise,	Aniual trap, L. Herman 491,309	Garment fastening, B. Bernstein	Rotary engine, A. D. Bellinger 491,402
lses	Artificial board, J. E. Eaton 491,092	Garment hook, G. B. Mershon, Jr 491,435	Salt manufacturing apparatus, J. Runciman 491,376
. [Axle box, J. M. Smith	Gas, apparatus for the manufacture of, J.B.	Sash balance, E. L. Bullock
pipe	Barrol Alling annaratus P H. Shumway 491 195	Archer	Sash fastener. A. Barton
	Barrel filling apparatus, P. H. Shumway	Gas engine, J. S. Biggar	Sawmill carriage setting device, J. H. Dodds 491,090
	Bearing plates, manufacture of center, C. T.	(las, making pure carbonic acid, E. Luhmann 491,365	Sawmill carriages, mechanism for operating, E.
ass	Schoen 491,192	Gas, manufacturing, J. B. Archer 491,066	A. Reese <i>et al.</i>
g as	Bed, A. F. Conant	Gas meter, T. F. Downey 491,411	Sawmill carriages, mechanism for operating, J. N. Richey et at
	Bed, O. G. Franks	Gate. See Bridge gate. Railway gate. Gearing, chain, E. J. Garrard	Scale beam, L G. Woolley
ass, [Bicycle gear. W. Mahoney	Generator. See Steam generator.	Scalper, A. Van Camp
ep a-	Bicycle gear, W. Mahoney	Glass batch mixer. D. Pugh	Screw cleaning device, W. F. Stevens 491,144
and	Bicycles, combined coasting pedal and lock for, W. G. Fay	Glove, L. Cox 491,471	Sealing device, bottle, M. N. Lynn
- 1	W. G. Fay 491,342	Governor, P. Lochmann	Sealing device, bottle, M. N. & E. P. Lynn 491,432
lve,	Board. See Artificial board. Game board. Bobbin winding machine, C. S. Marshall	Grease, etc., composition of matter for removing,	Sealing device, bottle, E. P. Lynn
rate	Boiler. See Ceramic boiler. Steam boiler. Wash	B. Ehman	Seller, merchandise, F. Towle
stic	boiler.	Gridiron, electrically heated, W. Mitchell 491,322	Sewing machine attachment, R. A. Shellard 491,194 Sewing machine, book, D. M. Smyth 491,228
sfer	Boiler gas producing furnace, steam, O. W. Ket-	Guns, ejector mechanism for drop-down, J. Ross. 491,270	Sewing machine, book, D. M. Smyth 491,228
· · ·	chum	Gymnasiums, weight holder for cabinet, J. E.	Sewing machine tension device, G. F. Ruby 491,265 Shears, W. B. Clarke
(an	Book for bookkeeping, G. D. Thomas 491,202	Whitney. Hame staple, C. A. Nelson.	Shelf hanging C W Edgerton
oth	Boots or shoes, making, G. W. Day	Hand power attachment, F. M. Foster 491,418	Shelf, hanging, C. W. Edgerton
lass	Boring machine, C. F. Hotchkiss 491.110	Handle. See Casket handle.	Shock binder, C. S. Unruh 491,391
	Bottle, A. L. Straus 491.198	Hanger. See Door hanger.	Shutter fastener, L. M. Froberg 491,165
ntly	Bottle stopper, K. Hutter 491,113	Harness tool, J. Cunningham	Signal. See Car signal.
uid	Bottle stopper, J. Lanhoff	Harrow, N. U. Beck	Smoke consuming furnace, W. Arnemann 491,233 Smoothing iron, electrically heated, S. B. Jenk-
tles.	Bottle washing machine, L. A. Enzinger 491,414	Harrow tooth holding device, J. G. Stowe 491,297	ins
8.8	Bottles, tool for finishing the necks and mouths	Harvester reel, A. Rekart 491,264	Snap and buckle, D. W. Simmons 491,449
	of, C. H. Beach 491,069 Box. See Post office lock box.	Hat brim softening device, W. Mitchell	Sold fountain, A. Schier
1 in	Brake See Car brake	Heated vessel, electrically, S. B. Jenkins 491.484	Snark arrester, H. B. Maxwell
han	Brick, J. Mohlberg	Heated vessel, electrically, W. Mitchell 491,321	Spinning frame separator mechanism, E. Whit- tum
ican	Brick, J. Mohlberg	Heater. See Hot water heater. Water heater.	tum
	Brush, blacking, T. Haswell 491,105	Heel plate, H. E. Van Benschoten 491,149	Spool holder, E. C. Jenkins
	Buckle, J. Barkley	Hides, machine for treating, Pullman & Smith 491,446 Hod elevator, E. J. Garrard	Spring motor, D. H. Smith 491,140
rse	Buckle A E McClure 491.123	Hoisting machine, C. Griffith	Sprinklar See Lawn sprinkler.
	Burner, See Oil burner. Burr wheel, R. W. Gormly	Hook. See Garment hook.	Sprinkling device, Schanck & Ellis 491,377
cirg	Burr wheel, R. W. Gormly 491.345	Hook and eye, C. E. Barnes 491,399	Square, bevel, A. Hetu
and	Butter extractor, centrilugal, A. waniin 491,001	Hooks and eyes, machine for carding, J. W. Granger	Stand. See Washstand. Staples, device for bolding metallic, W. J. Brown 491,235
pen-	Button fasteners into the eyes of buttons, machine for threading, A. W. Ham	Hooks and eyes, machine for manufacturing, J.	Starch and cattle 1000, making, A. Benr
ben-	Button, suspender. Staiger & Schnur 491.197	W. Granger	Steam boiler A Stirling
·	Cabinet, parcel, H. B. Taylor 491,145	Hooks, method of and machine for making gar-	Steam engine, G. Smith. 491,141
reto	Calking strip, metallic, F. W. Fincher 491,417	ment, R. C. Manville	Steam generator, A. Langton
e 12	Can tap and filler, oil, N. Hardoin	Horse power, J. Dages. Horseshoe nails, manufacturing, W. W. Miner491,868	Steam muffler and heating apparatus, combined, C. E. Healy
	Car brake, M. E. Ellsworth	Hose holder, L. F. Pearson 491,443	Steam trap, F. A. Littlefield
1	Car brake. W. J. Stahr 491.381	Hose holder, L. F. Pearson	Steamer, chain, E. I. & E. A. Pfeifer 491,492
air	Car buffer, T. L. McKeen 491,371	House, J. I. Comly (r) 11,304	Steering apparatus, W. T. Johnston
any	Car coupling, M. J. Althouse	Lee cream freezer, J. M. Hart	Stone breaker, A. J. Gates
s it	Car coupling, H. C. Buhoup	Hot water nester, manes, 1. Honstat	Stopper. See Bottle stopper.
	Car coupling, G. Eklund		Store service apparatus, A. A. Caille 491,076
08	Car coupling, J. Joss 491,357	Insulating electric conductors, T. E. Morford (r). 11,303	Stove firepot and stoker, D. Brazier 491,333

~~		-
ar coupling, J. C. McEwen ar coupling, W. F. Richards ar coupling, W. H. & J. T. Starkey ar coupling, M. E. Wallace ar couplings, unlocking lever for. J. Timms ar roof covering attachment, A. N. Monteer ar stand box, street, E. F. De Witt ar signal, J. G. Tomilnson ar, street, L. J. Hirt. ar ventilator, Bancroft & Hawcroft	491,185 491,134 491,450	Insulati Insulato
ar coupling, M. E. Wallace	491,301 491,388 491,120	Iron. S iron.
ar sand box, street, E. F. De Witt ar signal, J. G. Tomlinson	491,161 491,203 491 107	Jack. S
ar ventilator, Bancroft & Hawcroft. Ar wheel, WJ, Willits ar wheel, WJ, Willits for railway, J. E. Marble ars, heating and ventilating railway, J. J. Bur- ars, heating and ventilating railway, J. J. Bur-	491,068 491,456	Knittin Knittin
for railway, J. E. Marble	491,291 491 468	Knittin for, Knittin
ars, switch for electrical tram, M. Immisch arbon, arc light, J. McLaughlin	491,468 491,483 491,124 491,302 491,209	cula Lamp. d
ars, heating and ventilating railway, J. J. Bur- well. ars, switch for electrical tram, M. Immisch arbon, arc light, J. McLaughlin. ard, playing, F. Ames. Arding engine coiler, F. A. Flather. arding engines, apparatus for grinding flats of, J. Jones. Arding machine spring presser. J. D. Stanwood.	491,209 491,356	Lamp, e Lamp s Lamps, elect
arding machine spring presser, J. D. Stanwood ase. See Bookcase. ash and parcel carrier annaratus. E. A. Owen	491,143 491,130	Last, E. Last bo Latch, (
J. Jones. arding machine spring presser, J. D. Stanwood ase. See Bookcase. sah and parcel carrier apparatus, E. A. Owen ash recorder, A. J. Walters asket handle, J. McCarthy asting ingots, apparatus for, T. Kaye ement, B. Dreyfuss. eramic boiler, A. P. Creque hair. See Dental chair. Folding chair. Reclin- har. Superstanded chair.	491,150 491,122 491,213	Lathe, Lathe to Lawn sp
ement, B. Dreyfuss. eramic boiler, A. P. Creque. hair. See Dental chair. Folding chair. Reclin-	491,280 491,083	Lock. Elec
ing chair. Suspended chair. hair, A. Vose	491,300 491,325	Lock, M Lock for Loom, c Loom fr
ing chair. Suspended chair. hair, A. Vose. hair pad, Totman & Wheeler harm or other article of jewelry, watch chain, stabl & Klipper. henilie cutting machine, Lever & Grundy leaner. See Flue cleaner. lio. See Insulator clin.	491,382 491,218	Loom, s Looms, Lubrica
lasp, I. Coe. leaner. See Flue cleaner. lip. See Insulator clip.	491,079	Lubrica Lubrica Lubrica
ock, alarm, E. B. Winger 	491,328 491,339 491,253	Lug, suj Mangle, Map or
othes pounder, G. Seger. lutch, C. K. Pickles. lutch mechanism, T. Griswold, Jr.	491,448 491,444 491,169	Mappin Schr Match, Match l
ost collar supporter, W. P. Culver offee or tes pot, G. W. Goodwyn oin actusted machine, W. A. Smith	491,337 491,478 491,196	Matches Bow
ollar, horse, W. C. Agnew	491,065 491,159 491 396	Measuri your Measuri
ieaner. See Flue cleaner. ip. See Insulator clip. lock, electric, J. H. Dyson. loth notcher, F. J. Stolle lothes pounder, G. Seger. lutch nechanism, T. Griswold, Jr. out collar supporter, W. P. Culver. offee or tea pot, G. W. Goodwyn. off actuated machine, W. A. Smith. lollar, horse, W. C. Agnew	491.344 491,470 491,375	Mechan Mechan Medicat
orn product, B. G. Hudnut. prrugating machine, B. Hall. pupling. See Car coupling. Car and air brake	491,428 491,259	Lona Medicin
onveyer, M. Garland ore bar, F. L. Clark orr bar, F. L. Clark orn product, B. G. Hudnut ornigating machine, B. Hall oupling. See Car coupling. Car and air brake coupling. Pipe coupling. Thil coupling. oupling gauge, Hazlehurst & Cole	491,174 491,127	Metal b Metal b Metal h
rank sbaft, C. K. Longenecker. ross tie, metallic, N. M. Thomas. ultivator. double sbovel. Hinkle & Gaither	491,487 491,229 491,176	Metals,
ulvert, C. B. Davis up. See Paint or varnish cup. urling iron heater, electric, S. B. Jenkins	491,408 491,313	Metals, Metals, Meter.
ulvert, C. B. Davis. up. See Paint or varnish cup. urling iron heater, electric, S. B. Jenkins atter head, T. B. Reese ampener, crease or seam, W. A. Blair amper regulating apparatus, P. & J. St. Mary ental chair, A. P. Gould	491,373 491,331 491,384	Milk coa Mouldir Molten
ental chair, A. P. Gould	491,098 491,099 491,499	trea Motor. Mower
ental usë, surgičal forceps for, C. E. Blake, Sr esk, adjustable, S. J. Reynolds esulpharizing furnace, T. Thomas	491,464 491,249 491,274	Mower S. E. Mowing Muffle, Musical
ie stock, B. Thayer ies for producing designs on soft metal,making, B. F. Kelsey	491,453 491,179	Musical Musical Nut loc
entai engine, A. P. Gould	491,155 491,081 491,121	Nut ma Oil burn Pad. S
oor spring G. W. Wright oor spring and check, G. W. Wright raughtregulator, P. W. Cornwell	491,156 491,154 491,082	Padlock Pail, bu Paint or Pans, in
raw bars, manufacture of, J. Green rawing, testing and correcting free-hand, A. K. Cross	491,480 491,160	Pans, in Pattern F. L Pencil s
rier, W. C. Byrne. riving mechanism. J. V. Motter rying in vacuum. apparatus for, E. Donard	491,075 491,221 491,338	Pen cil s Pew bac Piano, V
ye, blue black azo, T. Dieni ye, brown, Gnehm & Schmid ye, violet-blue induline, Schmid & Mohler	491,410 491,422 491,378	Piano, V Piano a Picture Pipe.
yeing machine, Clough & Bigger. dgers, gravity dog for gang, J. Tarrant lectric lock, Moyer & Bhodes	491,330 491,201 491,869	Pipe co Pipe wr Pipes, d
lectric switch and door lock, combined, J. H. L. Holcombe.	491,294	Planter Planter
lectric switch and door lock, combined, J. H. L. Holcombe lectrical machine, bipolar, T. H. Hicks levator. See Hod elevator. mery wheel dresser, W. W. Brisben ngrine. See Dental elevator. engine. Steam engine. Traction engine. tractor. See Bottle stopper extractor. But- tractor. But- tractor and enges of and engesting for making. I	491,400 491,466	Planter W. ' Pliers,
engine. Stee Dental engine. Traction engine. xtractor. See Bottle stopper extractor. But- tor extractor. But-		Pliers, J Plow, V Plow, F Post off Pot. S
E. McCarty.	491,370	Pottery Power. Power.
an, fty, W. R. Fowler. an, fty, J. W. Kirkman. an, replicie M. H. Trinne.	491,476 491,287 491,454	Printin Printin Croi
ence, J. E. Kline ence, wire, E. H. McCreedy erroferric and ferric oxides, apparatus, for pro-	491,180 491,440	Pump r Pump v Pumpin
ter extractor. Xtracts, process of and apparatus for making, J. E. McCarty. an, T. F. Davis. an, T. F. Davis. an, Ry, W. R. Fowler. an, Ry, J. W. Kirkman. an, vehicle, M. H. Trippe. ence, Vire, E. H. McCreedy. ercoferric and ferric oxides, apparatus for pro- ducing, Crossley & Jones. ertilizer or insecticide distributer, D. J. Man- ning.	491,085 491,318	Rack. Railway Railway
ertilizer or insecticide distributer, D. J. Man- ning. Ile cases, temporary binder for, A. Dom Ile, letter, A. Tengwall. Irearn, magazine, A. W. Savage. Ire escape, P. A. Burgess. Ire indier, A. Johnson. Juid meter, R. A. Burgess. Juid meter, Kent & Price. Iv catcher, G. D. Horton. olding chair, C. Kehr. racture apparatus, J. F. Rowley. rait picker and pruning implement, combined, J. H. Griswold unnel, A. Gersdorff. urnace. See Boiler gas producing furnace. De- sulphurizing furnace. Smoke consuming fur- nace.	491,473 491,266 491,138	Railway Railway
ire escape, P. A. Burgess. ire kindler, A. Johnson. lue cleaner, P. A. Burgess.	491,405 491,355 491,404	Railway of, A Railway
luid meter, Kent & Price. ly catcher, G. D. Horton	491,245 491,427 491,216	Railway Perl Reclinia
racture apparatus, J. F. Rowley ruit picker and pruning implement, combined, J. H. Griswold	491,271 491,269	Record Refrige Registe
unnel, A. Gersdorff urnace. See Boiler gas producing furnace. De- sulphurizing furnace. Smoke consuming fur-	491,421	Registe ter. Regulat
urnace, M. W. Keene	491,110	Rein bu Retouc Rolling
auge. See Coupling gauge. ame apparatus, C. Trogdon ame board, G. H. Monks	491,298 491,293	mac Roofing Wra
arment fastening, S. H. Suggienau. ame apparatus, C. Trogdon. ame board, G. H. Monks. arment fastening, B. Bernstein. arment hook, G. B. Mershon, Jr. as, apparatus for the manufacture of, J. B. Archer.	491,435	Rotary Salt ma Sash ba
Arcner. as, apparatus for the manufacture of, J. Askins as engine, J. S. Biggar.	491,398 491,403	Sash ya Sash fa Sawmil
as, making pure carbonic acid, K. Lunmann as, manufacturing, J. B. Archer as meter, T. F. Downey	491,066 491,411	Sawmil A. F Sawmil N F
earing, chain, E. J. Garrard enerator. See Steam generator.	491,420	N. F Scale be Scalper.
loss daten mizer, D. Fugu	491,471 491,219 491,027	Screw c Sealing Sealing Sealing
As apparetus for the manufacture of, J. B. Archer. Archer. Biggaratus for the manufacture of, J. Askins as appine, J. Biggarai as matufacturing J. B. Archer as meter, T. F. Downey. ate. See Bridge gate. Railway gate. earing, chain, B. J. Garrard. 	491,413	Seeder, Seller, i Sewing

		1	09
	491,185 491,184 491,184	Insulation of dynamo armatures, T. E. Morford Insulator, A. R. Lane Insulator cilp, W. H. Edmunds Iron. See Gridiron. Smoothing iron. Soldering iron.	491,490 491,362
	491,450 491,301 491,388 491,120	Insulator clip, W. H. Edmunds Iron. See Gridiron. Smoothing iron. Soldering iron. Iron apparatus for the purification of cast A. P.	491,208
	491,161 491,203 491,107	Iron, apparatus for the purification of cast, A. P. G. Rollet. Jack. See Window jack. Kiln. See Continuous kiln.	
bes	491,068 491,456	Knitting machine cam cylinder, R. Kirkpatrick Knitting machine needle, R. Kirkpatrick	491,460 491,118 491,117
ur-	491,291 491,468	Knitting machines, extra thread feeding device for, L. N. D. Williams Knitting machines, needle picking device for cir- cular, W. Diebel Lamp, duplex electric arc, C. E. Scribner. Lamp, electric arc, W. E. Freeman. Lamp socket, E. R. Elliott Lamps, windlass for lowering or raising street electric, C. R. Eddy. Last bering machinery, D. C. Rebhun. Latch, C. F. Herrmann. Latch, C. C. Acatchpoler, W. L. Cheney. Lathe tool and support, W. L. Cheney. Lawn sprinkler, J. Jett. Lock. See Bloycle lock. Combination lock. Electric lock.	491,327
	491,483 491,124 491,302 491,209	cular, W. Diebel. Lamp, duplex electric arc, C. E. Scribner. Lamp, electric arc, W. E. Freeman.	491,089 491,251 491,095
01,	491,309 491,356 491,143	Lamp socket, E. K. Ellott. Lamps, windlass for lowering or raising street electric, C. R. Eddy.	491,208
	- 1	Last boring machinery, D. C. Rebhun Latch, C. P. Herrmann Latche, A. Catchnole	491,493 491,285 491,236
	491,130 491,150 491,122 491,213 491,280 491,083	Lathe tool and support, W. L. Cheney Lawn sprinkler, J. Jett. Lock. See Bicycle lock. Combination lock.	491,256 491,354
IП-		Electric lock. Lock, M. Higgins. Lock for metallic plates, W. H. Brooks Loom, circular, A. H. Soret <i>et al.</i>	491,352 491,206
	491,300 491,325	Loom, circular, A. H. Soret <i>et al.</i> Loom fringe attachment, K. Engsberg Loom, swivel, B. Haytock	491,324 491,305 491,425
	491,382 491,218 491,079	Loom fringe attachment, K. Engsberg Loom, suvel, B. Haytock. Looms, automatidwarp stop motion for, E.Smith Lubricator, W. F. Carrison. Lubricator, T. Poore Lubricator, C. Tregoning. Lubricator, E. E. Witter. Lug, supporting, G. H. Drake. Mangle, S. Wiggins. Map or chart stand, adjustable, J. H. Kaufman Mapping or drawing lands. apperatus for. J. F. D.	491,138 491,477 491,224
•••	491,328	Lubricator, E. E. Witter. Lug, supporting, G. H. Drake.	491,153 491,091 491,091
	491,339 491,253 491,448 491,444	Schrader	491,358 491,193
	491,169 491,337 491,478	Match, C. M. Bowman. Match lighter, automatic, R. Kraus. Matches, method of and device for making, C. M.	491,204 491,314
	491,196 491,065 491,159 491 396	Bowman.	491,205 491,457
	491 396 491,344 491,470 491,375 491 499	Mechanical movement, electro, E. Gray Mechanical movement, electro, E. Gray	491,488 491,295 491,346
	491,259	Measuring instrument, electrical, E. G. Will- young machine, wall paper, S. G. Lundy Mechanical movement, W. Robinson Medicated vapors, apparatus for administering, Longstreth & Spung Medicate case spring, H. M. Rosenblatt <i>et al</i> Metai balls, apparatus for manufacturing, G. Tavior	491,430 491,136
		Metal spinning machine, E. Partyka. Metal bending machine, E. Partyka. Metal spinning apparatus, E. Polte. Metal spinning apparatus, E. Polte.	491,452 491,187 491,437
	491,174 491,127 491,487 491,229 491,176 491,408	Metal spinning apparatus, E. Polte Metals, process of and compound for coating, W. Mild.	491,437 491,188 491,220
		Mila Metals, process of and compound for coaring, w. Mila Metals, separating, J. J. Crooke. Meter. See Fluid meter. Gas meter. Milk coagulating product, C. P. Eyre. Moulding machine, W. B. Sterrit. Moulding machine, W. B. Sterrit. Molten materials, machine for centrifugally treating, O. B. Peck.	491,498 491,084
	491,313 491,373 491,331 491,384 491,384	Milk coagulating product, C. P. Eyre Moulding machine, W. B. Sterrit Molten materials, machine for centrifugally	491,416 491,273
	491,099	Molten materials, machine for centrifugally treating, O. B. Peck. Motor. See Spring motor. Mower or reaper cutting apparatus, W. S. & W.	491,191
	491,464 491,249 491,274 491,453	Mowing machine cutter bar, M. C. Sooter Muffle, electrically heated, W. Mitchell Musical instrument. J. F. Luscomb.	491,142 491,438 491,183
ng,	491,179 491,155	Musical instrument, mechanical, F. Pietschmann Nut lock, J. L. Hayward. Nut machine, M. F. High.	491,223 491,173 491,175
	491,081 491,121 491,156 491,156	Motor. See Spring motor. Mower or reaper cutting apparatus, W. S. & W. S. Elliott, Jr. Mowing machine cutter bar, M. C. Sooter. Muffie, electrically heated, W. Mitchell. Musical instrument, J. F. Luecomb. Musical instrument, mechanical, F. Pietschmann Nut lock, J. L. Hayward. Nut machine, M. F. High. Oil burner, B. Roberts. Pad. See Chair pad. Padlock, permutation, J. A. Hallden Pall, butter, L. Daugherty	491,226 491,102
••••	491,154 491,082 491,480 491,160	Pail, butter, L. Daugnerty. Paint or varnish cup, G. W. Davis. Pans, implement for lifting, Watkins & Bayless. Patterns on worm fabrics, producin, least matel	491,406 491,257 491,393
<u>к</u> .	491,160 491,075 491,221	Pail, butter, L. Daugherty. Pail, butter, L. Daugherty. Pans, implement for lifting, Watkins & Bayless. Patterns on woven fabrics, producin leaf metal, F. Lehmann. Pencil sharpener, Odell & Smith. Pew back, etc. W. H. & C. Roehr. Piano action, F. A. Guth. Piano, W. P. Haines. Piano action, F. A. Guth. Picture mat cutting device, E. L. Gaylord Pipe. See Tobacco pipe. Pipe coupling, A. B. Vogt Pipes, double testing plug for soil, J. F. McCart- ney.	491,364 491,129 491,190
	491,338 491,410 491,422	Plano, W. P. Haines. Plano action, F. A. Guth Picture mat cuttling device, E. L. Gaylord	491,423 491,308 491,307
	491,160 491,075 491,221 491,338 491,410 491,422 491,378 491,378 491,336 491,201 491,869 491,294 491,294	Pipe. See Tobacco pipe. Pipe coupling, A. S. Vogt. Pipe wrench, W. J. Walker.	491,299 491,255
L.	491,869 491,294	Pipes, double testing plug for soil, J. F. McCart- ney. Planter, grain, O. F. Yarbrough. Planters, seed, Learmonth & Beltman. Planters, furrow closing attach meni for corn, A. W. Trotter. Plores, parallel, Vonhaus & Becker. Plow, W. H. Anmons. Plow, F. B. Rowland. Post office lock box, F. R. Ridell. Pot. See Coffee or tea pot. Pottery ware, treating clay for, W. M. B wer Power. See Horse power. Power. See Horse power. Power. See thorse power.	491,184 491,459
••••	491,426 491,106 491,466	Planter, seed, Learmonth & Beltman Planters, furrow closing attach ment for corn, A. W. Trotter Pliers parelled Vonhaus & Becker	491,305 491,390 491 231
ury at-		Plow, W. H. Ammons. Plow, F. B. Rowland. Post office lock box. F. R. Ridell.	491,397 491,137 491,495
J.	491,570	Pot. See Coffee or tea pot. Pottery ware, treating clay for, W. M. B wer Power. See Horse power.	491,074
••••	491,407 491,476 491,287	Printing machine, bed and cylinder, J. Brooks	491,334
	491,454 491,180 491,440	Crompton	491,101 491,286 491 186
	491,060	Rack. See Hay rack. Railway gate, automatic, F. A. Curtis Railway gripping device, cable, R. A. McCauley	491.472 491.439
	491,318 491,473 491,266 491,138 491,266 491,138 491,405 491,355 491,404 491,245 491,271 491,271	 Rack. See Hay rack. Railway gate, automatic, F. A. Curtis Railway gripping device, cable, R. A. McCauley Railway signaling, electric circuit for, L. Thalen. Railway signaling, electric circuit spreading of, A. H. Newpher Railway troley, electric B. & A. Kochs Railway troley, electric B. & A. Kochs Railway troley, electric B. & Cochs Railway troley, electric for for electric, F. C. Perkins. Reclining chair, Martin & Wairad. 	491,152 491,387 491,500
	491,405 491,355 491,404	Railway tracks, device for preventing spreading of, A. H. Newpher. Railway trolley, electric, B. & A. Kochs	491,441 491,361
l to	491,427 491,216 491,216	Rahways, inclosed conductor for electric, F. C. Perkins Recining chair, Martin & Wairad Recorder. See Cash recorder. Refrigerator car, D. W. Blordan. Refister apparatus, autographic, Grimes & Har- ter.	491,132 491,246
	491,269 491,421	Refrigerator car, D. W. Riordan Register apparatus, autographic, Grimes & Har- ter.	491,496 491.348
)e- ur-		Regulator. See Draught regulator. Pump regu-	
	491,115 491,383	Rein Dutton, J. T. Swartz. Retouching device, A. S. Harry. Rolling and bending metal into spiral forms, machine for, W. D. Eynon. Rooma, paving, etc. composition for, D. A.	491,171 491,341
	491,298 491,293 491,070 491,435	Rotary engine, A. D. Bellinger	491,395 491,402 491,376
B.	491,067	Roofing, paving, etc., composition for, D. A. Wray Rotary engine, A. D. Bellinger Salt manufacturing apparatus, J. Runciman Sash balance, E. L. Bullock. Sash valance, F. P. Johnson. Sash fastencer, A. Barton. Sawmill carriage setting device, J. H. Dodds Sawmill carriages, mechanism for operating, E. A. Reces et al.	491,507 491,114 491,505
	491,403 491,365 491,066 491,411	Sawmill carriage setting device, J. H. Dodds Sawmill carriages, mechanism for operating, E. A. Reese <i>et al.</i>	491,090 491,44 7
	491,411 491,420	A. Reese et al. Sawmill carriages, mechanism for operating, J. N. Richey et al. Scale beam, L. G. Woolley	491,494 491, 45 8
	491,445 491,471 491,219 491,087	 Sawmill carriages, mechanism for operating, J. N. Richey et al. Scale beam, L. G. Woolley Scaiper A. Van Camp. Screw cleaning device, W. F. Stevens. Sealing device, bottle, M. N. Lynn. Sealing device, bottle, M. N. & E. P. Lynn. Sealing device, bottle, E. P. Lynn. Seeder, broadcast, E. H. Grafunder Seller, merchandise, F. Towle. Sewing machine tachment, R. A. Shellard Sewing machine tension device, G. F. Ruby. Shears, W. B. Clarke. Ship, steam, C. Harris. 	491,144 491,431 491,431
ng	491,087	Sealing device, bottle, H. N. & E. F. Lynn Seeder, broadcast, E. H. Grafunder Seller, merchandise, F. Towle	491,433 491,167 491,167
088 E	491,413 491,322 491,270	Sewing machine attachment, R. A. Shellard Sewing machine, book, D. M. Smyth Sewing machine tension device. G. F. Ruby	491,194 491,228 491,265
	491,326 491,128 491,418	Shearš, W. B. Clarke. Shelf, hanging, C. W. Edgerton. Ship, steam, C. Harris.	491,078 491,093 491,170

(4679) J. J. O'B. asks: Is hot a pumped into a boiler with an air compressor of a economical aid in doing the work with steam? Is not dangerous to continually pump hot air into





A printed copy of the specification and drawing of any patent in the foregoing list, or any patent in print issued since 1863, will be furnished from this office for 25 cents. In ordering please state the name and number of the patent desired, and remit to Munn & Co., 361 Broadway, New York.

Canadian patents may now be obtained by the in-ventors for any of the inventions named in the fore-going list, provided they are simple, at a cost of \$40 each. If complicated the cost will be a little more. For full instructions address Munn & Co., \$61 Broadway, New York. Other foreign patents may also be obtained.



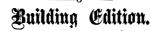
AND PROSPECTING TAUGHT BY MAIL Also, MECHANICAL DEAWING, Mechanics, Arithmetic, etc. To begin, stu-dents only need know how to read and write. DIPLOMAS Awarded. Low Prices. Send for FREE Circular to The Correspondence School of Mines, Scranton, Pa.

(?



STEEL, IRON, COPPER, ZINC, BRASS, TIN, And all other Metals Perforated as Required for Grain Cleaning and Min-ing Machinery, Woolen, Cotton, Paper and Pulp Mills, Rice, Flour and Oil Mills, Sugar and Malt Houses, Distilleries, Filter Presses, Stone, Coal and Ore Screens, Brick and Tile Works, Filters, Spark Arresters, Gasa and Water Works, Oil, Gas, and Vapor Stores, Coffee Machinery, etc., etc. Standard Sizes Perforated Tin and Brass always in Stock. THE HARRINGTON & KING PERFORATING CO., Chicago, And 284 Pearl Street, New York.

MUNN & CO., 361 Broadway, New



express money order, or check,

THE SCIENTIFIC AMERICAN ARCHITECTS' AND BUILDERS' EDITION is issued monthly. \$2.50 a year. Single copies, 25 cents. Forty large quarto pages, equa to about two hundred ordinary book pages: forming a large and splendid Magazine of Architecture, richly adorned with *elegant plates in colors*, and with other fine engravings; illustrating the most interesting examples of modern architectural construction and allied subjects. A special feature is the presentation in each number of a variety of the latest and best plans for private residences, city and country, including those of very moderate cost as well as the more expensive. Drawings in perspective and in color are given, together with full Plans, Specifications, Sheets of Details, Estimates, etc. The elegance and cheapness of this magnificent work have won for it the Largest Circulation of any Architectural publication in the world. Sold by all newsdealers. \$2.50 a year. Remit to MUNN & CO., Publishers,

361 Broadway, New York.



A Great Repository of Practical and Scientific Information.

One of the Fullest, Freshest, and Most Valuable Handbooks of the Age. Indispensable to Every Practical Man.

Price \$2.00. Free of Postage to any Address in the World.



Containing Several Thousand Receipts, covering the Latest, most Important, and most Useful Di scoveries in Chemical Technology, and their Practical Application in the Arts and the Industries. Edited chiefy from the German of Drs. Winckler, Elsner, Heintze, Mierzinski, Jacobsen, Koller, and Heinzreling. With additions by William T. Brannt, Graduate of the Royal Agricultural College of Eldena, Prussa, and William H. Wahl, Ph. D. (Heid.), Secretary of the Franklin Institute, Phila-delphia. Illustrated by 78 engravings, one volume, over 500 pages, 12mo, elegantly bound in scarlet cloth, gllt, closely printed, containing an immense amount and a great variety of matter.

Price \$2.00, free of postage to any address in the world. The A circular of 32 pages, showing the full Table of Con-tents of this important Book, sent by mail free of postage to any one in any part of the World who will furnish his address.

HENRY CAREY BAIRD & CO. INDUSTRIAL PUBLISHERS, BOOKSELLERS & IMPORTERS 810 Walnut St., Philadelphia, Pa., U. S. A.

WHERE TO LOCATE **NEW FACTORIES.**

ACTION

The Illinois Central Railroad Company is desirous of calling the attention of capitalists and manufacturers to the advantages possessed by the different citles and towns on their Southern Lines and on the lines of the Yazoo & Mississippi Valley Railroad Company, in the shape of

UNLIMITED RAW MATERIAL, PROXIMITY TO MARKETS, CHEAP LABOR,

Fuel, etc., and believes that it needs but a presentation of their merits to attract the careful attention of all in-terested in converting the raw materials to be found on their lines into the finished product. Prominent among these are cotton, hard and soft wood, clay, fruits, vege-tables, etc. A descriptive pamphlet of 150 pages, en-titled "Where to Locate New Factories," has been is-sued by the Company, and a copy will be sent free on application to the undersigned, who will also give any further information as to






For Sale-Necessary household invention, splendid or "World's Fair." Address H., 1110 N. H. Ave., Wash-



ART I LEWELS, drilled by contract to any depth, from 50 to 3000 feet. We also manufac-ture and furnish everything re-quired to drill and complete same. Portable Horse Power and Mounted Steam Drilling Machines for 100 to 1,000 feet. Write us stating exactly what is required and send for 100 to 1,000 feet. Write us stating exactly what is required and send for 100 to 1,000 feet. Write us stating exactly what is required and send for 100 to 1,000 feet. Write us stating exactly what is required and send for 100 to 1,000 feet. Write us stating exactly what is required and send for 100 to 1,000 feet.

ARTESIAN











paper. He wants circulation. This he has when he ad-

vertises in the SCIENTIFIC AMERICAN. And do not let

the advertising agent influence you to substitute some

Advertisements.

Inside Page, each insertion - - 75 cents a line Back Page, each insertion - - -- \$1.00 a line The above are charges per agate line-about eight words per line. This notice shows the width of the line, and is set in agate type. Engravings may head adver-tisements at the same rate per agate line, by measure-ment, as the letter press. Advertisements must be received at Publication Office as early as Thursday morning to appear in the following week's issue.

DRILL

% to 50 H. P.

COLD ROLLED SHEET AND STRIP STEEL

BLANKED, STAMPED & DRAWN WORK, TUBES & C. NICKEL & BRASS PLATING TINNING, JAPANNING & DIE MAKING. BRIDGEPORT, CONN.









Printing • Telegraphs

FOR EVERY PURPOSE. Messages printed in plain type. Can be operated by any one. No skilled labor required. Quick communica-tion, with absolute certainty of receipt of message. Portable machines, wires, and batteries for temporary connections. Wires of any length fitted out, from a few feet to a thousand miles.

THE EQUITABLE MFG. & ELECTRIC CO. 44 BROADWAY, NEW YORK.

A modern instance

of fine brains and fine machinery getting together to produce the unexpected - is found in the new, quick-winding Waterbury, a watch with the best features of a high-cost timepiece, yet at only a fraction of the price.

It has a remarkably close adjust. ment and jeweled bearings-which make it an accurate time-keeper; while taste, elegance and genuineness are combined in its outward appearance.

It is handsome enough for Sun-It is nanasomeenough for week-day and cheap enough for week-days. May save banging your Sunday watch. Any jeweler will show you many styles of the new, **quick-winding** Waterbury. \$4 to \$xe





biler Coverings, Millboard, Rooff Building Felt, Liquid Paints, Etc. CRIPTIVE PRICE LIST AND SAME

H. W. JOHNS MFG. CO., 87 Maiden Lane, N.Y. AGENTS WANTED FOR FINE TOOLS IN EVERYSHOP

Roofing,



THE COPYING PAD-HOW TO MAKE THE COPYING PAD—HOW TO MAKE and how to use; with an engraving. Practical directions how to prepare the gelatine pad, and also the aniline ink by which the copies are made, how to apply the written letter to the pad, how to take off copies of the letter. Contained in SCIENTIFIC AMERICAN SUPPLEMENT, No. 438. Price 10 cents. For sale at this office and by all newsdealers in all parts of the country.



THE COMET CRUSHER GREAT BALLASTANDORE BREAKER FRASER&CHALMERS 133 FULTON ST. W.CHICAGO ILL & 2 WALLST.NEW YORK Mention the SCIENTIFIC AMERICAN

SAWS Wanted 50,000 Sawyers SAWS send us their full address for a copy of Em-erson's L# Book of SAWS, new 1862 edi-d tion. We are first to introduce NATURAL GAS for beating and tempering Saws with Wooderful effect upon improving their gua-lity and toughness, enabling us to reduce S cco. (Limited), Beaver Falls, Pa. ACCOUNTANTS who use the Comptometer who use the Comptometer have no trouble with their trial balance. Has it ever oc-curred to you that by getting one you might save lots of time, avoid mistakes and not ruin your nerves? Write for Pamphlet. FELT & TARRANT MFG CO. 52-56 ILLINGIS ST., CHICAGO. COMPTOMETER Columbian Half Dollars are not worth a dollar - Columbia bicy-

cles are worth their price — no more — we don't build bicycles for fun — we give you your money's worth — beware of the man who says he gives more — our beautiful book about Columbias is yours free at Columbia agencies — by mail for two two cent stamps — Pope Mfg. Co., Boston, New York, Chicago, Hartford.

Snap-Shots Out-Doors,

For Time Exposures In-Doors, For Flash-Lights at Night.

The Junior are the most compact camera made. Perfectly adapted to hand or tripod use. Can be used with roll films or glass plates. Fitted with focusing index and counter for exposures.





LIFE SAVING DEVICES. - A COL line is DRVINGT DEVICES. — A COL lection of suggestions of devices for communic ating be tween the shore and stranded vessels, offered to the London Daily Graphic by various correspondents. With 100 illustrations. Contained in SCIENTIFIC AMERICAN SUPPLEMENT, Nos. 848. 849, 850, 851, 852, 854, 861, 862, 864, 869, 871, 874 and 884. Price 10 cents each, or \$1.30 for the series. To be had at this office and from all newsdealers.



to \$15



MESSRS. MUNN & CO., in connection with the publication of the SCIENTIFIC MERICAN, continue to examine improvements, and to act as Solicitors of Patente for inventors. The properties of the second facilities for the prosecution of Applications for Patents in the United States, Canada, and Foreign Countries. Messre, Munn & Co. also attend to the preparation of Caveats Copyrights for Books, Labels, Reissues, Assignments, and the new with special care and prometics on hardingements of Patents. All business increased to them is done with special care and prometics on the second states. Assignments, Appeals, Reissues, Infringements of patents, Patents, Appeals, Reissues, Infringements of Patents. Munn States, Copyrights, Fatents, Appeals, Reissues, Infringements of Patents, Reissues, Infringements of Patents, Reissues, Infringements of Patents, etc.

Assignments, herever of charge, a Synopsis of Foreign Pa-We also send, *free of charge*, a Synopsis of Foreign Pa-tent Laws, showing the cost and method of securing Patents in all the principal countries of the world.

MENN & CO., Solicitors of Patents, 361 Broadway, New York

BRANCH OFFICES.-No. 622 and 624 F Street, Pa-cific Building near 7th Street, Washington, D. C.

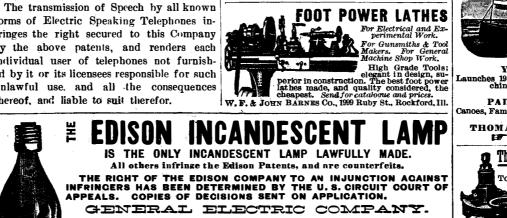
forms of Electric Speaking Telephones infringes the right secured to this Company by the above patents, and renders each individual user of telephones not furnished by it or its licensees responsible for such unlawful use, and all the consequences thereof, and liable to suit therefor.

THE

This Company owns the Letters Patent granted to Alexander Graham Bell, March

7th, 1876, No. 174,465, and January 30th,

1877, No. 186,787.





YOUR OWN ENGINEER. Launches 19 to 60 feet in length, with autom chinery. No Smoke. No Engineer. No Danger. No Dirt. natic ma PADDLE YOUR OWN CANOE Cances, Family Row and Sail Boats. Fishing and Hunt-ing Boats. Manufactured by THOMAS KANE & CO., Chicago, Ill. IF Send for catalogue specifying line desired.



PRINTING INKS.

The SCIENTIFIC AMERICAN is printed with CHAS. ENEU JOHNSON & CO.'S INK, Tenth and Lombard Sts., Philadelphia, and 47 Rose St., opp. Duane, New York

 44 Broad Street
 New York
 620 Atlantic Avenue
 Boston, Mass.

 173 and 175 Adams Street
 Chicago III.
 60 Arch Street
 Philadelphia Pa.

 264 West Fourth Street
 Cincinnati, O
 410 Arch Street
 Strain, Man, Mass.

 Gould Building
 Atlanta, Ga.
 133 F Street N.
 Washington, D. C.

 15 First Street
 San Francisco, Cal
 Masonic Temple
 Denver, Colo.
 All business outside the United States transacted by Thomson-Houston International Co., 44 Broad St., New York.

BRANCH OFFICES: