

© 1892 SCIENTIFIC AMERICAN, INC.

### THE LARGEST REFRIGERATING MACHINE IN THE WORLD-[See page 245.]

ESTABLISHED 1845.

MUNN & CO., Editors and Proprietors, PUBLISHED WEEKLY AT

No. 361 BROADWAY, NEW YORK.

A. E. BEACH

O. D. MUNN.

TERMS FOR THE SCIENTIFIC AMERICAN 

#### The Scientific American Supplement

Is a distinct pape from the SCIENTIFIC AMERICAN. THE SUPPLEMENT is issued weekly. Every number contains 16 octavo pages, uniform in size with SCIENTIFIC AMERICAN. Terms of subscription for SUPPLEMENT, \$5.00 a year, for the U.S., Canada or Mexico, \$6.00 a year to foreign countries belonging to the Postal Union. Single copies, 10 cents. Sold by all newsdealers throughout the country. See prospectna, last page. **Combined Rates.** The SCIENTIFIC AMERICAN and SUPPLEMENT will be sent for one year, to any address in U.S., Canada or Mexico, on receipt of seven dollars. To foreign countries within Postal Union, nine dollars a year. Building Edition.

#### Building Edition.

THE ARCHITECTS AND BUILDERS EDITION OF THE SCIENTIFIC AMERI-CAN is a large and splendid illustrated periodical, issued monthly, con-taining floor plans, perspective views, and sheets of constructive details, pertaining to modern architecture. Each number is illustrated with beautiful plates, showing desirable dwellings, public buildings and archi-tectural work in great variety. To builders and all who contemplate build-ing this work is invaluable. Has the largest circulation of any architec-tural publication in the world. Single copies 25 cents. By mail, to any part of the United States, Canada or Mexico, \$2.58 a year. To foreign Postal Union countries, \$3.00 a year; Combined rate for BUILDING EDITION with SCIENTIFIC AMERICAN, \$5.00 a year; combined rate for BUILDING EDITION, SCIENTIFIC AMERICAN and SUPPLEMENT, \$9.00 a year. To foreign countries, \$11.50 a year.

#### Spanish Edition of the Scientific American

AMERICA CIENTIFICA E INDUSTRIAL (Spanish trade edition of the TIFIC AMERICAN) is published monthly, uniform in size and type SCIENTIFIC AMERICAN) is published monthly, uniform in size and typo-graphy with the SCIENTIFIC AMERICAN. Every number of La America is profusely illustrated. It is the finest scientific, industrial trade paper printed in the Spanish language. It circulates throughout Cuba, the West Indies Mexico Central and South America, Spain and Spanish posses-sions-wherever the Spanish language is spoken. #3:00 a year, post paid to any part of the world. Single copies 25 cents. See prospectus. MUNN & CO., Publishers, 361 Broadway, New York.

301 Broadway, New York. 139 The safest way to remit is by postal order, express money order, draft or bank check. Make all remittances payable to order of MUNN & CO. BY Readers are specially requested to notify the publishers in case of any failure delay, or irregularity in receipt of papers.

NEW YORK, SATURDAY, APRIL 16, 1892.

#### Contents.

(Illustrated articles are	marked with an asterisk.)
Agricultural inventions, recent. 249	Mechanical appliances, some
Atlantic, the race across the	newly patented
Invention law on contract to transfer	Somnal
Inventions recently patented 249	Sun spot, the, of February last* 247
Inventors' persistence	Tin alloy, a new

## TABLE OF CONTENTS OF SCIENTIFIC AMERICAN SUPPLEMENT

#### No. 850.

#### For the Week Ending April 16, 1892.

Price 10 cents. For sale by all newsdealers.

PAGE I. ARCHITECTURE.—The New Cathedral for Berlin.—A new church to contain the mausoleum of the Hohenzollerns,with blo-graphical note of the architect, his portrait, and view of the pro-posed edifice.—2 illustrations. . 13582

II. CHEMISTRY.-Chromosulphuric Acid.-A new acid of interest-ing and peculiar properties. The Chemical Element Carbon.-By VAUGHAN CORNISH.-An interesting paper of what is known about carbon and its allotro-pic properties. The Structure and Chemistry of Flames.-A resume of a paper 13589 

13578

IV. METALLURGY.—The Cyanide Process for Gold—Full details for this valuable process of extracting gold from its ores

#### A REMARKABLE CHEMICAL COMPOUND-NICKEL CARBON OXIDE.

A most curious and interesting chemical compound, one which may yet be the basis of important industrial processes, is the newly discovered nickel carbon oxide. Ludwig Mond, F.R.S., while working upon nickel and investigating its remarkable power of dissociating carbon monoxide into carbon and carbonic dioxide, accidentally produced the new compound. If nickel is heated in an atmosphere of carbon monoxide, it separates carbon, and if the hot mass of carbon and nickel is exposed to the air, it spontaneously takes fire. To

avoid this result, Mond, in his laboratory work, very naturally cooled the carbon and nickel in a stream of carbonic oxide gas, and in order to avoid poisoning the air of the laboratory passed the gas into a Bunsen burner and lighted it. As the mass cooled, the flame became luminous, and grew brighter and brighter as the temperature fell.

This very extraordinary phenomenon was investigated. The gas before reaching the burner was passed through a glass tube which was heated, as in the well known Marsh test for arsenic. A bright mirror was deposited on the tube and the flame lost its luminosity. Evidently the substance of the mirror was the agent in making the flame luminous. On analysis, it proved to be nickel of a high degree of purity.

In short, a discovery was fairly stumbled upon, that the hard, difficultly expansible, iron-like metal, nickel, could be carried off at ordinary temperatures by carbon monoxide gas, the metal and gas combining to form a volatile compound.

By special care the substance was produced in quantity, and was condensed by cold into a liquid of high refracting power, expanding very much with heat, and very volatile. Its specific gravity is 1.3185. At 13° F. below 0 (-25° C.) it solidifies into needle-shaped crystals. It is quite explosive ; sudden changes of temperature or jarring, by scratching with a file the tube containing the pure vapor, determines its violent explosion. Mixed with air, it explodes when a flame is applied to the mixture. Its formula is, Ni(CO)<sub>4</sub>; one atom of nickel to four molecules of carbon monoxide, giving 34.28 per cent of nickel.

The compound is decomposed by heat without explosion, when the heat is properly applied. This was what took place in the first experiment with the Bunsen burner. At 392° F. the metal separates. The entire percentage of carbonic oxide is liberated, and perfectly pure coherent metallic nickel is produced.

In the above there are suggestions of the possibilities of this reaction. It now seems practicable to plate with nickel by this process. A heated body, whether a conductor or not, is rapidly coated with a fine coating of nickel, if acted on by the new compound. This suggests the plating of glass, china, and many other non-conductors, something which necessitated formerly an initial coating with graphite, platinum, or some equivalent, to act as a conductor for the electric current. Again, this nickel deposit may be made very thin, and may then be employed as a base for gold or silver plating on glass or china.

When the possibilities of the process in the extraction of nickel from its ores is considered, the subject assumes new importance. It is suggested that nickel may be separated by carbon monoxide gas, the metal may be separated by heat, and the same gas may be used over and over again until the ore is exhausted as if by a gaseous leaching process. The metallurgy of nickel has hitherto been anything but satisfactory. If it leads to the economical production of pure nickel, Mond's discovery will have accomplished a great deal.

The chemist sees in it a basis for the analytical separation of nickel and cobalt. The method, if practicable, would be a most elegant and neat one. Many substances have been examined, but iron is the only one that forms an analogous compound, and this compound is obtained far less readily than is the nickel one. Its use in analysis seems quite feasible.

In experimenting with it the highly poisonous nature of carbon monoxide gas should be kept in view. None very high tide recently broke away the dike and flood-

his station as British Commissioner to South Africa, acted as his secretary for a number of years, and employed her leisure hours in acquiring knowledge of South African flora and kindred subjects.

In 1870 she resided in the island of Mauritius, which is in the Indian Ocean, at least a thousand miles from the mainland. Col. Nicolas Pike, her future husband, was the United States Consul there, and was making a thorough study of the scientific features of the island. He gave special attention to the fish of the Indian Ocean, many new and valuable specimens of which he collected and sent to Prof. Agassiz for his museum at Cambridge, Mass. Mrs. Pike, who had made great progress in the acquirement of scientific knowledge and also in the art of drawing from nature, assisted Col. Pike in classifying the more than eight hundred different species which he secured, and she also made drawings of them, which she colored to represent the wonderful hues peculiar to the fish of that locality.

Mrs. Pike came to this country about seventeen years ago and here married Col. Pike. Since then she has written voluminously, contributing many interesting articles on various subjects to the SCIENTIFIC AMERICAN, American Agriculturist, American Garden, besides English and French journals. Her effectiveness as a writer was greatly enhanced by her skill as an artist. Her illustrations were skillfully executed and aided greatly in elucidating the subject treated. Among many other works from her pencil, Mrs. Pike illustrated in colors various portions of a very complete collection of spiders which her husband made, and she also executed drawings with pen and ink of the snakes of the United States. This work required a vast amount of labor and patience.

Mrs. Pike was a member of the Brooklyn Institute of Arts and Sciences, and took special interest in the department of botany, where her wide experience and store of knowledge were of great service to her associates. She was, however, an enthusiastic and painstaking student in many departments of science.

#### The Pogonip Fog.

The city of Carson, Nev., experienced the other evening the thickest and coldest pogonip fog "in the memory of the oldest inhabitant," says a writer in a recent issue of the *Evening Post*. The pogonip fog is peculiar to elevated altitudes in the Nevada Sierras. It ascends from the valleys, and its chill embrace is so much feared by the Indians, who are predisposed to affections of the lungs, that they change their camp if apprised by the atmospheric conditions that the dreaded fog is approaching. Mr. Ogden, a chemist of the Nevada Mining Bureau, furnishes this pleasing description of the pogonip:

"In the White Pine Mountains, the Toyabi, the Hyko, and the Pahranagat ranges it is quite common to see the trees, houses, and everything out in the open gradually become white without any apparent cause. There is no perceptible fog, but the hot air from the valleys gradually ascends up the mountain side, and, becoming crystallized, the minute crystals attach themselves to anything in sight. This phenomenon affects human beings in just the same manner. and when the fog passes by, the frozen particles will adhere to the hair and clothing, producing a very grotesque effect. Hot Creek Valley is situated right in the center of the mining district, and is so called because of the warm springs that are always to be found there. These springs cause a pogonip in that district every night, and for this reason: The wind in the valley always blows from one direction in the daytime, and after sunset it invariably blows from the opposite point. The effect of the cooler air passing over the hot valley is to force the heated air to rise. When it reaches a temperature of about 25°, the result is a pogonip."

#### The Best Mosquito Remedy.

Mr. C. H. Russel, of Bridgeport, Conn., has recently communicated to us the following interesting fact: A

for this valuable process of extracting gold from its ores	13580		
V. MINING, ENGINEERINGMining, Washing, and Cal South Carolina Land PhosphateBy W. DE L. BENEDICT	lcining		ed the salt meadows of Stratford, Conn. The receding
work phosphate mining, calcination of the product and it ment	s shin-	nickel compound itself is highly poisonous if respired.	
		This suggests one other property which was investi-	In one lake the tide left a dozen or more small fishes,
▼I. MISCELLANEOUS —Sketches in Brazil.—Rio de Janeiro, fogo, and sketches of other scenery in Brazil.—5 illustration		gated-its physiological action on the animal system.	while the other one was fishless. A recent examination
VII. NAVAL ENGINEERING.—Life Saving Devices.—Theco ation of this interesting article, presenting very novel ic		If injected into the veins, it lowers the temperature to	
the way of effecting communication between wrecked yeas	els and	a remarkable extent. The experiment was tried upon	
the shore11 illustrations The Launching of the GoelandA new Parisian indu Launching of a ship upon the waters of the Seine4 illust	13576	a rabbit; an extremely small dose produced a fall of	
VIII. ORDNANCE AND ENGINEERINGOn Ancient MSS		temperature of over 20° F.	An English gentleman living on the Riviera, accord-
cerning the History of Artillery and the Mechanic Arts.—M	lilitary		ing to a correspondent of <i>Nature</i> , having been troubled
appliances of olden times.—Methods of transporting artille cendiary apparatus, ontoon bridges, and other engineeri pliances.—7 illustrations.	ing ap-	paper given in a recent SCIENTIFIC AMERICAN SUPPLE-	by mosquitoes, discovered that they bred in the large
		MENT (No. 823) should be consulted. Should the new	tanks kept for the purpose of storing fresh water,
<ol> <li>PHOTOGRAPHY.—Changeable Photo. Objectives.—A ( nation of a long focus convex lens and a short focus concav producing a most varied range of power</li></ol>	combi- ve lens,		which is rather a rare commodity at this Mediterranean
<b>X. TECHNOLOGY.</b> – Action of the Alkalies and Bisulphite of		suggests, it will prove the most valuable of recent dis-	resort. He put a pair of carp in each tank and suc-
upon WoodBy Prof. ANTON IHLWood pulp manufactu	re and	coveries.	ceeded in this way in extirpating the insect pest.
by-products of wood.—Examination of the chemistry of the ing process. Bagasse as Fuel.—A suggestion for reducing the cost of 1	e puip-		The utilization of fish in this way is an old suggestion,
can sugar as produced in Louisiana and the South	13583	MRS. MARIA LOUISA PIKE.	and a very practical one under some circumstances.
How Liebig's Extract of Meat is Made.—The works in America where Liebig's extract is manufactured, with g	raphic	Mrs. Maria Louisa Pike, wife of Col. Nicolas Pike,	
details of the manufacture. On the Durability of Modern Pigments in OilBy A. P	18584 LAU-	died at her residence in Brooklyn, N. Y., on March 23.	insect breeds in a circumscribed and easily accessible
		She was a lady of many scientific accomplishments.	place, and where it could be destroyed by some such
New Wheel for Vehicles.—A wheel with springs to prev	rent vi-	Born in England, and when seventeen years of age	
bration.—1 illustration. Bussian Sunflower Industry.—Sunflower oil for table use.	-How 19500	accompanied her father, Hon. Benjamin Hadley, to	
it is produced and its popularity in Russia		accompanies for ration, non, benjamin manoy, to	

New Mode of Producing Colored Photographs. This is a process by James W. McDonough, of transparent surface. Chicago, Ill., who describes it as follows :

I take a support of plain glass, celluloid, paper, or other suitable substance, upon the surface of which is a sensitive photographic coating, preferably forming what is known as an "orthochromatic dry plate." This may be rendered tacky by immersion in water or diluted glycerine. If preferred, however, the plate may be used before it becomes quite dry in the course of its manufacture. I dust the plate, either while it is somewhat moist in the course of its manufacture or after it has become tacky, as above explained, with a mixture of colors composed of fine or powdered particles containing the colors desired. I thus obtain a colored surface composed of particles lying side by side which have the properties of stippled colors instead of the properties of a true mixture of pigments. In order to get these colored particles, I use colored powdered glass, transparent pigments, gelatine, resin, shellac, or similar substances stained by aniline dyes, etc. In the preparation of the colors by means of shellac I take a sufficient quantity of clean white shellac dissolved in alcohol, to which I add aniline colors-say for one lot red and yellow colors-in such proportions that the re sult will be a red, which when viewed by transmitted light in layers will cut off or absorb as much green, blue, violet, and yellow as possible, or which, in other words, will transmit as far as possible a pure red. Another lot is colored with as pure a green as may be formed by mixtures adding yellow to absorb blue. Another lot is colored blue. As the mixture of colors formed in this way by red and green does not form a bright yellow, I may use in addition another lot colored as near the yellow of the spectrum as possible. These lots, after being thus colored, are allowed to dry, forming colored masses, which are then reduced to powder by grinding, sifting, etc.

If now proper proportions of red and green are mixed, a nearly black or grav mass will be formed, and if proper proportions of red, green, yellow, and blue are mixed, a mass will be formed that is nearly black or grav: but if this same mixture is dusted or finely spread upon the prepared sensitive surface, it will reflect or transmit a mixture of all these colors, which will be white in proportion to the purity of color, cleanliness of mixture and quantity of light transmitted or reflected. The glycerine may be washed out, so that only the colored particles in the mass in which they are arranged remain. When viewed under the microscope, the white surface is seen to be composed of a multitude of different colored particles lying side by side and separated by small distances. This surface may be flowed with a thin coat of gelatine, which will penetrate the spaces between the colored particles, or the ground and colored particles may be coated with gelatine before applying them to the tacky surface by mixing them with a small quantity of dissolved gelatine and regrinding them, according as a mat or smooth surface is required.

The process of producing the effect called "color," above described, is by absorption of light; but inasmuch as color effects may also be produced by refraction, dispersion, or diffraction of light, I do not mean to limit myself to absorption only as the means of produc ing them.

The photographic plate thus obtained, consisting of colored particles applied to its sensitive surface, may be exposed to the action of the light from the object to be photographed through a camera in such manner that this light will pass through the colored particles and affect the sensitive film, thus producing a latent image of the object. The plate may then be developed by the use of the so-called "alkaline pyro developer," so that the colored particles will adhere to the surface, which is penetrated by the same colored light as the particles themselves, because gelatine is rendered insoluble in proximity to the silver particles in the sensitive compound where acted upon by light. Thus particles which do not allow the passage of colored rays on account of absorption may be washed off, because as to ing girls out of work defeated him, so he tried England, such particles the gelatine remains soluble. Thus blue and there met a similar fate. Finally he raised enough rays will cause blue particles to remain as an image, money to get his wife home, and he worked his passage white light all the colored particles in that space acted as cook in a sailing vessel, with bare money to get the alored surface of the roughened lines, but not to upon by white light, and all will be removed where home to Massachusetts. black occurs, which does not act upon the photographic film. After the development, the picture may be treated with thiosulphate of soda to remove the sensitive compound not acted on by the light and developer. By thus developing the plate a picture is produced composed of the particles of silver and the colored particles remaining on the plate after the development. This picture may be used as a negative or backed with a black or other colored surface, as in an ambrotype. The colored image is formed by the reflection of light from the particles or through the particles from the silver image or by the transmission of light through them when not cut off by the image. The use of the orthochromatic sensitive plates and colored screens before the camera for the purpose of sifting light and regulating the action of different colors upon the film is too

[FOR THE SCIENTIFIC AMERICAN.] Inventors' Persistence.

Starting with Professor Morse, the great discoverer of transmitting messages by lightning and inventor of the first machine for that purpose, his struggles and remarkable success is certainly one of the wonders of the nineteenth century. About 1832 the professor is said to have conceived the idea while on a voyage across the Atlantic, and soon after his return set at work experimenting in a small way in connection with his devoted wife.

For nearly ten years they worked and struggled, most of the time poor, until at last they hoped for success in long distances. The professor, through a few New York Congressional Representatives and one of the New York Senators, who promised to aid him in getting an appropriation of, I think, \$30,000, to construct an experimental line from Washington, D. C., to Baltimore, Md., a distance of about 30 to 35 miles. The professor had obtained permission to string several miles of wires through the United States capital and set up his machines, with himself at one end and Mrs. Morse at the other, at remote corners of the capital. The President of the United States was the first to investigate, and expressed himself very favorable to the appropriation. Committees were appointed from the House to investigate, and finally succeeded in getting the bill passed by that body by a small majority.

But this must be confirmed by the Senate. Several times the bill was called up and tabled. All of this time the professor's expenses were increasing, even his board bill at his hotel. Finally on Saturday night, between 11 and 12 o'clock, the bill, with others, was called up and defeated by one single vote. The professor left the capital a very sad man. The other New York Senator had been trying to get a bill through for a New York harbor appropriation and it failed by one vote also, each Senator being hostile to the other's bill. After the professor left, his friend walked over to the other New York Senator and said : "This is too bad. I now propose to move to call both these bills up if you will second my motion." This was agreed, and the Morse bill was hitched on as a tail to the harbor bill kite and both passed, and the President was there to sign them. The professor said that he went home, but could not sleep. In the morning (Sunday) when he came down the landlady met him. "Professor, allow me to congratulate you." And next came the landlord with congratulations. And next his Senator friend, who took him by the hand. Said the professor, "What does all this mean? I wish you could congratulate me, but my bill was defeated."

"No, sir," said his Senator friend, "your bill passed and was signed after you left the House, and there is \$30,000 in the Treasury to your order."

I was one of the fortunates who stood in Central Park, New York City, when the bronze statue to Professor Morse was unveiled, and there stood the grand old man to whose achievement this memento had been erected by the telegraph operators, and it was then that the professor telegraphed under the Atlantic Ocean in that cable that is strung along among huge monsters that roam in its endless abysses and chasms, and onward clear around our globe. Never was such an achievement realized by one mortal being. Almost every one knows the first message of four words, "What hath God wrought !"

Elias Howe with the sewing machine met a similar fate. His first machines were crude made machines indeed, and his first claims were on the machinery, which was subject to vast variations and numerous evasions. But a happy thought came to Mr. Howe, so he surrendered his first patent and took out a new one, in which he claimed a needle with the eye at or near the point. For about seven years young Howe struggled to get his machines into use; but the early prejudices against using any machine that would throw poor sew-

plate in such proportions as to produce a white or and commenced suit against Hussey for infringement, and beat poor Hussey in the lower courts.

> P. H. Watson, then a prominent patent attorney, and afterward Assistant Secretary of War under Stanton, and afterward president of the Erie Railroad Company, and who died the same day that General Grant died, told me that poor Hussey came to him and said .

> "Watson, I can't carry on this suit. I am in debt now over \$3,000, and can't get money to make the appeal."

> Mr. Watson said : "Mr. Hussey, if you will assign me a one-half interest in your invention, I will give you \$5,000 ready cash and carry on the suit for you without further charge."

> Hussey did not lose a moment, but made the assignment at once, and Mr. Watson told me that when he handed him a check for \$5,000 Hussev was the happiest man to all appearance that he ever saw. They carried on and won their case before the United States Supreme Court, and Mr. Watson told me that he (Mr. Watson) made over \$300,000 clear out of that one transaction.

> > J. E. EMERSON.

#### Electrical Tanning.

The following report has recently been issued by Mr. Georges Hannenstein, at Verviers, Belgium, upon some experiments recently conducted there in "electrical tannage."

The apparatus consisted of a rectangular wooden vat, 6 ft. 6 in. long, 4 ft. 10 in. wide, and 5 ft. 3 in. high, with two electrodes, frame work and shafting, the cost of which was £30 7s. 6d., together with a dynamo, amperemeter, voltmeter, and shafting, etc., costing £24. The installation was capable of supplying six vats.

Forty ox and cow hides from the Brussels abattoir were experimented upon, weighing, without the horns, 1,380 kilogrammes. These hides, after having been put in lime, unhaired and fleshed, were swelled and colored.

The forty butts derived from these hides were hung up in vats on October 12, 1891, and taken out on November 16. They were subjected to the action of electricity during four weeks, or 24 days, from six to seven hours each day. The weight yielded, when finished and dry, was 379 kilogrammes.

The offal, bellies, throats, heads, hung up in the vat on November 16 were taken out on December 7. These parts were, therefore, subjected to the action of electricity during three weeks, or 18 days, from six to seven hours per day, and the weight yielded when finished and dried was 344 kilogrammes.

The forty hides, therefore, with a given weight of 1,380 kilogrammes, gave a total weight of finished leather of 723 kilogrammes, or  $52\frac{4}{10}$  per cent.

The tanning materials employed to swell, color, and tan these forty hides were as follows: 0 . 4

			2	ο.	u.	
880 1	kilos	oak bark	. 5	5	6	
85	"	mimosa bark	. 1	7	0	
700	**	oak extract	. 6	8	0	
			13	•	e	
			19	U	U	

No details are available as to strength of current supplied during these operations, nor to the cost of driving the dynamo, labor, etc.

#### Magic Picture.

This is the contrivance of F. Tschofen, of Vienna, Austria. It consists in an apparently blank piece of glazed paper or card or other suitable material which, on being rubbed over with colored pencils or crayons, or with colored powders or the like, produces pictures or words-such as answers to questions-visibly printed above.

A piece of glazed paper, card, or other suitable material is inscribed with letters or words or pictures, preferably in outline, either drawn, written, or printed with a mixture of finely powdered chalk, water, and gum arabic, or of any suitable mixture which is capable of imparting to the said lines a rough surface. Such inscriptions will, on being dried, be totally, or at least almost, invisible, but on rubbing the card, etc., thus prepared with colored crayons, powder, etc., the the glazed surface of the card, thus bringing out the inscription or picture.

In walking up Broadway he saw large warerooms of finely finished machines, all using his needle. He went home and induced his father to mortgage his farm

On April 4 there was a shower of mud along the for money and commenced suit against every firm using his needle, and carried it to the Supreme Court and Union Pacific Railway at Onaga. The rain commenced early in the day, and soon the south and east got judgment against them. The master brought in \$5 damages on every machine made, and it is said sides of all houses were covered with yellow clay. The that his first money on this royalty paid him over windows received such a coating as to shut out the \$160,000, and he died an eccentric millionaire. sun's ravs.

The next struggler was Hussey, with his guard tooth A Union Pacific train which ran through the storm mowing machine. Mr. McCormick had invented and had its windows covered, and the headlight was so patented a reaper and used a heavy sliding cutter bar completely plastered that the light was shut in and the that often caused it to clog by the grass or grain to train ran in darkness to Rossville, the next station, bend over and wedge it. Hussey saw this and made where the mud had to be scraped off.


the guard tooth having a slot through near the center This storm lasted until after daylight. As far east to prevent the grain bending over and clogging the as Topeka, the windows showed that the edge of the well known to require explanation. I will merely add cutter. This improvement he patented, but Mr. mudstorm had extended this far. It was more severe that the particles are dusted, spread, or placed upon the McCormick claimed the sliding cutter very broadly, about fifty miles northwest.



#### A Rain of Mud.

### AN IMPROVED POULTRY BROODER.

The chicken brooder shown in the illustration is designed to keep the chickens provided with the larger or smaller horses by means of the adjustable requisite amount of heat and moisture, and also give them the necessary chance for exercise, while it is so made that it can be readily taken down and packed in small space for shipment. The picture represents a rear view of the brooder, the main coop of which is heated by the waste heat from the brooding chamber, the latter being a supplemental room built on to the back of the main coop. The main coop and the brood-

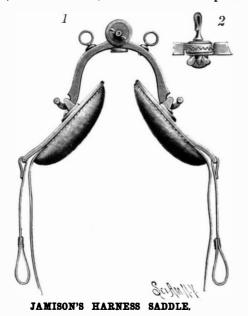


#### BARNEY'S POULTRY BROODER.

ing chamber are separated by a vertical partition, near the bottom of which is a transverse channel for the passage of air from the outside to the brooding chamber, and between the chamber and coop is a curtained aperture by which the chicks may pass to the coop. At one end of the brooding chamber is a small house containing a suitable heater or boiler, the boiler being connected with circulation pipes extending through the brooding chamber above and below the brooding tray. Supported on the pipes beneath the brooding tray are large flat tanks of water, which evaporates slowly, and the air passing up through the chamber and into the main coop is thus properly laden with moisture. It is designed that the heat shall thus be applied to the chicks much as if they were hovered by a hen, the main coop, receiving its heat only from the brooding chamber, being comparatively cool, and affording a suitable place for exercise, the rear door of the brooder being allowed to remain open, as shown, only for examination or when the chickens have become quite large. This construction is designed to afford a very large brooding surface for the number of chicks, and to brood up to market size the number first placed in the brooder. Having the air properly charged with moisture, and a perfect system of ventilation, it is adapted to successfully brood strong, healthy chickens. This improved brooder has been patented by Mr. Earl Barney, Schenectady, N. Y.

#### AN EASILY ADJUSTABLE HARNESS SADDLE.

A saddle which may be easily adjusted to fit horses of different sizes, which can be cheaply made, and will be strong and durable, is shown in the accompanying illustration, and has been patented by Mr. James A. Jamison, of Russellville, Ark. It has an upwardly



connection between the yoke and the pads, the saddle | hard, thin, smooth, impervious, and transparent film will fit any horse, being made more or less open for connection between the members of the yoke.

### The Jack Rabbit Plague in California.

On the San Joaquin plains of California the jack rabbits are a nuisance, and the practice of the farmers is to thin them out by annual drives. A corral is formed with barbed wire fence, and around this, forming a circumference ten to twelve miles long, from 5,000 to 7,000 persons collect at the appointed time. Many are mounted, there are many hundreds of light wagons and other vehicles, the mass on foot form a Skirmish line in advance, provided with clubs. As the line contracts the jacks are put up and headed for the corral. Marshals so direct the advance that the animals are massed on the opened side of the corral. The close of the latest drive is thus described by the San Francisco Examiner: "Before the contracting line of men, women, boys and girls lay about 500 acres of plain so thick with madly rushing hares that the ground was actually hidden from sight.

"Within a space of a few acres over 25,000 rabbits were huddled together. In one place the terror-stricken mass had rushed into one corner and lay there over a foot deep. It is estimated that at least 3,000 were never touched by club, but were simply smothered to death by the rush of those in the rear. Photographs were taken of the mass as they lay huddled up, and then the veteran guard of California, clubs in hand, were formed in line of battle, and with a yell moved down upon the mass of 25,000 bunnies, clubbing as they ran. A sickening slaughter took place, lasting about an hour."

#### Steam as an Agent in Causing the Spread of Diphtheria.

In a discussion on diphtheria, published in the Brit ish Medical Journal for September 19, 1891, Dr. Russell cited several instances in which steam had seemed to be an active factor in the propagation of the disease. Hot water and steam from a brewery were introduced into some old cesspools and evidently wakened into activity germs which, if undisturbed, would have remained dormant. An epidemic of diphtheria soon developed in the vicinity, and was not checked until the steam was turned into other channels, when it quickly ceased. If, as we now believe, the bacillus of diphtheria develops with special rapidity in the presence of warmth and moisture and absence of light, it is not unreasonable to suppose that the introduction of hot water or steam into cesspools or sewers may be a most dangerous procedure. The maintaining of a considerable degree of heat in sewers can certainly not be wise from a hygienic point of view. Yet this condition prevails quite largely in New York, where sewers and water pipes are in many places kept at a continuous high temperature by the close proximity of the pipes of the steam heating companies. No more favorable medium for the culture of micro-organisms could be found than warm sewage. Given an imperfect trap and a vulnerable mucous membrane, and an attack of diphtheria is almost assured.

### A NINE-INCH SCREW CUTTING LATHE.

The lathe shown in the illustration swings 9 inches over shears and 7 inches over carriage, and is made in three lengths, to take 27, 39, and 51 inches between centers. The head spindle is made of 1% inch steel, having a  $\frac{1}{2}$  inch hole its entire length, and runs in gun metal boxes. The tail stock has an adjustable side

for taper boring or ball turning, and will swivel to any angle, permitting the use of the tool in any position. This lathe is adapted for turning iron, steel, brass, bone, wood, or ivory. It is manufactured by the Sebastian Lathe Co., Cincinnati, Ohio.

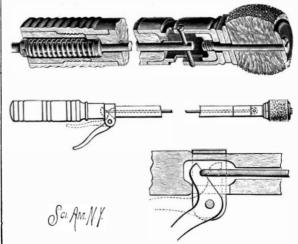
#### Collodion Varnish.

Hale's formula is as follows: Amyl acetate, 4 gallons; benzine (coal naphtha), 4 gallons;

of pyroxyline of sufficient tenacity, adhesion, and durability practically to resist the handling and exposure to which lacquered articles in general are subjected.

#### AN IMPROVED GUN CLEANING DEVICE.

A gun swab or cleaner which can be adjusted by direct or independent pressure to any required size, to be made to bear against the sides of the barrel after the cleaner has been put into the gun, is shown in the accompanying illustration, and has been patented by Mr. George H. Garrison, of Sumas, Washington. The top view represents in section the forward end of the cleaner, the second figure being an exterior broken view. It comprises a tubular outer rod or stick and an inner longitudinally movable rod, both made in




### GARRISON'S GUN CLEANING DEVICE.

three sections or lengths, with the swab on the forward end of the front outer member, and a lever applied to the rear member or handle portion, as shown in the bottom figure, for moving the inner rod forward to give the necessary pressure to and lateral distension of the swab. The members are detachably connected by screw-threaded metal ferrules, and the front member has a cap-like ferrule to receive over it a longitudinally sliding compressing ferrule, which, when forced forward, produces lateral distension of the swab, as shown in the top view. The swab or cleaner is of felt or other soft and flexible material, a screw passing centrally through it and engaging at its inner end with the cap-like ferrule, so that when the sliding compress. ing ferrule is forced outward the swab will be expanded. Instead of a felt swab a cloth-covered rubber one similarly bound and held might be used, or a split metallic or other form of swab, the direct expansion of the swab after it has been put into the barrel being produced by the longitudinally movable inner rod. Any standard gun cleaner can be used on the outer rod if desired, without the inner rod direct-pressure attachment.

#### A New Tin Alloy.

An alloy of 95 parts of tin and 5 parts of copper will connect metals with glass. The alloy is prepared by pouring the copper into the molten tin, stirring with a wooden mixer, and afterward remelting. It adheres strongly to clean glass surfaces, and has nearly the same rate of expansion as glass. By adding from onehalf to one per cent of lead or zinc the alloy may be rendered softer or harder, or more or less easily fusible, movement for turning tapers. The rest is adjustable as required. It may also be used for coating metals,



curved center yoke which can by no possibility hit the back of the animal, this voke comprising two members which terminate at their upper ends in nearly circular formulæ and on removal therefrom suspended pieces, having interlocking teeth on their adjacent faces, as shown in the sectional view, Fig. 2. The ing coat or film dries or hardens, which takes clamping pieces are held together by a bolt which has place in about fifteen or twenty minutes. The a check hook on its front end, there being a thumb screw on the rear end of the bolt. A plate bent to form a loop to which the back strap may be conven-process is not inconsistent with the invention, iently secured is also held in position by the clamping pieces. The lower ends of the members of the center is, at ordinary temperatures. In damp weather yoke are held in keepers on the pad plates, the latter the coating should be dried at a temperature of say imparting to them a silvery appearance. - Phar. tion. The lug straps are attached to the lower ends of applied by brushing. the pad plates, and the belly girths are secured be-

acetone, 2 gallons; pyroxyline, 21/2 pounds. The different ingredients are mixed and the pyroxyline dissolved therein.

The metal article, having its surface polished and made free from water and grease by any ordinary or suitable means, is or may be dipped into a solution made according to either of the in a chamber out of the draught till the adherdrving may be hastened by artificial heat, and while the use of such heat at any stage of the yet it is preferred to operate in the cold-that

forming the backing of pads of the usual construction 100° to 105° Fah. The varnish or solution may also be Record.

The coated articles when the coatings are dry have tween the pads and pad plates. Owing to the pivotal their metal surfaces provided with a substantial, even, of the United States.

#### AN IMPROVED SCREW CUTTING LATHE.

ONE million persons are employed by the railroads

© 1892 SCIENTIFIC AMERICAN, INC.

#### IMPROVEMENTS IN RUBBER BELTS.

Every year advances have been made in the manufacture of rubber belting, with the object of making a belt that will better stand the enormous strains and hard work to which belting is now put. When belts were first put on the market the different plies of which they were made up were held together by the strength of the rubber which is kneaded into the meshes of the duck, but that failed to serve the purpose, so that recently the best belts have been sewed through and



through, thus holding the various plies together very solidly. It has been found, however, that these sewed belts are far from perfect. A recent improvement in this direction is called the "crossstitch" belt, on account of the method of its manufacture, and it is the subject of several patents. The old style sewed belt is sewed with an ordinary sewing machine, one thread at a time; consequently, the threads

on both sides run longi-

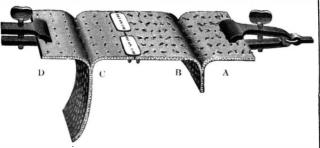
tudinally, the length of

the belt. In the "cross-

CROSS STITCHED RUBBER BELTS.

stitch" belt all the threads are sewed at once. The threads on side run longitudinally, while on the other side they are tied together by threads running transversely, as is shown in the accompanying cut.

All who have had experience with sewing machine of any kind know the difficulty of getting an even tension on the thread at all times, and in the old style of belt it is practically impossible to have all the threads



TESTING STRENGTH OF RUBBER BELTS.

of the same tension. The result is that a portion of Fort Assinaboine, Montana. The tool has a shovel the threads take all the strain of the entire belt, for the tighter the tension on any particular thread, the tighter the thread and the more strain on that thread. On the "cross-stitch" belt all of the longitudinal threads are tied together by the under transverse thread, so that if one thread happens to have a tighter tension than the others, the under thread equalizes it with the others, so that the entire number of threads have identically the same tension.

By the very nature of its construction, also, the threads running across the "cross-stitch" belt are in a perfectly straight line, because all the needles are

be seen by examining carefully the above cut, and making the test yourself.

Take any sewed belt, separate the plies as in the cut A B; separate the plies in the "cross-stitch" belt C D; clamp the two ends B C together, attach clamps to the ends A D, then apply power to A and D to pull them apart. This experiment will illustrate how strongly the threads hold, and that the "cross stitch" will rip open the other belt. The reason of this is that in the "cross stitch" the trans-

#### California Trees.

A. H. Taylor, representing the Interior Department at Washington, visited Tulare recently for the purpose of arranging for a section of sequoia, to go to the World's Fair. The Pacific Lumberman says the Tulare Board of Trade decided to undertake to procure a fine tree, and, if the cost is not too great, the government will exhibit it in the government building at Chicago, and afterward put it on permanent exhibition at the Smithsonian Institution at Washington. The section of the tree will be at least twenty feet high, and thirty feet through.

Mr. Taylor will take a tree, thirty feet long and thirty feet through. His plan is to have it cut into slabs, three feet thick, for transportation. Two sections of the full diameter of the tree will be cut, and polished so as to show the grain completely. The outside of the tree, in these three-foot slab sections, will be taken to Chicago, put together, and formed into a complete, though hollow, tree. The polished ends will be the floor and ceiling.


Inside, will be pictures of other trees and California scenery. It will be twenty feet, or over, across in the inside.

#### Colors in Tempering Iron.

Investigation as to the cause of the production of colors in tempering iron satisfactorily shows it to be due to the formation of thin films of oxide on the surface of the metal when it is heated in the presence of air. It also appears from recent researches that the oxide so produced is practically transparent, first, because the sequence of colors is what would be expected in films of a transparent substance when the thickness of the films gradually increases; also because of observations on the reflected light, the color of which varies somewhat at different angles; but chiefly because it is found that on increasing the temperature a little above the point necessary to produce a dark blue, the color gradually disappears, and the surface, though covered with more oxide, becomes almost colorless again. The colors being the result of oxidation, it is probable that the nature of the surface to be heated, its freedom from any soiling, and the length of time during which it is heated must exert a considerable influence on the shade produced.


#### AN INTRENCHING TOOL FOR SOLDIERS.

A tool adapted for use on the butt of a rifle or carbine in throwing up earthworks, digging riflepits, etc. and which may also be used as a spade independently of the gun, is shown in the accompanying illustration, and has been patented by Mr. William H. Hamner, of blade, from which extends, at a slightly different inclination, a threaded part adapted to be screwed into a hollow handle, in which may be carried a screw driver, shell extractors, etc., the outer end of the handle being closed by a cap. To conveniently attach the tool to the rifle the handle is passed through a sleeve projecting inwardly into the wooden portion of the butt from the heel or base plate, as shown in the sectional views. To prevent the turning of the handle in the sleeve, there is a bolt in a transverse recess directly below the handle. To lock the bolt a spring is secured on one side of the sleeve to engage with its free end vicious horse, the ends of the reins are attached only fixed to a single steel bar. This results in making the two shoulders formed at the inner end of the bolt. to the back or free ends of the rein pieces, the pull



#### AN IMPROVED CASH CARRIER

The illustration represents a new device for the conveyance of cash from the sales counter to the cash ier's desk, recently patented by Mr. Joseph Starr, of New London, Ct. In the design of this machine all superfluous attachments have been omitted, and it is reduced to the practical and useful. With this machine the car is propelled along the wire by the use of a steel bow spring, which, as will be readily understood, is superior to rubber bands and cord combinations, for



THE NEW STARR SPRING CASH CARRIER.

rubber soon loses its force, and the cord combinations are essentially the same as a hand push carrier, for the same calculation must be used to regulate the speed of the cash car. In the Starr carrier there is nothing to do but pull the cord, the spring does the rest; and by the use of the adjustable tripper the force and distance of the throw can be regulated to a nicety. Not only will this machine throw the car along the level wire, but will throw up grade also, which makes it very convenient for those who desire to have their cash desk elevated. To this propelling machine a basket is also adapted for carrying parcels. These machines are manufactured by the Starr Cash and Package Car Co., of New London, Ct.

#### AN IMPROVED BRIDLE BIT.

The accompanying illustration represents a bridle bit of novel construction which has been patented by



Mr. Bernt M. Johnson, of Racine, Wis. The cheek rings are pivoted to the bit bar, which is a single one,

and the rings may be used to produce pressure when required on the sides of the lower jaw of the animal, at the option of the driver, as there are pivoted to them independent rein pieces to control the action of the rings and bit generally. When the animal is not a vicious one, the free ends of the rein pieces are united by the ends of the reins with the inner portions of the cheek rings, so that the pull is at right angles to the bit bar, and the rein pieces do not protrude from the faces of the cheek rings; but inusing the improvement with a 'cross-stitch" the strongest sewed belt possible, as can When the tool is fastened to the butt of a gun the back upon the reins then pressing the inner portions of the

cheek rings in against the jaws of the animal.

#### Fuel for the World's Fair.

When bids for furnishing fuel for the World's Fair were opened March 19. the Standard Oil Company was found to have the lowest bid, on the basis of three barrels of fuel oil being equal to a top of coal. The Standard Oil Company offered to furnish oil at the rate of 70 cents for a barrel of 42 gallons during 1892, and 721/2 cents a barrel during 1893. Most of the fuel, of course, will be used in 1893. Various estimates have been furnished of the amount of coal necessary to keep the wheels going around. The lowest estimate was 75,000 tons. On that basis the big oil trust would deliver 225,000 barrels of oil at Jackson Park. The bids for coal were as follows: Weaver. Getz & Co.-Shawnee coal, No. 1 at \$2.44 per ton; No. 2 at \$2.38. Roods & Ramsey Company-Little Mud Creek lump at \$2.60. New Pittsburg

verse threads are in a perfectly straight line of necessity, and in the other belt the chances are that only a portion of the threads would be in the same straight line at right angles to the line of the belt, because each line of threads is sewed separately.

Another objection to the old style sewed belt is that when the belt runs over a small pulley, the strain on the outside threads of the belt is very great, and they either break or weaken

belt, the more danger in this respect. In the "cross stitch" the transverse threads run on the outside, and this difficulty is overcome. They have these belts now after being put on. For any further information re-Woven Hose and Rubber Company, No. 275 Devonshire Street, Boston.

HAMNER'S INTRENCHING TOOL

the belt by cutting into the duck. The thicker the of the blade extends about in line with the top of the Coal and Coke Company, \$3.08. Silver Creek and butt, and the soldier is not hindered from using the Morris Coal Company, \$3.95. Officials of the fair piece in case of emergency, the top of the blade then have not decided yet whether to use coal or oil for resting on the shoulder. In place of the handle fuel. The Standard Oil Company have produced in operation which have not had to be taken up once shown, a telescopic handle may be used, and when this statistics to show that oil is cheaper, more convenient, and cleaner. They agree to deliver the oil as wanted, is extended the tool forms a regular shovel without the garding them, address the manufacturers, Boston gun. When the tool is not to be used in connection and to relieve the Exposition Company of the necessity with the gun, it may be carried in a loop on the of furnishing large warehouses, as would be necessary in case coal were used. soldier's belt.

#### Automatic Sprinklers.

From a recent circular issued by the Boston Manufacturers' Mutual Fire Insurance Company, we learn that automatic sprinklers were placed over the whole of three cotton mills, except the weaving, by Col. T. J Borden, of Fall River, in 1874. The system was adopted in a few other mills, without any urgent suggestion from the underwriters, in subsequent years to 1877 inclusive. In 1878, the officers of this company became satisfied that it would become the most efficient safeguard against the increasing hazard of our risks, and should be steadily presented for general adoption. The most thorough tests and experiments were then made upon automatic sprinklers by C. J. H. Woodbury, C.E., now one of the vice-presidents of this company, under whose supervision most of this report has been prepared. The result of this work has been largely in suggesting improvements upon automatic sprinklers, and preventing the acceptance as unsuitable for protection against fire of many varieties containing serious defects.

The true measure of the value of automatic sprinklers as a protection against fire is best shown by the experience of this company for fifteen years, on property where this company has shared in the insurance.

The introduction of automatic sprinklers has reduced the average loss per fire, within the experience of this company where they were in service, to 8'3 per cent, and the average loss per claim to 6.9 per cent of what it is apparent that such fires and claims might have been under the previous conditions of protective apparatus. But any classification must be made on arbitrary divisions, and the proportions of each class might be differently placed by another, yet in any case the result would show a very great reduction of fire loss.

Automatic sprinklers have their limitations and may not stop a fire which starts elsewhere and burns to the room where they are installed, although there have been many instances where they performed valuable service under such conditions.

They are not suited to the protection of large open spaces, or to deep piles of combustible material. Manufacturing processes generating corrosive vapors, or producing adhesive deposits upon automatic sprinklers, impair their efficiency.

#### Exercise for Lame Horses.

The Breeder and Sportsman, of San Francisco, describes the swimming tank on the famous Souther ranch in California. It is built of concrete and is about eight feet deep, 30 feet wide and 90 feet long. There are suitable pipes for filling and emptying it and facilities for warming the water. The horse is taken in and out from the platform shown at one side. Salt water is frequently used, as it acts like a tonic on the In swimming the horse takes the same or even horses. more violent exercise than he would trotting on the track, while there can be no injury to the feet or limbs. It has frequently happened that famous race horses have been taken lame during the season-so lame that it was necessary to give them complete rest for fear of  $|_{law}$ . injuring their feet, as they surely would do if exercised on a hard track. When these horses went lame it was of course supposed that their season was ended, for two or three weeks of idleness would surely unfit them for rapid work. It was a great surprise, therefore, when they turned up in perfect training and entirely over their lameness. At first there was a great mystery about the treatment, but it was soon learned that the horses were made to swim every day, thus giving them all the work they needed and at the same time preventing injury to the hoofs by striking on the hard track.

#### Plating the Monterey.

The armor plating of the Monterey is now in progress at the Union Iron Works, San Francisco. The plates are finely finished, their outside surfaces being as smooth as glass.

They are 24 feet long, and vary in thickness from 14 Appeal from the Circuit Court of the United States The decree of the circuit court is reversed, and the inches to 7 inches. The outside surface of the armor is for the Northern District of California. case is remanded with directions to affirm the master's On May 15, 1886, Regan and Garratt entered into an moulded so as to preserve the line of the ship's side. report. The inner surface is curved, being thicker at the water agreement wherein they stated that we "do hereby line than at the main deck, and also diminishing in license and grant and convey each to the other," Commissioner's Decisions. thickness toward the lower edge. The inner surface of throughout certain States and Territories, the license HISEY vs. PETERS. the armor plate will be backed by hard wood, varying to Garratt being for the Pacific coast-"All such inventions and improvements, whether Decided March 11, 1892. from 4 to 7 inches in thickness. In an interference between a patent and an applica-The plates are drilled to receive 2½ inch bolts. These patented or not, which may be hereafter made by either bolts pass through the armor plate, then through the of us-" tion, where the question was not one of independent origination, but a dispute over the invention of the spesheathing and the vessel's side plate, and are to be in gas engines and the mechanism by which they are lastened by screw bolts on the inside. In addition to cific thing patented, the natural presumption existing operated. these fastenings long bolts will be passed through the The lower court decided that the Regan-Garratt in favor of validity of the patent is greatly strengthened armor plate in a vertical direction. The upper ends of agreement of May 15, 1886, operated as an assignment by the fact that the junior party to the interference had these bolts will be fastened to the steel plate beneath full knowledge of the patentee's proceedings before the of an invention which Regan three years afterward, on August 6, 1889, made and secured a patent for, as well the main deck, and the lower end to the angle plate on office, but was fifteen months behind him in filing his the vessel's side, specially prepared for it. Between as the patent issued on April 1, 1890, the same being a application. Where a skilled workman is employed to embody an 3,500 and 4,000 pounds of bolts will be used to secure reissue thereof, and which was issued to and in the each plate in position. name of the appellant. Accordingly a decree was eninventor's idea in practical form, the results are the The two plates just received are two of the smallest tered which in effect decides that the appellant has no property of the inventor unless they show that the that will ultimately form the Monterey's armor. They title to the patent in suit for the Pacific coast and that workman has discarded the original idea and proceeded will all be about the same average thickness, and will the Pacific Gas Engine Company has.

vary in length from 24 feet to 32 feet. The weight of the heaviest of the armor plates will be 40,000 pounds. When finished it is estimated that not less than 1,500,000 pounds of steel will have been used for the total armor plating of the Monterey.

DECISIONS RELATING TO PATENTS.

Supreme Court of the United States.

#### ANSONIA BRASS AND COPPER COMPANY vs. ELEC-TRICAL SUPPLY COMPANY. Decided March 14, 1892.

Letters patent No. 272,660, issued February 20, 1883, to Alfred A. Cowles, for an insulated electric conductor, leld invalid

The application of an old process or machine to a new and analogous purpose does not involve invention, even if the new result had not before been contemplated.

If an old device or process be put to a new use which is not analogous to the old one, and the adaptation of such process to the new use is of such a character as to require the exercise of inventive skill to produce it, such new use will not be denied the merit of patentability.

Where a patent sued upon describes a method which differs only in degree and not in kind from a previously employed method, and where the utmost that can be said of the patented process is that it produces a somewhatmore perfect article than was previously produced, Held that the patented method involves no novelty within the meaning of the patent law. (Citing Smith vs. Nichols, 21 Wall., 112.)

Appeal from the Circuit Court of the United States for the District of Connecticut.

#### STATEMENT OF THE CASE

This was a bill in equity for the infringement of let ters patent No. 272,660, issued February 20, 1883, to Alfred A. Cowles, for an insulated electric conductor.

His method of preparing the wire was stated in his specification substantially as follows: The wire was first passed through a braiding machine, and a layer of cotton or other threads braided about it. The covered wire was then passed through a vessel containing paint, preferably white lead or white zinc ground in oil and mixed with a suitable drier. A second braiding was then ap plied directly upon the fresh paint; the threads thus braided upon the paint force the paint into the first braided covering, and at the same time the paint oozes through between the threads. In this way the paint was incorporated throughout the braided covering and filled up the pores; and the wire thus perfectly insulated, and there was no possibility of inflaming the covering.

The most satisfactory evidence of the prior use of a non-combustible covering for electric wires is found in the testimony of Edwin Holmes, manufacturer of an electric burglar alarm.

The method described by Cowles differs only in deree and not in kind from that described by Holmes In other words, it is a more thorough doing of that which Holmes had already done, and, therefore, involving no novelty within the meaning of the patent

#### U. S. Circuit Court of Appeals-Ninth Judicial Circuit.

REGAN VAPOR ENGINE COMPANY vs. PACIFIC GAS ENGINE COMPANY et al.

#### Decided January 30, 1892.

An instrument purporting to assign an invention yet to be made does not operate as an assignment of such invention when made, but is a mere executory con tract.

An indorsement of such an instrument assigning and transferring all "right, title, and interest in and to the above agreement" passes only the written instrument itself, with such right of action thereon as had not at the time of the indorsement become vested in the indorser. (Reversing Regan Vapor Engine Co. vs. Pacific Gas Engine Co., 57 O. G., 1886.)

The agreement of May 15, 1886, is not the assignment of a patent, though it contains language- grant and convey "-sufficient for that purpose, if there was any thing to assign. It may be good as an agreement to sell and assign a future invention, but it cannot operate as a sale or assignment of such an invention even when made. No one can sell that which he hath not. (Comyn's Dig., tit. "Grant," D.) A man cannot grant all the wool that shall grow upon his sheep that he shall buy afterward, for there he hath it not actually or potentially. (Bac. Abr., tit. "Grant," D.)

Chancellor Kent says (2 Comm., 468):

"The thing sold must have an actual or potential existence, and be specific or identified, and capable of delivery; otherwise it is not strictly a contract of sale, but a special or executory agreement. . . . But if the article intended to be sold has no existence, there can be no contract of sale."

Benjamin, in his work on sales (sec. 78), says:

"In relation to things not yet in existence, or not yet belonging to the vendor, the law considers them as divided into two classes, one of which may be sold, while the other can only be the subject of an agreement to sell—of an executory contract. Things not yet existing, which may be sold, are those which may be said to have a potential existence; that is, things which are the natural product or expected increase of something already belonging to the vendor. A man may sell the crop of hay to be grown on his field, the wool to be clipped from his sheep at a future time, the milk that cows will yield in the coming month, and the sale is valid. But he can only make a valid agreement to sell, not an actual sale, where the subject of the contract is something to be afterward acquired, as the wool of any sheep, or the milk of any cows, that he may buy within the year, or any goods to which he may obtain title within the next six months."

A man may make a valid agreement to sell an invention not yet made by him, but he cannot make a valid sale thereof.

Curtis on patents (sec. 160) says:

"The statutes, however, which authorize the assignment of an invention before the patent has been obtained appear to embrace only the cases of perfected or completed inventions. There can, properly speaking, be no assignment of an inchoate or incomplete invention, although a contract to convey a future invention may be valid, and may be enforced by a bill for specific performance. But the legal title of an invention can pass to another only by a conveyance which operates upon the thing invented after it has become capable of being made the subject of an application for a patent."

Mr. Robinson, in his work on patents (vol. 2, sec. 771), says:

"A contract for the transfer of inventions not yet in being is valid as a contract, but is not an assignment. The subject matter of an assignment is an existing invention, not only conceived as an idea of means, but actually reduced to practice, and thus invested with the inchoate or perfected right to that monopoly which must always pass with the invention in this form of conveyance. An intended or incomplete invention rests merely in purpose and expectation. It does not clothe the proposed inventor with any special privileges or entitle him to any special rights in the monopoly which, if his purposes were accomplished, he might be able to secure. The transfer of such future inventions is a mere executory contract to assign them if they happen to be made."

To this general rule there appears to be one exception, and that is where a patentee assigns a patent already issued, together with all future improvements thereon. It has been held that such assignments pass the title to the future improvements.

But that is not this case. Here there is no assignment of a patent with any improvements thereon. The document which constitutes the basis of appellees' claim is at most an attempted assignment of any independent inventions to be thereafter made by either of the contracting parties in gas engines.

upon a wholly distinct and separate plan.

#### A LARGE REFRIGERATING MACHINE

Engineers, journalists, and those specially interested in refrigeration and the manufacture of ice, through the courtesy of the De la Vergne Refrigerating Company, were recently enabled to visit the new and extensive works of the company, at the foot of East 138th Street, upon the East River, and to inspect a very large refrigerating machine just completed and ready for shipment to The Anheuser-Busch Brewing Asso ciation, of St. Louis, Mo., who will use it for the purpose of cooling beer. This machine has a cooling capacity equal to that resulting from the melting of 500 tons of ice in twenty-four hours, which is much greater than that of any machine heretofore constructed. The machine is not only the most modern and most powerful one of its kind, but it is also a splendid example of engineering skill, and a superb piece of mechanical execution.

Before describing the construction of the machine. it is perhaps well to outline the general principles upon which the machine operates.

The refrigerating agent employed in this engine is anhydrous ammonia. This agent is charged into the system, and afterward passed through the round of the three operations, which are as follows:

First: Compression.-The agent in gaseous form is compressed to a pressure varying in the case of ammonia from 125 to 175 pounds per square inch, and depending upon the temperature of the condensing water used, either mechanically or otherwise, in order to prepare it for the second operation. During the compression, heat is developed in proportion to the amount of pressure exerted upon the gas, or to the relative volume to which it has been reduced. Expressed popularly, heat is squeezed out of the gas, and can then be carried away by the condensing water.

Second: Condensation.-The heat developed in the above operation is withdrawn from the compressed gas by forcing it through coils of pipe while said coils are in contact with cold water; the heat being transferred to the water surrounding the coils. When this point is reached the gas is ready to assume the liquid condition, and in so doing it gives off additional heat to the surrounding water.

Third: Expansion.-The liquefied gas thus obtain ed is allowed to enter coils of pipe so placed that the substance to be cooled (air, water, brine, beer, etc.) can be brought into contact with them, the pressure in the interior of these coils being maintained at a lower point than that required for retaining the gas in the liquid state. The liquefied gas, upon entering said coils, reexpands, and extracts from the pipes and the substances surrounding the pipes the same quantity of heat that was previously given up by the gas to the water used during the period of condensation and liquefaction. The gas, having performed in this last operation its refrigerating work, is now ready to repeat the same cycle of operations.

From what has been said it will be readily understood that a refrigerating machine consists of three series of parts, each corresponding to one of the above operations:

1st. A compression side, in which the gas is compressed, either mechanically or otherwise.

2d. A condensing side, generally consisting of coils of pipe, in which the compressed air circulates, parts with its heat, and liquefies ; and

3d. An expansion side, consisting also of coils of pipe, in which the gas re-expands and performs the refrige rating work.

In order to render the operation continuous, these three sides or parts are connected together, the gas passing through them in the order named.

The gas is drawn through the expansion coils by the pumps at a pressure varying from 10 to 30 pounds above that of the atmosphere, where ammonia is in use. and is then forced into the condensers, where a pressure of 125 to 175 pounds per square inch usually exists; here liquefaction takes place, and the resulting liquefied gas is allowed to flow to a stop cock having a tion of the mountain last summer and reached the minute opening, which separates the compression from the expansion side of the plant.

compressing cylinders along with the ammonia gas, the etc., will be supplied by two large hydraulic plants, one oil serving to seal the joints, prevent the escape of gas, at each tunnel end. At the north end the water will and at the same time to increase the efficiency of the betaken from the Massa, an appreciable head being compressor by abolishing clearing spaces at the ends attainable, promising, it is thought, a total of 2,950 of the cylinder. By means of this improvement, it is made possible to use double-acting compressors, which horse power is counted on, the water to be taken from greatly increase the capacity of the machine. without adding materially to the friction of the moving parts.

Although our engraving gives a good general idea of the dimensions of this machine, its size cannot be fully appreciated without the exact figures.

The double-acting compressing cylinders have a diameter of 24 inches and a stroke of 48 inches. The engine which drives the compressors is of the Corliss cross-compound condensing type, of 600 horse power; the high pressure steam cylinder is 32 inches in diameter, with a stroke of 48 inches: the low pressure cylinder is 64 inches in diameter, with the same stroke; the connecting rods are connected with the cranks on the engine shaft, which also receives the connecting rods of the compressors. The crank shaft is made of the best selected horseshoe scrap iron. It has a diameter of 151/2 inches and weighs 20,820 pounds. On each of the crank cheeks is shrunk a band of wrought iron 2 inches thick. The crank shaft carries two fiy wheels, each 14 feet 8 inches in diameter. The compressor connecting rods weigh 3,400 pounds each, and the steam connecting rods 3,800 pounds each. In the construction of this machine  $4\frac{1}{4}$  tons of phosphor bronze were used in the connecting rods and bearings. The total weight of the machine in the rough was 390,000 pounds; the weight finished approximates 175 tons.

The anhydrous ammonia used in connection with these machines, and everything necessary for a complete plant for the manufacture of ice, is made here. The pipe fittings which are used in the construction of the coils and for connections, and which must necessarily be of special construction, are also made at these works.

#### Height and Position of Mount St. Elias

The geographic position of Mount St. Elias is of popular interest in connection with the boundaries of Alaska.

In the convention between Great Britain and Russia,\* wherein the boundaries of Alaska are supposed to be defined, it is stated that the boundary, beginning at the south after leaving Portland Channel, shall follow the summit of the mountains situated parallel to the coast as far as the 141st meridian, and from there northward the said meridian shall be the boundary to the Arctic Ocean. Whenever the summits of the mountains between Portland Channel and the 141st meridian "shall prove to be at the distance of more than ten marine leagues from the ocean, the limit between the British possessions and the line of coast which is to belong to Russia, above mentioned, shall be formed by a line parallel to the windings of the coast, and which shall never exceed the distance of ten marine leagues therefrom."

As Mount St. Elias is approximately in longitude 140° 55′ 30″ west from Greenwich, as already shown, it is, therefore, only 4' and 30" of longitude, or 21/2 statute miles, east of the boundary of the main portion of Alaska. Its distance from the nearest point on the coast is 33 statute miles. There is no coast range in southeastern Alaska parallel with the coast within the limits specified by the treaty, and the boundary must, therefore, be considered as a line parallel with the coast and ten marine leagues, or 34½ statute miles, inland. The mountain is thus 1½ miles south of the boundary and within the territory of the United States. Its position is so near the junction of the boundary separating southeastern Alaska from the northwest territory with the 141st meridian that it is practically a corner monument of our national domain.

The height of Mount St. Elias has been variously estimated. Prof. Russell, who was at the head of the government expedition which made a careful examinahighest point vet attained by any one, estimates the height at 19,000 feet.

horse power. At the south end something like 4,250 the River Cairasca. The total cost of the tunnel and accessories has been figured up to fall not far short of 80,000,000 francs, or about \$16,000,000.

#### Fireproof Doors.\*

The danger from fire can be considerably lessened if passageways between buildings or through partitions be provided with doors that are as fireproof as possible. It used to be the fashion to provide iron sliding doors for such openings, but it was soon found that the iron door was faulty in construction and not much better than an ordinary wooden door would be. In a very few minutes the iron would become red-hot and warp out of shape so that a space of several inches would be opened around the door, letting fire have free entrance.

It has been found that covering a wooden door with tin proves more fireproof than an iron door; wood cannot burn unless exposed to the atmosphere. Placing a piece of wood in an air-tight tube, the tube may be heated almost red-hot without more than charring the outside of the wood.

To make a fireproof door, procure some sound, matched boards that fit closely together, free as possible from knots, many edges, or other imperfections. Make the door double, nailing the two thicknesses across each other, and fasten them tightly together by means of clinch nails put not over 6 inches apart in every direction. If the door be more than 4 feet wide or 7 feet high, better use three thicknesses of boards. Cover entire door with tin, locking the seams, not soldering them, and nailing each strip of tin firmly to the door. Do not drive nails through the tin to fasten it, but put a clip of tin into each seam lock, driving the nail through this clip, then lay on another strip of tin and another set of nailed clips, and so on entirely around the door.

Work right around the door from one side to the other, pressing over the edges, locking tightly and hammering all seams flat. Cover top and bottom of the door in the same manner, being particularly careful about top of door that the tin is locked perfectly. A small opening here will allow smoke and gas to issue, forming a draught between door and tin which will permit fresh air to draw in to the bottom of the door, and soon destroy the wood.

Be particular that no air spaces are left in the door. Therefore, never try to cover a panel door with tin, for such construction will not stand fire. It is better not to use hinges with such a fire door; put on sliding trucks or hang the door upon a track. Such a door should always fit into the rabbet in the door frame and come fiush with the wall when practicable.

If the door slides, let it pass in behind a jaw which will press it snug, so as to tightly close the openings into either room.

No nails less than one inch long should be used in fastening the tin. The wood may be charred to a considerable depth, and if short nails are used they will become detached and allow the tin to bulge off, forming a bare place in the door, which may lead to its destruction.

Under these conditions the surface of the wood is converted into charcoal, which, being a non-conductor of heat, tends to retard further combustion of the wood: but if air get in in any manner, the charcoal is quickly burned, and then the door itself will be destroyed.

This shows how it does not pay to tin a door only on one side, for when this is done, as soon as the heat is sufficient to convert the surface of the wood under the tin into charcoal, oxygen reaches it from the other side of the door and the whole business is quickly in a blaze.

Several devices have been made to automatically close such fire doors, whenever the atmosphere reaches ertain degree. One method is to hold the door by a thin wire of fusible metal which melts at 180 or 190 degrees. Another method is to use an electric device connected with any good automatic fire alarm system. Either of the methods has its advantages and faults. The advantages are that they work well when in good order, and the disadvantages are that they are hardly ever in good order. In a sawmill or woodworking shop in particular, a door that is kept open many days, weeks, and even months becomes so packed around with sawdust, to say nothing of chips and thin strips of wood, that a pair of mules could scarcely close the door, much less will it glide into place with its own weight when the time for action comes. The best way to close fire doors is to make it some one's duty to see that they are kept shut, especially at night. When the mill is vacant it should be some one's duty to close them at the first alarm of fire, and the same man should see that the doors are in good condition and will work at all times.

The expansion side consists of coils of pipe similar to those of the condensing side, but used for the reverse operation, which is the absorption of heat by the liquefied gas, instead of the expulsion of heat from it, as in the former operation.

Heat is conducted through the expansion or cooling coils to, and is absorbed by, the expanding liquefied gas.

Either of the above methods can be applied to the refrigeration of breweries, packing houses, etc., and for the manufacture of ice, the same gas being used over and over again to perform the same cycle of operations. To maintain this cycle of operations powerful compressing pumps of peculiar construction are required.

Owing to the volatile nature of ammonia gas, the most perfectly constructed compressors, unless provided with some means for preventing the escape of gas, leak around the pistons and the piston rods. One of the important improvements in the machine made at these works is that of the injection of cold cil into the | Congress, 2d session, Ex. Doc. No. 146, Senate, 1889. I. C. Russell.

#### The Simplon Tunnel.

From particulars given in the Moniteur Industriel, it appears that the tunnel will be about 19,731 meters (12½ miles) long, exceeding considerably the length of the Gothard tunnel, which is 14,900 meters or about 9¼ miles. The tunnel will consist of practically two distinct sections of about equal lengths, the north section 9,900 meters long, which will begin near Brigue, and the south section, about 9,800 meters long, which will terminate within a short distance from the station Isella. As of special interest, it is mentioned that over part of the south section there will be in reality two tunnels, each accommodating a single line of tracks, while the remaining length will be in the shape of a single tunnel with double tracks.

The power required in building the tunnel, for tunneling proper, ventilation, transportation of material,

\* Message from the President of the United States, transmitting report on the boundary line between Alaska and British Columbia; 50th

\* James L. Hobart, in the Industrial American.

250-KILOWATT "MORDEY-VICTORIA" ALTERNATOR. The Mordey-Victoria alternator was constructed by the Brush Electrical Engineering Company, Limited, of London and Loughborough, and is the size known as "A 20." This indicates that there are twenty polar projections on each side of the stationary armature of forty coils.

The following are the principal figures as to the size and performance of the machine :

Output ..... Number of revolutions Twenty polar projections, 40 armature ) coils..... Weight of revolving magnet and shaft complete..... Weight of complete machine..... Drop in volts between no load and full ( load..... Rise in volts between full load and no) load..... } Increase of excitation (amperes) required to maintain constant electromotive force from 0 to full load..... Excitation on open circuit (full electro-) motive force and speed, no current) ... \$ Excitation on full load (full electromotive force, full speed, full current)..... Electrical efficiency at full load, including excitation ...... Commercial efficiency at full load guaranteed by makers ...... Greatest width of each armature coil .... Width of armature conductor.....

the machine under notice.

The lubricating arrangements deserve attention. There are three solid white metal bearings. Efficient and abundant lubrication is secured by means of force pumps. Each bearing pedestal forms a large oil reservoir in connection with which is a small force pump, the three pumps being driven by a light steel shaft running the length of the bed plate, and belted to the magnet shaft. Oil is thus delivered under pressure to the bottom of each bearing. There is a by-pass tube with cock, supplying oil also to the top. After circulating through the bearing, the oil finds its way from each end by a separate visible outlet, and then is conducted to a small gauze filter, so returning visibly to the reservoirs, which contain such a large quantity of oil that renewal is only necessary at long intervals. The amount of oil passing to each part of the bearing is readily observed, and by using a visible open return, instead of a visible feed, the advantage of a supply under pressure is secured, together with the advantage of visibility of supply.

2,800 watts or 1.12 per cent. 3.650 watts or 1.5 per

250 kilowatts = 335

E.H.P. at 2,000 volts.

300

100 alternations per

second.

15 tons.

41/2 per cent at con

51/4 per cent at con-

stant excitation.

12 per cent.

stant excitation.

20 "

cent. 97 per cent.

 $7_{16} in = 9 deg.$ ≨in.

informed that in none to quite so high a degree as in tricity, the same method to be employed by the Belt Line. Powerful dynamos will furnish the currents. The ventilation will be accomplished by building a slanting subway, eight feet wide by sixteen feet high, from the side of the tunnel near its top to the foot of the ventilating stack. At the foot of the stack a huge fan, fashioned like the blades of a steamboat propeller, will be revolved, creating a strong draught toward the top of the stack. The vacuum created at the middle of the tunnel will cause the smoke and gas to be drawn from the ends of the tunnel to its middle and out at the top of the stack. The stack is to be 100 feet high and 18 feet square.

Does Grounding the Neutral Wire Increase Fire Hazards?

There exists a difference of opinion among electricians as to the advisability of grounding electric light wires. One party contends that such practice increases the fire hazard, while the other argues from the opposite standpoint.

The investigation into this important subject which

the New York Board of Fire Underwriters recently undertook resulted, on March 10, at a special meeting, in the offering of a set of resolutions requiring that electric companies discontinue the practice of intentionally grounding any portion of their equipment, and requiring that all such grounds now existing shall be removed on or before October 1 next.

This action was based upon

#### THE MORDEY-VICTORIA ALTERNATOR.

The armature is fixed, the supporting ring being divided vertically. The whole ring, or either half, may thus be withdrawn very rapidly. Such withdrawal is, however, not necessary either for examina-

Further, each bearing is provided with a water-| the report of Prof. Henry Morton, in answer to quespipes if necessary. It will be noticed that the machine is made for 100

jacket space with connections for the attachment of tions propounded by the Committee on Police and Origin of Fires, with reference to fire hazards from the grounding of electric wires, and particularly the mid-

Prof. Morton is emphatic in his utterances, and

states that in his opinion grounding the middle wire

decidedly increases the fire risk. On the other hand,

the Edison Electric Illuminating Company, replying

to Prof. Morton's report, states that "It is the general

opinion of the Edison interest that while absolute

tion, cleaning, or repairs, as, owing to the peculiar construction of the field magnet, any and every armature coil is fully accessible without the removal of any por tion of the machine. Even when the machine is at work, owing to the persistence of vision effect the whole of the armature is perfectly visible, as each coil is alternately covered and uncovered by the revolving magnet horns

The existing current is supplied to the single coil of the magnet by a pair of collector rings (one ring on each end or side of the magnet), two brushes being arranged on each ring.

From the data giver above it will be seen that the excitation is very small, and that the amount of variation of the excitation required to maintain constant electromotive force is also small, while even if the excitation is maintained constant (that is if no regulation is attempted), the electromotive force of the alternator varies only about five per cent, even if the full load always been a great inconvenience to travelers, beis thrown on or off. These satisfactory features are cause of the stifling smoke and coal gas. Plans, howcommon to all the alternators of this type, but we are ever, have just been completed to ventilate it by elec-

complete alternations, this being the standard rate dle or "neutral" wire in the Edison system.

adopted in all the apparatus of the Mordey-Victoria system. Great convenience results from strict adherence to this rate, not only on account of the parallel working of the alternators, but in connection with the design and construction of transformers, arc lamps, impedance coils, and other accessories. We are indebted to Engineering for our illustration and the

foregoing particulars.

#### The Baltimore Railway Tunnels.

When the new Belt Line tunnel is completed, Baltimore will have about five miles of railroad tunnels under its streets. The Pennsylvania tunnel connects its Philadelphia and Northern Central divisions with its southern line, and the Belt Line tunnel will join the Baltimore & Ohio's Philadelphia line with its

Washington branch. The Pennsylvania tunnel has

insulation, if it can be had, is preferable [to the grounding of the neutral wire], the advantages of grounding the neutral wire under certain conditions, and particularly on large systems, are such as to make that practice in those cases the best working method, particu-

larly as a precaution against fire risk."

According to the *Electrical Age*, the resolutions will be considered and acted upon at the next meeting of the board, and the result will be awaited with interest, as the interests involved are large and important.



THERE is much truth in the remark of one who observed "The worst thing about the grip is that you are sick with it so long after you get well.<sup>3</sup>

#### Epidemics-Influenza Due to Dust.

At a recent meeting of the Royal Meteorological Society, a paper on the untenability of an atmospheric hypothesis of epidemics was read by the Hon. Rollo Russell. The author is of opinion that no kind of epidemic or plague is conveyed by the general atmosphere, but that all epidemics are caused by human conditions and communications capable of control. In this paper he investigates the manner of the propagation of influenza, and gives the dates of the outbreaks in 1890 at a large number of islands and other places in various parts of the world. Mr. Russell says that there is no definite or known atmospheric quality or movement on which the hypothesis of atmospheric conveyance can rest, and when closely approached it is found to be no more available than a phantom. Neither upper nor lower currents have ever taken a year to cross Europe from east to west, or adjusted their progress to the varying rate of human intercourse. Like other mala dies of high infective capacity, influenza has spread most easily, other things being equal, in cold calm weather, when ventilation in houses and railway cars is at a minimum, and when, perhaps, the breathing organs are most open to attack. But large and rapid communications seem to be of much more importance than mere climatic conditions. Across frozen and snow covered countries and tropical regions it is conveyed at a speed corresponding, not with the movements of the atmosphere, but with the movements of population and merchandise. Its indifference to soil and air, apart from human habits depending on these, seems to eliminate all considerations of outside natural surroundings, and to leave only personal infectiveness, with all which this implies of subtile transmission, to account for this propagation.-The origin of influenza epidemics was discussed by Mr. H. Harries. The author has made an investigation into the facts connected with the great eruption of Krakatoa in 1883, and the atmospheric phenomena which were the direct outcome of that catastrophe. He has come to the conclusion that the dust derived from the interior of the earth may be considered the principal factor concerned in the propagation of the recent influenza epidemics, and that, as this volcanic dust invaded the lower levels of the atmosphere, so a peculiar form of sickness assailed man and beast.

#### A RAIL FENCE BICYCLE RAILWAY.

A system of passenger travel is about to be put in operation between Mt. Holly and Smithville, N. J., by a company which has been organized to construct what is known as the Hotchkiss Bicycle Railway Each passenger furnishes his own motive system. power. The illustration will give, without any further detail, a good idea of the construction. The track rests upon a foundation of cross ties  $3 \times 6$  in. by  $3\frac{1}{2}$  ft., which are placed at intervals of every 6 ft., and upon them rest wooden posts ordinarily 3½ ft. high. These are secured to the ties by bolts and angle irons. Narrow wooden stringers connect the posts, and the top

stringer has a T-shaped rail fastened to it on which the bicycle runs. A special form of bicycle is required, although the ordinary saddle, handle bar and propelling mechanism are nothing new. The handle is not required for steering purposes, but is used simply as a means of convenience for the rider when in motion. The frame is double, extending down below the track rail on either side, a distance of 21/2 ft., and has at the lower end a small guide wheel running horizontally, which serves to keep the machine in upright position, and absolutely prevents any possibility of jumping the track. The front wheel is the driving wheel, and is 20 in. in diameter, and like the other riding wheel is grooved to fit the rail. Two tracks will be constructed, so that the road may be operated in both directions at the same time. Side tracks will be placed at suitable intervals, at which the bicycles will be stored when not in use and at which point passengers can be supplied, leaving the machines at any station where they would wish to disembark.-Street Railway Review.

#### THE GREAT SUN SPOT OF FEBRUARY, 1892.

I have thought it would interest the readers of the SCIENTIFIC AMERICAN to have some photographic views of the great sun spot of February, 1892, good descriptions of which have already appeared. Quite a complete photographic record has been secured at this observatory of this great group of spots, from the time that it fairly rounded the sun's eastern limb, on Febru-



THE GREAT SUN SPOT OF FEBRUARY, 1892.

ary 5, to just before its disappearance, the last plates being taken on the morning of February 16. The photographs were made with an apparatus (constructed by the writer) attached to the 10 inch equatorial telescope. First, a view of the entire sun's disk is taken, four and one-half inches in diameter. These plates show the exact place of all spots upon the visible hemisphere. Then, usually, an enlarged view is taken, showing the more interesting spots in detail. The enlarged detail view is taken direct in the telescope, not copied from the smaller negative. It shows the group as it appeared on Feb. 16, as it was nearing the southwestern limb of the sun. The changes which have occurred in this interval will repay careful study. The rounded and darkened edge of the sun is well brought out. The lighter patches in the shading are immense fields of faculæ. The extreme length of this great group was about 150,000 miles and its width this city to its former position as the port of Colombia, 85,000 miles. WILLIAM R. BROOKS.

Smith Observatory, Geneva, N. Y., March, 1892.



A Railroad from Cartagena to the Magdalena, The construction of the Cartagena-Magdalena Railway deserves to rank among the most important rail road enterprises undertaken within the past decade in South America, by reason of the far-reaching results which will follow upon its completion. Its object is to connect the port of Cartagena with the Rio Magdalena by a line 52 miles in length, but to appreciate its importance the conditions affecting Colombian traffic must be reviewed.

The great centers of population in Colombia lie in the interior, with no outlet to the sea except by way of the Rio Magdalena. This remarkable river, flowing down from the mountains of Tolima, is navigable for vessels of 3½ feet draught, between 600 and 700 miles, into the very heart of the republic, and constitutes the artery of commerce between the outer world and the coffee and mining districts of Santander, Antioquia, Tolima, and Cundinamarca. Connection between the centers of production and the river ports is maintained by mule trains across the mountains, and yet in spite of these obstructions to free intercourse, the export and import traffic using the river amounts to 50,000 tons per annum. A further impediment to traffic is met at the mouth of the river, where the stream empties into the Caribbean Sea through a delta, whose several channels are obstructed by shifting sandbars, effectually precluding the entrance of ships.

Many years ago John C. Trautwine was employed by the Colombian government to attempt to control one of these channels, and other engineers have subsequently been engaged upon this problem, but all with negative results. In consequence of this the Bolivar Railroad was constructed from Barranguilla, on the Magdalena, to Salgar, an open roadstead on the Caribbean. More recently, a pier is being built at Puerto Colombia, about 2½ miles southwest of Salgar, and the railroad has been extended to that point. This, however, is also an open roadstead, and is a perilous point for ships during the prevalence of the nor'westers" which frequently rage along this coast.

Cartagena, on the other hand, possesses a magnificent land-locked harbor, and in the colonial days was the port not only of Colombia, but of the entire western coast of South America as far as the northern confines of Chile. The products of the mines of Peru, of Ecuador, and of Colombia, came over the great mule road by way of Jaen, Cuenca, Quito, Popayan, and Quibdo, to Cartagena, whence they were shipped to Spain. By connecting a few creeks, lagoons, and bayous, the famous Canal del Dique was also constructed from Cartagena to the village of Calamar, on the Rio Magdalena, a shallow waterway which is still open for a few months of each year and diverts a small portion of the Magdalena traffic to this ancient port. It has long been foreseen that the advantages of the splendid harbor at Cartagena would inevitably restore if it were connected with the Magdalena by a railroad. This is now to be done by a company of American

capitalists who embarked in it at the instance of Mr. S. B. McConnico, formerly of the Illinois Central Railroad, who conceived the project, obtained concessions from the government, and had the preliminary surveys and estimates made which demonstrated its feasibility.

Two corporations have been formed to carry this work into effect, the Cartagena Terminal & Improvement Company, Limited, capitalized at \$1,200,000, with J. Murray Forbes, president; S. B. McConnico, vice-president and general manager: Thomas R. Wheelock, secretary and treasurer; and W. D. Buckner, M. Am. Soc. C.E., chief engineer and superintendent; and the Cartagena-Magdalena Railway Company, capitalized at \$1,800,000, and issuing six per cent mortgage bonds to an equal amount, with Thomas R. Wheelock, president; S. B. McConnico, vice-president and general manager; F. B. Beaumont, secretary and treasurer; and W. D. Buckner, chief engineer and superintendent. The full amount of capital needed to complete the road has been provided. Construc-



Although any one may extend an overhead wire across or along a street, it does not seem generally known that no wire may pass over a house without the permission of the proprietor, even though the wire be in no way connected with the house. The owner may, if he pleases, take them all down, for his freehold extends from the center of the earth up to the sky. This is a principle that is not generally understood, but occasionally. a householder is found who knows his rights and will not allow them to be infringed. Such a person was the landlord of a large boarding house on Beacon Hill, who made the electric light company provide bulbs for the lighting of his dining room in return for the privilege of stringing wires upon his roof. Few persons are so well posted in the law as to know what their rights are, and it is an object with large corporations to keep them in ignorance.—Boston

Courier.

THE RAIL FENCE BICYCLE RAILWAY.

tion has already commenced, ten miles having been graded up to date.—Railroad Gazette.

#### ----Over Ninety-one Miles Per Hour.

Engine No. 385 of the Central Railroad of New Jersey broke all records of high speed on February 26, by running a mile in 39¼ seconds, or at the rate of 91.7 miles per hour. The engine is a Baldwin compound. In speeding this engine the first mile was made in 76 seconds, the second in 62, the third in  $53\frac{1}{2}$ , the fourth in  $45\frac{1}{2}$ , and the fifth in 39¼ seconds. The engineer reports that

ACCORDING to one of the French papers, electricity | the engine was running fastest on the sixth mile, but it was not recorded on account of excitement is in successful use at the gun factory at St. Etienne for which followed when the engine made this wonderful tempering gun springs. The latter consist of steel speed. Mr. Hoffecker, superintendent of motive power, wire which is wound spirally, and a current of 45 volts informs the National Car Builder that he has every and 23 amperes is passed through it. Rapid heating reason to believe the report correct, and that he has results, and when the required temperature has been reached, the current is interrupted, and the spring is timed this engine himself while running a mile in 42 let fall into a trough of water. One workman can seconds. Four duplicates of this engine have been temper 2,400 springs per day by this method. ordered.

#### The Race Across the Atlantic.

In a recent number of the Scottish Review. Professor Henry Dyer gave an interesting article on the race across the Atlantic, in which, says Industries, he traces the development of steamships and their machinery. and gives figures to show the increase in speed and efficiency. After a preliminary notice of some of the earlier attempts at steam navigation, Professor Dyer devotes a little space to clearing the reputation of Dr. Lardner of some of the charges which are sometimes brought against him in connection with ocean navigation by steamships, and he expresses the opinion that while Dr. Lardner may have erred in the way of overcaution, and have failed to estimate the possibilities both of engines and ships, as he based his calculations on a coal consumption of 12 pounds per indicated horse power per hour, with a speed of 8 knots, he does not deserve to be held up to ridicule, as he generally is when his name is mentioned in connection with the early attempts at transatlantic navigation.

The development of the marine engine forms an interesting study, both from a theoretical and a practical point of view. The effects of the increase of the pressure of the steam, the action of the steam jacket and of multiple cylinders, and the present position of practice are all traced by Professor Dyer, and they, combined, show the great improvements which have taken place. These are roughly indicated by the amount of coal consumed per indicated horse power per hour. Until about 1830 the boiler pressure seldom exceeded a pounds on the square inch above that of the atmosphere. From that date a gradual increase took place, and in 1845 the average was about 10 pounds per square inch. By 1850 it had reached 15 pounds. In 1856, Randolph, Elder & Co. employed pressures of 30 pounds in their compound engines, but it was not till almost

the merchant service. On the compound engine becoming common, pressures suddenly rose to 60 pounds, and in some cases to 80 pounds and 100 pounds per square inch, and now for triple-expansion engines the average is over 150 pounds, while for guadruple-expansion engines it is 200 pounds per square inch. With regard to coal consumption, the earliest marine engines must have used very nearly 10 pounds per indicated horse power per hour. In the well known side lever engines it was about 7 pounds, while for engines in use before the general introduction of the compound type 4 pounds to  $4\frac{1}{2}$  pounds was the average. Randolph, Elder & Co., with their compound engines, had an average of from  $2\frac{1}{2}$ pounds to 3 pounds. In 1872, when the compound engine had been in use for some years, the average was found to be 2.11 pounds, being a saving of nearly 50 per cent over the ordinary engines, while in 1881 there was a reduction to 1.828 pounds, or a further saving of 13.37 per cent. With triple and quadruple expansion engines there has

been a still further reduction of about 25 per cent, the plate to prevent spreading of the rails, the base of each litic disease. As the nervous element predominates, consumption in some of those engines being as low as  $1\frac{1}{2}$  pounds or  $1\frac{1}{4}$  pounds per indicated horse per hour.

Professor Dyer traces the development of the size of steamships from the Great Western up to the present date. He gives figures to show the best runs during that period, and these are brought down to the recent ones of the Teutonic and Majestic. The latest development of the Atlantic race shows a close approximation between the best steamers of the White Star, the Inman, and the Cunard lines, there being only a difference of a few hours in favor of the order in which their names are given, the fastest passages of each varying from 5 days 16 hours 31 minutes to 6 days 2 hours 31 minutes. The Cunard line is thus temporarily a little behind in the race, but a company which has shown such spirit in the past is not likely to give up the contest. Two new steamers, each 600 feet in length, have been ordered, and it is stated that their guaranteed speed is to be 22 knots on the measured mile and

which were common on the Atlantic thirty or forty years ago, the size of engines required, and the extra expenses involved, would have reduced the earning power of the ships very much, and possibly in many cases made it disappear.

The future development of steamships, however, depends on conditions about which it is impossible to say anything very definite. The materials of construction have been changed from wood to iron, and from that again to steel. The engines have developed from inverted Watt engines, through a great variety of forms, to multiple-expansion engines of great complexity and considerable efficiency. All these may be rendered useless by some other form of heat engine or by the application of electricity. It is evident, therefore. that the limits of the sizes and speeds of steamships in the future are to be determined by commercial considerations and experience, rather than by abstract scientific speculations.

#### A PRACTICAL METALLIC RAILROAD TIE.

The improved metallic tie shown in the illustration has been patented by Mr. Ellison Saunders, of Austin, Texas. The base of the tie has outwardly and downwardly turned ends, preventing endwise movement, and rail-supporting blocks of cast or malleable iron are secured to the base by rivets or bolts, as shown in the sectional view. The rails are secured in their seats in the blocks by spikes, the apertures for which are preferably cast with a bend and twist, so that the upper half is out of alignment with the lower half of the aperture, the spike when driven then following the shape of the aperture, by which it is bent and twisted in for its lower half, so that it will not get loose. The two railsupporting blocks of each tie are connected with each

the plane and level plaster cast thus obtained casts in wax, metals, plaster of Paris, or the like can be made, or after the hardening of the original plaster cast I can press into the same any mass that is capable of being shaped or formed.

#### Somnal.

In a recent article in the Medical Record by O. M. Myers, M.D., of Rochester, N. Y., he says:

Much interest has centered upon the new hypnotic. somnal, and clinical reports of its use, together with experimental data, are rapidly confirming, and even exceeding, the claims of its discoverer. The medical fraternity will gladly welcome this new-comer to its materia medica, as it seems to possess the properties of a hypnotic par excellence, without the distressing and dangerous qualities of other drugs of this class. All of these latter are notoriously uncertain and inconstant in action, and most of them, especially chloral and morphia, expose the patient to the dangers of hebitual use. The administration of somnal is happily free from these unpleasant sequelæ. Since the time of its discovery by Radlauer, of Berlin, in the fall of 1889, the action of somnal has been rigidly scrutinized and impartially investigated, which has resulted in unqualified indorsement of its efficiency and reliability; and its prompt and harmless qualities have been the delight of all clinical observers.

Summary.-1. Locally, somnal is non-irritant, exerting rather a stimulating effect upon the mucous membrane of the stomach. When applied directly to the heart of the frog, it acts as a powerful poison, destroying its electro-excitability.

2. In therapeutic doses the drug exerts no appreciable physiological effect upon the heart, and may be reother by a tension rod, by adjusting the nut on which garded as safe. Toxic doses depress that viscus: a, by ten years later that such pressures became general in any desired strain may be given to the blocks and base direct action upon the muscle fiber; b, by stimulation

of the cardio-inhibitory centers.

3. Therapeutic doses have little or no effect upon the pulse rate. A slight primary rise in the arterial tension may be observed, which soon returns to normal, or may even fall below-the latter probably due to muscular relaxation during sleep. Toxic doses rapidly diminish pulse rate and pressure: probably due to direct action upon ganglionic heart centers.

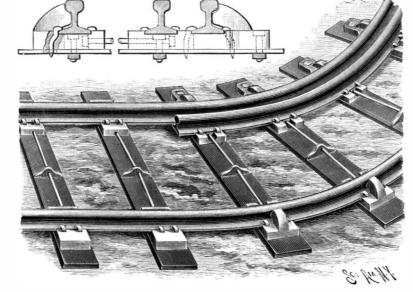
4. Ordinary doses cause the respiration to become slow and full. Toxic amounts induce rapid, shallow, and irregular respiration; the result of depression of the respiratory center at base of brain.

5. As, in the rapeutic doses, sleep is induced without perceptibly affecting any other portion of the economy, it is fair to conclude that somnal acts directly and primarily upon the cerebrum.

Thera peutics.-The indication most promptly and perfectly met by somnal is to induce sleep, and it may be confidently relied upon by the prescriber in all cases where the insomnia is not the result of pain or syphi-

somnal is the more certain to fulfill the requirements; as, for example, insomnia due to functional over-excitement of the brain after mental strain or anxiety, sleeplessness of delirium tremens, and in maniacal and hysterical disturbances. Its sedative and somniferent action is strikingly efficacious in the insomnia occurring during convalescence from acute disease. Where an adynamic condition exists it must, of course, be used with caution. In whooping cough, spasmodic laryngitis, asthma, "nervous cough," and chorea, it possesses decided sedative properties. A great element of safety is that the action of somnal, so far as I have observed, is never out of proportion to the amount ingested, nor does it act in a cumulative or other unexpected manner. The drug appears to possess little or no influence over insomnia due to acute inflammatory conditions.

A Simple Relief for Lung Troubles.



SAUNDERS' IMPROVED METALLIC RAILROAD TIE.

rail resting in a longitudinal recess in the block. On curves or switches the guard or switch rails are fastened on an extension of the block, formed with a recess under the rail for the nut or head of the tension rod. Centrally on each tie is a block through which the ten sion rod passes, to prevent accidental displacement.

This tie has been in practical use for nearly a year on a portion of a trunk line railway in Texas, and is said to have well withstood the atmospherical changes and the heavy traffic, it being officially stated that "at no time since they were placed in position has any attention been given to them, while on either side the oak ties have needed attention at different times." At the Grand Central Station, New York City, these ties have been in use for the past nine months at a point where some of the largest engines pass over them each day with many switching engines and cars, and the supervisor of the yard, Mr. Robert White, writes that "they have had no attention paid to them since being put in,

21 knots at sea. This latter speed will enable the pas- and still remain in perfect order. The spikes have not sage across the Atlantic to be accomplished in about 5 started, but are the same as when put in." days 10 hours.

Professor Dyer is of opinion that, as progress has been made by slow and steady steps, this is likely to continue unless we have a complete change in the type of ships, of engines, and of boilers. So far as can be seen at present, the shape of steam vessels is not likely to be materially altered, as it is substantially the same as that of the Viking's craft of more than a thousand years ago, and seems to conform to the arrangements of nature, with regard to fishes, as nearly as the materials at our disposal will admit. It must be remembered that increased speed is not simply a question of more power relatively to displacement, but that each the weight of the cast will cause the elevations to be shape of vessel has a speed to which it is specially adapted, and that any attempt to drive it beyond that speed would lead to a great expenditure of power with and the same level. The depressions or indentations little useful result, as the energy would be chiefly ex- between the delineations of course lie on a lower level pended in raising waves. If anything like the present than the delineations; but said delineations occupy a

## Method of Producing Photo-mechanical Printing Plates.

#### BY LUDWIG SCHAEFER, OF HEILBRONN, GERMANY.

Upon exposed and developed sensitive gelatine paper I cast a layer of plaster of Paris whose tendency for hardening has been retarded to a certain extent by the addition of marble dust, glue, borax, or the like. As soon as the plaster cast has the necessary degree of compactness the gelatinized paper is removed or pulled off, and in place of the same is laid a glass plate. The plaster cast is allowed to rest on the glassplate, so that forced back into the mass until every delineation comprising the drawing or representation lies upon one speeds had been attempted with vessels of the size common level, so as to be suitable for printing. From absorbing or dispelling all unpleasant odors.

It has long been known that pine needle pillows would alleviate persons affiicted with lung troubles, and a Florida editor relates an incident in support of the fact as follows: During a visit to the home of a most estimable lady living on Indian River, this editor was told of a discovery that had been made which may prove a boon to sufferers from lung or bronchial troubles. This lady having heard that there was peculiar virtue in a pillow made from pinestraw, and having none of that material at hand, made one from fine soft pine shavings, and had the pleasure of noting immediate benefit. Soon all the members of the household had pine shavings pillows, and it was noticed that all coughs, asthmatic or bronchial troubles abated at once after sleeping a few nights on these pillows. An invalid suffering with lung trouble derived much benefit from sleeping upon a mattress made from pine shavings. The material is cheap, and the Christian at Work says it makes a very pleasant and comfortable mattress, the odor of the pine permeating the entire room and

#### RECENTLY PATENTED INVENTIONS. Engineering.

SMOKE CONSUMER. - Edson J. Hadlock, Big Spring, Texas. This smoke consumer is especially applicable for use on locomotives, causing the smoke to be returned from the stack to the fire box, also condensing the exhaust steam and heating the water in the tender. The locomotive smoke stack is curved, and a curved receiver is arranged to receive the smoke from the stack, while pipes lead from the receiver through the water tank of the tender and into the ash pit of the locomotive.

STEAM PUMP.-Daniel F. Lepley, Connellsville. Pa. In this pump the main slide valve is connected with a valve stem forming the rod for a piston of an auxiliary engine adapted to actuate the valve. The piston of the auxiliary engine slides in a cylinder supported from the steam chest, and in the inlet ports of the auxiliary engine are stop cocks, each having a valve stem extending to the outside of the cylinder, whereby more or less live steam may be passed to the cylinder of the auxiliary engine, so that the slide valve is actuated with greater or less velocity, regulating the speed of the entire pump. The construction is simple and durable, not liable to get out of order or become clogged, and the arrangement is designed to prevent undue jarring when the pistons reverse

CONDENSING FLUE DUST.-Hiram W. Hixon, El Paso, Texas. This invention provides means for condensing and saving the flue dust passing with the waste gases through the chimneys of leadsmelting furnaces, such dust ordinarily carrying a quantity of silver and lead which would otherwise be lost. A closed vessel is connected with the flue of the furnace, and a series of pipes in its bottom extend into a water tank below the water line, above which an exhaust fan forms a partial vacuum, so that the gases from the furnace are passed through the water, and the flue dust is separated and condensed in the tank.

#### Railway Appliances.

GUARD RAILS.-Hiram H. Sponenburg, Mikado, Mich. This invention provides means for clamping the guard rails to the main line rails, whereby spikes are dispensed with and the length of the rails reduced to five or six feet, perfect security against accident being at the same time obtained. A bar clamp embraces the outer flange of one rail, and a block clamp embraces the opposite rail flange, with means for securing one end of the bar clamp, to which an in-termediate rail clamp is adapted for attachment. In practice two sets of clamping devices will be used for each guard rail, one located nearly opposite the point of the frog and the other nearly opposite the knee of the wing rail on the frog.

STATION INDICATOR. - William S. Mallard, Darien, Ga. This invention provides a novel construction and combination of parts whereby separate sign cards or slides bearing the names of different stations may be successively shifted from one compartment to another of a dual casing and then returned to the compartment from which they were taken in a reverse order of succession. The mechanism by which the transposition is effected is automatic in its action, the passage of the final card in either direction reversing the transposing devices, and the indicator is designed to be less expensive and easier to manipulate than previous devices of this character.

#### Mechanical Appliances.

WATER WHEEL. - Joseph H. Choate, Jr., Stockbridge, Mass. An inner wheel with curved buckets is contained within an outer wheel having straight vanes discharging into the buckets of the inner wheel, and standing tangential to a circle of less diameter, the shaft carrying the inner wheel turning in the hollow trunnions of the outer wheels. A gear wheel is held on the shaft, in mesh with which is an intermediate gear wheel, while a main driving shaft carries two gear wheels, of which one is in mesh with the intermediate gear wheel and the other with a gear wheel on one of the trunnions of the outer wheel. The construction is designed to be very effective, utilizing the head of water to the fullest advantage.

CLUTCH.-Samuel B. Williams, Martin's Ferry, Ohio. This is an improved friction clutch to be used upon pulleys and drive wheels to throw them in andout of gear, or it may be employed as a cut-off coupling to throw a portion of a shaft in or out of motion. Combined with a central moving disk is a friction disk sliding upon a feather, slotted guide plates being attached to the periphery of the friction disk, while levers are pivoted to lugs attached to an abutting disk, link rods being connected with the levers and a sliding collar connected with the link rods. SAWMILL CARRIAGE INDICATOR. Isaac Burlingame, Fremont, Washington. This is a device adapted to be secured to the set shaft of the sawmill carriage to clearly indicate the position of the knees of the carriage, and magnify any change in their position, so that the change will be readily discernible to the setter and to the sawyer. It consists of a cylinder to be secured to the set shaft and provided with parallel rows of indicating numbers upon its face, a block having pointers at each end being held to move longitudinally upon the face of the cylinder. TUBULAR WELL TOOL. - William Richards, Mayburg, Penn. This invention relates to devices for raising casing tubes or rods in oil or artesian wells, providing therefor a tool which is simple and durable in construction, readily applied to the tube or rod, and arranged for convenient attachment to the hoisting machinery for lifting the tubes or rods out of the well. The invention covers novel parts and details. and special combinations.

tudinally-extending screw mounted on the bed with its inner end engaging the head stock to operate it, the invention also embracing various other novel features. The clamp is designed to be quickly adjusted to hold glued nieces of wood firmly together while the glue is setting, preventing them from warping while the pressure is applied to them, also providing means for attaching legs to the bed of the clamp, and thus making a horse of it.

CRIMPING MACHINE. - Richard Whitaker, New Brunswick, N. J. A gripper is held to slide in a tubular body having an open end with a tapering inner wall, the gripper being provided with a series of parallel spring fingers having thickened tapering outer ends and transverse grooves adjacent to these ends, a revoluble screw being journaled in one end of the body and fitting a threaded bore in the inner end of the gripper. The device is designed for crimping or fastening metallic caps upon nozzles, and is especially adapted for fastening caps upon the nozzles of varnish cans, being rapidly operated therefor and doing the work well.

NAIL PULLER. - Melville Loftin, Hildreth, Ill. Pivoted on the sides of a handled claw hammer is an arm extending in opposite directions from its fulcrum, the arm being forked at one end and having a point formed on its other single end. The device constitutes a tool of simple and durable construction for conveniently pulling nails, extracting staples, etc., and useful in removing wire from fences and sealing strips from boxes, etc.

JOINT MOULD. - John C. Raymond, New Brunswick, N. J. This is a mould to facilitate the joining together of lead pipes, around which it may be quickly and nicely fitted to enable the molten metal to be cast around the joint, which will be quickly made and as nice as the "wiped " joint made by hand. The mould has been thoroughly tested by plumbers, and it is said a perfect joint can thus be made within three minutes, while the work requires no special skill, en abling every man to this extent to do his own plumbing It is said a large plant is soon to be established for the manufacture of this mould and its adjuncts.

#### Agricultural.

PLANTER AND CULTIVATOR. - Henry M. Horne and Joseph W. Asbell, Annie, Ga. This is a combination machine of strong and simple construction, designed to be very effective in work. All the parts constituting the machine are bolted together, and the arrangement of the plows and manner of attaching them are such that the parts are readily detachable or can be adjusted for deep or shallow work in a few moments' time,

PEANUT PLANTER.-Finton F. Ferguson, Murfreesborough, N. C. This is a combined ridger, pulverizer, seed planter and fertilizer distributer, which is simple in construction, inexpensive to build, and designed to drop the peas without danger of crushing them. While the machine is especially adapted for peanut planting, by placing the ordinary cotton seed box in place of the pea box the machine will be in condition for planting cotton, or it can be readily adapted for planting corn and potatoes.

POISON DISTRIBUTER. - Charles H. Pickering, Houston, Texas. This is a device designed for attachment to a saddle, to be operated at either side of the animal by the rider, to distribute poison on cotton and other plants, to destroy insects and worms. The device has a bellows, a poison receptacle, and a spout through which the poison is blown; it can be quickly and conveniently attached to a saddle, and the driving shaft may be turned in either direction to operate the gearing of the forcing mechanism

#### Miscellaneous.

HOISTING MACHINE.-John Cosgrove, Roanoke, Va. This invention relates more especially to hoisting machines used in the construction of buildings for elevating material to the workmen, providing therefor a machine that is simple, strong, inexpensive, and very practical. A mast is detachably connected to a main frame, so that it can be readily changed from one side of the frame to the other, to adapt the boom to work toward the scaffold on either side of the building, and the manner of bracing the frame is very effective when it is desired to lift very heavy material, additional weight being applied to the rear brace beam without applying any weight on the building proper.

INDICATOR LOCK. - Leonard T. Crabtree, Embarrass, Wis. This invention provides a new and improved recording door lock more especially adapted for use on railroad freight car doors and other doors, and arranged to automatically keep record of all opening and closing of the door, while the construction is designed to prevent the picking of the lock. The locking lever has an impression block over which passes a strip of paper, a key having a character marked at one end being adapted to press an inking ribcon on to the paper and press the latter on the impression block. The process of tracing off a sealed record, as now followed, will be avoided by means of this improvement, it being readily determined by the examining official by whom and between what stations the car door was last opened.

the shaft of the wheel. The seat is attached to the upper part of the frame, a steering rod extending to within convenient reach, and the velocipede is designed to facilitate rapid traveling over ice or hard snow tracks.

CURTAIN FIXTURE.-William Doulin. Wheeling, West Va. This invention provides an adjustable bracket having an outward projecting arm, with vertically projecting arms forming a curtain-rodreceiving slot, for supporting the roller in the desired position in relation to the sash and frame, and so that when the upper sash is raised or lowered the shade and curtain will be correspondingly moved. Means are also provided for bringing the edges of the shade and curtain beyond the sides of the window frame, so that the window will be as nicely shaded as when the common form of fixtures is used.

SLIDING BLIND ATTACHMENT. - William H. Boyle, Oswego, N. Y. This is a simple, inexpensive, and convenient device to keep the blind from rattling, and which will enable the blind to be held at any desired height. The frame or casing has the usual vertical grooves in which the blind runs, and in the edge of the blinds are recesses with shoulders engaging the hooked ends of spring arms secured to a sliding abutment, this abutment sliding in the back portion of the grooves, and moving vertically with the blind, the pressure of the spring arms causing the blind to be held tight enough so that it will not rattle.

**TYPEWRITER ATTACHMENT.** — George F. Loar, Gibson City, Ill. A simple mechanism for operating the machine to make the necessary line spaces is provided by this invention. The mechanism may be readily applied to any variety of typewriter and may be worked by the foot or knee of the operator The carriage is connected by a bell crank lever with a treadle, by pressing upon which the carriage is moved to the right hand end of the machine, by which also the line space lever is brought against a cam-like frame. whereby the feed cylinder is rotated in the usual way.

BOOK. - John E. Spears, New York City. Combined with a copying or other book, and a creased or jointed flexible strip attached to its cover to fold upward, is an index proper secured to the upper side of the strip at a point a short distance from the crease, whereby in folding the index the strip bends upward and folds inward directly under the cover, the index proper being also folded down upon and not within the portion of the strip that lies outside the crease, so that when fully closed within the book the lettered edge of the index is visible.

HORSESHOE. - Charles E. Howard Leighton, Iowa. A sharp toepiece or calk of novel shape and a special attachment of the same to the shoe is the distinctive feature of this invention, whereby a very light racing shoe is produced. A much lighter plate is used for the shoe than is practicable where the steel toepiece has to be welded or secured by screws on to the plate, and a shoe is obtained adapted to facilitate the horse's travel either on a hard, dry track or on wet or muddy and frozen track, one giving a firm footing and preventing slipping.

BRAKE SHOE. - Mark A. Penney, Perris, Cal. This invention provides a brake shoe for road wagons, having a face which may be readily renewed. The brake shoe body is formed of a single casting, having on its inner face at opposite edges inwardly-projecting flanges, a stop ledge, and an external attaching flange, the upper end of the recess formed by the flanges being open to receive and permit the removal of wood brake blocks, which form the frictional face of the brake.

VEHICLE HEATER.—Andrew E. Jones. Richmond, Ind. This is an improvement in heater at tachments which are suspended from the bottom of a vehicle, the foot board being provided with a heat escape register of two elongated chambers, with parallel apertured walls, there being a casing below the apertures with a glazed opening, an l a lamp hung within each casing. The light of the lamps also shines through the doors to illuminate the roadbed ahead of the team.

METALLIC SHINGLE. - Herman H. Bohen, Leavenworth, Kansas. A male lock is formed on one side of this shingle, with three flanges, and a female lock on the other side, with a hook-shaped interlocking flange adapted to be engaged by the flanges of the male lock of the next following flanges. The shingle is simple and durable in construction, can be easily applied by any one of ordinary skill, and forms a double lock to prevent rain driven by a storm from passing underneath, at the same time permitting free expansion and contraction.

GATE.-Hiram Barker, St. Joseph, Mo. This gate is so constructed that it will swing upward and backward upon a pivot in opening and upward and forward in closing, and it is provided with a movable weight, which, in conjunction with levers connected with the gate, will admit of its being opened or closed 11. Design for organ, All Saints, Compton, Leek. by a child. It is designed as a field or yard gate, and 12. Miscellaneous contents: The speed of elevators.

DRAWERS. – Emma Walker, Jersev City, N. J. This invention relates more particularly to men's drawers, of jean, flannel, or inelastic material, having a slit in the lower end of each leg, and provides neans of snugly closing the slitted portion upon the leg. An elastic band is secured to the drawers leg beyond the slit, with fastening devices engaging the leg at opposite sides of the slit. The attachment is very imple, no stitching of any kind being absolutely necessary, and the elastic or band is readily renewed when required.

WASHING MACHINE. - William H. Hornby Toronto, and Lucas M. Lent, Ridgetown, Canada. This invention relates to improvements in machines which have a concave rubber bed and a convex rubber rocking above the bed. The machine is simple, and its construction affords complete control of the rubber, to rock, elevate, depress, remove and replace it without disconnection of any attached parts. A convenient clothes receptacle or tray is also provided for receiving clothes passed through the wringer, the tray folding within the machine when not in service.

MOTOR FOR CHURNS.-Wilson Omer, Cainsville, Mo. The motive power of this device consists of a weight which by its descent actuates gearing, the weight descending along a spirally coiled wire rod forming its track around a vertical shaft, the rotation of the latter, through suitable gearing, rotating screwwisted dasher blades. The weight is elevated use of handles or a crank lever, and the height of the standards and driving shaft are designed to be such that the time of descent of the weight will be sufficient to effect a churning without further aid of the operator.

BEVERAGE. - William M. Myers, Hannibal, Mo. This is a non-intoxicating effervescent everage having medicinal qualities. It contains hops, starch, molasses, sarsaparilla, citrate of magnesia. turmeric, and other substances, compounded as described. The beverage has the appearance of ordinary beer, but is designed to be much more pleasant to the taste.

GAME APPARATUS.—Grant B. Nichols, Wapakoneta, Ohio. This invention provides a game to he styled "ringing the hells," there being arranged on a board or table a series of bells having peculiarly onstructed handles, and a cue being employed to which a ring is attached by a line: the cue is to be manipulated in such a way as to whip the ring over the handle of a bell, and lift the bell from the table, ringing it at the same time.

Note.-Copies of any of the above patents will be furnished by Munn & Co., for 25 cents each. Please send name of the patentee, title of invention and date of this paper.

# SCIENTIFIC AMERICAN BUILDING EDITION.

#### APRIL NUMBER.-(No. 78.)

#### TABLE OF CONTENTS

- 1. Elegant plate in colors of a cottage in the American style of architecture, erected at Rochelle Park. N.Y. Perspective view, floor plans, etc. G.W. Thompson, architect. Cost \$5,200 complete.
- Plate in colors of a residence at Bensonhurst, Long Island, N. Y. Perspective elevations and two floor plans, an excellent design.

2.

- A summer cottage on the Maine coast, near Portland. Floor plans and perspective elevation. Cost \$1,470 complete.
- 4. A handsome residence at Sea Side Park. Bridgeport. Conn., recently erected for Col. Mason. Cost about \$25,000 complete. Two perspective views and floor plans. F. H. Kimball, architect, New York.
- 5. A residence at Montclair, N. J., from plans prepared by Munn & Co., architects, New York. Two perspective views and floor plans. Cost \$8,500 complete.
- 6. A mountain side residence erected for W. A. C. Chase, at Montclair, N. J. An excellent design. Floor plans and two perspective views, also an interior view. Cost \$6,500 complete. Munn & Co., architects, New York,
- An Asbury Park, N. J., cottage. Cost \$3,000 complete. Floor plans and perspective view.
- 8. Sketch for a cemetery chapel of moderate cost. 9.
- View of the Richmond Hill Congregational church and parsonage.
- 10. Design for a family burial vault.

WOOD CLAMP. - Edward L. Still, New York City. Combined with a bed having tail and bead stocks, each provided with a vertical screw having a longitudinal slot and a nut, is a longi- adapted to engage the track by the work of treadles on a small space.

TRUNK. - Henry W. Rountree, Richmond, Va. This is an improvement upon a former patented invention of the same inventor, the trunk having at its ends tray-supporting strips inclined upward from front to rear and provided near their rear ends with rollers, the tray supported upon the strips being arranged to be moved when the cover is opened back partially, there being also a roller provided at the front lower corner of the tray. The tray is re-enforced by metal plates or bands to which the supports or brackets of the tray rollers are secured.

ICE VELOCIPEDE.—Isaac Dart, Swanzy, Mich. A frame is supported upon front and rear runners, and mounted in the frame between the runners is a wheel in the rim of which are spring-pressed spikes

means are provided whereby it may be adjusted to clear it from snow and ice in the winter.

POCKETBOOK SUPPORT. - John G. Gareis, Brooklyn, N. Y. This is a device for attaching the pocketbook to the hand of the owner, to prevent it from being snatched or misplaced, at the same time permitting the book to be readily opened and closed, A ring to be worn on the finger is connected by a swivel with the back of the pocketbook, the swivel permitting the book to be turned in any direction. The swivel is formed with a pin passing through a metallic plate on the inside of the back of the pocketbook, and the ring 25 cents. Forty large quarto pages, equal to about is made adjustable and split to fit on differently sized fingers

TROUSERS STRETCHER AND HANGER. -George E. Hamlin, New York City. A series of horizontal fork-like arms are pivoted in a body section, the members of the arms having more or less spring action, and having their outer extremities flared in opposite directions. The trousers are so suspended that their own weight while in suspension will effectually relieve them from wrinkles and bagginess at the knees and a number of pairs may be hung up and stretched in

The secret of a good memory .- Plastering composition.-A vertical double spindle shaping machine, illustrated .- Shadow an element of design. -Artificial building stone, illustrated. - Wet screens for ventilating ducts. -- Irrigation in Nevada .- The Andrews metal chair, illustrated .-A plumber's blast furnace, illustrated.-An improved woodworking machine, illustrated.-The Stearns hinge, illustrated.

The Scientific American Architects and Builders Edition is issued monthly. \$2.50 a year. Single copies, two hundred ordinary book pages; forming, practically, a large and splendid MAGAZINE OF ARCHITEC-TURE, richly adorned with elegant plates in colors and with fine engravings, illustrating the most interesting examples of Modern Architectural Construction and allied subjects.

The Fullness, Richness, Cheapness, and Convenience of this work have won for it the LARGEST CIRCULATION of any Architectural publication in the world. Sold by all newsdealers.

> MUNN & CO., PUBLISHERS. 361 Broadway, New York.

#### Business and Personal.

The charge for Insertion under this head is One Dollar a line for each insertion; about eight words to a line. Adver tisements must be received at publication office as early a Thursday morning to appear in the following week's issue

Wanted-50 second-hand screw-cutting lathes, 8 to 12" swing, either foot or steam power. Will pay cash. w P. Davis, Rochester, N. Y.

Acme engine, 1 to 5 H. P. See adv. next issue. "U.S." metal polish. Indianapolis. Samples free. Presses & Dies. Ferracute Mach. Co., Bridgeton, N. J 6Spindle Turret Drill Presses. A.D.Quint, Hartford, Ct

For foundrymen's metallic pattern letters and figure send to H. W. Knight & Son, Seneca Falls, N. Y.

> Universal and Plain Milling Machines. Pedrick & Ayer, Philadelphia, Pa.

Steam Hammers, Improved Hydraulic Jacks, and Tub Expanders. R. Dudgeon, 24 Columbia St., New York.

Screw machines, milling machines, and drill presses The Garvin Mach. Co., Laight and Canal Sts., New York

Centrifugal Pumps for paper and pulp mills. Irrigating and sand pumping plants. Irvin Van Wie, Syracuse, N. Y.

For Sale-Eleven hundred acres best coal land or Pacific coast. For samples, etc., address C. F. Pearson box 148, Portland, Oregon.

The best book for electricians and beginners in electricians tricity is "Experimental Science," by Geo. M. Hopkins By mail, \$4; Munn & Co., publishers, 361 Broadway, N. Y.

For the original Bogardus Universal Eccentric Mill, Foot and Power Presses, Drills, Shears, etc., address J. S. & G. F. Simpson, 26 to 36 Rodney St., Brooklyn, N. Y.

Manufacturer with 50 to 300 laborers can get big bonus for establishing plant at Logansport, Indiana. Rail-roads, 10: population, 15,000. Address Editor Journal Logansport. Ind.

Competent persons who desire agencies for a new popular book, of ready sale, with handsome profit, may apply to Munn & Co., Scientific American office, 36 Broadway, New York.

Wanted-Position by a first classmechanicalengineer with thorough technical and practical education. Excellent draughtsman and machinist. Address A. B. care Scientific American.

Wanted-Two draughtsmen for pen and ink rendering from photos, and natural objects on bristol. Must be o do free hand lettering accurately and rapidly. able 1 Send stamp for sample page, showing class of work re quired, to," M.," Thomson-Houston Electric Co., Lynn Mass.

Engineer Wanted-A cotton mill in the South, running on the ten hour system, is looking for an engineer. to commence work about May 1. Engines are double tandem, compound condensing, 20" x 36" x 48". Wages \$3.00 per day. Engineer must do his own repairs, and must be of temperate habits. Address "Engineer," care of Scientific American.

Send for new and complete catalogue of Scientific and other Books for sale by Munn & Co., 361 Broadway New York. Free on application.



HINTS TO CORRESPONDENTS.

Names and Address must accompany all letters or no attention will be paid thereto. This is for our

- Names and Address must accompany all letters, or no attention will be paid thereto. This is for our information and not for publication.
   References to former articles or answers should give date of paper and page or number of question.
   Inquiries not answered in reasonable time should be repeated; correspondents will bear in mind that some answers require not a little research, and, though we endeavor to reply to all either by letter or in this department, each must take his turn.
   Special Written Information on matters of personal rather than general interest cannot be expected without remuneration.
   Scientific American Supplements referred to may be had at the office. Price 10 cents each.
   Books referred to promptly supplied on receipt of price.

Minerals cent for examination should be distinctly marked or labeled.

INDEX OF NOTES AND QUERIES.

No

· · · · · ·	
Batteries, amperage of	4222
Boiler explosions	
Copper oxide, to prepare	4221
Dynamo 4239,	4243
Etching glass	4244
Galvanometers 4222,	4231
Profession, choice of 4223,	4242
Screw, propeller, pitch of	4230
Screw, propeller, pitch of	4226
Water telescope	4224
-	

(4221) A. H. asks: 1. Could I use a cup made out of tin plate for the Lalande-Chaperon battery described in SUPPLEMENT, No. 792, and in "Experimental Science," instead of cast iron? A. A cup of tin plate would not be very serviceable. Use cast iron or glass in preference. 2. What is the black oxide converted to by the action of the battery? Is it to pure copper ? A. Pure copper. 3. Have a lot of copper scrap; how can I convert into black oxide? A. Heat to strong red heat in air and pound or shake off oxide as fast as it forms

(small size), and also of the gravity battery ? A. The voltage of the Grove battery is about, 1'9 or 2. As the resistance of the Grove cell is about one-half an ohm, the battery will yield a current of nearly 4 amperes The resistance of the gravity battery averages about 3 ohms, and its electromotive force being about 1 volt, it would yield a current of 1/8 of an ampere. 4. In the construction of a storage battery, how large square should each of a pair of lead plates be in order to ob tain one ampere hour? A. Plates 51/2 by 12 have a voltaic capacity of 14 ampere hours per pair. 5. What size of iron wire and what length of same can be heated to redess by one ampere? Thus affording an approximate method of measurement. A. As wire of the same nominal size from different manufactories varies considerably, your proposed test would be of no value. 6. How many ampere hours and what would be the voltage of a storage battery of six cells connected in series each cells containing two lead plates 6 by 8 inches ? A. The electromotive force would be about 12 volts. Its voltaid capcity would be 14 ampere hours per pair of plates.

(4223) G. E. T. writes: Outside of the question as to adaptability, what are a few of the occupations that are most promising to the rising generation of young men, businesses that are new, at least comparatively so, and, at the same time, sure, both as regards the financial and the physical and moral phases of the question ? Could you direct me how to get a beginning in any such, and work up ? Am a young narried man, 25, a stenographer, graduate 1885 of high school in Ohio, with physics and chemistry favorite studies. Might it be possible for me to materially modify the confining, sedentary nature of my presen work by combination with something requiring a good proportion of manual exertion? If this were possible, it seems to me it would considerably reduce the other wise frequent tendency to nervous irritability. I am always an enthusiastic reader of SCIENTIFIC AMERI-CAN. Believing that your knowledge of some such embryo enterprises, to whom it might not be unprofitable for me to make application, and perhaps right here in my own city, is much more extensive than mine could possibly be. I take this liberty to intrude upon your valuable time. A. Among the thousand and one ways of livelihood in this age of progress and invention, we feel our incapacity to enumerate in detail the business ways to success for the energetic and persevering young man Adaptability must not be left out of the question; if you do, you are sure to fail. Find what you would most like to do, and what you would feel contented with under any conditions, and do it with all your might. Do not forget that there is always room at the head of the class. There is no royal road to financial uccess in these times, although the lucky strings may still hang out. The new ways are devious and misty. Better follow the trodden paths of well known business ways than fall into the quagmire of adventure. Finally we advise the development of present employment to its best income, and take up a systematic study of any profession or business best suited to your taste and devote all your spare time in becoming familiar with all its aspects, when in the near future you may be able to make the change smoothly and without strain upon the necessities due to your social condition.

(4224) W. A.-A water glass such as you require is made by inserting a plain piece of glass in the lower end of a tube, and making the joint watertight, so that the tube can be forced down into the water, leaving the upper surface of the glass dry. The size of the glass is immaterial. The object of this arrangement is to secure a smooth plane surface and to prevent reflection from the surface of the water

(4225) A. W. writes: 1. Referring to the simple motor described in SUPPLEMENT, No. 641, will a soft cast iron core for the armature do as well as the soft iron wire core ? A. Cast iron does not answer well as an armature core. The core must be laminated to secure good results. 2. Will a soft cast iron field magnet do as well as the Russia iron magnet ? A. A cast iron field magnet will answer very well. 3. Can the motor be run as a dynamo without altering? If not, what changes must be made? I have a small steam engine that I made, and has been pronounced to be a very good engine, by an expert machinist (cylinder 11/2 inch by 3 inches), and I am very anxious to run the motor or dynamo with it. Will you please tell me whether it will work or not (that is the motor)? How many revolutions ought the dynamo to make ? A. Yes, but the electromotive force would be quite low. If you desire a higher electromotive force, wind the machine with finer wire. Your engine will undoubtedly run the motor when used as a dynamo, but we advise you to construct a better machine after the directions given for making the Edison dynamo in SUPPLEMENT, No. 844.

(4226) H. P. H. asks: 1. Why is insu lated iron wire not used on field magnets? A. Because of the disadvantages due to its resistance. 2. Can an induction coil be made to give 50 to 100 volts and 2 to 10 amperes from a battery current of 10 amperes volts; 15 volts 5 amperes ? A. No. 3. Would reversing the current in an induction coll without breaking the circuit be an improvement on the vibrator ? A. An in duction coil worked with an alternating current will give equal impulses in opposite directions, and has advantages over an induction coil worked by direct cur rent interrupted by a vibrator. 4. Will a storage battery made of tin plates coated with red lead be practicable? A. We think the tin plate would be rapidly corroded. 5. What would be the effect of joining the terminals of a half inch spark induction coil to the primary of another half spark induction coil? If I con nect the two secondary currents, what kind of current will it produce in the primary? A. You would secure a tertiary current in the secondary wire of your induction coil, but it would be far less than you could secure by using a primary coil having sufficient number of turns to utilize the secondary current of the first coil. Your proposed induction coil we think is impracticable. (4227) W. A. S. asks: What current is used on the ordinary incandescent circuit, also what voltage ? A. The current used in an ordinary Edison lamp is a half ampere. The total current on the circuit would depend on the number of lamps. The E. M. F. is 110 volts. 2. Could a person standing on an insulat-

ing stool handle bare electric light wires on an arc circuit without danger? A. There is always danger in handling arc light wires under any circumstances. 3. Is a compound or shunt-wound dynamo best for arc lighting purposes ? A. We believe series-wound dynamos are commonly used for arc lighting.

(4228) H. J. F. asks: 1. Will you please give me a receipt for making a dry battery for hydrogen and oxygen, and what kind of vessels to use? A. If you refer to a battery for decomposing water, we would say that any battery will do it, provided you use a sufficient number of cells. You will find a dry battery described in SUPPLEMENT, No. 794. 2. If I make simple electric motor twice the, size, can II, run a cance 16 feet

long, and how many miles an hour, and what part of a horse power would its strength be? A. A properly proportioned electric motor twice the size of the simple motor will run a boat of the size given. You can proba bly attain a speed of four miles per hour.

(4229) W. W. writes: Having seen in several articles (in some of our leading periodicals) on steam boiler explosions the frequent mention made of the proverbial saw mill engineer and his consequential explosions, and I being one of these unlucky waifs, would like to inquire how does he come to be a notorious outlaw? Is it through gross negligence on his part as a class, or is his boiler taxed harder than it should be, that is, why more saw mill boilers explode than any other class? A. As the explosions of saw mill boilers largely exceed in number those of the boilers of any other kind, and are from one-quarter to one-third of all the recorded explosions, there must be something in the management of saw mill machinery that perhaps engineers do not control. The overloading of boiler work and pressure beyond the safe condition of old boilers, by the instructions of parsimonious owners to inexperienced engineers, is probably at the bottom of the trouble. If a good engineer protests, the owner will find somebody to run his boiler, and the fraternity bears the ridicule

(4230) E. J. K. asks: 1. Would two of the motors described in SUPPLEMENT. No. 641. run a row boat 12 or 14 feet long fitted with twin screws ? A. Yes. 2. What is meant by the pitch of a propeller? A. It is the distance the screw would travel forward in one revolution if working in a rigid nut, or in other words, if one of the blades of the screw were widened so as to form one turn of a screw thread, the distance between the ends of the blade measured parallel to the shaft would be the pitch. 3. What pitch and diameter of propellers would be most suitable? A. The screw for such a motor should have a pitch of 8 inches and a diameter of 6 inches. 4. At what speed do you think they would drive it? A. Your boat would probably travel at the rate of about 3 or 4 miles an hour. 5. Can I increase the power of the motors by using more than 8 cells of battery to each motor? A. You would gain little by the use of more battery

(4231) J. F. B. asks: 1. What is the resistance of an Edison 16 candle power lamp, and how much (length) No. 22 German silver wire will it take to equal it? A. About 115 ohms. It will require about 530 feet of No. 22 German silver wire to equal it in resistance. 2. In making a detector galvanometer for use or the Edison system, how much and what, sort of wire should be used for the coil, wire to be wound on wooden ring with compass in center? A. Use enough No. 28 wire to secure its required sensitiveness and make the resistance of your galvanometer circuit equal to the resistance of an Edison lamp by the means of a rheostat. 3. What is the best way to remove oil from belts that are completely saturated with it? A. You can dissolve out the oil by using benzine or bisulphide of carbon. Both are highly inflammable.

(4232) M. S. S. asks: 1. What proportion of bichromate of sodium and water is used in the Fuller cell? A. Make a saturated solution of bichromate of sodium in water; to this slowly add one-fifth its weight of common sulphuric acid. 2. Does the zinc have to be of the shape shown in "Experimental Science," or could it be square ? A. The conical form is generally preferred, but almost any shape will answer. 3. Of what material should the rod be which connects the zinc with the wire? A. Brass or copper. It should be well protected by means of gutta percha cemeut.

(4233) C. W. writes: 1. A says a one pint Bunsen will not run 10 hours on a motor. (Per answer Scientific American March 12, E. W.) B save it will. Which is right? A. It depends upon how the battery is used. On a short circuit it would probably run down in less than ten hours, but used on a circuit of proper resistance it will run 4 or 5 days. or a week. with one renewal of the electropoin fluid. 2. Will a 1-16 se power motor run a coffee mill, common size? A. We think not. Considerable power is required for running even a small coffee mill. Probably a one-eighth horse power motor would not be too large.

(4234) H. P. A. asks: 1. Could the field magnet for the motor described in SUPPLEMENT, No. 641, be made of one piece of wrought iron, ends welded together? A. Yes. 2. Is there any dry battery that can be carried in the pocket powerful enough to light a one-half candle power light? A. Probably a Burnley or Gassner dry battery could be made small enough for this purpose. It would require 2 or 3 cells. 3. Could a tube of glass be used instead of one of hard rubber to go through the washers used in the dynamo described in SUPPLEMENT, No. 600 ? A. Glass could be used, but it is liable to be broken and might make trouble.

depends upon required speed, form of boat and kind of wheel. The whole matter is discussed and tabulated in Haswell's Engineer's Pocket Book, pages 660, 661, 662. \$4 mailed.

(4237) W. F. W. writes: Your explanation of the "juggler automaton," in a recent number of the SCIENTIFIC AMERICAN, leads me to ask for an explanation of the famous chess and checker automaton at the Eden Musee of New York. A. The chess playing automaton to which you refer is supposed to contain an expert player. It is believed that the mechanism shown to those who witness the game has nothing whatever to do with the playing.

(4238) E. P. V. R. asks : What is it that the photographers use to spot positive pictures? I mean the spots caused by dust on the paper. A. Most photographers touch up with India ink or sepia,

(4239) J. S. asks: 1. How can I make a mall quantity, say a quart, of concentrated solution of sulphate of zinc, such as described for Trouve's blotting paper battery? (Niaudet, pg. 112.) A. You can procure the crystals of sulphate of zinc at any drug store. Dissolve as much as possible in warm water, allowing the solution to cool. Some of the zinc sulphate will crystallize out; the remaining solution is a saturated solution, which is what you require for a battery. 2. What is the difference between a polarized bell and an ordinary call bell? A. In a polarized bell, the armature which actuates the bell hammer is magnetized so that it will be acted upon by an alternating current. 3. "Experimental Science," page 421, states that it has been found uneconomical to use lamps of a lower voltage than 60; how can the eight-light dynamo in SUPPLE-MENT, No. 600, be made suitable for that voltage ? A. You can increase the voltage of the eight-light dynamo by increasing its speed. 4. Will tin plate (tinned sheet iron) do for washers in drum armatures? A. They will answer very well. They should be separated by paper as in the case of iron disks. 5. When resistance is introduced in a primary or secondary battery circuit. is the consumption of chemicals in battery retarded, or is the same quantity of current generated and partly wasted in resistance, and will a dynamo require less power to run it while the extra resistance remains in circuit? A. The consumption of chemicals in the battery is retarded by the resistance, and the output of the dynamo is reduced by the resistance, so that it requires ess power to drive it.

(4240) G. L. G. writes: 1. I am making an induction coil as described in "Experimental Science." What size single-covered wire should I use for econdary coil ? A. No. 36. 2. What difference would it make if I should use a soft iron rod instead of wires? A. A soft iron rod will not magnetize or demagnetize as rapidly as a bundle of wires: besides, eddy currents will form in the rod, which would interfere with the working coil. 3. In making the condenser would it do to put the foil on the paper while the paper is wet with shellac, as the foil condenser is easy to handle? A. Yes.

(4241) Steady Reader asks: 1. If I make he simple motor, described in Hopkins, twice the size linear measurement, how much more power would I obtain? At what speed per hour would it drive a 12 foot boat, and how many volts and amperes would be required to run it properly ? What diameter should the propeller be, and what should be the speed of the motor? A. About four times. You would probably not attain more than four miles per hour. The screw for the motor of the size described should be about 10 inches in diameter. The motor should make a speed of about 1800, and the screw 300 to 400 revolutions per minute. 2. Why is a bundle of iron wire preferable to solid rod in magnets, etc. ? Give scientific reason. A. A magnet core of wires or of laminated iron is preferred to solid iron on account of the rapidity with which it can be magnetized and demagnetized, also on account of the absence of eddy currents in the cores. 3. Of what use is a telescope on galvanometers ? A. A telescope serves to magnify the movement of the galvanometer needle and scale, and allows a more accurate eading

(4242) C. S. H. says: Being about to take up some profession, and having no particular bent toward either mechanical or civil engineering. I write to you to ask you if you would kindly answer the folowing questions through your valuable columns, viz.: Which of the above professions is the most lucrative? In which is there the more opening? In both these questions I mean as a general thing, which is the best place to learn them? What college or shop? A. Both professions as stated are lucrative to those that succeed. Success is the reward of mastership in the business as well as the knowledge necessary to either profession. A college course is a necessity nnless you have natural talent and push to master the details. If you have no practical experience, the shop is the place to begin, for the experience necessary to the profession of a mechanical engineer. A position with a surveying party as rod or chain man has been the starting point with

(4222) C. A. B. asks: 1. If the needle of an ordinary galvanometer is deflected say 30° by two different cells of battery, does it denote that they have the same voltage or amperage? A. It depends upon the character of your galvanometer. If its resistance is very high, it is practically a voltmeter, and shows , that the voltage of the two batteries is the same: but if its resistance is very low it acts as an ammeter and indicate that the amperage of the two cells is practically the same. 2. If one cell deflects say 20° and the other 30°, what is the rule for estimating their comparative volt age or amperage? Is it as the square of these numbers? A. This depends so much upon the character and proportions of the galvanometer that it does not admit of a very direct reply. If your galvanometer acts as a tangent galvanometer, the current will be proportional to the tangents of the angle of deflection. 3. What is the voltage and amperage of the ordinary Grove battery

(4235) E. L. asks: 1. How many batteries 5 by 9 inches charged with diluted sulphuric acid will it take to furnish power for a two horse power mo tor? A. Plain sulphuric acid batteries are not adapted for running motors because they polarize readily and the power ceases. The best battery for power is probably the Bunsen cell. It will require 12 or 14 large cells per horse power. 2. Which is the best to charge a bat--copper sulphate or sulphuric acid? A. You will find the electric power from primary batteries very troublesome and expensive.

(4236) T. B. says: Please inform me how to ascertain the necessary horse power to run a boat of given dimensions? A. The power to run a boat Often the design is applied with diamond ink, a mix-

(4243) P. C. S. asks: 1. In the 8 light dynamo, what material is the base between the base proper and bottom of field made of ? A. Wood, 2. How are the fields held to bottom and apart? A. By bolts extending through the base board and through the wooden piece at the bottom of the field magnet. 3. What is the base proper (having binding posts) made of? A. Wood. 4. Would it make any difference if armature shaft was made 3/4 inch with 5/4 trunnions? A. No. 5. Can the armature shaft-bearing yokes be made of brass instead of bronze ? A. Yes. 6. Is the cross piece at top holding wire made of wood and just screwed to field magnets? A. It may be of wood; vulcanized fiber, however, is preferable. 7. Can you inform me of a book on gearing from which a person could learn to draught teeth ? A. MacCord, Mechanical Drawing, price, paper \$2.50, cloth \$3.50.

(4244) J. R. asks how the ink is made and how it is used to protect the surface of glass from the white acid when used in etching floral and other designs such as are seen on table ware, etc. ? Is there any book published on the subject? A. Beeswax is very generally used to protect glass in acid etching.

251

ture of hydrofluoric acid and barium sulphate, no protector being used or needed. The "Scientific Ameri-can Cyclopedia of Receipts, Notes and Queries," price \$5, contains several receipts on the subject of your inquiry.

(4245) G. S. W. writes : In vol. x, No. 252, SCIENTIFIC AMERICAN SUPPLEMENT, "How to Make a Telescope," by Hopkins, it says the focusing tube, G. of brassis 11/2 inch internal diameter. Then, speaking of the astronomical eyepiece, the eye aperture should be 11/4 inch diameter, and the diaphragm about the same. As the diaphragm would be same diameter as the brass tube G, of what use is it ? Is it not an error ? Also what are the diameters of the lenses for the astronomical eye piece described, and what would be the combination for one of higher and one of lower power? A. In the article referred to, for "eye aperture  $1\frac{1}{4}$  inches" read eye aperture  $\frac{1}{4}$  inch. The rule for the combination of lenses for astronomical eye pieces is given in the article referred to. The focal lengths of the eye and field lenses should be as 1 to 3.

#### TO INVENTORS.

An experience of forty years, and the preparation of more than one hundred thousand applications for pa-tents at home and abroad, enable us to understand the laws and practice on both continents, and to possess un-equaled facilities for procuring patents everywhere. A synopsis of the patent laws of the United States and all foreign countries may be had on application, and persons contemplating the securing of patents, either at home or abroad, are invited to write to this office for prices, which are low, in accordance with the times and our ex-tensive facilities for conducting the business. Address MUNN & CO., office SCIENTIFIC AMERICAN, 361 Broadway, New York.

### INDEX OF INVENTIONS

For which Letters Patent of the United States were Granted

#### April 5, 1892,

AND EACH BEARING THAT DATE.

See note at end of list about copies of these patents.]

	Fare rep
Acid, apparatus for condensing nitric, O. Gutt-	Fare reg
mann	Fare reg Feeding Smit
Air Drake coupling, W. A. & B. S. H. Harris 472,19	Fence h
Air brake Coupling, w. A. & B. S. H. Harris	Fence, b Fence m
Album, stereoscopic, J. H. McGrew 472,196	Fence w
Animal trap, J. C. Gould	A.H
Annunciator, W. C. Dillman. 472.439, 472.440	Fences, Files or
Arithmetic, means for instruction in, P. Kalisch. 472,057	Fireman
Armature for electro-magnets, adjustable, E.	Flax pul Fog sign
HOIMann	Folding
Auger, post hole. H. M. Cryer. 472.33	Footres
Axles, manufacture of, W. J. Parmelee 472,389	Friction
Baby jumper, J. Higham	Fruit ja
Armature for electro-maxuets, adjustable, E.       472.49         Hofmann	Fruit ja Fur dag et al.
Barrel bushings cleaner for, E. T. Mueller 472,065	Furnace
Battery. See Electric battery.	furn
Bearing how adjuster automatic H L Honkins 472 122	Furnace Furnace
Bed, folding, W. P. Tracy 472,32	Furnace
Bean picker and sorter, E. Knapp	May
Itjen	B Furnitu Gauge.
Bellows, blacksmith's and hand, S. H. Brand 472,18	Galvano
Belt, C. Scherer 472,40	Game ap
Berth, automatic leveling ship's, D. Parks 472,070	Game a Smit
Beer or other liquids, device for dispensing, M.       72,35         Bell trip, alarm, J. A. Chamberlain       472,03         Bellows, blacksmith's and hand, S. H. Brand.       472,16         Belt, C. Scherer.       472,46         Berth, automatic leveling ship's, D. Parks.       472,46         Bicycle, M. D. Smalley.       472,46         Bicycle, M. D. Smalley.       472,46         Bicycle, M. B. Smoks.       472,48         Bicycle, unbrella holder for, F. J. Werneth.       472,38         Bit. See Bridle bit. Curb bit.       472,47         Biotter and ruler, combined, D. C. H. Ross.       472,07	Gas and
Bicycles, umbrella holder for, F. J. Werneth 472,285	cess
Bit. See Bridle bit. Curb bit.	ance boni
Biotter and ruler, combined, D. C. H. Ross 472,073 Board. See Dash board. Boat. See Toy boat.	Gas. an
Boat. See Toy boat.	Gas, ap Rew
Boat lowering apparatus, J. H. Throop	Gas bur Gas bur
Book holder, H. H. Baker, Jr. 472.247	Gas bur
Book, indexed, E. T. Douglass 472,441	Gas man
Boat lowering apparatus, J. H. Throop	Gate. S Gate, J.
Book or sheet music holder and leaf-turner, J. A.       Jamison       472,122         Book or the like, note, W. Penman.       472,071         Boot or the like, note, W. Penman.       472,071         Boot or shoe stay, W. A. Neely.       472,191         Bottle stopper, Foster & Crowley.       472,472         Bottle washing machine, L. A. Koplin.       472,462         Bottle wrapper, H. J. Mark.       472,462, 472,462         Bottling aerated liquids, machine for, Johnston       472,365	Generat
Boot or shoe stay, W. A. Neely 472,19	Glass, d
Bottle stopper, Foster & Crowley 472,04	Glass, de Glove fa
Bottle wasning machine, L. A. Kopini	B Glove for Gold less
Bottling aerated liquids, machine for, Johnston	Gold lea Hog
Bottling aerated liquids, machine for, Johnston & Hallett	2 Governo
Box. See Letter box. Match box. Packing box.	Governo Grain bi
	4 Grain of
Box, H. Gass	Gramop L. W
Bracket. See Venicle Drake. Bracket. See Wire shalf bracket	Grata I
Brick kiln, W. Sercombe	Grate, J Grate, fi Grate, fi Grubbin
Brick machines, loading barrow for, E. New 472,13	Grate, f
Bridge gate C Dietz 472,334	Grubbin
Bridge piers, method of and means for building	6 Guard. Gun, Ac
and anchoring, F. E. Sickels 472,27	Gun, ma
Bridle bit, H. S. Squier	Gun, rec
Brush holder. J. B. Coffman	6 Gypsum 6 tion
Brushes, bridle for paint, C. Boeckh, Jr 472,42	Hair wa
Bucket cover, sap, J. L. Shigley 472,18	) Hame, I
Buggy top. Watkins & Bayless. 472.154	Hamme Handle.
Buildings, fire shield for, A. A. Hagen 472,473	Hanger.
Bundle carrier and shocker, R. Woods	5 Elec
Brace.       See Shoulder brace.         Brake.       See Vehicle brake.         Brack to, See Vehicle brake.       Wite shelf bracket.         Brick kiln, W. Sercombe.       472.40         Brick kiln, W. Sercombe.       472.33         Brick machines, loading barrow for, E. New.       472.33         Bridge gate, C. Dietz.       472.33         Bridge gate, C. Dietz.       472.33         Bridge gate, C. Dietz.       472.40         Broom head, J. O. King       472.41         Broom head, J. O. King       472.43         Brushes, bridle for paint, C. Boeckh, Jr.       472.43         Bucket cover, sap. J. L. Shijeley.       472.18         Burger top, Watking & Bayless.       472.45         Bunger top, Watking & Bayless.       472.15         Bundle carrier and shocker, R. Woods.       472.15         Burglar alarm and door fastener, combined, C. K.       472.34         Burnell.       Borner, Hydrocarbon burner.         Varnor burner.       472.40	Harrow.
Donnell	Harrow Harvest
Button, R. Liebmann	5 Hay pre Hay sta
camer	Heater.
Can heading machine, B. Adriance	Heating
Car coupling, A. J. Allen	Heel bu Heel pla
Can heading machine, B. Adriance	B Heel pla

	-
Clock case, E. Davies	Lam t Lam
Cloth guiding machine, J. E. Windle	Lam Lam
Clover hulling machine, J. N. Kailor	Lato Lato Leat
Clock case, E. Davies.     472,162       Clock coperating device, Burtonj& Gould.     472,028       Cloth cutting machine, P. Howe.     472,102       Cloth guiding machine, J. E. Windle.     472,203       Cloth large, M. G. Windle.     472,203       Cloth aurig, machine, J. E. Windle.     472,203       Cloth aurig, machine, J. E. Windle.     472,203       Cloth aurig, machine, J. N. Kailor.     472,173       Clover hulling machine, J. N. Kailor.     472,203       Cock, plug, M. G. Wilder.     472,093       Colter atachment, plow, W. J. Stowe.     472,093       Colter, plow, A. A. Yackee.     472,186       Compasses, electric recording device for, C. L.     Jagere.       Jagere.     472,196	Leat Leg, Lett
Jaeger	Lett Leve Ligh
Jaeger	Ligh Loci Loci
coupling	Loo Lub Lub
Gracker cabinet, F. C. Acker	Mag Mat Meta
Curbining and grinding min, G. S. Khapp. 412.501 Cuff holder, N. B. Eccleston. 472.343 Cultivator, E. H. Jenkins. 472.361 Cultivator, A. E. Wilder. 472.416 Curb bit, L. J. Jimenez. 472.472 Curling tongs, E. Fontaine. 472.476 Cut-out, safety, M. Thum. 472.084 Cher. See Pipe cutter. Demore sutomatic Bradhury & Griswold. 472.102	Met Met Met
Cut-out, safety, M. Thum. 472,084 Cher. See Pipe cutter. Damper, automatic, Bradbury & Griswold	Met Milk Mill
Dash board, Gooding & Crossan. 472,450 Decorative films, packing, W. H. Coe. 472,552 Dehorner, W. H. Newton. 472,139 Die press, Colomy & Albee. 472,337	Min Min Min
Disinterating, mixing, and other purposes, appa-	Mini Mix Mou
Drawing frames, etc., automatic stop mechanism	Mole Mot Mus Mus
for, J. W. Gaunt	New A Nut
Drving apparatus, B. White 472.323	Nut Nut Nut
Dust par, J. Lees, Jr.       472,371         Dye, azo, H. Kuzel (r).       11,231         Dye, manufacture of blue, A. Weinberg.       472,891         Dyetnb, C. L. Auger.       472,321         Dyes, manufacture of yellow, M. Hoffmann.       472,121         Dyeing, Michaelis & Henning.       472,267	Nut, Orai Ores
Dynamometer, rotary transmitting, F. Van	Ores
Winkle 472,466 Faves trough hanger, G. W. Heartley 472,294 Eccentric coupling and tool and work holder, A. Johnson 472,128	Orga Orga Ove
Educational appliance, W. H. Wind	Paci J Pan
Electric motors, switch box for, P. Wright 472,283 Electric wire hanger, H. H. Luscomb	Pap Pen Pen
Bccentric coupling and tool and work holder, A.       Johnson	Pen Pho Pian Pian
Electricia meter, J. F. Kelly	Pick
en fabric. Facial hygienic steaming apparatus, M. Meyberg. 472,134	Pillo Pipe Pipe
en fabric. Facial bygienic steaming apparatus, M. Meyberg. 472,134 Facing compound, C. F. Lawton	Pipe
Feeding grain to live stock, receptacle for, C. A.         Smith.       472,316         Fence, barbed wire, J. W. Griswold.       472,496         Fence machine, hand, M. Hays.       472,167	Plan Plas Ploy Ploy
rence wires, device for spooling and stretching,	Plov Plov Plov Plov
A. Hankel.       472,047         Fences, barb for wire, H. Gearty.       472,044         Files or other tools, handle for, J. W. Payler.       472,044         Fireman's respirator, T. O. Helbing.       472,048         Flax puller, J. M. Smith.       472,235         Fog signal, W. R. Close.       472,235         Folding machine, L. C. Crowell.       472,235         Friction coupling, H. P. Christie.       472,423         Friction coupling, H. P. Christie.       472,432         Fruit jar, D. Rylands.       472,401         Furnace. See Hot air furnace. Metallurgical       472,025	Poc Poc
Fog signal, W. R. Close	Poo
Friction coupling. H. P. Christie	Pota Pow
et al	Pow Pres
furnace. Furnace F. F. Thedens	Pres Pres Prin
Furniture attachment (1 Heilen (79.900	Prin Prin Proj
Gauge. See Track gauge. Galvanometer, Bergmann & Scott	Pro Pro Pro
Smith	Prul Pull Pull Pull
bonic acid, C. R. C. Tichborne <i>et al.</i> 472,085 Gas, apparatus for the manufacture of, H. C. Rew 472,077	Pun Pun Pun
Gas burner, B. McGregor 472,385	Puz Rail
Gas manufacturing apparatus, C. W. Isbell 472,191 Gate. See Bridge gate. Gate, J. C. Shannon	Rail Rail Rail
Generator. See Steam generator. Glass, decorating, J. H. Scharling	Rail Rail
Glove for baseball catchers, T. A. Kennedy	Rail Rail Rail
Governor, steam engine, R. G. Manifold. 412,2378 Grain binder, G. Schubert. 472,143 Crain courserva M. M. Heatings. 472,143	Rail Rail
Gramophones, coin-controlled apparatus for, E. L. Wilson	Rate Rate
Grate, fire, M. N. Forney	Rec Ree Reg
Guard. See Door guard. Snow guard. 472,244 Gun, Acland & Holmstrom. 472,244 Gun, magazine breech-loading, A. A. Clive. 472,251	Reg
Gun, recoil-operated magazine, R. Mallen	Rhe Roc Rou
Hame, F.X. Perry	Rou Rub I Rub
Hanger. See Coat hanger. Eavestrough hanger. Electric wire hanger. Pipe hanger. 479 190	Rule Sad Sad
Harrow, spring tooth, F. Van Patten	Sast Sast Sast
Gas burner for neating purposes, F.H. Neison	Sast Sast Saw
Heating and ventilating apparatus, C. D. Howard 472,054 Heel burnishing machine, F. Molloy	Good

	231
p lighter and extinguisher, automatic elec-	Stereotype plate and base, J. R. Cummings 472,474 Stopper. See Bottle stopper.
p lighter and extinguisher, automatic elec- ric, J. H. Caughy	2098       Stove, gas, J. L. Sharp
prick raiser, H. H. Hipwell.       477         b.J. K. Clark.       477         b.J. K. Clark.       477         ther solid oor, J. M. Orr.       477         ther solid on a structure of the solid o	430 R. Moore
ther splicing device, N. B. Holdsworth	4052       Strainer, rotary, C. Wandel.       472,085         2,443       Street sweeper J. Damm       472,437         1282       Street sweeper M. S. Kiellstrom       472,437
er box, combined collection and delivery, W. Bussard	Supporter. See Railway rail supporter. 2,105 Surgical chair, C. N. Leonard. 472,372 2345 Surgical needle and holder. F. Eisaner. 472,372
nting, system of arc, H. A. Foster	3.33       Stoves or heaters, oil burner attachment for, G.       472,285         4.30       R. Moore
m Jacquard connection, J. Vacher	513 Switch and signal mechanism, interlocking, G. 412 H. Pfeil
azine camera, A. L'Eplattenier	2,006         Pfeil.         472,496           2,442         Switch and switch box, S. Bergmann.         472,027           2,022         Table.         500           2,022         Table.         472,027
k. See Nut lock. m Jacquard connection, J. Vacher	2022       Table. See Fool table.       172,322         5402       Tag end jaw, H. S. Pfeil.       472,332         2007       Tag end jaw, H. S. Pfeil.       472,332         2007       Telegraphs, unison apparatus for printing, H.       472,332         2017       Telegraphs, unison apparatus for printing, H.       472,332
er. See Electrical meter. 472 tester, R. Messenger. 473 . See Crushing and grinding mill. 1ng cage attachment, J. W. Canty. 472,363, 473 Ing machine, Keil & Westerdahl. 472,363, 473 Ing pick and drill, electric, J. Fish. 473 Ing machine, W. B. Wheeler. 473 Iding machine, W. B. Wheeler. 473 Iding machine, W. B. Wheeler. 473 to trap, H. Durston. 474 e trap, H. Durston. 475 or. See Water motor. Wave power motor. 1ce al furmer, E. G. Gillesple. 475 Ical instrument, Guerre & Martin. 475 Sapers, automatic apparatus for the sale of, 475	2422 Van Hoevenbergh
ing machine, Keil & Westerdahl472,363, 472 ing machine, C. O. Palmer	2,383       Telephones, toll collecting apparatus for, Kato & T2,85         2,503       Telephones, coll collecting apparatus for, Kato & T2,85         2,503       The perature regulator, L. F. Easton
Iding machine, O'Connor & McNamara 472 e trap, H. Durston	<ul> <li>2,312 Time lock attachment, F. H. Peck. 472,224</li> <li>4038 Tire pneumatic, L. J. Phelps. 472,494</li> <li>472,494 Tire, pneumatic, Toney &amp; Livingston. 472,411</li> </ul>
ic leaf turner, E. G. Gillesple	1710         Tire, vehicle, F. Douglas
lock, R. C. Elliott	4.432 Tool, pneumatic, D. Drawbaugn 412,452 4.111 Tooth crown, metal, G. Evans. 42,344 2.439 Touch regulator, F. C. Lighte 472,377 2.413 Touch regulator, F. C. Lighte 472,377
lock, V. E. Whitelock	242         Toy, figure, R. A. Chomman
ical instrument, Guerre & Martin	Tramway, switch, G. A. McMenimen
W. Neill	2,387 Tree protector, W. W. McCallip
rseam for fabrics, J. G. Greene	2.887         Tree protector, W. W. McCallip
king box and savings bank, combination lock, B. Morris	2.31: Tubes, tool for upsetting ends of metal, J. Kits- 7.261 miller
cil sharpener, slate, G. H. Rutschman	2313 Britton
no action, upright, G. M. Guild	2 257 Typewriting machine, W. J. Barron. 472,022 2109 Typewriting machine, G. M. Beerbower. 472,02 2,478 Typewriting machine, C. Fleckenstein
Ger.       See Bean picker.         ures, stretcher for the paper or canvas of, J.       47.         N. Anderson	17247 17247 17247 17247 17247 17247 17247 17247 17247 17247 17247 17247 17247 17247 17247 17247 17247 17247 17247 17247 17247 17247 17247 17247 17247 17247 17247 17247 17247 17247 17247 17247 17247 17247 17247 17247 17247 17247 17247 17247 17247 17247 17247 17247 17247 17247 17247 17247 17247 17247 17247 17247 17247 17247 17247 17247 17247 17247 17247 17247 17247 17247 17247 17247 17247 17247 17247 17247 17247 17247 17247 17247 17247 17247 17247 17247 17247 17247 17247 17247 17247 17247 17247 17247 17247 17247 17247 17247 17247 17247 17247 17247 17247 17247 17247 17247 17247 17247 17247 17247 17247 17247 17247 17247 17247 17247 17247 17247 17247 17247 17247 17247 17247 17247 17247 17247 17247 17247 17247 17247 17247 17247 17247 17247 17247 17247 17247 17247 17247 17247 17247 17247 17247 17247 17247 17247 17247 17247 17247 17247 17247 17247 17247 17247 17247 17247 17247 17247 17247 17247 17247 17247 17247 17247 17247 17247 17247 17247 17247 17247 17247 17247 17247 17247 17247 17247 17247 17247 17247 17247 17247 17247 17247 17247 17247 17247 17247 17247 17247 17247 17247 17247 17247 17247 17247 17247 17247 17247 17247 17247 17247 17247 17247 17247 17247 17247 17247 17247 17247 17247 17247 17247 17247 17247 17247 17247 17247 17247 17247 17247 17247 17247 17247 17247 17247 17247 17247 17247 17247 17247 17247 17247 17247 17247 17247 17247 17247 17247 17247 17247 17247 17247 17247 17247 17247 17247 17247 17247 17247 17247 17247 17247 17247 17247 17247 17247 17247 17247 17247 17247 17247 17247 17247 17247 17247 17247 17247 17247 17247 17247 17247 17247 17247 17247 17247 17247 17247 17247 17247 17247 17247 17247 17247 17247 17247 17247 17247 17247 17247 17247 17247 17247 17247 17247 17247 17247 17247 17247 17247 17247 17247 17247 17
a hanger, A. Newbury	1.33       V ive controller, electro-magnetic, O. E. Luna- 472,463         2.06       valve for safety plugs for steam boilers, L. Sleno 472,263         2.07       valve for safety plugs for steam boilers, L. Sleno 472,253         2.08       valve gear for steam engines, B. Bertermann. 472,100         2.281       Vapor burner, C. A. Pope. 472,253         2.281       Vapor burner, C. M. Porter. 472,253         2.281       Vaporizer, C. W. Merrill. 472,153         2.281       Vaporizer, C. W. Merrill. 472,253         2.451       Vaporizer, C. W. Merrill. 472,253         2.451       Vaporizer, C. W. Merrill. 472,253         2.461       Vaporizer, C. W. Merrill. 472,253         2.471       Velicle brake, M. Potter. 472,263         2.491       Velicle brake, M. Potter. 472,263         2.401       Ventilation, system of, J. F. Duffy         2.401       Vagor running gear, J. M. Holler         2.401       Vagor running gear, J. M. Holler         2.411       Vasch cases, ornal enting. C. Wilhelim         2.422       Wasch cases, ornal enting. C. Wilhelim       472,264         2.423       Wasch cases, ornal enting. J. E. Beit. 472,272       472,272         2.424       Waster motor, J. B. Begenola. 472,373       472,373         2.425       Waster motor, J. B. Belola. 4
w, J. I. Hatfield	2.346 Varnish apparatus for applying, J. J. Clause
v, sulky, J. R. Warren. 477 wsbare, W. R. Russell. 477 ketbook, L. Hummel. 477	2.115 Vending machine, confactuated, r. moran
teble F F & W F Augustin	2,380 Wagon running gear, C. E. Holley
tmarking and stamp canceling machine, W. Froth	4.40%         Water dases, ornamenting, U. Wilneim
Table F. L. & W. F. Augustin       47         marking and stamp canceling machine, W.       47         Proth       47         ato bug gatherer, G. Carlson       47         rder box, toilet, W. Hill       47         rer transmitter, F. C. Osborn       472,222,47         ss. See Baling press. Die press. Hay press.	2.217 Weighing and bagging machine, H. E. Hawk 472.452 Weir, automatic measuring, A. Johnson
ss. See Baling press. Die press. Hay press. Frinting press. ssure plate, E. F. Lewis	weiß, apparatus for bornig artessai, F. O. Brown. 472,492 2,301 Wheel. See Buffing wheel. Car wheel. 241 Wheel locking device, electric, G. W. Blanchard., 472,323 2,306 Whiffletree book, T. Andress. 472,491 2,319 Winding machines, traverse motion for bobbins 4,319 in J. A. Murphy. 472,383
ting press, J. H. Stonemetz	2.313 Winding machines, traverse motion for bobbins 2.319 in, J. A. Murphy. 472.383 2.307 Window, O. Wagner. 472.283
pelling vessels, means for, S. Seabury	2,207 Window, O. Wagner. 2,199 Winnowers, shaking sieve for, E. G. N. Salenius. 472,273 2,380 Wine shelf bracket, H. L. Bradley. 472,380 Wires, device for joi ning intersecting, G. M. & H.
ning implement, C. L. Mann	2,304 R. Lamb Wood graining machine, W. W. Grier. 472,364 (983) Woven fabric and weaving the same, G. H. Har- 477,474 vez. 472,210
ch, A. F. Abrahamson	2.074 vey
ning implement, C. L. Mann. 477 er. See Flax puller. 477 ey, loose, A. Streit. 477 ey, soah, F. V. Phillips. 477 ap, A. F. Abrahamson. 477 ch. check, S. W. Peek. 477 ch. check, S. W. Peek. 477 ch. diotapfel. 472,356, 477 lastening, G. A. Weber. 472 fastening, G. A. Weber. 477 fastening, G. A. Weber. 477 holding splice, F. G. Johnson. 472 joint, C. Roberts. 477 way rails supporter, E. G. Patterson. 477 way rails to meta l sleepers, fastening, J. Con- ey. 472	2377 2322 2322 DESIGNS.
i holding splice, F. G. Johnson	2,168 2,228 Badge, W. F. Bowen
way rail supporter, E. G. Patterson	2445 2711 Button, A. A. Brunswick. 2144 Fireplace front, W. E. Fitch. 2144 Resputner instruments case for electrical E
way switch, automatic, Maxwell & Clark, Jr. 472 way ties, tamping, E. G. Patterson	228         Badge, W. F. Bowen
ways, fastening and seating of guard rails, etc., for street, J. A. Duggan	2,165 Ruffling or ruching, C. G. Hill
chet drill. C. W. Higgins	TRADE MARKS.         2,220         Alloy, Frictionless Metal Company
er	Alloy, Frictionless Metal Company
<ul> <li>Galaxier, See Furnate regulator, ressure regulator, Speed regulator, Temperature costat, J. R. Masury, 477</li> <li>ker, W. M. Boenning, 473</li> <li>indabout, J. F. Frailnger, 473</li> <li>mdabout, cable, J. F. Frailnger, 473</li> <li>ber articles, manufacturing hollow, E. L. Perry</li> </ul>	Canned vegetables and fish, Seeman Brothers
ndabout, J. F. Frailnger	
Perry	Confectionery or candies, E. F. Gavin & Co
IFOLI LEATER, S. TROMASOR	2,380 Edge tools, cutlery, and instruments and imple- 2,385 ments of steel for surgical, toilet, domestic, 2,384 mod other purposes largoby & Wasters
ber articles, manufacturing hollow, E. L. Perry	<ul> <li>Cleaned, Crandall &amp; Godley</li></ul>
Alling and softling machine The Christ	101 Olemon Onnes Unadala f. C-

Moore.	472,268
. Moore. epipes, evaporator attachment for, H. W. ibbey.	472,060
ibbey	472,089 472,437 472,366
et sweeper, M. S. Kjellstrom orter. See Railway rail supporter.	
cal chair, C. N. Leonard	472.372
eying instrument, H. E. Grabau	472,372 472,258 472,451 472,040
ch. See Railway switch. Tramway switch.	472,040
h and signal mechanism, interlocking, G.	472,393
ch and signal operating apparatus, G. H. feil.	472,464
h and switch how S Bergmann	472,027
A and Switch Sole. end jaw, H. S. Pfeil	472,392
<ul> <li>Andresson, Standard (S. F. Anderson.</li> <li>Sraphs, unison apparatus for printing, H. an Hoevenbergh.</li> <li>phone transmitter, E. G. Acheson.</li> <li>phones, toll collecting apparatus for, Kato &amp; hodes.</li> <li>perature regulator, L. F. Easton</li></ul>	472,326
an Hoevenbergh phone transmitter. E. G. Acheson	472,237 472,243
bodes toll collecting apparatus for, Kato &	472 169
perature regulator, L. F. Easton	472,256
sher, pea or bean, W. H. Grayson	472,452
die for roofing, J. E. Donaldson	472,131 472,189
lock attachment, F. H. Peck	472,224
pneumatic, Toney & Livingston	472,411
venicle, F. Douglas.	472,436
, combination, J. F. Sullivan	472,147 472,495
h crown, métal, G. Evans h regulator, F. C. Lighte	472,344 472,376
boat, G. A. Goodson	472,291
ing apparatus, A. Wyns	472,099
k gauge and level, C. Roberts	472,229 472,381
ap. See Animal trap. Mole trap. Steam	-
protector, W. W. McCallip	472,137
k, car, J. Taylor.	472,236
k or case, S. Herm nn	472,271 472,119
See Dye tub. See Inflatable tube	
s, tool for upsetting ends of metal, J. Kits-	472 504
ap. protector, W. W. McCallip	
ing machine, rod and broom handle, S. H. ritton. writing machine, W. J. Barron. writing machine, G. M. Beerbower. writing machine, J. Fleckenstein. writing machine, J. Jackson. rella or parasol, folding, Hayes & Millay. um pan, J. R. Farnham.	472,332 472,023 472,024 472,445 472,042 472,481 472,481 472,457 472,209
ing machine, rod and broom handle, S. H. ritton. writing machine, W. J. Barron. writing machine, G. M. Beerbower. writing machine, J. Fleckenstein. writing machine, J. Jackson. rella or parasol, folding, Hayes & Millay. um pan, J. R. Farnham.	472,332 472,023 472,024 472,445 472,042 472,481 472,481 472,457 472,209
ing machine, rod and broom handle, S. H. ritton. writing machine, W. J. Barron. writing machine, G. M. Beerbower. writing machine, J. F. Frankey. writing machine, J. Jackson. rella or parasol, folding, Hayes & Millay. um pan, J. R. Farnham.	472,332 472,023 472,024 472,445 472,042 472,481 472,481 472,457 472,209
ing machine, rod and broom handle, S. H. ritton. writing machine, W. J. Barron. writing machine, G. M. Beerbower. writing machine, J. F. Frankey. writing machine, J. Jackson. rella or parasol, folding, Hayes & Millay. um pan, J. R. Farnham.	472,332 472,023 472,024 472,445 472,042 472,481 472,481 472,457 472,209
ing machine, rod and broom handle, S. H. ritton. writing machine, W. J. Barron. writing machine, G. M. Beerbower. writing machine, J. F. Frankey. writing machine, J. Jackson. rella or parasol, folding, Hayes & Millay. um pan, J. R. Farnham.	472,332 472,023 472,024 472,445 472,042 472,481 472,481 472,457 472,209
ing machine, rod and broom handle, S. H. ritton. writing machine, W. J. Barron. writing machine, G. M. Beerbower. writing machine, J. F. Frankey. writing machine, J. Jackson. rella or parasol, folding, Hayes & Millay. um pan, J. R. Farnham.	472,332 472,023 472,024 472,445 472,042 472,481 472,481 472,457 472,209
ing machine, rod and broom handle, S. H. ritton. writing machine, W. J. Barron. writing machine, G. M. Beerbower. writing machine, J. F. Frankey. writing machine, J. Jackson. rella or parasol, folding, Hayes & Millay. um pan, J. R. Farnham.	472,332 472,023 472,024 472,445 472,042 472,481 472,481 472,457 472,209
ing machine, rod and broom handle, S. H. ritton. writing machine, W. J. Barron. writing machine, G. M. Beerbower. writing machine, J. F. Frankey. writing machine, J. Jackson. rella or parasol, folding, Hayes & Millay. um pan, J. R. Farnham.	472,332 472,023 472,024 472,445 472,042 472,481 472,481 472,457 472,209
ing machine, rod and broom handle, S. H. rithon. writing machine, G. M. Beerbower	$\begin{array}{c} 472,332\\ 472,023\\ 472,024\\ 472,405\\ 472,405\\ 472,405\\ 472,487\\ 472,487\\ 472,233\\ 472,233\\ 472,233\\ 472,233\\ 472,233\\ 472,234\\ 472,236\\ 472,236\\ 472,236\\ 472,231\\ 472,311\\ 472,053\\ 472,253\\ 472,253\\ 472,253\\ 472,253\\ 472,253\\ 472,253\\ 472,253\\ 472,253\\ 472,253\\ 472,253\\ 472,253\\ 472,253\\ 472,253\\ 472,253\\ 472,253\\ 472,253\\ 472,253\\ 472,253\\ 472,253\\ 472,253\\ 472,253\\ 472,253\\ 472,253\\ 472,253\\ 472,253\\ 472,253\\ 472,253\\ 472,253\\ 472,253\\ 472,253\\ 472,253\\ 472,253\\ 472,253\\ 472,253\\ 472,253\\ 472,253\\ 472,253\\ 472,253\\ 472,253\\ 472,253\\ 472,253\\ 472,253\\ 472,253\\ 472,253\\ 472,253\\ 472,253\\ 472,253\\ 472,253\\ 472,253\\ 472,253\\ 472,253\\ 472,253\\ 472,253\\ 472,253\\ 472,253\\ 472,253\\ 472,253\\ 472,253\\ 472,253\\ 472,253\\ 472,253\\ 472,253\\ 472,253\\ 472,253\\ 472,253\\ 472,253\\ 472,253\\ 472,253\\ 472,253\\ 472,253\\ 472,253\\ 472,253\\ 472,253\\ 472,253\\ 472,253\\ 472,253\\ 472,253\\ 472,253\\ 472,253\\ 472,253\\ 472,253\\ 472,253\\ 472,253\\ 472,253\\ 472,253\\ 472,253\\ 472,253\\ 472,253\\ 472,253\\ 472,253\\ 472,253\\ 472,253\\ 472,253\\ 472,253\\ 472,253\\ 472,253\\ 472,253\\ 472,253\\ 472,253\\ 472,253\\ 472,253\\ 472,253\\ 472,253\\ 472,253\\ 472,253\\ 472,253\\ 472,253\\ 472,253\\ 472,253\\ 472,253\\ 472,253\\ 472,253\\ 472,253\\ 472,253\\ 472,253\\ 472,253\\ 472,253\\ 472,253\\ 472,253\\ 472,253\\ 472,253\\ 472,253\\ 472,253\\ 472,253\\ 472,253\\ 472,253\\ 472,253\\ 472,253\\ 472,253\\ 472,253\\ 472,253\\ 472,253\\ 472,253\\ 472,253\\ 472,253\\ 472,253\\ 472,253\\ 472,253\\ 472,253\\ 472,253\\ 472,253\\ 472,253\\ 472,253\\ 472,253\\ 472,253\\ 472,253\\ 472,253\\ 472,253\\ 472,253\\ 472,252\\ 472,253\\ 472,253\\ 472,252\\ 472,252\\ 472,252\\ 472,252\\ 472,252\\ 472,252\\ 472,252\\ 472,252\\ 472,252\\ 472,252\\ 472,252\\ 472,252\\ 472,252\\ 472,252\\ 472,252\\ 472,252\\ 472,252\\ 472,252\\ 472,252\\ 472,252\\ 472,252\\ 472,252\\ 472,252\\ 472,252\\ 472,252\\ 472,252\\ 472,252\\ 472,252\\ 472,252\\ 472,252\\ 472,252\\ 472,252\\ 472,252\\ 472,252\\ 472,252\\ 472,252\\ 472,252\\ 472,252\\ 472,252\\ 472,252\\ 472,252\\ 472,252\\ 472,252\\ 472,252\\ 472,252\\ 472,252\\ 472,252\\ 472,252\\ 472,252\\ 472,252\\ 472,252\\ 472,252\\ 472,252\\ 472,252\\ 472,2$
ing machine, rod and broom handle, S. H. rithon. writing machine, G. M. Beerbower	$\begin{array}{c} 472,332\\ 472,023\\ 472,024\\ 472,405\\ 472,405\\ 472,405\\ 472,487\\ 472,487\\ 472,233\\ 472,233\\ 472,233\\ 472,233\\ 472,233\\ 472,234\\ 472,236\\ 472,236\\ 472,236\\ 472,231\\ 472,311\\ 472,053\\ 472,253\\ 472,253\\ 472,253\\ 472,253\\ 472,253\\ 472,253\\ 472,253\\ 472,253\\ 472,253\\ 472,253\\ 472,253\\ 472,253\\ 472,253\\ 472,253\\ 472,253\\ 472,253\\ 472,253\\ 472,253\\ 472,253\\ 472,253\\ 472,253\\ 472,253\\ 472,253\\ 472,253\\ 472,253\\ 472,253\\ 472,253\\ 472,253\\ 472,253\\ 472,253\\ 472,253\\ 472,253\\ 472,253\\ 472,253\\ 472,253\\ 472,253\\ 472,253\\ 472,253\\ 472,253\\ 472,253\\ 472,253\\ 472,253\\ 472,253\\ 472,253\\ 472,253\\ 472,253\\ 472,253\\ 472,253\\ 472,253\\ 472,253\\ 472,253\\ 472,253\\ 472,253\\ 472,253\\ 472,253\\ 472,253\\ 472,253\\ 472,253\\ 472,253\\ 472,253\\ 472,253\\ 472,253\\ 472,253\\ 472,253\\ 472,253\\ 472,253\\ 472,253\\ 472,253\\ 472,253\\ 472,253\\ 472,253\\ 472,253\\ 472,253\\ 472,253\\ 472,253\\ 472,253\\ 472,253\\ 472,253\\ 472,253\\ 472,253\\ 472,253\\ 472,253\\ 472,253\\ 472,253\\ 472,253\\ 472,253\\ 472,253\\ 472,253\\ 472,253\\ 472,253\\ 472,253\\ 472,253\\ 472,253\\ 472,253\\ 472,253\\ 472,253\\ 472,253\\ 472,253\\ 472,253\\ 472,253\\ 472,253\\ 472,253\\ 472,253\\ 472,253\\ 472,253\\ 472,253\\ 472,253\\ 472,253\\ 472,253\\ 472,253\\ 472,253\\ 472,253\\ 472,253\\ 472,253\\ 472,253\\ 472,253\\ 472,253\\ 472,253\\ 472,253\\ 472,253\\ 472,253\\ 472,253\\ 472,253\\ 472,253\\ 472,253\\ 472,253\\ 472,253\\ 472,253\\ 472,253\\ 472,253\\ 472,253\\ 472,253\\ 472,253\\ 472,253\\ 472,253\\ 472,253\\ 472,253\\ 472,253\\ 472,253\\ 472,253\\ 472,253\\ 472,253\\ 472,253\\ 472,253\\ 472,253\\ 472,253\\ 472,253\\ 472,253\\ 472,253\\ 472,252\\ 472,253\\ 472,253\\ 472,252\\ 472,252\\ 472,252\\ 472,252\\ 472,252\\ 472,252\\ 472,252\\ 472,252\\ 472,252\\ 472,252\\ 472,252\\ 472,252\\ 472,252\\ 472,252\\ 472,252\\ 472,252\\ 472,252\\ 472,252\\ 472,252\\ 472,252\\ 472,252\\ 472,252\\ 472,252\\ 472,252\\ 472,252\\ 472,252\\ 472,252\\ 472,252\\ 472,252\\ 472,252\\ 472,252\\ 472,252\\ 472,252\\ 472,252\\ 472,252\\ 472,252\\ 472,252\\ 472,252\\ 472,252\\ 472,252\\ 472,252\\ 472,252\\ 472,252\\ 472,252\\ 472,252\\ 472,252\\ 472,252\\ 472,252\\ 472,252\\ 472,252\\ 472,252\\ 472,252\\ 472,252\\ 472,252\\ 472,2$
ing machine, rod and broom handle, S. H. rithon. writing machine, G. M. Beerbower	$\begin{array}{c} 472,332\\ 472,023\\ 472,024\\ 472,405\\ 472,405\\ 472,405\\ 472,487\\ 472,487\\ 472,233\\ 472,233\\ 472,233\\ 472,233\\ 472,233\\ 472,234\\ 472,236\\ 472,236\\ 472,236\\ 472,231\\ 472,311\\ 472,053\\ 472,253\\ 472,253\\ 472,253\\ 472,253\\ 472,253\\ 472,253\\ 472,253\\ 472,253\\ 472,253\\ 472,253\\ 472,253\\ 472,253\\ 472,253\\ 472,253\\ 472,253\\ 472,253\\ 472,253\\ 472,253\\ 472,253\\ 472,253\\ 472,253\\ 472,253\\ 472,253\\ 472,253\\ 472,253\\ 472,253\\ 472,253\\ 472,253\\ 472,253\\ 472,253\\ 472,253\\ 472,253\\ 472,253\\ 472,253\\ 472,253\\ 472,253\\ 472,253\\ 472,253\\ 472,253\\ 472,253\\ 472,253\\ 472,253\\ 472,253\\ 472,253\\ 472,253\\ 472,253\\ 472,253\\ 472,253\\ 472,253\\ 472,253\\ 472,253\\ 472,253\\ 472,253\\ 472,253\\ 472,253\\ 472,253\\ 472,253\\ 472,253\\ 472,253\\ 472,253\\ 472,253\\ 472,253\\ 472,253\\ 472,253\\ 472,253\\ 472,253\\ 472,253\\ 472,253\\ 472,253\\ 472,253\\ 472,253\\ 472,253\\ 472,253\\ 472,253\\ 472,253\\ 472,253\\ 472,253\\ 472,253\\ 472,253\\ 472,253\\ 472,253\\ 472,253\\ 472,253\\ 472,253\\ 472,253\\ 472,253\\ 472,253\\ 472,253\\ 472,253\\ 472,253\\ 472,253\\ 472,253\\ 472,253\\ 472,253\\ 472,253\\ 472,253\\ 472,253\\ 472,253\\ 472,253\\ 472,253\\ 472,253\\ 472,253\\ 472,253\\ 472,253\\ 472,253\\ 472,253\\ 472,253\\ 472,253\\ 472,253\\ 472,253\\ 472,253\\ 472,253\\ 472,253\\ 472,253\\ 472,253\\ 472,253\\ 472,253\\ 472,253\\ 472,253\\ 472,253\\ 472,253\\ 472,253\\ 472,253\\ 472,253\\ 472,253\\ 472,253\\ 472,253\\ 472,253\\ 472,253\\ 472,253\\ 472,253\\ 472,253\\ 472,253\\ 472,253\\ 472,253\\ 472,253\\ 472,253\\ 472,253\\ 472,253\\ 472,253\\ 472,253\\ 472,253\\ 472,253\\ 472,253\\ 472,253\\ 472,253\\ 472,253\\ 472,253\\ 472,253\\ 472,252\\ 472,253\\ 472,253\\ 472,252\\ 472,252\\ 472,252\\ 472,252\\ 472,252\\ 472,252\\ 472,252\\ 472,252\\ 472,252\\ 472,252\\ 472,252\\ 472,252\\ 472,252\\ 472,252\\ 472,252\\ 472,252\\ 472,252\\ 472,252\\ 472,252\\ 472,252\\ 472,252\\ 472,252\\ 472,252\\ 472,252\\ 472,252\\ 472,252\\ 472,252\\ 472,252\\ 472,252\\ 472,252\\ 472,252\\ 472,252\\ 472,252\\ 472,252\\ 472,252\\ 472,252\\ 472,252\\ 472,252\\ 472,252\\ 472,252\\ 472,252\\ 472,252\\ 472,252\\ 472,252\\ 472,252\\ 472,252\\ 472,252\\ 472,252\\ 472,252\\ 472,252\\ 472,252\\ 472,252\\ 472,252\\ 472,252\\ 472,2$
ing machine, rod and broom handle, S. H. rithon. writing machine, G. M. Beerbower	$\begin{array}{c} 472,332\\ 472,023\\ 472,024\\ 472,405\\ 472,405\\ 472,405\\ 472,487\\ 472,487\\ 472,233\\ 472,233\\ 472,233\\ 472,233\\ 472,233\\ 472,234\\ 472,236\\ 472,236\\ 472,236\\ 472,231\\ 472,311\\ 472,053\\ 472,253\\ 472,253\\ 472,253\\ 472,253\\ 472,253\\ 472,253\\ 472,253\\ 472,253\\ 472,253\\ 472,253\\ 472,253\\ 472,253\\ 472,253\\ 472,253\\ 472,253\\ 472,253\\ 472,253\\ 472,253\\ 472,253\\ 472,253\\ 472,253\\ 472,253\\ 472,253\\ 472,253\\ 472,253\\ 472,253\\ 472,253\\ 472,253\\ 472,253\\ 472,253\\ 472,253\\ 472,253\\ 472,253\\ 472,253\\ 472,253\\ 472,253\\ 472,253\\ 472,253\\ 472,253\\ 472,253\\ 472,253\\ 472,253\\ 472,253\\ 472,253\\ 472,253\\ 472,253\\ 472,253\\ 472,253\\ 472,253\\ 472,253\\ 472,253\\ 472,253\\ 472,253\\ 472,253\\ 472,253\\ 472,253\\ 472,253\\ 472,253\\ 472,253\\ 472,253\\ 472,253\\ 472,253\\ 472,253\\ 472,253\\ 472,253\\ 472,253\\ 472,253\\ 472,253\\ 472,253\\ 472,253\\ 472,253\\ 472,253\\ 472,253\\ 472,253\\ 472,253\\ 472,253\\ 472,253\\ 472,253\\ 472,253\\ 472,253\\ 472,253\\ 472,253\\ 472,253\\ 472,253\\ 472,253\\ 472,253\\ 472,253\\ 472,253\\ 472,253\\ 472,253\\ 472,253\\ 472,253\\ 472,253\\ 472,253\\ 472,253\\ 472,253\\ 472,253\\ 472,253\\ 472,253\\ 472,253\\ 472,253\\ 472,253\\ 472,253\\ 472,253\\ 472,253\\ 472,253\\ 472,253\\ 472,253\\ 472,253\\ 472,253\\ 472,253\\ 472,253\\ 472,253\\ 472,253\\ 472,253\\ 472,253\\ 472,253\\ 472,253\\ 472,253\\ 472,253\\ 472,253\\ 472,253\\ 472,253\\ 472,253\\ 472,253\\ 472,253\\ 472,253\\ 472,253\\ 472,253\\ 472,253\\ 472,253\\ 472,253\\ 472,253\\ 472,253\\ 472,253\\ 472,253\\ 472,253\\ 472,253\\ 472,253\\ 472,253\\ 472,253\\ 472,253\\ 472,253\\ 472,253\\ 472,253\\ 472,253\\ 472,253\\ 472,253\\ 472,253\\ 472,252\\ 472,253\\ 472,253\\ 472,252\\ 472,252\\ 472,252\\ 472,252\\ 472,252\\ 472,252\\ 472,252\\ 472,252\\ 472,252\\ 472,252\\ 472,252\\ 472,252\\ 472,252\\ 472,252\\ 472,252\\ 472,252\\ 472,252\\ 472,252\\ 472,252\\ 472,252\\ 472,252\\ 472,252\\ 472,252\\ 472,252\\ 472,252\\ 472,252\\ 472,252\\ 472,252\\ 472,252\\ 472,252\\ 472,252\\ 472,252\\ 472,252\\ 472,252\\ 472,252\\ 472,252\\ 472,252\\ 472,252\\ 472,252\\ 472,252\\ 472,252\\ 472,252\\ 472,252\\ 472,252\\ 472,252\\ 472,252\\ 472,252\\ 472,252\\ 472,252\\ 472,252\\ 472,252\\ 472,252\\ 472,252\\ 472,252\\ 472,2$
ing machine, rod and broom handle, S. H. ritton. writing machine, G. M. Beerbower. writing machine, C. M. Beerbower. writing machine, J. Frankey. writing machine, J. F. Frankey. um pan, J. R. Farnham. e controller, electro-magnetic, O. E. Lund- tedt. e controller, electro-magnetic, O. E. Lund- tedt. e for safety plugs for steam bollers, L. Sleno e gear for steam engines, B. Bertermann r burner, C. A. Pope. rizer, C. W. Merrill. Sish, asparatus for applying, J. J. Clause cle brake, M. Potter. cle running gear, T. Sutherland liation, system of, J. F. Duffy. J. W. Melntyre on running gear, C. E. Holler. bing machine, coin-actuated, R. Moran liation, system of, J. F. Duffy. de tight, G. A. Lawrence. J. W. Melntyre on running gear, J. M. Holler bing machine, J. D. Reed. e power motor, A. Rosenholz. e power motor, A. Rosenholz. hing and bagging machine, H. E. Hawk hum and bagging machine, H. E. Hawk	$\begin{array}{c} 472,332\\ 472,023\\ 472,024\\ 472,024\\ 472,042\\ 472,042\\ 472,445\\ 472,451\\ 472,451\\ 472,451\\ 472,233\\ 472,233\\ 472,233\\ 472,233\\ 472,233\\ 472,233\\ 472,233\\ 472,233\\ 472,233\\ 472,233\\ 472,233\\ 472,233\\ 472,233\\ 472,233\\ 472,233\\ 472,233\\ 472,233\\ 472,233\\ 472,233\\ 472,233\\ 472,233\\ 472,233\\ 472,233\\ 472,233\\ 472,233\\ 472,233\\ 472,233\\ 472,233\\ 472,233\\ 472,233\\ 472,233\\ 472,233\\ 472,233\\ 472,233\\ 472,233\\ 472,233\\ 472,233\\ 472,233\\ 472,233\\ 472,233\\ 472,233\\ 472,233\\ 472,233\\ 472,233\\ 472,233\\ 472,233\\ 472,233\\ 472,233\\ 472,233\\ 472,233\\ 472,233\\ 472,233\\ 472,233\\ 472,233\\ 472,233\\ 472,233\\ 472,233\\ 472,233\\ 472,233\\ 472,233\\ 472,233\\ 472,233\\ 472,233\\ 472,233\\ 472,233\\ 472,233\\ 472,233\\ 472,233\\ 472,233\\ 472,233\\ 472,233\\ 472,233\\ 472,233\\ 472,233\\ 472,233\\ 472,233\\ 472,233\\ 472,233\\ 472,233\\ 472,233\\ 472,233\\ 472,233\\ 472,233\\ 472,233\\ 472,233\\ 472,233\\ 472,233\\ 472,233\\ 472,233\\ 472,233\\ 472,233\\ 472,233\\ 472,233\\ 472,233\\ 472,233\\ 472,233\\ 472,233\\ 472,233\\ 472,233\\ 472,233\\ 472,233\\ 472,233\\ 472,233\\ 472,233\\ 472,233\\ 472,233\\ 472,233\\ 472,233\\ 472,233\\ 472,233\\ 472,233\\ 472,233\\ 472,233\\ 472,233\\ 472,233\\ 472,233\\ 472,233\\ 472,233\\ 472,233\\ 472,233\\ 472,233\\ 472,233\\ 472,233\\ 472,233\\ 472,233\\ 472,233\\ 472,233\\ 472,233\\ 472,233\\ 472,233\\ 472,233\\ 472,233\\ 472,233\\ 472,233\\ 472,233\\ 472,233\\ 472,233\\ 472,233\\ 472,233\\ 472,233\\ 472,233\\ 472,233\\ 472,233\\ 472,233\\ 472,233\\ 472,233\\ 472,233\\ 472,233\\ 472,233\\ 472,233\\ 472,233\\ 472,233\\ 472,233\\ 472,233\\ 472,233\\ 472,233\\ 472,233\\ 472,233\\ 472,233\\ 472,233\\ 472,233\\ 472,233\\ 472,233\\ 472,233\\ 472,233\\ 472,233\\ 472,233\\ 472,233\\ 472,233\\ 472,233\\ 472,233\\ 472,233\\ 472,233\\ 472,233\\ 472,233\\ 472,233\\ 472,233\\ 472,233\\ 472,233\\ 472,233\\ 472,233\\ 472,233\\ 472,233\\ 472,233\\ 472,233\\ 472,233\\ 472,233\\ 472,233\\ 472,233\\ 472,233\\ 472,233\\ 472,233\\ 472,233\\ 472,233\\ 472,233\\ 472,233\\ 472,233\\ 472,233\\ 472,233\\ 472,233\\ 472,233\\ 472,233\\ 472,233\\ 472,233\\ 472,233\\ 472,233\\ 472,233\\ 472,233\\ 472,232\\ 472,232,232\\ 472,232\\ 472,232\\ 472,232\\ 472,232\\ 472,232\\ 472,232\\ 4$
ing machine, rod and broom handle, S. H. ritton. writing machine, G. M. Beerbower. writing machine, C. M. Beerbower. writing machine, J. Frankey. writing machine, J. F. Frankey. um pan, J. R. Farnham. e controller, electro-magnetic, O. E. Lund- tedt. e controller, electro-magnetic, O. E. Lund- tedt. e for safety plugs for steam bollers, L. Sleno e gear for steam engines, B. Bertermann r burner, C. A. Pope. rizer, C. W. Merrill. Sish, asparatus for applying, J. J. Clause cle brake, M. Potter. cle running gear, T. Sutherland liation, system of, J. F. Duffy. J. W. Melntyre on running gear, C. E. Holler. bing machine, coin-actuated, R. Moran liation, system of, J. F. Duffy. de tight, G. A. Lawrence. J. W. Melntyre on running gear, J. M. Holler bing machine, J. D. Reed. e power motor, A. Rosenholz. e power motor, A. Rosenholz. hing and bagging machine, H. E. Hawk hum and bagging machine, H. E. Hawk	$\begin{array}{c} 472,332\\ 472,023\\ 472,024\\ 472,024\\ 472,042\\ 472,042\\ 472,445\\ 472,451\\ 472,451\\ 472,451\\ 472,233\\ 472,233\\ 472,233\\ 472,233\\ 472,233\\ 472,233\\ 472,233\\ 472,233\\ 472,233\\ 472,233\\ 472,233\\ 472,233\\ 472,233\\ 472,233\\ 472,233\\ 472,233\\ 472,233\\ 472,233\\ 472,233\\ 472,233\\ 472,233\\ 472,233\\ 472,233\\ 472,233\\ 472,233\\ 472,233\\ 472,233\\ 472,233\\ 472,233\\ 472,233\\ 472,233\\ 472,233\\ 472,233\\ 472,233\\ 472,233\\ 472,233\\ 472,233\\ 472,233\\ 472,233\\ 472,233\\ 472,233\\ 472,233\\ 472,233\\ 472,233\\ 472,233\\ 472,233\\ 472,233\\ 472,233\\ 472,233\\ 472,233\\ 472,233\\ 472,233\\ 472,233\\ 472,233\\ 472,233\\ 472,233\\ 472,233\\ 472,233\\ 472,233\\ 472,233\\ 472,233\\ 472,233\\ 472,233\\ 472,233\\ 472,233\\ 472,233\\ 472,233\\ 472,233\\ 472,233\\ 472,233\\ 472,233\\ 472,233\\ 472,233\\ 472,233\\ 472,233\\ 472,233\\ 472,233\\ 472,233\\ 472,233\\ 472,233\\ 472,233\\ 472,233\\ 472,233\\ 472,233\\ 472,233\\ 472,233\\ 472,233\\ 472,233\\ 472,233\\ 472,233\\ 472,233\\ 472,233\\ 472,233\\ 472,233\\ 472,233\\ 472,233\\ 472,233\\ 472,233\\ 472,233\\ 472,233\\ 472,233\\ 472,233\\ 472,233\\ 472,233\\ 472,233\\ 472,233\\ 472,233\\ 472,233\\ 472,233\\ 472,233\\ 472,233\\ 472,233\\ 472,233\\ 472,233\\ 472,233\\ 472,233\\ 472,233\\ 472,233\\ 472,233\\ 472,233\\ 472,233\\ 472,233\\ 472,233\\ 472,233\\ 472,233\\ 472,233\\ 472,233\\ 472,233\\ 472,233\\ 472,233\\ 472,233\\ 472,233\\ 472,233\\ 472,233\\ 472,233\\ 472,233\\ 472,233\\ 472,233\\ 472,233\\ 472,233\\ 472,233\\ 472,233\\ 472,233\\ 472,233\\ 472,233\\ 472,233\\ 472,233\\ 472,233\\ 472,233\\ 472,233\\ 472,233\\ 472,233\\ 472,233\\ 472,233\\ 472,233\\ 472,233\\ 472,233\\ 472,233\\ 472,233\\ 472,233\\ 472,233\\ 472,233\\ 472,233\\ 472,233\\ 472,233\\ 472,233\\ 472,233\\ 472,233\\ 472,233\\ 472,233\\ 472,233\\ 472,233\\ 472,233\\ 472,233\\ 472,233\\ 472,233\\ 472,233\\ 472,233\\ 472,233\\ 472,233\\ 472,233\\ 472,233\\ 472,233\\ 472,233\\ 472,233\\ 472,233\\ 472,233\\ 472,233\\ 472,233\\ 472,233\\ 472,233\\ 472,233\\ 472,233\\ 472,233\\ 472,233\\ 472,233\\ 472,233\\ 472,233\\ 472,233\\ 472,233\\ 472,233\\ 472,233\\ 472,233\\ 472,233\\ 472,233\\ 472,233\\ 472,233\\ 472,233\\ 472,232\\ 472,232,232\\ 472,232\\ 472,232\\ 472,232\\ 472,232\\ 472,232\\ 472,232\\ 4$
ing machine, rod and broom handle, S. H. ritton. writing machine, G. M. Beerbower. writing machine, C. M. Beerbower. writing machine, J. Frankey. writing machine, J. F. Frankey. um pan, J. R. Farnham. e controller, electro-magnetic, O. E. Lund- tedt. e controller, electro-magnetic, O. E. Lund- tedt. e for safety plugs for steam bollers, L. Sleno e gear for steam engines, B. Bertermann r burner, C. A. Pope. rizer, C. W. Merrill. Sish, asparatus for applying, J. J. Clause cle brake, M. Potter. cle running gear, T. Sutherland liation, system of, J. F. Duffy. J. W. Melntyre on running gear, C. E. Holler. bing machine, coin-actuated, R. Moran liation, system of, J. F. Duffy. de tight, G. A. Lawrence. J. W. Melntyre on running gear, J. M. Holler bing machine, J. D. Reed. e power motor, A. Rosenholz. e power motor, A. Rosenholz. hing and bagging machine, H. E. Hawk hum and bagging machine, H. E. Hawk	$\begin{array}{c} 472,332\\ 472,023\\ 472,024\\ 472,024\\ 472,042\\ 472,042\\ 472,445\\ 472,451\\ 472,451\\ 472,451\\ 472,233\\ 472,233\\ 472,233\\ 472,233\\ 472,233\\ 472,233\\ 472,233\\ 472,233\\ 472,233\\ 472,233\\ 472,233\\ 472,233\\ 472,233\\ 472,233\\ 472,233\\ 472,233\\ 472,233\\ 472,233\\ 472,233\\ 472,233\\ 472,233\\ 472,233\\ 472,233\\ 472,233\\ 472,233\\ 472,233\\ 472,233\\ 472,233\\ 472,233\\ 472,233\\ 472,233\\ 472,233\\ 472,233\\ 472,233\\ 472,233\\ 472,233\\ 472,233\\ 472,233\\ 472,233\\ 472,233\\ 472,233\\ 472,233\\ 472,233\\ 472,233\\ 472,233\\ 472,233\\ 472,233\\ 472,233\\ 472,233\\ 472,233\\ 472,233\\ 472,233\\ 472,233\\ 472,233\\ 472,233\\ 472,233\\ 472,233\\ 472,233\\ 472,233\\ 472,233\\ 472,233\\ 472,233\\ 472,233\\ 472,233\\ 472,233\\ 472,233\\ 472,233\\ 472,233\\ 472,233\\ 472,233\\ 472,233\\ 472,233\\ 472,233\\ 472,233\\ 472,233\\ 472,233\\ 472,233\\ 472,233\\ 472,233\\ 472,233\\ 472,233\\ 472,233\\ 472,233\\ 472,233\\ 472,233\\ 472,233\\ 472,233\\ 472,233\\ 472,233\\ 472,233\\ 472,233\\ 472,233\\ 472,233\\ 472,233\\ 472,233\\ 472,233\\ 472,233\\ 472,233\\ 472,233\\ 472,233\\ 472,233\\ 472,233\\ 472,233\\ 472,233\\ 472,233\\ 472,233\\ 472,233\\ 472,233\\ 472,233\\ 472,233\\ 472,233\\ 472,233\\ 472,233\\ 472,233\\ 472,233\\ 472,233\\ 472,233\\ 472,233\\ 472,233\\ 472,233\\ 472,233\\ 472,233\\ 472,233\\ 472,233\\ 472,233\\ 472,233\\ 472,233\\ 472,233\\ 472,233\\ 472,233\\ 472,233\\ 472,233\\ 472,233\\ 472,233\\ 472,233\\ 472,233\\ 472,233\\ 472,233\\ 472,233\\ 472,233\\ 472,233\\ 472,233\\ 472,233\\ 472,233\\ 472,233\\ 472,233\\ 472,233\\ 472,233\\ 472,233\\ 472,233\\ 472,233\\ 472,233\\ 472,233\\ 472,233\\ 472,233\\ 472,233\\ 472,233\\ 472,233\\ 472,233\\ 472,233\\ 472,233\\ 472,233\\ 472,233\\ 472,233\\ 472,233\\ 472,233\\ 472,233\\ 472,233\\ 472,233\\ 472,233\\ 472,233\\ 472,233\\ 472,233\\ 472,233\\ 472,233\\ 472,233\\ 472,233\\ 472,233\\ 472,233\\ 472,233\\ 472,233\\ 472,233\\ 472,233\\ 472,233\\ 472,233\\ 472,233\\ 472,233\\ 472,233\\ 472,233\\ 472,233\\ 472,233\\ 472,233\\ 472,233\\ 472,233\\ 472,233\\ 472,233\\ 472,233\\ 472,233\\ 472,233\\ 472,233\\ 472,233\\ 472,233\\ 472,233\\ 472,233\\ 472,233\\ 472,233\\ 472,233\\ 472,233\\ 472,232\\ 472,232,232\\ 472,232\\ 472,232\\ 472,232\\ 472,232\\ 472,232\\ 472,232\\ 4$
ing machine, rod and broom handle, S. H. rithon. writing machine, G. M. Beerbower	$\begin{array}{c} 472,332\\ 472,023\\ 472,024\\ 472,041\\ 472,041\\ 472,041\\ 472,041\\ 472,041\\ 472,041\\ 472,041\\ 472,041\\ 472,041\\ 472,041\\ 472,041\\ 472,041\\ 472,041\\ 472,041\\ 472,041\\ 472,041\\ 472,041\\ 472,041\\ 472,041\\ 472,041\\ 472,041\\ 472,041\\ 472,041\\ 472,041\\ 472,041\\ 472,041\\ 472,041\\ 472,041\\ 472,041\\ 472,041\\ 472,041\\ 472,041\\ 472,041\\ 472,041\\ 472,041\\ 472,041\\ 472,041\\ 472,041\\ 472,041\\ 472,041\\ 472,041\\ 472,041\\ 472,041\\ 472,041\\ 472,041\\ 472,041\\ 472,041\\ 472,041\\ 472,041\\ 472,041\\ 472,041\\ 472,041\\ 472,041\\ 472,041\\ 472,041\\ 472,041\\ 472,041\\ 472,041\\ 472,041\\ 472,041\\ 472,041\\ 472,041\\ 472,041\\ 472,041\\ 472,041\\ 472,041\\ 472,041\\ 472,041\\ 472,041\\ 472,041\\ 472,041\\ 472,041\\ 472,041\\ 472,041\\ 472,041\\ 472,041\\ 472,041\\ 472,041\\ 472,041\\ 472,041\\ 472,041\\ 472,041\\ 472,041\\ 472,041\\ 472,041\\ 472,041\\ 472,041\\ 472,041\\ 472,041\\ 472,041\\ 472,041\\ 472,041\\ 472,041\\ 472,041\\ 472,041\\ 472,041\\ 472,041\\ 472,041\\ 472,041\\ 472,041\\ 472,041\\ 472,041\\ 472,041\\ 472,041\\ 472,041\\ 472,041\\ 472,041\\ 472,041\\ 472,041\\ 472,041\\ 472,041\\ 472,041\\ 472,041\\ 472,041\\ 472,041\\ 472,041\\ 472,041\\ 472,041\\ 472,041\\ 472,041\\ 472,041\\ 472,041\\ 472,041\\ 472,041\\ 472,041\\ 472,041\\ 472,041\\ 472,041\\ 472,041\\ 472,041\\ 472,041\\ 472,041\\ 472,041\\ 472,041\\ 472,041\\ 472,041\\ 472,041\\ 472,041\\ 472,041\\ 472,041\\ 472,041\\ 472,041\\ 472,041\\ 472,041\\ 472,041\\ 472,041\\ 472,041\\ 472,041\\ 472,041\\ 472,041\\ 472,041\\ 472,041\\ 472,041\\ 472,041\\ 472,041\\ 472,041\\ 472,041\\ 472,041\\ 472,041\\ 472,041\\ 472,041\\ 472,041\\ 472,041\\ 472,041\\ 472,041\\ 472,041\\ 472,041\\ 472,041\\ 472,041\\ 472,041\\ 472,041\\ 472,041\\ 472,041\\ 472,041\\ 472,041\\ 472,041\\ 472,041\\ 472,041\\ 472,041\\ 472,041\\ 472,041\\ 472,041\\ 472,041\\ 472,041\\ 472,041\\ 472,041\\ 472,041\\ 472,041\\ 472,041\\ 472,041\\ 472,041\\ 472,041\\ 472,041\\ 472,041\\ 472,041\\ 472,041\\ 472,041\\ 472,041\\ 472,041\\ 472,041\\ 472,041\\ 472,041\\ 472,041\\ 472,041\\ 472,041\\ 472,041\\ 472,041\\ 472,041\\ 472,041\\ 472,041\\ 472,041\\ 472,041\\ 472,041\\ 472,041\\ 472,041\\ 472,041\\ 472,041\\ 472,041\\ 472,041\\ 472,041\\ 472,041\\ 472,041\\ 472,041\\ 472,0$
ing machine, rod and broom handle, S. H. rithon. writing machine, G. M. Beerbower	$\begin{array}{c} 472,332\\ 472,023\\ 472,024\\ 472,041\\ 472,041\\ 472,041\\ 472,041\\ 472,041\\ 472,041\\ 472,041\\ 472,041\\ 472,041\\ 472,041\\ 472,041\\ 472,041\\ 472,041\\ 472,041\\ 472,041\\ 472,041\\ 472,041\\ 472,041\\ 472,041\\ 472,041\\ 472,041\\ 472,041\\ 472,041\\ 472,041\\ 472,041\\ 472,041\\ 472,041\\ 472,041\\ 472,041\\ 472,041\\ 472,041\\ 472,041\\ 472,041\\ 472,041\\ 472,041\\ 472,041\\ 472,041\\ 472,041\\ 472,041\\ 472,041\\ 472,041\\ 472,041\\ 472,041\\ 472,041\\ 472,041\\ 472,041\\ 472,041\\ 472,041\\ 472,041\\ 472,041\\ 472,041\\ 472,041\\ 472,041\\ 472,041\\ 472,041\\ 472,041\\ 472,041\\ 472,041\\ 472,041\\ 472,041\\ 472,041\\ 472,041\\ 472,041\\ 472,041\\ 472,041\\ 472,041\\ 472,041\\ 472,041\\ 472,041\\ 472,041\\ 472,041\\ 472,041\\ 472,041\\ 472,041\\ 472,041\\ 472,041\\ 472,041\\ 472,041\\ 472,041\\ 472,041\\ 472,041\\ 472,041\\ 472,041\\ 472,041\\ 472,041\\ 472,041\\ 472,041\\ 472,041\\ 472,041\\ 472,041\\ 472,041\\ 472,041\\ 472,041\\ 472,041\\ 472,041\\ 472,041\\ 472,041\\ 472,041\\ 472,041\\ 472,041\\ 472,041\\ 472,041\\ 472,041\\ 472,041\\ 472,041\\ 472,041\\ 472,041\\ 472,041\\ 472,041\\ 472,041\\ 472,041\\ 472,041\\ 472,041\\ 472,041\\ 472,041\\ 472,041\\ 472,041\\ 472,041\\ 472,041\\ 472,041\\ 472,041\\ 472,041\\ 472,041\\ 472,041\\ 472,041\\ 472,041\\ 472,041\\ 472,041\\ 472,041\\ 472,041\\ 472,041\\ 472,041\\ 472,041\\ 472,041\\ 472,041\\ 472,041\\ 472,041\\ 472,041\\ 472,041\\ 472,041\\ 472,041\\ 472,041\\ 472,041\\ 472,041\\ 472,041\\ 472,041\\ 472,041\\ 472,041\\ 472,041\\ 472,041\\ 472,041\\ 472,041\\ 472,041\\ 472,041\\ 472,041\\ 472,041\\ 472,041\\ 472,041\\ 472,041\\ 472,041\\ 472,041\\ 472,041\\ 472,041\\ 472,041\\ 472,041\\ 472,041\\ 472,041\\ 472,041\\ 472,041\\ 472,041\\ 472,041\\ 472,041\\ 472,041\\ 472,041\\ 472,041\\ 472,041\\ 472,041\\ 472,041\\ 472,041\\ 472,041\\ 472,041\\ 472,041\\ 472,041\\ 472,041\\ 472,041\\ 472,041\\ 472,041\\ 472,041\\ 472,041\\ 472,041\\ 472,041\\ 472,041\\ 472,041\\ 472,041\\ 472,041\\ 472,041\\ 472,041\\ 472,041\\ 472,041\\ 472,041\\ 472,041\\ 472,041\\ 472,041\\ 472,041\\ 472,041\\ 472,041\\ 472,041\\ 472,041\\ 472,041\\ 472,041\\ 472,041\\ 472,041\\ 472,041\\ 472,041\\ 472,041\\ 472,041\\ 472,041\\ 472,041\\ 472,041\\ 472,041\\ 472,041\\ 472,041\\ 472,041\\ 472,0$
ing machine, rod and broom handle, S. H. rithon. writing machine, G. M. Beerbower	$\begin{array}{c} 472,332\\ 472,023\\ 472,024\\ 472,041\\ 472,041\\ 472,041\\ 472,041\\ 472,041\\ 472,041\\ 472,041\\ 472,041\\ 472,041\\ 472,041\\ 472,041\\ 472,041\\ 472,041\\ 472,041\\ 472,041\\ 472,041\\ 472,041\\ 472,041\\ 472,041\\ 472,041\\ 472,041\\ 472,041\\ 472,041\\ 472,041\\ 472,041\\ 472,041\\ 472,041\\ 472,041\\ 472,041\\ 472,041\\ 472,041\\ 472,041\\ 472,041\\ 472,041\\ 472,041\\ 472,041\\ 472,041\\ 472,041\\ 472,041\\ 472,041\\ 472,041\\ 472,041\\ 472,041\\ 472,041\\ 472,041\\ 472,041\\ 472,041\\ 472,041\\ 472,041\\ 472,041\\ 472,041\\ 472,041\\ 472,041\\ 472,041\\ 472,041\\ 472,041\\ 472,041\\ 472,041\\ 472,041\\ 472,041\\ 472,041\\ 472,041\\ 472,041\\ 472,041\\ 472,041\\ 472,041\\ 472,041\\ 472,041\\ 472,041\\ 472,041\\ 472,041\\ 472,041\\ 472,041\\ 472,041\\ 472,041\\ 472,041\\ 472,041\\ 472,041\\ 472,041\\ 472,041\\ 472,041\\ 472,041\\ 472,041\\ 472,041\\ 472,041\\ 472,041\\ 472,041\\ 472,041\\ 472,041\\ 472,041\\ 472,041\\ 472,041\\ 472,041\\ 472,041\\ 472,041\\ 472,041\\ 472,041\\ 472,041\\ 472,041\\ 472,041\\ 472,041\\ 472,041\\ 472,041\\ 472,041\\ 472,041\\ 472,041\\ 472,041\\ 472,041\\ 472,041\\ 472,041\\ 472,041\\ 472,041\\ 472,041\\ 472,041\\ 472,041\\ 472,041\\ 472,041\\ 472,041\\ 472,041\\ 472,041\\ 472,041\\ 472,041\\ 472,041\\ 472,041\\ 472,041\\ 472,041\\ 472,041\\ 472,041\\ 472,041\\ 472,041\\ 472,041\\ 472,041\\ 472,041\\ 472,041\\ 472,041\\ 472,041\\ 472,041\\ 472,041\\ 472,041\\ 472,041\\ 472,041\\ 472,041\\ 472,041\\ 472,041\\ 472,041\\ 472,041\\ 472,041\\ 472,041\\ 472,041\\ 472,041\\ 472,041\\ 472,041\\ 472,041\\ 472,041\\ 472,041\\ 472,041\\ 472,041\\ 472,041\\ 472,041\\ 472,041\\ 472,041\\ 472,041\\ 472,041\\ 472,041\\ 472,041\\ 472,041\\ 472,041\\ 472,041\\ 472,041\\ 472,041\\ 472,041\\ 472,041\\ 472,041\\ 472,041\\ 472,041\\ 472,041\\ 472,041\\ 472,041\\ 472,041\\ 472,041\\ 472,041\\ 472,041\\ 472,041\\ 472,041\\ 472,041\\ 472,041\\ 472,041\\ 472,041\\ 472,041\\ 472,041\\ 472,041\\ 472,041\\ 472,041\\ 472,041\\ 472,041\\ 472,041\\ 472,041\\ 472,041\\ 472,041\\ 472,041\\ 472,041\\ 472,041\\ 472,041\\ 472,041\\ 472,041\\ 472,041\\ 472,041\\ 472,041\\ 472,041\\ 472,041\\ 472,041\\ 472,041\\ 472,041\\ 472,041\\ 472,041\\ 472,041\\ 472,041\\ 472,041\\ 472,041\\ 472,041\\ 472,041\\ 472,041\\ 472,041\\ 472,0$
ing machine, rod and broom handle, S. H. rithon. writing machine, G. M. Beerbower	$\begin{array}{c} 472,332\\ 472,023\\ 472,024\\ 472,024\\ 472,04\\ 472,04\\ 472,04\\ 472,04\\ 472,04\\ 472,04\\ 472,04\\ 472,05\\ 472,230\\ 472,133\\ 472,133\\ 472,133\\ 472,133\\ 472,133\\ 472,133\\ 472,133\\ 472,230\\ 472,230\\ 472,230\\ 472,230\\ 472,230\\ 472,230\\ 472,230\\ 472,230\\ 472,230\\ 472,230\\ 472,230\\ 472,230\\ 472,230\\ 472,230\\ 472,230\\ 472,230\\ 472,230\\ 472,230\\ 472,230\\ 472,230\\ 472,230\\ 472,230\\ 472,230\\ 472,230\\ 472,230\\ 472,230\\ 472,230\\ 472,230\\ 472,230\\ 472,230\\ 472,230\\ 472,230\\ 472,230\\ 472,230\\ 472,230\\ 472,230\\ 472,230\\ 472,230\\ 472,230\\ 472,230\\ 472,230\\ 472,230\\ 472,230\\ 472,230\\ 472,230\\ 472,230\\ 472,230\\ 472,230\\ 472,230\\ 472,230\\ 472,230\\ 472,230\\ 472,230\\ 472,230\\ 472,230\\ 472,230\\ 472,230\\ 472,230\\ 472,230\\ 472,230\\ 472,230\\ 472,230\\ 472,230\\ 472,230\\ 472,230\\ 472,230\\ 472,230\\ 472,230\\ 472,230\\ 472,230\\ 472,230\\ 472,230\\ 472,230\\ 472,230\\ 472,230\\ 472,230\\ 472,230\\ 472,230\\ 472,230\\ 472,230\\ 472,230\\ 472,230\\ 472,230\\ 472,230\\ 472,230\\ 472,230\\ 472,230\\ 472,230\\ 472,230\\ 472,230\\ 472,230\\ 472,230\\ 472,230\\ 472,230\\ 472,230\\ 472,230\\ 472,230\\ 472,230\\ 472,230\\ 472,230\\ 472,230\\ 472,230\\ 472,230\\ 472,230\\ 472,230\\ 472,230\\ 472,230\\ 472,230\\ 472,230\\ 472,230\\ 472,230\\ 472,230\\ 472,230\\ 472,230\\ 472,230\\ 472,230\\ 472,230\\ 472,230\\ 472,230\\ 472,230\\ 472,230\\ 472,230\\ 472,230\\ 472,230\\ 472,230\\ 472,230\\ 472,230\\ 472,230\\ 472,230\\ 472,230\\ 472,230\\ 472,230\\ 472,230\\ 472,230\\ 472,230\\ 472,230\\ 472,230\\ 472,230\\ 472,230\\ 472,230\\ 472,230\\ 472,230\\ 472,230\\ 472,230\\ 472,230\\ 472,230\\ 472,230\\ 472,230\\ 472,230\\ 472,230\\ 472,330\\ 472,330\\ 472,330\\ 472,330\\ 472,330\\ 472,330\\ 472,330\\ 472,330\\ 472,330\\ 472,330\\ 472,330\\ 472,330\\ 472,330\\ 472,330\\ 472,330\\ 472,330\\ 472,330\\ 472,330\\ 472,330\\ 472,330\\ 472,330\\ 472,330\\ 472,330\\ 472,330\\ 472,330\\ 472,330\\ 472,330\\ 472,330\\ 472,330\\ 472,330\\ 472,330\\ 472,330\\ 472,330\\ 472,330\\ 472,330\\ 472,330\\ 472,330\\ 472,330\\ 472,330\\ 472,330\\ 472,330\\ 472,330\\ 472,330\\ 472,330\\ 472,330\\ 472,330\\ 472,330\\ 472,330\\ 472,330\\ 472,330\\ 472,330\\ 472,330\\ 472,330\\ 472,330\\ 472,330\\ 472,330\\ 472,330\\ 472,$
ing machine, rod and broom handle, S. H. rithon. writing machine, G. M. Beerbower	$\begin{array}{c} 472,332\\ 472,023\\ 472,024\\ 472,041\\ 472,041\\ 472,041\\ 472,041\\ 472,041\\ 472,041\\ 472,041\\ 472,041\\ 472,041\\ 472,041\\ 472,041\\ 472,041\\ 472,041\\ 472,041\\ 472,041\\ 472,041\\ 472,041\\ 472,041\\ 472,041\\ 472,041\\ 472,041\\ 472,041\\ 472,041\\ 472,041\\ 472,041\\ 472,041\\ 472,041\\ 472,041\\ 472,041\\ 472,041\\ 472,041\\ 472,041\\ 472,041\\ 472,041\\ 472,041\\ 472,041\\ 472,041\\ 472,041\\ 472,041\\ 472,041\\ 472,041\\ 472,041\\ 472,041\\ 472,041\\ 472,041\\ 472,041\\ 472,041\\ 472,041\\ 472,041\\ 472,041\\ 472,041\\ 472,041\\ 472,041\\ 472,041\\ 472,041\\ 472,041\\ 472,041\\ 472,041\\ 472,041\\ 472,041\\ 472,041\\ 472,041\\ 472,041\\ 472,041\\ 472,041\\ 472,041\\ 472,041\\ 472,041\\ 472,041\\ 472,041\\ 472,041\\ 472,041\\ 472,041\\ 472,041\\ 472,041\\ 472,041\\ 472,041\\ 472,041\\ 472,041\\ 472,041\\ 472,041\\ 472,041\\ 472,041\\ 472,041\\ 472,041\\ 472,041\\ 472,041\\ 472,041\\ 472,041\\ 472,041\\ 472,041\\ 472,041\\ 472,041\\ 472,041\\ 472,041\\ 472,041\\ 472,041\\ 472,041\\ 472,041\\ 472,041\\ 472,041\\ 472,041\\ 472,041\\ 472,041\\ 472,041\\ 472,041\\ 472,041\\ 472,041\\ 472,041\\ 472,041\\ 472,041\\ 472,041\\ 472,041\\ 472,041\\ 472,041\\ 472,041\\ 472,041\\ 472,041\\ 472,041\\ 472,041\\ 472,041\\ 472,041\\ 472,041\\ 472,041\\ 472,041\\ 472,041\\ 472,041\\ 472,041\\ 472,041\\ 472,041\\ 472,041\\ 472,041\\ 472,041\\ 472,041\\ 472,041\\ 472,041\\ 472,041\\ 472,041\\ 472,041\\ 472,041\\ 472,041\\ 472,041\\ 472,041\\ 472,041\\ 472,041\\ 472,041\\ 472,041\\ 472,041\\ 472,041\\ 472,041\\ 472,041\\ 472,041\\ 472,041\\ 472,041\\ 472,041\\ 472,041\\ 472,041\\ 472,041\\ 472,041\\ 472,041\\ 472,041\\ 472,041\\ 472,041\\ 472,041\\ 472,041\\ 472,041\\ 472,041\\ 472,041\\ 472,041\\ 472,041\\ 472,041\\ 472,041\\ 472,041\\ 472,041\\ 472,041\\ 472,041\\ 472,041\\ 472,041\\ 472,041\\ 472,041\\ 472,041\\ 472,041\\ 472,041\\ 472,041\\ 472,041\\ 472,041\\ 472,041\\ 472,041\\ 472,041\\ 472,041\\ 472,041\\ 472,041\\ 472,041\\ 472,041\\ 472,041\\ 472,041\\ 472,041\\ 472,041\\ 472,041\\ 472,041\\ 472,041\\ 472,041\\ 472,041\\ 472,041\\ 472,041\\ 472,041\\ 472,041\\ 472,041\\ 472,041\\ 472,041\\ 472,041\\ 472,041\\ 472,041\\ 472,041\\ 472,041\\ 472,041\\ 472,041\\ 472,041\\ 472,041\\ 472,041\\ 472,041\\ 472,041\\ 472,041\\ 472,0$
ing machine, rod and broom handle, S. H. ritkon. writing machine, W. J. Barron. writing machine, C. Heckenstein. writing machine, J. Frankey. writing machine, J. F. Frankey. writing machine, J. Jackson. rella or parasol, folding, Hayes & Millay. um pan, J. R. Farnham. te controller, electro-magnetic, O. E. Lund- ed. e controller, electro-magnetic, O. E. Lund- red. to burner, C. A. Pope. rizer, C. W. Merrill. lish, appartus for applying, J. J. Clause. cle brake, M. Fotter. cle running gear, T. Sutherland. Ing machine, coin-actuated, E. Moran listion, system of, J. F. Dufy. J. W. McIntyre. on running gear, J. M. Holler. Ing machine, J. D. Reed. the cases, ornamenting, C. Wilhelm. Sr motor, T. Mangling, T. J. Chause. is motor, A. Rosenholz. Hing and Dagging machine, H. E. Hawk automatus for boring arteslan, F. O. el. See Buffing wheel. Car wheel. el looking device, electric, G. W. Blanchard Hetree hook. T. Andress. J. J. M. McInnes, t. Menton. J. J. M. Meines, the sectoring for bobbins h, J. A. Murphy. La Bale, S. L. Bradley. shelf braket, H. L. Bradley. shelf braket, H. B. Bradley. shelf braket, H. B. Bradley. Manchines, the sectoring, G. W. Salenius. shelf braket, H. L. Bradley. and mandaging machine, H. Hardey. Mandal Margener. Margener. Mergener. Margener. Mergener. Mergener. Mergener. Mergener. Mergener. Mergener. Mergener. Mergener. Mergener. Mergener. Mergener. Mergener. Mergener. Mergener. Mergener. Mergener. Mergener. Mergener. Mergener. Mergener. Mergener. Mergener. Mergener. Mergener. Mergener. Mergener. Mergener. Mergener. Mergener. Mergener. Mergener. Mergener. Mergener. Mergener. Mergener. Mergener. Mergener. Mergener. Mergener. Mergener. Mergener. Mergener. Mergener. Mergener. Mergener. Mergener. Mergener. Mergener. Mergener. Mergener.	$\begin{array}{c} 472,332\\ 472,023\\ 472,024\\ 472,024\\ 472,024\\ 472,041\\ 472,041\\ 472,041\\ 472,042\\ 472,481\\ 472,230\\ 472,2481\\ 472,230\\ 472,2481\\ 472,2481\\ 472,2481\\ 472,2481\\ 472,2481\\ 472,2481\\ 472,2481\\ 472,2481\\ 472,2481\\ 472,2481\\ 472,2481\\ 472,2481\\ 472,2481\\ 472,2481\\ 472,2481\\ 472,2481\\ 472,2481\\ 472,2481\\ 472,2481\\ 472,2481\\ 472,2481\\ 472,2481\\ 472,2481\\ 472,2481\\ 472,2481\\ 472,2481\\ 472,2481\\ 472,2481\\ 472,2481\\ 472,2481\\ 472,2481\\ 472,2481\\ 472,2481\\ 472,2481\\ 472,2481\\ 472,2481\\ 472,2481\\ 472,2481\\ 472,2481\\ 472,2481\\ 472,2481\\ 472,2481\\ 472,2481\\ 472,2481\\ 472,2481\\ 472,2481\\ 472,2481\\ 472,2481\\ 472,2481\\ 472,2481\\ 472,2481\\ 472,2481\\ 472,2481\\ 472,2481\\ 472,2481\\ 472,2481\\ 472,2481\\ 472,2481\\ 472,2481\\ 472,2481\\ 472,2481\\ 472,2481\\ 472,2481\\ 472,2481\\ 472,2481\\ 472,2481\\ 472,2481\\ 472,2481\\ 472,2481\\ 472,2481\\ 472,2481\\ 472,2481\\ 472,2481\\ 472,2481\\ 472,2481\\ 472,2481\\ 472,2481\\ 472,2481\\ 472,2481\\ 472,2481\\ 472,2481\\ 472,2481\\ 472,2481\\ 472,2481\\ 472,2481\\ 472,2481\\ 472,2481\\ 472,2481\\ 472,2481\\ 472,2481\\ 472,2481\\ 472,2481\\ 472,2481\\ 472,2481\\ 472,2481\\ 472,2481\\ 472,2481\\ 472,2481\\ 472,2481\\ 472,2481\\ 472,2481\\ 472,2481\\ 472,2481\\ 472,2481\\ 472,2481\\ 472,2481\\ 472,2481\\ 472,2481\\ 472,2481\\ 472,2481\\ 472,2481\\ 472,2481\\ 472,2481\\ 472,2481\\ 472,2481\\ 472,2481\\ 472,2481\\ 472,2481\\ 472,2481\\ 472,2481\\ 472,2481\\ 472,2481\\ 472,2481\\ 472,2481\\ 472,2481\\ 472,2481\\ 472,2481\\ 472,2481\\ 472,2481\\ 472,2481\\ 472,2481\\ 472,2481\\ 472,2481\\ 472,2481\\ 472,2481\\ 472,2481\\ 472,2481\\ 472,2481\\ 472,2481\\ 472,2481\\ 472,2481\\ 472,2481\\ 472,2481\\ 472,2481\\ 472,2481\\ 472,2481\\ 472,2481\\ 472,2481\\ 472,2481\\ 472,2481\\ 472,2481\\ 472,2481\\ 472,2481\\ 472,2481\\ 472,2481\\ 472,2481\\ 472,2481\\ 472,2481\\ 472,2481\\ 472,2481\\ 472,2481\\ 472,2481\\ 472,2481\\ 472,2481\\ 472,2481\\ 472,2481\\ 472,2481\\ 472,2481\\ 472,2481\\ 472,2481\\ 472,2481\\ 472,2481\\ 472,2481\\ 472,2481\\ 472,2481\\ 472,2481\\ 472,2481\\ 472,2481\\ 472,2481\\ 472,2481\\ 472,2481\\ 472,2481\\ 472,2481\\ 472,2481\\ 472,2481\\ 472,2481\\ 472,2481\\ 472,2481\\ 472,2481\\ 472,2481\\ 472,2481\\ 472,2481\\ 4$
ing machine, rod and broom handle, S. H. ritkon. writing machine, W. J. Barron. writing machine, C. Heckenstein. writing machine, J. Frankey. writing machine, J. F. Frankey. writing machine, J. Jackson. rella or parasol, folding, Hayes & Millay. um pan, J. R. Farnham. te controller, electro-magnetic, O. E. Lund- ed. e controller, electro-magnetic, O. E. Lund- red. to burner, C. A. Pope. rizer, C. W. Merrill. lish, appartus for applying, J. J. Clause. cle brake, M. Fotter. cle running gear, T. Sutherland. Ing machine, coin-actuated, E. Moran listion, system of, J. F. Dufy. J. W. McIntyre. on running gear, J. M. Holler. Ing machine, J. D. Reed. the cases, ornamenting, C. Wilhelm. Sr motor, T. Mangling, T. J. Chause. is motor, A. Rosenholz. Hing and Dagging machine, H. E. Hawk automatus for boring arteslan, F. O. el. See Buffing wheel. Car wheel. el looking device, electric, G. W. Blanchard Hetree hook. T. Andress. J. J. M. McInnes, t. Menton. J. J. M. Meines, the sectoring for bobbins h, J. A. Murphy. La Bale, S. L. Bradley. shelf braket, H. L. Bradley. shelf braket, H. B. Bradley. shelf braket, H. B. Bradley. Manchines, the sectoring, G. W. Salenius. shelf braket, H. L. Bradley. and mandaging machine, H. Hardey. Mandal Margener. Margener. Mergener. Margener. Mergener. Mergener. Mergener. Mergener. Mergener. Mergener. Mergener. Mergener. Mergener. Mergener. Mergener. Mergener. Mergener. Mergener. Mergener. Mergener. Mergener. Mergener. Mergener. Mergener. Mergener. Mergener. Mergener. Mergener. Mergener. Mergener. Mergener. Mergener. Mergener. Mergener. Mergener. Mergener. Mergener. Mergener. Mergener. Mergener. Mergener. Mergener. Mergener. Mergener. Mergener. Mergener. Mergener. Mergener. Mergener. Mergener. Mergener. Mergener. Mergener. Mergener.	$\begin{array}{c} 472,332\\ 472,023\\ 472,024\\ 472,024\\ 472,024\\ 472,041\\ 472,041\\ 472,041\\ 472,042\\ 472,481\\ 472,230\\ 472,2481\\ 472,230\\ 472,2481\\ 472,2481\\ 472,2481\\ 472,2481\\ 472,2481\\ 472,2481\\ 472,2481\\ 472,2481\\ 472,2481\\ 472,2481\\ 472,2481\\ 472,2481\\ 472,2481\\ 472,2481\\ 472,2481\\ 472,2481\\ 472,2481\\ 472,2481\\ 472,2481\\ 472,2481\\ 472,2481\\ 472,2481\\ 472,2481\\ 472,2481\\ 472,2481\\ 472,2481\\ 472,2481\\ 472,2481\\ 472,2481\\ 472,2481\\ 472,2481\\ 472,2481\\ 472,2481\\ 472,2481\\ 472,2481\\ 472,2481\\ 472,2481\\ 472,2481\\ 472,2481\\ 472,2481\\ 472,2481\\ 472,2481\\ 472,2481\\ 472,2481\\ 472,2481\\ 472,2481\\ 472,2481\\ 472,2481\\ 472,2481\\ 472,2481\\ 472,2481\\ 472,2481\\ 472,2481\\ 472,2481\\ 472,2481\\ 472,2481\\ 472,2481\\ 472,2481\\ 472,2481\\ 472,2481\\ 472,2481\\ 472,2481\\ 472,2481\\ 472,2481\\ 472,2481\\ 472,2481\\ 472,2481\\ 472,2481\\ 472,2481\\ 472,2481\\ 472,2481\\ 472,2481\\ 472,2481\\ 472,2481\\ 472,2481\\ 472,2481\\ 472,2481\\ 472,2481\\ 472,2481\\ 472,2481\\ 472,2481\\ 472,2481\\ 472,2481\\ 472,2481\\ 472,2481\\ 472,2481\\ 472,2481\\ 472,2481\\ 472,2481\\ 472,2481\\ 472,2481\\ 472,2481\\ 472,2481\\ 472,2481\\ 472,2481\\ 472,2481\\ 472,2481\\ 472,2481\\ 472,2481\\ 472,2481\\ 472,2481\\ 472,2481\\ 472,2481\\ 472,2481\\ 472,2481\\ 472,2481\\ 472,2481\\ 472,2481\\ 472,2481\\ 472,2481\\ 472,2481\\ 472,2481\\ 472,2481\\ 472,2481\\ 472,2481\\ 472,2481\\ 472,2481\\ 472,2481\\ 472,2481\\ 472,2481\\ 472,2481\\ 472,2481\\ 472,2481\\ 472,2481\\ 472,2481\\ 472,2481\\ 472,2481\\ 472,2481\\ 472,2481\\ 472,2481\\ 472,2481\\ 472,2481\\ 472,2481\\ 472,2481\\ 472,2481\\ 472,2481\\ 472,2481\\ 472,2481\\ 472,2481\\ 472,2481\\ 472,2481\\ 472,2481\\ 472,2481\\ 472,2481\\ 472,2481\\ 472,2481\\ 472,2481\\ 472,2481\\ 472,2481\\ 472,2481\\ 472,2481\\ 472,2481\\ 472,2481\\ 472,2481\\ 472,2481\\ 472,2481\\ 472,2481\\ 472,2481\\ 472,2481\\ 472,2481\\ 472,2481\\ 472,2481\\ 472,2481\\ 472,2481\\ 472,2481\\ 472,2481\\ 472,2481\\ 472,2481\\ 472,2481\\ 472,2481\\ 472,2481\\ 472,2481\\ 472,2481\\ 472,2481\\ 472,2481\\ 472,2481\\ 472,2481\\ 472,2481\\ 472,2481\\ 472,2481\\ 472,2481\\ 472,2481\\ 472,2481\\ 472,2481\\ 472,2481\\ 472,2481\\ 472,2481\\ 472,2481\\ 472,2481\\ 472,2481\\ 472,2481\\ 472,2481\\ 4$
ing machine, rod and broom handle, S. H. writing machine, W. J. Barron. writing machine, C. M. Beerbower	$\begin{array}{c} 472,332\\ 472,023\\ 472,024\\ 472,024\\ 472,024\\ 472,041\\ 472,041\\ 472,041\\ 472,042\\ 472,481\\ 472,230\\ 472,2481\\ 472,230\\ 472,2481\\ 472,2481\\ 472,2481\\ 472,2481\\ 472,2481\\ 472,2481\\ 472,2481\\ 472,2481\\ 472,2481\\ 472,2481\\ 472,2481\\ 472,2481\\ 472,2481\\ 472,2481\\ 472,2481\\ 472,2481\\ 472,2481\\ 472,2481\\ 472,2481\\ 472,2481\\ 472,2481\\ 472,2481\\ 472,2481\\ 472,2481\\ 472,2481\\ 472,2481\\ 472,2481\\ 472,2481\\ 472,2481\\ 472,2481\\ 472,2481\\ 472,2481\\ 472,2481\\ 472,2481\\ 472,2481\\ 472,2481\\ 472,2481\\ 472,2481\\ 472,2481\\ 472,2481\\ 472,2481\\ 472,2481\\ 472,2481\\ 472,2481\\ 472,2481\\ 472,2481\\ 472,2481\\ 472,2481\\ 472,2481\\ 472,2481\\ 472,2481\\ 472,2481\\ 472,2481\\ 472,2481\\ 472,2481\\ 472,2481\\ 472,2481\\ 472,2481\\ 472,2481\\ 472,2481\\ 472,2481\\ 472,2481\\ 472,2481\\ 472,2481\\ 472,2481\\ 472,2481\\ 472,2481\\ 472,2481\\ 472,2481\\ 472,2481\\ 472,2481\\ 472,2481\\ 472,2481\\ 472,2481\\ 472,2481\\ 472,2481\\ 472,2481\\ 472,2481\\ 472,2481\\ 472,2481\\ 472,2481\\ 472,2481\\ 472,2481\\ 472,2481\\ 472,2481\\ 472,2481\\ 472,2481\\ 472,2481\\ 472,2481\\ 472,2481\\ 472,2481\\ 472,2481\\ 472,2481\\ 472,2481\\ 472,2481\\ 472,2481\\ 472,2481\\ 472,2481\\ 472,2481\\ 472,2481\\ 472,2481\\ 472,2481\\ 472,2481\\ 472,2481\\ 472,2481\\ 472,2481\\ 472,2481\\ 472,2481\\ 472,2481\\ 472,2481\\ 472,2481\\ 472,2481\\ 472,2481\\ 472,2481\\ 472,2481\\ 472,2481\\ 472,2481\\ 472,2481\\ 472,2481\\ 472,2481\\ 472,2481\\ 472,2481\\ 472,2481\\ 472,2481\\ 472,2481\\ 472,2481\\ 472,2481\\ 472,2481\\ 472,2481\\ 472,2481\\ 472,2481\\ 472,2481\\ 472,2481\\ 472,2481\\ 472,2481\\ 472,2481\\ 472,2481\\ 472,2481\\ 472,2481\\ 472,2481\\ 472,2481\\ 472,2481\\ 472,2481\\ 472,2481\\ 472,2481\\ 472,2481\\ 472,2481\\ 472,2481\\ 472,2481\\ 472,2481\\ 472,2481\\ 472,2481\\ 472,2481\\ 472,2481\\ 472,2481\\ 472,2481\\ 472,2481\\ 472,2481\\ 472,2481\\ 472,2481\\ 472,2481\\ 472,2481\\ 472,2481\\ 472,2481\\ 472,2481\\ 472,2481\\ 472,2481\\ 472,2481\\ 472,2481\\ 472,2481\\ 472,2481\\ 472,2481\\ 472,2481\\ 472,2481\\ 472,2481\\ 472,2481\\ 472,2481\\ 472,2481\\ 472,2481\\ 472,2481\\ 472,2481\\ 472,2481\\ 472,2481\\ 472,2481\\ 472,2481\\ 472,2481\\ 472,2481\\ 472,2481\\ 472,2481\\ 472,2481\\ 472,2481\\ 472,2481\\ 4$

#### SIGNS.

Badge, W. F. Bowen 2	1.443
Bretzel, J. Pfenninger 2	1.450
Buckle, L. B. Prahar 2	1,448
Button, A. A. Brunswick 2	
Fireplace front, W. E. Fitch 2	
Measuring instruments, case for electrical, E.	
Weston	1.446
Monument W. H. Perry 2	1.451
Monument, W. H. Perry	1,451 1,452
Weston	1,451 1,452

#### E MARKS.

Bracket. See Wire shelf bracket.	Grate, J. W. Greene 472,171	Rattan fabric, knit, E. L. Taft 472,320	
Brick kiln, W. Sercombe 472,404	Grate, fire, M. N. Forney 472,039	Recorder. See Cash recorder.	Alloy, Frictionless Metal Company 20,952
Brick machines, loading barrow for, E. New 472,138	Grate, fire, O. A. Kyser 472,058	Reel, E. J. Hill. 472,263	Boots and shoes, leather, Guthmann, Carpenter &
Brick mould sander, G. Carnell 472,334	Grubbing machine, J. Starks 472,279	Register. See Cash register. Fare register.	Telling
Bridge gate, C. Dietz 472,208	Guard. See Door guard. Snow guard.	Regulator. See Furnace regulator. Pressure	Canned vegetables and fish, Seeman Brothers 20,942
Bridge piers, method of and means for building	Gun, Acland & Holmstrom 472,244	regulator. Speed regulator. Temperature	Cement, Burham Brick, Lime and Cement Com-
and anchoring, F. E. Sickels 472,277	Gun, magazine breech-loading, A. A. Clive 472,251	regulator. Touch regulator.	pany
Bridle bit, H. S. Squier	Gun, recoil-operated magazine, R. Mallen 472,377	Rheostat, J. R. Masury 472,062	Cigars, D. L. Trujillo & Sons
Broom head, J. O. King 472,365	Gypsum, composition for retarding the solidifica-	Rocker, W. M. Boenning 472,330	Coffee, Elmenhorst & Co 20,926
Brush holder, J. R. Comman	tion of calcined, E. Watson 472,322	Roundabout, J. F. Fralinger 472,212	Complexion, preparation to beautify the, E. C.
Brushes, bridle for paint, C. Boeckh, Jr 472,425	tion of calcined, E. Watson	Roundabout, cable, J. F. Frailinger	Clay
Bucket cover, sap, J. L. Shigley	Hame, F. X. Perry	Rubber articles, manufacturing follow, E. L.	Confectionery or candies, E. F. Gavin & Co 20,939
Buffing wheel, W. W. Crooker 472,287	Hammer, magazine tack, A. T. Lewis 472,374	Perry. 472,220	Currants or similar prepared fruits or vegetables,
Buggy top, Watkins & Bayless	Handle. See Casket handle.	Rubber sandal, J. C. Hammond, Jr 472,118	cleaned, Crandall & Godley 20,938
Buildings, fire shield for, A. A. Hagen 472,479	Hanger. See Coat hanger. Eavestrough hanger. Electric wire hanger. Pipe hanger.	Ruler, roller blotter, F. M. Friestley	Dental plates and other uses, aluminum solder
Bundle carrier and shocker, R. Woods 472,155	Electric wire hanger. Pipe hanger.	Sad iron heater, S. Thomason 472,149	for, Gerard & Letord 20,929
Burglar alarm and door fastener, combined, C. K.	Harrow, C. H. Kading	Saddle, harness, J. A. Jamison	Edge tools, cutlery, and instruments and imple-
Donnell	Harrow, spring tooth, F. Van Patten 472,185	Sash fastener, Alteman & Macdonald 472,325	ments of steel for surgical, toilet, domestic,
Burner. See Gas burner. Hydrocarbon burner.	Harvester, potato, F. W. Lee 472,370	Sash fastener, J. W. Klapperich 472,364	and other purposes, Jacoby & Wester 20,953
Vapor burner.	Hay carrier, W. Louden 472,175	Sash fastener, L. C. Walker 472,088	Fertilizers, ground bone. Sharpless & Carpenter 20,932
Button, R. Liebmann 472,375 Camera. See Magazine camera. Photographic	Hay press, J. A. Hayes 472,349	Sash holder, F. Shealy, Jr	Glass bottles, jars, and other glass receptacles and
Camera. See Magazine, camera. Photographic	Hay stacking machine, S. Concannon 472,338	Sash, window, H.A. Howe 472,458	table ware, Nelson Glass Company 20,931
camer.	Heater. See Sad iron heater. Water heater.	Saw filing and setting machine, E. Christensen 472.031	Gloves, Ormes, Upsdale & Co 20,922
Can heading machine, B. Adriance 472,284	Heating and ventilating apparatus, C. D. Howard 472,054	Scaffold, H. L. Clark 472,160	Hair restorative consisting of a natural white oil,
Can screw and faucet, H. F. Bartlett 472,157	Heating and ventilating apparatus, C. D. Howard 472,054 Heel burnishing machine, F. Molloy	Scarold, W. J. Sankey. 472,160 Scafold, W. J. Sankey. 472,161 Scafold, I. Smith. 472,106 Scafold, I. Smith. 472,406 Scrubber and mog head, combined, E. F. Rowe. 472,486	White Rock Oil Co
Car coupling, A. J. Allen. 472.245	Heel plate and ice creeper, W. Rosenfield 472,396	Scaffold, I. Smith 472,406	Hair tonic, W. B. Logan
Car coupling T. J. & J. Baylor 472,328	Heel plate attaching machine, W. Rosenfield 472,397	Scrubber and mop head, combined, E. F. Rowe 472,486	Hooks and eyes for garments, Richardson & De
Car coupling, F. R. Brown	Heel plate attaching machine, W. Rosenfield 472,397 Hinge, F. W. Loring		
Car counting H A Frantz 479 900	Hinge loop $G$ L Loomia $472.493$	Sewing machine, E. Calm 472,333	Lard, E. Godel & Sons
Car coupling, S. P. Heath	Hinge, mirror, W. P. Tarbell 472,409	Sewing machine, Willcox & Borton	Lard, E. Godel & Sons
Car coupling, J. H. Langschmidt	Holder. See Book holder. Book or sheet music	Sewing machines for stitching buttonholes, J. T.	Medical composition for removing fungus growths
Car coupling, G. W. Powell 472,509	holder. Brush holder. Carbon holder. Cuff	Hogan	from the jaws and bones of animals and warts
Car coupling, T. L. Rivers	nolder. Ladel nolder. Pillow sham nolder.	Sewing machine loop taker, J. A. Russell	from persons, G. R. Wrage
Car coupling, J. H. Wilson	Sash holder.	Sewing machine needle, Willcox & Borton 472,096	from persons, G. R. Wrage
Car. exhibition. M. Leak	Hook. See Fall hook. Whiffletree hook.	Sewing machine, overedge, J. G. Greene	ing Company 20,936
Car, freight, J. M. Burton 472,158	Hoop fastener, W. F. Robertson 472,142	Sewing machine ruffling mechanism, O. M. Cham-	ng Company
Car, brake and heating system for railway, 472,425 Bargs & Ward. 472,424	Horseshoe, C. Hammelmann 472,262	berlain	Company
Cars, brake and heating system for railway,	Hose coupling, C. Christy, Jr 472,471	Sewing machine tension apparatus, Willcox &	Paper for printing and lining strawboards used in
Bangs & Waite 472.424	Hose coupling, E. & A. Draudt 472,342	Borton	making boxes. W. H. Parsons & Co
Cars. center plate for logging. Todd & Anderson 4(2.15)	HOL AIF IUTUACE, M. KOEDIEF 472.219	Shafts, dust proof bearing for, T. A. Edison 472,288	Polish for wood and metal work, Manley & Tur-
Cars, chock block for logging, Todd & Anderson 472,152	Hydrocarbon burner, M. E. Ray 472,226	Snaper, reversible universal, M. Morton 472,001	ner
Cars safety attachment for street P. S. Town-	Hydrocarbon burner (+ H Scott	Shears. See Metal shears.	Remedies, neuralgic, C. H. Sagar
send. 472,194 Carbon holder, H. Howard	Ice, can for the manufacture of, A. Smith 472.407	Sheet metal and wire cutting tool, W. H. Flinn 472,210	Remedy against blood poisoning, D. A. Chippinger 20,951 Remedy for rheumatism, J. J. Winsor
Carbon holder, H. Howard 472,055	Indicator. See Electrical indicator. Station indi-	Sheet metal articles, enameling, H. Claus 472,033	Remedy for rheumatism, J. J. Winsor 20,649
Carpet button, stair, A. A. Cardwell 472.250	cator.	Shelf adjustable store C. Baum 472.469	Salves, ointments, or liniments, and cough mix-
Carpet fabric, ingrain, G. H. Harvey 472,215	T-A-toble tube T T Dhelms (70.407		
Carpet stretcher, Arnold & Babcock 472,204	100818DIE LUDE, L. J. FDEIDS 4(2.48)	Shelf support, F. Gibbs	ture, F. B. Scheirer
Carber Stretcher, Arnold & Daucock	Inhaler, C. D. McGrath	Shelf, adjustable store, C. Baum	ture, F. B. Scheirer
Carpet stretcher, L. Coffman	Inhaler, C. D. McGrath	Sheller. See Corn sheller. Shoe float or rasp. A. D. & H. E. Goodell	ture, F. B. Scheirer
Carpet stretcher, L. Coffman	Inhaler, C. D. McGrath. Inhaler, J. M. Van Orden. Insecticides, device for applying, M. A. Hawley. 472,456	Sheeller. See Corn sheller. Shoe float or rasp, A. D. & H. E. Goodell	ture, F. B. Scheirer
Carpet stretcher, L. Coffman	Inhaler, C. D. McGrath	Sheller.         See Corn sheller.           Shoe float or rasp, A. D. & H. E. Goodell	ture, F. B. Scheiter
Carpet stretcher, L. Coffman	Inhaler, C. D. McGrath	Sheiler.       Shoe float or rasp. A. D. & H. E. Goodell.       472.259         Shoe treeing machine, Copeland & Crisp.       472.088         Shoulder brace, J. Town.       472.088         Sizn. street.IM. Hofheimer.       472.080	ture, F. B. Scheirer. 20,924 Soap, harness, Capitol Manufacturing Company. 20,946 Starch for laundry or food purposes, preparation of, National Starch Manufacturing Company. 20,943 Suet or beef fat and cotton seed oil for cooking purposes, compound of R. B. B. Brown 20,944
Carpet stretcher, L. Coffman	Inhaler, C. D. McGrath	Sheiler.       Shee foot or rasp. A. D. & H. E. Goodell	ture, F. B. Scheiter
Carpet stretcher, L. Coffman	Inhaler, C. D. McGrath	Sheiler.       See Goart sheller.       472,259         Shoe foat or rasp. A. D. & H. E. Goodell.       472,059         Shoe treeing machine, Copeland & Crisp.       472,086         Sign, street, M. Hofheimer.       472,065         Signal. See Fog signal.       472,050         Signal. J. T. Hambay.       472,469	ture, F. B. Scheirer. 20,924 Soap, harness, Capitol Manufacturing Company 20,946 Starch for laundry or food purposes, preparation of, National Starch Manufacturing Company 20,943 Suet or beef fat and cotton seed oil for cooking purposes, compound of, R. B. Brown 20,944 Toilet wash for the complexion, F. A. Jones
Carpet stretcher, L. Coffman	Inhaler, C. D. McGrath	Sheiler.       See Corn sheller.       472,259         Shoe foat or rasp. A. D. & H. E. Goodell.       472,059         Shou treeing machine, Copeland & Crisp.       472,086         Shoulder brace, J. Town.       472,086         Signal, street, M. Hofbeimer.       472,050         Signal, J. T. Hambay.       472,050         Sipnal, J. T. Hambay.       472,050         Sipnal, J. T. Hombay.       472,050	ture, F. B. Scheirer. 20,924 Soap, harness, Capitol Manufacturing Company 20,946 Starch for laundry or food purposes, preparation of, National Starch Manufacturing Company 20,943 Suet or beef fat and cotton seed oil for cooking purposes, compound of R. B. B. Brown 20,944
Carpet stretcher, L. Coffman	Inhaler, C. D. McGrath	Sheiler.       See Corn sheller.       472,259         Shoe foat or rasp. A. D. & H. E. Goodell.       472,059         Shou treeing machine, Copeland & Crisp.       472,086         Shoulder brace, J. Town.       472,086         Signal, street, M. Hofbeimer.       472,050         Signal, J. T. Hambay.       472,050         Sipnal, J. T. Hambay.       472,050         Sipnal, J. T. Hombay.       472,050	ture, F. B. Scheirer. 20,924 Soap, harness, Capitol Manufacturing Company. 20,946 Starch for laundry or food purposes, preparation of, National Starch Manufacturing Company. 20,943 Suet or beef fat and cotton seed oil for cooking purposes, compound of, R. B. Brown. 20,944 Toilet wash for the complexion, F. A. Jones. 20,944 Wines and whiskies, bottled, C. F. Bode. 20,945
Carpet stretcher, L. Coffman	Inhaler, C. D. McGrath	Sheiler.       See Corn sheller.       472,259         Shoe foat or rasp. A. D. & H. E. Goodell.       472,059         Shou treeing machine, Copeland & Crisp.       472,086         Shoulder brace, J. Town.       472,086         Signal, street, M. Hofbeimer.       472,050         Signal, J. T. Hambay.       472,050         Sipnal, J. T. Hambay.       472,050         Sipnal, J. T. Hombay.       472,050	ture, F. B. Scheirer. 20,924 Soap, harness, Capitol Manufacturing Company. 20,946 Starch for laundry or food purposes, preparation of, National Starch Manufacturing Company. 20,943 Suet or beef fat and cotton seed oil for cooking purposes, compound of, R. B. Brown. 20,944 Toilet wash for the complexion, F. A. Jones. 20,944 Wines and whiskies, bottled, C. F. Bode. 20,945
Carpet stretcher, L. Coffman	Inhaler, C. D. McGrath	Sheiler.       See Corn sheller.       472,259         Shoe foat or rasp. A. D. & H. E. Goodell.       472,059         Shou treeing machine, Copeland & Crisp.       472,086         Shoulder brace, J. Town.       472,086         Signal, street, M. Hofbeimer.       472,050         Signal, J. T. Hambay.       472,050         Sipnal, J. T. Hambay.       472,050         Sipnal, J. T. Hombay.       472,050	ture, F. B. Scheiter. 20,924 Soap, Barness, Capitol Manufacturing Company 20,946 Starch for laundry or food purposes, preparation of, National Starch Manufacturing Company 20,943 Suet or beef fat and cotton seed oil for cooking purposes, compound of, R. B. Brown. 20,944 Toilet wash for the complexion, F. A. Jones. 20,921 Wines and whiskies, bottled, C. F. Bode. 20,945 Wool dress goods, F. Arnold. 20,925
Carpet stretcher, L. Coffman	Inhaler, C. D. McGrath	Sheiler.       See Corn sheller.       472,259         Shoe to rasp, A. D. & H. E. Goodell.       472,108         Shoulder brace, J. Town.       472,086         Signal, street, M. Hofheimer.       472,086         Signal, See Fog signal.       472,086         Sink connection, F. Goss.       472,045         Sink connection, F. Goss.       472,045         Small arms, front sight in, E. O. C. Ord.       472,029         Snow guard, Houghton & Barker.       472,029         Soap fixture, toilet, G. A. Schmidt.       472,235	ture, F. B. Scheirer. 20,924 Soap, harness, Capitol Manufacturing Company 20,946 Starch for laundry or food purposes, preparation of, National Starch Manufacturing Company 20,943 Suet or beef fat and cotton seed oil for cooking purposes, compound of, R. B. Brown
Carpet stretcher, L. Coffman	Inhaler, C. D. McGrath	Sheller.       See Corn sheller.       472,259         Shoe foat or rasp.       A. D. & H. E. Goodell.       472,050         Shoulder brace, J. Town.       472,066       50         Sign, street, M. Hofheimer.       472,050       50         Signal.       50       60       72,050         Signal.       472,050       50       72,050         Signal.       472,050       72,050       72,050         Signal.       472,050       72,050       72,050         Signal.       472,050       72,050       72,050         Sink connection, F. Goss.       472,050       72,050         Snow guard, Houghton & Barker.       472,053       72,053         Snow guard, Houghton & Barker.       472,053       72,053         Soap fixture, toilet, G. A. Schmidt.       472,050       72,256	ture, F. B. Scheirer. 20,924 Soap, harness, Capitol Manufacturing Company. 20,926 Starch for laundry or food purposes, preparation of, National Starch Manufacturing Company. 20,943 Suet or beef fat and cotton seed oil for cooking purposes, compound of, R. B. Brown. 20,944 Tollet wash for the complexion, F. A. Jones. 20,921 Wines and whiskies, bothed, C. F. Bode. 20,924 Wool dress goods, F. Arnold. 20,925 A printed copy of the specification and drawing of any patent in the foregoing list, or any patent in print
Carpet stretcher, L. Coffman	Inhaler, C. D. McGrath.       472,176         Inhaler, J. M. Van Orden.       472,238         Insecticides, device for applying, M. A. Hawley.       472,238         Insulating electric wires, compound for, L. Hill.       472,352         Jar. See Fruit jar.       Joint.         Joint. See Brick kin.       472,150         Kiln. See Brick kin.       Knife.         Knife. See Pocket knife.       472,194         Minting machine, circular, A. T. & W. L. Catholic and the cont.       472,194         Label holder. H. F. Bente.       472,269	Sheller.       See Corn sheller.       472,259         Shoe foat or rasp. A. D. & H. E. Goodell.       472,050         Shoulder brace, J. Town.       472,086         Sign, street, M. Hofheimer.       472,050         Signal.       472,050         Signal.       472,050         Signal.       472,050         Signal.       472,050         Signal.       472,050         Signal.       472,045         Sink connection, F. Goss.       472,043         Strlight, watertight, A. Danzer.       472,433         Snaw guard, Houghton & Barker.       472,238         Soap fixture, toilet, G. A. Schmidt.       472,236	ture, F. B. Scheirer
Carpet stretcher, L. Coffman	Inhaler, C. D. McGrath	Sheiler.         See Corn sheller.         472,259           Shoe to rasp, A. D. & H. E. Goodell.         472,050           Shoulder brace, J. Town.         472,086           Signal, street, M. Hotheimer.         472,050           Signal, See Fog signal.         472,050           Signal, J. T. Hambay.         472,050           Sirlai, J. T. Hambay.         472,050           Sink connection, F. Goss.         472,045           Skrlight, watertight, A. Danzer.         472,053           Snow guard, Houghton & Barker.         472,039           Sole G. F. Hall.         472,239           Sole, G. F. Hall.         472,214           Sole trimming machine, S. Ross.         472,214           Sole dtrimming machine, S. Ross.         472,314	ture, F. B. Scheirer. 20,924 Soap, harness, Capitol Manufacturing Company. 20,926 Starch for laundry or food purposes, preparation of, National Starch Manufacturing Company. 20,943 Suet or beef fat and cotton seed oil for cooking purposes, compound of, R. B. Brown. 20,944 Toilet wash for the complexion, F. A. Jones. 20,944 Wines and whiskies, bottled, C. F. Bode. 20,945 Wool dress goods, F. Arnold. 20,925 A printed copy of the specification and drawing of any patent in the foregoing list, or any patent in print issued since 1863, will be furnished from this office for 26 cents. In ordering please state the name and number
Carpet stretcher, L. Coffman	Inhaler, C. D. McGrath.       472,176         Inhaler, J. M. Van Orden.       472,238         Insecticides, device for applying, M. A. Hawley.       472,238         Insecticides, device for applying, M. A. Hawley.       472,832         Jar. See Fruit jar.       Joint.         Joint. See Brick kin.       472,150         Kiln. See Brick kin.       472,150         Kiln. See Brick kin.       472,194         Knife cleaning and flouring device, J. H. Mitch-       472,194         Knifteing machine, circular, A. T. & W. L. Cath-       472,094         Label holder, H. F. Bente.       472,286         Label holder, H. J. Small.       472,278         Label holder, H. J. Small.       472,789	Sheiler.         See Corn sheller.         472,259           Shoe to rasp, A. D. & H. E. Goodell.         472,050           Shoulder brace, J. Town.         472,086           Signal, street, M. Hotheimer.         472,050           Signal, See Fog signal.         472,050           Signal, J. T. Hambay.         472,050           Sirlai, J. T. Hambay.         472,050           Sink connection, F. Goss.         472,045           Skrlight, watertight, A. Danzer.         472,053           Snow guard, Houghton & Barker.         472,039           Sole G. F. Hall.         472,239           Sole, G. F. Hall.         472,214           Sole trimming machine, S. Ross.         472,214           Sole dtrimming machine, S. Ross.         472,314	ture, F. B. Scheiter
Carpet stretcher, L. Coffman	Inhaler, C. D. McGrath.       472,176         Inhaler, J. M. Van Orden.       472,238         Insecticides, device for applying, M. A. Hawley.       472,238         Insecticides, device for applying, M. A. Hawley.       472,832         Jar. See Fruit jar.       Joint.         Joint. See Brick kin.       472,150         Kiln. See Brick kin.       472,150         Kiln. See Brick kin.       472,194         Knife cleaning and flouring device, J. H. Mitch-       472,194         Knifteing machine, circular, A. T. & W. L. Cath-       472,094         Label holder, H. F. Bente.       472,286         Label holder, H. J. Small.       472,278         Label holder, H. J. Small.       472,789	Sheiler.         See Corn sheller.         472,259           Shoe to rasp, A. D. & H. E. Goodell.         472,050           Shoulder brace, J. Town.         472,086           Signal, street, M. Hotheimer.         472,050           Signal, See Fog signal.         472,050           Signal, J. T. Hambay.         472,050           Sirlai, J. T. Hambay.         472,050           Sink connection, F. Goss.         472,045           Skrlight, watertight, A. Danzer.         472,053           Snow guard, Houghton & Barker.         472,039           Sole G. F. Hall.         472,239           Sole, G. F. Hall.         472,214           Sole trimming machine, S. Ross.         472,214           Sole dtrimming machine, S. Ross.         472,314	ture, F. B. Scheiter
Carpet stretcher, L. Coffman	Inhaler, C. D. McGrath.       472,176         Inhaler, J. M. Van Orden.       472,238         Inscitting electric wires, compound for, L. Hill.       472,232         Jar. See Fruit jar.       Joint.         Joint. See Brick kin.       472,150         Kiln. See Brick kin.       472,150         Knife cleaning and flouring device, J. H. Mitchell       472,194         ell       472,194         Knitting machine, circular, A. T. & W. L. Cathell       472,202         Label holder, H. F. Bente.       472,202         Label holder, H. J. Small.       472,276         Label holder, H. J. Small.       472,276         Label holder, H. J. Small.       472,276         Label holder, H. J. Small.       472,278         Label and thene, E. H. Roberts.       472,178         Label and thene, E. M. Roberts.       472,178         Ladder and troning board holder, combined step.       472,178         Ladder, E. L. Ripp.       472,178         Ladder and troning board holder, combined step.       472,141	Sheiler.         See Corn sheller.         472,259           Shoe to rasp, A. D. & H. E. Goodell.         472,050           Shoulder brace, J. Town.         472,086           Signal, street, M. Hotheimer.         472,050           Signal, See Fog signal.         472,050           Signal, J. T. Hambay.         472,050           Sirlai, J. T. Hambay.         472,050           Sink connection, F. Goss.         472,045           Skrlight, watertight, A. Danzer.         472,053           Snow guard, Houghton & Barker.         472,039           Sole G. F. Hall.         472,239           Sole, G. F. Hall.         472,214           Sole trimming machine, S. Ross.         472,214           Sole dtrimming machine, S. Ross.         472,314	ture, F. B. Scheirer. 20,924 Soap, harness, Capitol Manufacturing Company. 20,926 Starch for laundry or food purposes, preparation of, National Starch Manufacturing Company. 20,943 Suet or beef fat and cotton seed oil for cooking purposes, compound of, R. B. Brown. 20,944 Toilet wash for the complexion, F. A. Jones. 20,921 Wines and whiskies, bottled, C. F. Bode. 20,945 Wool dress goods, F. Arnold. 20,927 A printed copy of the specification and drawing of any patent in the foregoing list, or any patent in print issued since 1863, will be furnished from this office for 25 cents. In ordering please state the name and number of the patent desired, and remit to Munn & Co., 361 Broadway, New York.
Carpet stretcher, L. Coffman	Inhaler, C. D. McGrath.       472,176         Inhaler, J. M. Van Orden.       472,238         Inscitting electric wires, compound for, L. Hill.       472,232         Jar. See Fruit jar.       Joint.         Joint. See Brick kin.       472,150         Kiln. See Brick kin.       472,150         Knife cleaning and flouring device, J. H. Mitchell       472,194         ell       472,194         Knitting machine, circular, A. T. & W. L. Cathell       472,202         Label holder, H. F. Bente.       472,202         Label holder, H. J. Small.       472,276         Label holder, H. J. Small.       472,276         Label holder, H. J. Small.       472,276         Label holder, H. J. Small.       472,278         Label and thene, E. H. Roberts.       472,178         Label and thene, E. M. Roberts.       472,178         Ladder and troning board holder, combined step.       472,178         Ladder, E. L. Ripp.       472,178         Ladder and troning board holder, combined step.       472,141	Sheller.       See Corn sheller.       472,259         Shoe to resp. A. D. & H. E. Goodell.       472,108         Shoulder brace, J. Town.       472,086         Signal, street, M. Hofbeimer.       472,050         Signal, See Fog signal.       472,050         Signal, J. T. Hambay.       472,050         Sink connection, F. Goss.       472,050         Sink connection, F. Goss.       472,050         Sonow guard, Houghton & Barker.       472,050         Sonow guard, Houghton & Barker.       472,250         Sole G.F. Hall.       472,250         Spedict rimming machine, S. Ross.       472,250         Spedict rimming machine, S. Ross.       472,250         Spindle lubricator, R. B. Parker.       472,250         Spindle lubricator, R. B. Parker.       472,250         Spindle lubricator, R. B. Parker.       472,355         Spindle lubricator, M. B. J. Hoffman.       472,355         Spindle lubricator, J. J. Hoffman.       472,355         Spindle lubricator, M. B. J. Angelson.       472,254         Spinning machiner, J. J. Hoffman.       472,355         Spinning machiner, J. J. Hoffman.       472,355         Spinning machiner, J. J. Hoffman.       472,355         Spinning machiner, J. J. Hoffman.       472,355	ture, F. B. Scheiter
Carpet stretcher, L. Coffman	Inhaler, C. D. McGrath.       472,176         Inhaler, J. M. Van Orden.       472,238         Insecticides, device for applying, M. A. Hawley.       472,236         Insulating electric wires, compound for, L. Hill.       472,236         Jar. See Fruit jar.       Joint.         Joint. See Brick kin.       472,150         Kiln. See Brick kin.       472,194         Knife cleaning and flouring device, J. H. Mitchell       472,202         eart.       472,029         Label holder, H. F. Bente.       472,202         Label holder, H. J. Small.       472,203         Ladet stener, shoe, E. H. Roberts.       472,203         Ladder, E. L. Ripp.       472,194         W. H. Lisb.       472,078         Ladder and ironing board holder, combined step,       472,478         Lame during board holder, J. Shoemaker.       472,478	Sheller.       See Corn sheller.       472,259         Shoe to resp. A. D. & H. E. Goodell.       472,108         Shoulder brace, J. Town.       472,086         Signal, street, M. Hofbeimer.       472,050         Signal, See Fog signal.       472,050         Signal, J. T. Hambay.       472,050         Sink connection, F. Goss.       472,050         Sink connection, F. Goss.       472,050         Sonow guard, Houghton & Barker.       472,050         Sonow guard, Houghton & Barker.       472,250         Sole G.F. Hall.       472,250         Spedict rimming machine, S. Ross.       472,250         Spedict rimming machine, S. Ross.       472,250         Spindle lubricator, R. B. Parker.       472,250         Spindle lubricator, R. B. Parker.       472,250         Spindle lubricator, R. B. Parker.       472,355         Spindle lubricator, M. B. J. Hoffman.       472,355         Spindle lubricator, J. J. Hoffman.       472,355         Spindle lubricator, M. B. J. Angelson.       472,254         Spinning machiner, J. J. Hoffman.       472,355         Spinning machiner, J. J. Hoffman.       472,355         Spinning machiner, J. J. Hoffman.       472,355         Spinning machiner, J. J. Hoffman.       472,355	ture, F. B. Scheirer. 20,924 Soap, harness, Capitol Manufacturing Company. 20,946 Starch for laundry or food purposes, preparation of, National Starch Manufacturing Company. 20,943 Suet or beef fat and cotton seed oil for cooking purposes, compound of, R. B. Brown. 20,944 Toilet wash for the complexion, F. A. Jones. 20,944 Wool dress goods, F. Arnold. 20,945 Wool dress goods, F. Arnold. 20,927 A printed copy of the specification and drawing of any patent in the foregoing list, or any patent in print issued since 1863, will be furnished from this office for 25 cents. In ordering please state the name and number of the patent desired, and remit to Munn & Co., 361 Broadway, New York. Canadian patents may now be obtained by the in- ventors for any of the inventions named in the fore- going list, provided they aresimple at a cost of \$40 each.
Carpet stretcher, L. Coffman	Inhaler, C. D. McGrath.       472,176         Inhaler, J. M. Van Orden.       472,238         Insecticides, device for applying, M. A. Hawley.       472,236         Insulating electric wires, compound for, L. Hill.       472,236         Jar. See Fruit jar.       Joint.         Joint. See Brick kin.       472,150         Kiln. See Brick kin.       472,194         Knife cleaning and flouring device, J. H. Mitchell       472,202         eart.       472,029         Label holder, H. F. Bente.       472,202         Label holder, H. J. Small.       472,203         Ladet stener, shoe, E. H. Roberts.       472,203         Ladder, E. L. Ripp.       472,194         W. H. Lisb.       472,078         Ladder and ironing board holder, combined step,       472,478         Lame during board holder, J. Shoemaker.       472,478	Sheller.       See Corn sheller.       472,259         Shoe treeing machine, Copeland & Crisp.       472,108         Shoulder brace, J. Town.       472,086         Signal, street, M. Hofbeimer.       472,059         Signal, See Fog signal.       472,050         Signal, J. T. Hambay.       472,050         Sink connection, F. Goss.       472,050         Sink connection, F. Goss.       472,050         Sink connection, F. Goss.       472,050         Song firture, toilet, G. A. Schmidt.       472,050         Sole G. F. Hall.       472,253         Sole G. F. Hall.       472,253         Spedict trimming machine, S. Ross.       472,254         Spindie lubricator, R. B. Parker.       472,355         Spindie lubricator, R. B. Parker.       472,355         Spindie lubricator, J. M. Nelson.       472,221         Station indicator, J. M. Nelson.       472,221         Steam generator, C. D. Mosher.       472,236         Steam generator, C. D. Mosher.       472,236	ture, F. B. Scheiter
Carpet stretcher, L. Coffman	Inhaler, C. D. McGrath.       472,176         Inhaler, J. M. Van Orden.       472,238         Insecticides, device for applying, M. A. Hawley.       472,236         Insulating electric wires, compound for, L. Hill.       472,236         Jar. See Fruit jar.       Joint.         Joint. See Brick kin.       472,150         Kiln. See Brick kin.       472,194         Knife cleaning and flouring device, J. H. Mitchell       472,202         eart.       472,029         Label holder, H. F. Bente.       472,202         Label holder, H. J. Small.       472,203         Ladet stener, shoe, E. H. Roberts.       472,203         Ladder, E. L. Ripp.       472,194         W. H. Lisb.       472,078         Ladder and ironing board holder, combined step,       472,478         Lame during board holder, J. Shoemaker.       472,478	Sheller.       See Corn sheller.       472,259         Shoe to ar rasp. A. D. & H. E. Goodell.       472,108         Shoulder brace, J. Town.       472,086         Signal, street, M. Hofheimer.       472,080         Signal, See Fog signal.       472,080         Signal, J. T. Hambay.       472,080         Sink connection, F. Goss.       472,045         Sink connection, F. Goss.       472,050         Soap farture, toilet, A. Danzer.       472,250         Soap farture, toilet, G. A. Schmidt.       472,250         Sole trimming machine, S. Ross.       472,250         Spinaling machiner, J. F. Foss.       472,250         Spode faction indicator, J. M. Nelson.       472,250         Station indicator, J. M. Nelson.       472,250         Steam separator, C. D. Mosher.       472,306         Steam separator, C. D. Mosher.       472,306	ture, F. B. Scheirer. 20,924 Soap, harness, Capitol Manufacturing Company. 20,946 Starch for laundry or food purposes, preparation of, National Starch Manufacturing Company. 20,943 Suet or beef fat and cotton seed oil for cooking purposes, compound of, R. B. Brown. 20,944 Toilet wash for the complexion, F. A. Jones. 20,944 Wines and whiskies, bottled, C. F. Bode. 20,945 Wool dress goods, F. Arnold. 20,925 A printed copy of the specification and drawing of any patent in the foregoing list, or any patent in print issued since 1863, will be furnished from this office for 22 cents. In ordering please state the name and number of the patent desired, and remit to Munn & Co., 361 Broadway, New York. Canadian patents may now be obtained by the in- ventors for any of the inventions named in the fore- going list, provided they are simple at a cost of \$40 each. If complicated the cost will be a little more. For full instructions address Munn & Co., 361
Carpet stretcher, L. Coffman	Inhaler, C. D. McGrath.       472,176         Inhaler, J. M. Van Orden.       472,238         Inscitting electric wires, compound for, L. Hill.       472,232         Jar. See Fruit jar.       Joint.         Joint. See Brick kin.       472,150         Kiln. See Brick kin.       472,150         Knife cleaning and flouring device, J. H. Mitchell       472,194         ell       472,194         Knitting machine, circular, A. T. & W. L. Cathell       472,202         Label holder, H. F. Bente.       472,202         Label holder, H. J. Small.       472,276         Label holder, H. J. Small.       472,276         Label holder, H. J. Small.       472,276         Label holder, H. J. Small.       472,278         Label and thene, E. H. Roberts.       472,178         Label and thene, E. M. Roberts.       472,178         Ladder and troning board holder, combined step.       472,178         Ladder, E. L. Ripp.       472,178         Ladder and troning board holder, combined step.       472,141	Sheller.       See Corn sheller.       472,259         Shoe treeing machine, Copeland & Crisp.       472,108         Shoulder brace, J. Town.       472,086         Signal, street, M. Hofbeimer.       472,059         Signal, See Fog signal.       472,050         Signal, J. T. Hambay.       472,050         Sink connection, F. Goss.       472,050         Sink connection, F. Goss.       472,050         Sink connection, F. Goss.       472,050         Song firture, toilet, G. A. Schmidt.       472,050         Sole G. F. Hall.       472,253         Sole G. F. Hall.       472,253         Spedict trimming machine, S. Ross.       472,254         Spindie lubricator, R. B. Parker.       472,355         Spindie lubricator, R. B. Parker.       472,355         Spindie lubricator, J. M. Nelson.       472,221         Station indicator, J. M. Nelson.       472,221         Steam generator, C. D. Mosher.       472,236         Steam generator, C. D. Mosher.       472,236	ture, F. B. Scheirer. 20,924 Soap, harness, Capitol Manufacturing Company. 20,946 Starch for laundry or food purposes, preparation of, National Starch Manufacturing Company. 20,943 Suet or beef fat and cotton seed oil for cooking purposes, compound of, R. B. Brown. 20,944 Toilet wash for the complexion, F. A. Jones. 20,944 Wines and whiskies, bottled, C. F. Bode. 20,945 Wool dress goods, F. Arnold. 20,925 A printed copy of the specification and drawing of any patent in the foregoing list, or any patent in print issued since 1863, will be furnished from this office for 22 cents. In ordering please state the name and number of the patent desired, and remit to Munn & Co., 361 Broadway, New York. Canadian patents may now be obtained by the in- ventors for any of the inventions named in the fore- going list, provided they are simple at a cost of \$40 each. If complicated the cost will be a little more. For full instructions address Munn & Co., 361

#### Advertisements.

Inside Page, each insertion - - 75 cents a line Back Page, each insertion - - - - \$1.00 a line The above are charges per agate line - about eight words per line. This notice shows the width of the line and is set in agate type. Engravings may bead adver-tisements at the same rate per agate line, by measure-ment, as the letter press. Advertisements must be received at Publication Office as early as Thursday morning to appear in the following week's issue.



FOR LEASE-THE MIDDLEBROOK GRANITE Quartles, at Middlebrook, Mo., operated for the past 10 years by the Syenite Granite Co., of this State, will be leased for ten years from June 10th, 1832. They are the largest and finest quarries in the West, con-taining the well-known red granite so extensively used in many of the finest buildings, monuments, bridges, etc., in the country. Sealed proposals will be received and opened at noon. on June 1st next, for a ten year lease of the property. This Company reserves the right to reject any and all bids. You are cordially in-vited to inspect the property. Vited to inspect the property. IRON MOUNTAIN CO., Gay Building, St. Louis, Mo.



Lightning and Green River Screw Plates. Tap Wrenches, Bolt Cutters, Hand and Power Drilling Machines, Punching Presses, and other Labor Saving Tools. WILEY & RUSSELL MFG. CO., Greenfield, Mass. Send for New Catalogue.

Perfect Newspaper File The Koch Patent File, for preserving Newspapers, Mag-azines, and Pamphlets, has been recently improved and price reduced. Subscribers to the SCIENTIFIC AMERI-CAN and SCIENTIFIC AMERICAN SUPPLEMENT can be supplied for the low price of \$1.50 by mail, or \$1.25 at the office of this paper. Heavy board sides; inscription SCIENTIFIC AMERICAN" in gilt. Necessary for every one who where to preserve the paper. Address MUNN & CO., Publishers SCIENTIFIC AMERICAN,



MAGNETISM.—A PAPER BY B. S. Giles, giving a resume of the work which recent experi-mentalists have done, and discussing the theories that have been advanced to account for the phenomena ob-served. Contained in SCIENTIFIC AMERICAN SUPPLE-MENT, NO. 834. Price 10 cents. To be had at this office and from all newsdealers.



## Scientific American.



#### THE

#### FUTURE "WORLD'S HIGHWAY." By T. GRAHAM GRIBBLE, C.E.

eep-water ship canal linking the Great Lakes and the Ocean. Setting forth graphically the whole broad

#### DO WATERWAYS BENEFIT **RAILWAYS**?

By LEWIS M. HAUPT, M. AM. SOC. C.E. Disclosing some historic information as to the develo opment of the great Pennsylvania Railroad.

#### EVILS OF

MUNICIPAL GOVERNMENT. By WILLIAM NELSON BLACK.

### **OTHER FEATURES.**

"WORTHLESS GOVERNMENT ENGINEERING." "PROSPECT PARK, BROOKLYN." "NEW YORK TRADE SCHOOLS." "THE ART OF INVENTION." "PESSIMISM OF MODERN ARCHITECTURE." "TESTING GUNS AT SANDY HOOK." "BUILDING A GREAT RAILROAD." "PUBLIC ORE-SAMPLING WORKS." A COMPLETE INDEX OF ALL CURRENT TECHNICAL LITERATURE.

## APRIL. The Engineering Magazine

25 cents a number: \$3.00 a year. Newstands or by mall. Send ten cents for a sample copy, and mention SCIEN-TIFIC AMERICAN.

World Building, New York, U. S. A.



MESSRS. MUNN & CO., in connection with the publication of the SCIENTIFIC AMERICAN, continue to examine improve-ments, and to act as Solicitors of Patents for Inventors. In this line of business they have bad forting for guars' properties of the programmed and forting for the prosecution of Aptient Drawings. Specifications, and the states, Canada, and Foreign Countries. Messrs. Munn & Co. also attend to the programmed countries of the United States, Canada, and Foreign Countries. Messrs. Munn & Co. also attend to the programmed countries of the properties to the states of the programmed countries of the states and the programmed countries. Messrs. Munn & Co. also attend to the programmed countries of the states, constrained the special care and prompt-ness, on very reasonable terms. A pamplet sent free of charge, on application, con-taining full information about Patents and how to pro-cure them; directions concerning Labels, Copyributs, Designs, Patents, Appeals, Reissues, Infringements, Assignments, Rejected Cases. Hints on the sale of Patents, etc. . We also send, free of charge, a Synonsis of Foreign Pa-

Patents, etc. We also send, free of charge, a Synopsis of Foreign Pa-tent Laws, showing the cost and method of securing Patents in all the principal countries of the world.

MUNN & CO., Solicitors of Patents,

**361 Broadway, New York.** BRANCH OFFICES.—No. 622 and 624 F Street, Pa-cific Building, near 7th Street, Washington, D. C.

BEATTY Pianes, \$175, Organs, \$48. Want Agents. Cat'g free. Dan'l F. Beatty, Wash'ton, N.J.



IS THE BEST IN MARKET. Simple of Manipulation. Plates or Films are used. The Shutter is always set.

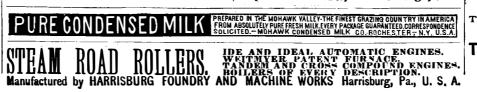
ý


### PRICE \$18.00.

Send for Catalogue and copy of Modern Photography.

WE MAKE ALL KINDS OF CAMERAS.

ROCHESTER OPTICAL COMPANY, 14 S. Water St., ROOHESTER, N. Y.





April 16, 1892.]

A Great Repository of Practical and Scientific Information.

One of the Fullest, Freshest, and Most Valuable Handbook of the Age. Indispensable to Every Practical Man.

Price \$2.00. Free of Postage to any Address in the World.

The Techno-Chemical Receipt Book: Containing Several Thousand Receipts overing the formation of the several Thousand Receipts over the formation of the several theory of the formation of the formation of the several theory of the formation of the formation of the several theory of the formation of the several formation of the several distance of the formation of the several of the formation of the several several of the formation of the several deficient of the several of the several distance of the several distance of the formation of the several distance of the the several of the several distance of the formation of the several distance of the formation of the several distance of the several distance of the formation of the several distance of the several distance of the formation of the several distance of the several distance of the formation of the several distance of the several distance of the formation of the several distance of the several distance of the formation of the several distance of the several distance of the formation of the several distance of the several distance of the formation of the several distance of the several distance of the several distance of the formation of the several distance of the several distance of the formation of the several distance of the several distanc

Price \$2.00. free of postage to any address in the world. (37 A circular of 32 pages, showing the full Table of Con-tents of this important Book, sent by mail free of postage to any one in any part of the World who will furnish his ad-press.

HENRY CAREY BAIRD & CO., STRIAL PUBLISHERS, BOOKSELLERS & IMPORTERS 810 Walnut St., Philadelphia, Pa., U. S. A.



Roper's Engineers' Handy-Book.

#### **PROPOSALS.**

U. S. ENGINEER OFFICE, ARMY BUILDING, NEW York, March 18, 1892.—Sealed proposals, in tripli-cate, will be received at this office until 12 o'clock noon, on April 20, 1892, for supplying all necessary materials and erecting a frame dwelling house upon the U. S. Reservation at Sandy Hook, N. J., at a cost not exceed-ing \$4,500. The attention of bidders is invited to Acts of Congress, approved February 28, 1885, and February 23, 1887, vol. 23, page 332, and vol. 24, page 414, Statutes at Large. For specifications, blank forms, and all infor-mation, apply to the undersigned. G. L. GILLESPIE, Lieut.-Col. of Engineers.

PROPOSALS FOR OBSERVATION TOWERS.-OF-fice of the Chickamauga Park Commissioners, War Department, Washington, D. C., April 9, 1892.-Sealed proposals in triplicate, with guarantees and designs, for furnishing six wrought-iron towers, will be received at this office until noon of May 24, 1892, and opened imme-dately thereafter in the presence of bidders. The right to reject any or all proposals is reserved to the United States. Specifications and blank forms of proposals will be furnished established manufacturers and contract-ors on application to the Commissioners, J. 8. FULLER-TON, A. P. STEWART and S. C. KELLOGG.

and neral Office AURORA.



Dallas, Texas

OVER

6

NOPOR.STUW

DEAF NESS & HEAD NOISES CURED

# Scientific American.

ELECTRIC VENTILATING FANS.

FOR MINING AND UNDERGROUND WORK.


ELECTRICAL MINING APPARATUS OF EVERY DESCRIPTION.





### THE "RAYMOND" FLY-RODS

T. H. CHUBB ROD CO., Post Mills, Vt.



12,000 Receipts. 680 Pages. Price \$5.

This splendid work contains a careful compila-tion of the most useful Receipts and Replies given in the Notes and Queries of correspondents as pub-lished in the **Scientific American** during the past fifty years : together with many valuable and important additions. **Over Twelve Thousand** selected receipts are here collected ; nearly every branch of the use-ful arts being represented. It is by far the most comprehensive volume of the kind ever placed be-fore the public. The work may be regarded as the product of the studies and practical experience of the ablest chem-ists and workers in all parts of the world, 'the in-formation given being of the highest value, ar-anged and condensed in concise form convenient for ready use.

formation given being of the highest value, ar-ranged and condensed in concise form convenient for ready use. Almost every inquiry that can be thought of, relating to formulæ used in the various manufac-turing industries, will here be found answered. Instructions for working many different pro-cesses in the arts are given. It is impossible within the limits of a prospectus to give more than an outline of a few features of so extensive a work. Under the head of Paper we have nearly 250 re-ceipts, embracing how to make papier maché ; how to make paper water proof and fire proof ; how to make sandpaper, emery paper, tracing paper, transfer paper, carbon paper, parchment paper, colored papers, razor strop paper, paper for doing up cutlery, silverware ; how to make luminous paper, photograph papers, ete. Under the head of Inks we have nearly 450 re-ceipts, including the finest and best writing inks of all colors, drawing inks, luminous inks, invisi-ble inks, gold, silver and bronze inks, white inks; directions for removal of inks; restoration of faded inks, etc. Under the head of Allovs over 700 receipts are given, covering a vast amount of valuable infor-mation. Of Cements we have some 600 receipts, which

given, covering a visco and the source of a most valuable practical article, in which the modes of usc. How to make Rubber Stamps forms the subject of a most valuable practical article, in which the complete process is described in such clear and explicit terms that any intelligent person may readily learn the art.



NEW YORK OFFICE, 284 PEARL STREE

For Lacquers there are 120 receipts; Electro-Me-tallurgy, 125 receipts; Bronzing, 127 receipts; Pho-tography and Microscopy are represented by 600

MUNN & CO., Publishers, SCIENTIFIC AMERICAN OFFICE, 361 Broadway, New York.

APRIL 16, 1892.







....Masonic Building, Denver, Colo. Building, Broad Street, New York stminster, London, S.W., England,

## INCANDESCENT AND ARC LICHT PLANTS.

Stationary and Railway Motors.-Lamps.-Cables.-Safety Devices.

DISTRICT OFFICES.

adianEdison Building, 77 Bay St., Toronto, Can.	Pacific Coast. Edison B'lding, 112 Bush St., S. Fran., Cal. Pacific NorthwestFleischner Building, Portland, Ore.
ternEdison Building, Broad St., New York.	Pacific NorthwestFleischner Building, Portland, Ore.
England	Rocky Mountain Masonic Building, Denver, Colo, 1
cican and South American Department	Victoria Street, Westminster, London, S.W., England,
ореан Отное	Victoria Street, Westminster, London, S.W., England,

THE SCIENTIFIC AMERICAN ARCHITECTS' AND BUILDERS' EDITION is issued monthly. \$2.50 a year. Single copies, 25 cents. Forty large quarto pages, equal to about two hundred ordinary book pages; forming large and splendid Magazine of Architecture, richly adorned with elegant plates in colors, and with other fir engravings; illustrating the most interesting examples of modern architectural construction and allied subjects. A special feature is the presentation in each number of a variety of the latest and best plans for private residences, city and country, including those of very moderate cost as well as the more expensive. Drawings in perspective and in color are given, together with full Plans, Specifications, Sheets of Details, Estimates, etc. The elegance and cheapness of this magnificent work have won for it the Largest Circulation of any Architectural publication in the world. Sold by all newsdealers. \$2.50 a year. Remit to

> MUNN & CO., Publishers, 361 Broadway, New York,



PRINTING INKS

The SCIENTIFIC AMERICAN is printed with CHAS, ENEU JOHNSON & CO.'S INK. Tenth and Lombard Sts., Philadelphia, and & Rose St., opp, Duane, New York