
[Entered at the Post Office of New York, N. Y., as Second Class Matter. Copyrighted, 1890, by Munn & Off.]

A WEEKLY JOURNAL OF PRACTICAL INFORMATION, ART, SCIENCE, MECHANICS, CHEMISTRY, AND MANUFACTURES.

Vol. LXII.—No. 23. ESTABLISHED 1845.

NEW YORK, JUNE 7, 1890.



THE DELAWARE AND HUDSON CANAL CO. COAL YARD AT RONDOUT, N. Y.

Scientific American.

ESTABLISHED 1845.

MUNN & CO., Editors and Proprietors. PUBLISHED WEEKLY AT

No. 361 BROADWAY, NEW YORK.

O. D. MUNN.

TERMS FOR THE SCIENTIFIC AMERICAN.

The Scientific American Supplement

is a distinct paper from the SCIENTIFIC AMERICAN. THE SUPPLEMENT is issued weekly. Every number contains 16 octavo pages, uniform in size with SCIENTIFIC AMERICAN. Terms of subscription for SUPPLEMENT, \$5.00 a year, for U. S., Canada or Mexico. \$6.00 a year to foreign countries belonging to the Postal Union. Single copies, 10 cents. Sold by all newsdealers throughcut the country. See prospectus last page. Combined Rates.—The SCIENTIFIC AMERICAN and SUPPLEMENT will be sent for one year, to any address in U. S., Canada or Mexico, or receipt of seven dollars. To foreign countries within Postal Union, nine dollars. dollars a year.

Building Edition.

THE ARCHITECTS AND BUILDERS EDITION OF THE SCIENTIFIC AMERICAN is a large and splendid illustrated periodical, issued monthly, containing floor plans, perspective views, and sheets of constructive details, pertaining to modern architecture. Each number is illustrated with beautiful plates, showing desirable dwellings, public buildings and architectural work in great variety. To builders and all who contemplate building this work is invaluable. Has the largest circulation of any architectural publication in the world.

Single copies 25 cents. By mail, to any part of the United States, Canada or Mexico, \$2.00 a year. To foreign Postal Union countries, \$3.00 a year. Combined rate for BUILDING EDITION with SCIENTIFIC AMERICAN, \$5.00 a year. To foreign countries, \$1.50 a year.

Spanish Edition of the Scientific American.

Spanish Edition of the Scientific American.

J.A AMERICA CIENTIFICA E INDUSTRIAL (Spanish trade edition of the Scientific American) is published monthly, uniform in size and typography with the Scientific America. Every number of La America is profusely illustrated. It is the finest scientific, industrial trade paper printed in the Spanish language. It circulates throughout Cuba, the West Indies, Mexico, Central and South America, Spain and Spanish possessions—wherever the Spanish language is spoken. \$3.00 a year, post paid to any part of the world. Single copies 25 cents. See prospectus.

MUNN & CO., Publishers,

361 Broadway, New York.

237 The safest way to remit is by postal order, express money order praft or bank check. Make all remittances payable to order of MUNN & CO.

NEW YORK, SATURDAY, JUNE 7, 1890.

Contents.

(Illustrated articles are marked with an asterisk.)

| Accident, mining |
|--|
| Awning, metal, Woods'* 356 |
| Baldness, Lanar's treatment of., 359 |
| Bread cutter or slicer, Stone's* 356 |
| Bridge building, unfortunate 357 |
| Car, elevator, Snevely's* 361 |
| Car mail Elliot's* 361 |
| Carving, wood* |
| Carving, wood* |
| seat for* 356 |
| seat for* 356 Coal yard of Del. and Hudson |
| Canal Co. and machinery for |
| coal handling* 353 |
| |
| Confectioners' secrets |
| Devices, life-saving, wanted 354 |
| Electric burglar alarm, Bleak- |
| ley's* |
| Electricity, signing a check by 355 |
| Elevator car, Snevely's* 361 |
| Exposition, the late French 364 |
| Eve-stones |
| Wley American 200 |
| Flax, American 363 Fork, fodder, Rudiger's* 356 |
| Gas heaters, dangers of 355 |
| Gems and precious stones 364 |
| Gems and precious stones 364 Grapes for raisins 359 |
| |
| Gun, dynamite, explosion of Jus- |
| tin's |
| Gutta percha, artificial 359 |
| Heat, production of in living |
| bodies |
| Hoist and conveyer, O'Dell's* 358 |
| Hydraulic engineering, experi- |
| ment in* 363 l |

Mail car, Elliot's*
Microscopical—alge, camphor...
Musty books, the odor of.
Nasmyth, James
Normannia, new steamer...
Orchids, a chat on...
Pails, wood, the making of.
Parrot, presence of midd in a.
Patent specifications—their scope... Sterotypes, paper matrices for 36 Submarine navigation. 35 Sure to the table tab

TABLE OF CONTENTS OF SCIFNTIFIC AMERICAN SUPPLEMENT

No. 753.

For the Week Ending June 7, 1890.

Price 10 cents. For sale by all newedealers

I. CHEMISTRY.-Micro-chemical Distinction of Alkaloids and Proteic Matter.—A simple distinction between two difficultly separable classes of organic compounds......

On a New Method of Color Analysis by Meansof the Tintometer. -By J. W. LOVIBOND.-A very interesting contribution to the science of colors, with instances of its application to paper fabrics, colors, flower, candles, etc.—1 illustration.....

II. CIVIL ENGINEERING.—Proposed Bridge at New Orleans.—A design for a bridge with a 1,200 foot middle span, 165 feet high in the center, to cross the Mississippi, to admit of the passage of railroad trains without impeding navigation.-1 illustration...

The Chemin de Fer Glissant or Sliding Railway.-By Sir DOUGLAS GALTON.-Examination of the frictionless railway of the Paris exposition from the engineering standpoint, giving all the engineering details, consumption of water, economy of work, 12028

The Great Tower for London.—Notes of different designs for

The Proposed Great Tower in London.-A further review of the own in the competition for the great London tower, dis cussion of the designs from different architects.-21 illustrations. 12026

III. HYGIENE.-Gymnastics for Girls.-An exceedingly interesting cription of the work of the N. Y. Berkeley Athletic Club for Ladies, and of the different exercises performed therein.-18 illus-

IV. METALLURGY.-The Manufacture of Aluminum.-An exceedingly interesting and popular account of the different methods of manufacturing aluminum.—The sodium and the electrolytic processes described and illustrated, giving the account of different apparatus employed for the manufacture of alloys of aluminum and of pure aluminum.—6 illustrations....

The Rollet Process.—By Mr. A. ROLLET.—A process of produc-

ing purified iron castings, with the inventor's description of his

V. MISCELLANEOUS.-The Giant of Aquila.-Death of a famous giant, 7½ feet high.—Notes of his life... 12038

VI. NAVAL ENGINEERING.—Experiments with Life-hoat Models. By J. CORBETT.-An exceedingly valuable contribution to the science of life-saving appliances.—The principles of self-righting boats, with exhaustive tabular statements.—8 illustrations....... 12031

VII. TECHNOLOGY.-Increasing the Color of Logwood.-Increasing

IMPROVED SHIPS AND LIFE SAVING DEVICES WANTED.

The recent experiences of several steamers plying between New York and Liverpool give renewed emphasis to the call for the invention of new and improved constructions and appliances for saving life and preventing accidents at sea.

On the 30th ult. the new and splendid steamer Normannia, 10,000 tons burden, 16,000 h. p., arrived at this port with part of her quarter rail carried away, having been in contact with an iceberg. Many bergs had been passed. Of a sudden, while going at full speed during a fog, a huge berg loomed up close aboard. By a quick and fortunate turn of the helm on the part of the captain, the ship's bow sheered off and avoided a bow contact, but the vessel swung so as to graze the ice with her stern quarter, breaking in the rail. Several tons of ice tumbled in upon the deck. It was a most narrow escape.

On the 26th ult. the Norwegian steamer Thingvalla arrived in this port with her bows badly crushed in. the result of a bow-on collision with an iceberg. Fortunately the ship was going at a reduced speed. The crash was terrific, the ice tumbled in upon the deck in great quantities, and the stem was torn open from the top to water line. The steamer backed off and stopped. By means of boards and cement the rent in the bow was stopped and the ship continued her voyage to New York. Here was another very narrow escape. On the 20th ult. the new ocean steamer Beacon Light reached this port with a leaky and battered bottom, due to collision with an iceberg. In this case, by a quick turning of the rudder, the ship sheered so as to receive, near the bow, a glancing blow from the berg, careening the ship, and bringing down many tons of ice, some of which fell upon the deck, causing the vessel nearly to capsize; while a great block of dislodged ice that fell into the sea came up under the ship and almost broke through the

These, we believe, are among the most serious accidents that have recently occurred from ice. They had their parallel in 1880, when the fast steamer Arizona, 5,000 tons, going at full speed, dashed bow-on into an iceberg. Her bow was torn open and the water poured in. Fortunately, the plates of the bow compartment were strong, remained uninjured, and the ship safely reached Newfoundland, off which coast the accident took place.

In the construction of the hulls, in means to ascertain the vicinity of ice in fog, in automatic devices for quickly turning and stopping the vessel, in boats, rafts, life preservers, in means for preventing the sinking of ships, there is abundant room for invention and improvement. Perhaps the greatest want of all is a ship that cannot sink, no matter where or how badly wounded.

THE NEW STEAMER NORMANNIA.

The latest of the superb Atlantic racers, the Normannia, of the Hamburg-American Line, arrived at New York, May 30, making, in her maiden trip, from Southampton, England, the distance of 3,059 miles in 6 days, 21 hours, and 53 minutes. This is within twenty-five minutes of equaling the best time yet made for a similar trip, but the most remarkable feature of the voyage was the narrow escape of the vessel from a greaticeberg, which she met dead ahead on the afternoon of May 27, when running at the rate of seventeen knots an hour. Between dawn and dusk the vessel passed twenty-two icebergs, some of them said to have been quite two hundred feet high, but about five o'clock, during a slight fog, what was said to be the largest berg of all appeared directly in her path, and only about a ship's length away. It took but a moment for her captain to have her rudder turned for "hard a-port," and her engines reversed, but so quickly did the vessel respond to the electrical signals that she seemed to turn as if on a pivot, and merely grazed the great ice mountain, receiving some twenty or 1,300 souls on board immediately to the bottom of the Atlantic.

The vessel is a twin screw steamer just completed by the Fairfield Engineering and Shipbuilding Company (John Elder & Co.), at Govan, on the Clyde. Three days after leaving her dock she made the trial speed of 21 knots on the measured mile and 201/2 knots on a long run. Her makers guaranteed that her engines would develop 14,000 horse power, and they did better by 2,000. Her screws are smaller than those of any Atlantic liner with twin propellers, being only 18 feet in diameter. Her engines are of the triple expansion type, and have cylinders of 40, 67, and 106 inches in diameter. She has nine double-ended boilers with eight furnaces to each. She is 520 feet long, '60 feet wide, and 40 feet deep, and measures 8.500 tons gross. Captain Charles Hebich, her commander, formerly had charge of the Columbia. He is commodore of the ing according to a strictly dietetic system who did not the tinctorial power of logwood by the use of oxidizing agents... 12035 line. There are 316 men in the ship's company, 158 of become a dyspeptic."

whom work in the machinery department. Her coal bunkers have a capacity of 2,700 tons. She is divided into 17 water-tight compartments, formed by 16 bulkheads. She has a double bottom, the inner skin being four inches above the lower, except under the engines, where the difference is seven feet. The water space of this double hull is divided into thirty-six compartments, which will be used for water ballast.

A Sad Mining Accident.

At Ashley, Pa., near Wilkesbarre, on the 15th of May, a sad mining accident occurred, by which some thirty miners lost their lives. While the men were at work in their various chambers, a sudden inrush of air put out all the lights. The men congregated in the gangway, and, after consultation, explored every outlet, but without success. A party of three then tried to make their way out through an old opening in the hillside, the majority remaining where they were to wait till aid came. The exploring party came to where the air was better, when one of them, believing the air was so good there could be no danger, drew a match to light his lamp. Instantly a terrific explosion followed. All the men left behind were killed, thirty-one in number. Of the three in the exploring party, two survived and were rescued.

A correspondent sends us a sketch and description of a simple device for safely lighting a safety lamp. It consists in having a screw plug made to enter the side of the lamp. A pair of scratch plates are attached to the plug, and the match is introduced between the plates through a hole for that purpose in the plug. Contact of the match with the roughened plates ignites the match and lights the lamp wick.

Electric Light from Gas Engines.

A highly interesting fact has been brought out by Mr. O. Tirrill, of New York, in some practical tests in producing electric light by using illuminating gas for driving a gas engine and a Perret dynamo. Naturally one would suppose that the loss due to the double transformation of energy in producing the electric light from illuminating gas by this means would place the cost of the electric light far above that of gas. On the contrary, however, Mr. Tirrill has found to his surprise that a given amount of gas will produce far greater illuminating effects when used to drive this dynamo than when burned direct. The gasolene gas is produced by his machine for one dollar per thousand feet. The engine, it is found, consumes four feet of this gas per sixteen candle power lamp per hour when driving the dynamo under full load, making the cost per lamp two-fifths of a cent per hour, so that the luxury of the electric light by this means, instead of being expensive, he finds in reality to be a great economy. Mr. Tirrill explains the phenomenon by the fact that the gasolene gas contains eighty per cent of air when delivered at the explosion chamber of the engine, and he gets the benefit of the expansion of this large volume of air by the heat of the explosion.

Light of the Fire Fly.

Professor S. P. Langley has been investigating the nature of light emitted by the fire fly, Pyrophorus noctilucus, using the spectroscope. He finds the light is substantially from the green side of the spectrum. It is of exceedingly narrow range of refrangibility, extending only from F to C, and culminating in the green, so that it contains no appreciable heat. The amount of heat yielded, as measured with Professor Langley's wonderfully delicate "boloscope," is less than one-half of one per cent of that given out with an equal amount of light from the candle and other common combustible illuminants.

That the light produced by the fire fly is a chemical product would seem to be indicated by the fact established by Professor Langley, that it decreased by the processes which check combustion and increased by the opposite, that nitrogen quenches it and oxygen thirty tons of ice on her quarter deck. The escape was stimulates it, while the product of the operation, whatso narrow that the passengers could readily touch the ever it may prove to be, is apparently carbon dioxide. greatice wall, and yet those in the dining room hardly It may prove, however, so far as can be judged at presfelt the jar of the slight collision which took place, ent, that these effects are simply those of variation of and came so near sending the great vessel with the the vital powers, and a resulting variation in intensity of the light.

Eve Magnet.

In machine shops it is a frequent occurrence that particles of metal penetrate in the skin and eyes. Messrs. Frister & Rossman have, according to Revue Industrielle, constructed a magnet for the special purpose of extracting such particles. It is horseshoeshaped, polished, and nickel-plated; the two branches are rounded off and end in a point only a few millimeters thick. Its attraction for iron extends for several millimeters.

DOCTOR FLINT is quoted as saying: "I have never known a dyspeptic to recover vigorous health who undertook to live after a strictly regulated diet, and I have never known an instance of a healthy person liv-

Dangers of Gas Heaters.

At a recent meeting of the Balloon Society of Great Britain a paper was read by Mr. A F. Chapple.

The author prefaced his paper by saying that the object he had in writing it was to raise, by his own sad experience and that of others, some interest in the matter, which should eventuate, through the co-operation of the press and those who had to do with the framing of laws, in bringing about some enactment to enforce on all makers of gas apparatus—especially such contrivances as gas and geyser baths—the obligation of not selling these appliances without certain safeguards, so as to avoid such dire calamities as that with which it was his misfortune to be made familiar. The number of persons using gas and geyser baths was, of course, comparatively small, though the number of itself was very large. Having explained the construction of these baths, Mr. Chapple related the circumstances under which his son, who was only in his twenty-first year, lost his life. In September last, he (the author) moved into a house where there was no hot water apparatus; and, at the suggestion of the landlord, a gevser was fitted up in the bathroom. Although he had reasons for believing who the maker of this geyser was, there was no name stamped upon it. Those made by the best makers, as well as by the most remote, were alike open to the same danger, in the absence of "special" precautions. With these precautions he admitted that gas baths and geysers were convenient, and perhaps desirable things; but until the necessity for these precautions was brought prominently before the eyes of those who used the machines, so long would fatalities continue to happen.

Resuming his narrative, he said that his son went into the bathroom early on Sunday morning, September 22, for the purpose of taking a bath. His continued absence causing surprise, some one went and knocked at the door, without receiving any response. An alarm was at once raised and the door broken open, when his son was discovered under the water dead. The gas was still burning and the water slowly flowing. The room was small, and without special means of ventilation. Getting into the bath while the gas was burning had been the fatal step in this and those cases which had since come to his knowledge. But who, asked Mr. Chapple, lacking the combined knowledge of chemist and gas engineer, was to know that, if he entered the bath under such conditions, he would never come out alive? He believed it was a fact that the oxide of carbon fumes generated by the atmospheric or Bunsen burners of these appliances were so deadly that a thousandth part in the air would destroy life, and so heavy that, directly they cooled on leaving the apparatus, they fell to the ground, and so enveloped the head of the victim, depriving him of the consciousness that he must immediately get fresh air or die in a few lungs, and killed the blood in the sense that it paralyzed those ever-changing conditions which were kept in constant activity throughout life by the vitalizing property of oxygen contained in pure air.

Having instanced other cases in which death had been caused by gas-heated baths, Mr. Chapple referred to some experiments he made after his son's decease. He lit the geyser, and turned on the water-regulating the gas and water to the same volume, as near as he could judge, to that prevailing on the fatal morning. He then placed a lighted candle on the side of the bath. at about the same level as the head of an adult would be while using it; shut the door of the room; and reopened it in ten minutes. The candle was burning dimly; but, of course, it immediately revived on the admission of fresh air. The experiment was repeated, but the door was not opened for the space of twenty minutes, when the candle had the appearance of having been out several minutes. The candle was found extinguished after a subsequent experiment of seventeen minutes' duration. From these experiments, the author was led to infer that the candle would not burn under those conditions much beyond twelve or fifteen minutes, which, he added, meant the extinguishment rule of "Miss Feely," alias the hired man. Never forof life in about the same time. A repetition of the experiment, with the window open one inch at the top, showed that, at the end of twenty minutes, the candle was still burning brightly. He expected to be told that, if the room was small, the window should be kept wide open while the bath was filling; and the gas and water in any case be turned off before any one entered the bath. This he fully admitted; and it was what he desired to impress on the public.

THE "instructions for engineers," published in the SCIENTIFIC AMERICAN of May 17, although issued by a Western pump manufacturing company, are, in fact, the "rules for the management and care of steam boilers," first published by the Hartford Steam Boiler Inspection and Insurance Co. It is true that such rules cannot too frequently be called to the attention of firemen and engineers, but the Hartford company first issued this set of rules some eighteen years ago, and is entitled to great credit for the energy and persistence it has manifested in keeping them before buyers and users of steam boilers.

A Chat on Orchids.

MRS. N. PIKE.

Of late years great attention has been paid to the growth of orchidaceous plants, and as a natural consequence they have become fashionable with those who have well filled purses. It really needs them, for, whether as ornaments for a conservatory, or as cut flowers, their price is higher than ordinary ones. No wonder that all flower lovers are attracted when our florists mass together the rare and curious productions of this singular order, and display them to the public. Flora must have been in her happiest yet most versatile mood when she combined such an odd mixture of beauty and grotesqueness.

Look at the tortuous stems and roots, the varied leafage, and the brilliance or insignificance of their blossoms. In some are blended the most exquisite colors, the tenderest shades of pinks or yellows, with a sudden dash of the richest crimson or purple velvet. In others the flowers are inconspicuous, yet are they noticeable for their leaves; and again some greet you with perfumes from "Araby the Blest," while there are those insupportable from their feetid odor.

Not content with her own realm, Dame Flora has in vaded the animal kingdom for her models, as is well seen in the imitation of a dove in the "Holy Ghost" flower or in the butterfly orchid. Instead of confining them to earth, she has placed her epiphytal or true orchids as parasites on living trees, whence they fling out their wreaths of fragrance, or they close with a beauteous shroud the gradual decay of her forest giants as they lie prone in the dank depths of tropical woods. Nor has she been sparing of her treasures. With the exception of regions where extreme cold or dryness reigns, orchids are found the world over. They grow in all temperate climes, as, for instance, our own Northern States, but more especially do they love the humid, steaming forests of Mexico, Brazil, Madagascar, etc. Few are of any use economically save the vanilla, but are of that other greatest use,

To minister delight to man, To beautify the earth." "To comfort man, to whisper hope."

It is well known that most orchids can only be grown at all in hothouses where the temperature and soil can alone be made to resemble that of their native homes, and it is generally supposed that all others must have a greenhouse at least. I would suggest to my flowerloving sisters that there are many, not the gorgeous blooms of the tropics, but others of much interest to amateurs, that can be grown in a house that has the ordinary temperature of 60 or 70 degrees. There are Odontoglossums and Oncidiums, especially the papilio or butterfly orchid, which thrive with much less care than is often bestowed in winter on a rose or fuchsia that gives most unsatisfactory results. Have them well minutes. This deadly gas closed the air cells of the arranged by a florist, and you may bring to your homes denizens of far-off lands; they only want care and pa tience to reward you.

Then in a garden there are many of our lovely socalled orchics that can be transplanted from their marshy beds if you only follow Nature's own methods of growth. Take up your plant in a good clump of the fibrous earth they revel in, plant in a shady spot, say among ferns and wild flowers, and never let the roots get thoroughly dry. In winter again go to Nature and see how she cares for them. Mulch them with dead leaves, but never let manure be put over them, or they will be a dead failure and rot out. I speak from sad experience, for I lost a number by a gardener smother ing them with manure from a stable near by.*

Habenarias, the curious Cypripediums, or ladies slippers, Spiranthes, Pogonias, and many others will succeed in a "wild garden." Where you have room to devote a spot to one it will well repay you, believe me. All labor hath profit," and truly nothing like a gar den yields so large an interest in health and pleasure. Care for your pets yourself, for they will never thrive unless you love them enough to treat them as Eva did Topsy, instead of leaving them to the precise but harsh get, when you allow your flower beds to be invaded, the advice of the farmer: "Digging is hard work, let Pat do it, but-it will pay to sit on the fence and watch Pat dig;" and especially is this true where your choice flowers are concerned.

While speaking of these interesting plants, it will not be out of place, I hope, to say a few words about an orchid show I attended in New York a short time since. Those who did not or could not go lost a great treat. It was truly a tropical scene, and much of it took me back to the time when I wandered in the forests of the isles of the Indian Ocean in search of ferns and orchids. Wreaths of greenery ornamented the whole room, and pendant were numerous baskets filled with Nepenthes, their curious little pitchers hanging low down. Every table had a palm in its center, fan, sago, or the rarer Chamærops, with orchids creeping up their rugged

*I should state that the clump of fibrous earth brought from the woods to the garden degenerates after the second year's blooming, so care must be taken to renew it. Carefully break up the old mass, giving especial attention not to touch the roots, then add a quantity of fresh fibrous matter from the woods and pack it well round them. By this method our common orchids may be kept in a garden for years,

stems. One arrangement gave a peculiar charm to the place. The orchids were all embedded in masses of tender green Adiantums, and their delicate colors were enhanced by their surroundings. The smaller ones appeared as if they sprung from the graceful ferns instead of their own twisted stems.

To adequately describe those rare blooms would fill columns of space, but some were worthy of special notice from even a casual observer. The grand Caltlegias, from purest white to tender pinks and lilacs, with their diaphanous petals and deeply fringed, velvet lips, were in abundance. The orange Lalias, the fleshy, creamy Lycaste Shinneri, the yellow Oncidiums and varied Cypripediums, with slippers of hues fitting for an odalisque or Titania, and so many others I have neither time nor space to enumerate, made up a delightful picture.

A great deal is said of the value of museums and all collections of objects of natural history, and it is true in the widest sense. To the general public, especially those who have rare holidays, but have the wish to learn and appreciation of all they see, they are both recreation and profit. Forms are brought before them they are never likely to see in the flesh; but the lifelike work of the taxidermist places them actually before their delighted eyes. To the student, who goes deeper into the nature of all created things, not enough can be said in praise of such institutions, and it is a shame that any large city should be without them. Yet they are only dead, inanimate forms, however great may be the semblance of life given them.

Here let me say a word in favor of the flower shows I am glad to see increasing in frequency. Take this orchid show I speak of, for instance. There massed together are plants, living, sentient beings, collected at vast expense of toil and money. They are placed before us in all their tropical beauty, growing as luxuriantly as in their homes in the depths of Brazilian or Sumatran forests.

The true botanist, who has spent midnight oil in poring over scientific works on botany, revels in the sight of these plants of such varied and curious organization. and his eyes at last realize what his brain had conceived before; and I fear many a one longs to use his dissecting scissors to unravel some unlooked-for complications in their singular construction. To the real lover of flowers for their own sake, independently of science, it is a rare treat; and one can quietly contemplate such a wealth of floral loveliness inhaling their fragrance, and taking in every feature of the display with intense delight.

Equally in a show of roses and other common flowers. it gives food for thought and pleasure to see art and nature hand in hand. By all means give us as many flower shows as possible, but let the price of admission be within the reach of the slender purse as well as the full one.

James Nasmyth.

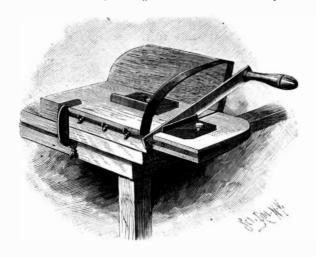
On May 7 there passed away, at the advanced age of eighty-one, the famous engineer James Nasmyth, the inventor of the steam hammer. He was born in Edinburgh, and quite early in life showed a taste for mechanics. When he had reached a sufficient age to attend classes at the Edinburgh University, he was able to pay his own fees from the sale of models of steam engines and other mechanical contrivances which he had constructed under his father's roof. In the year 1829, when he had just completed his twentyfirst year, he went to London and offered his services to Mr. Maudslay, the founder of the well known firm of engineers. He remained with them till 1831, when he started in business on his own account in Manchester. The work which came to him increased to such a degree that he had to erect more extensive premises, which developed into the celebrated Bridgewater Foundry. Here he devised and perfected a large number of mechanical tools, the most famous of them being the steam hammer, which was invented in 1839. Among the other appliances perfected by Nasmyth may be mentioned his safety founding ladle, the double-faced wedge sluice-valve, a reversible rolling mill, a form of steam engine derived from that of his steam hammer (and now almost universally adopted for screw steamships), and a spherical-seated safety-valve. In 1857, at the age of forty-eight, Mr. Nasmyth retired from the business, and went to reside at Penshurst, near Tunbridge, where his principal pursuit was astronomy.

Signing a Check by Electricity.

One of the marvels of electricity, and one of the most striking of the Edison exhibits at the Paris exposition, was the little instrument which enables the operator to sign a check 100 miles distant. The writing to be transmitted is impressed on soft paper with an ordinary stylus. This is mounted on a cylinder, which, as it revolves, "makes and breaks" the electric current by means of the varying indentations on the paper. At the receiving end of the wire a similar cylinder, moving in accurate synchronism with the other, receives the current on a chemically prepared paper, on which it transcribes the signatures in black letters on a white ground

STONE'S BREAD CUTTER OR SLICING MACHINE.

The accompanying illustration represents a device of simple construction designed to be an effective bread cutter, with a rotary stroke, and also a cutter and slicer for meats, vegetables, etc. It is the invention of Mr. D. G. Stone, of Negaunee, Mich. The body of the

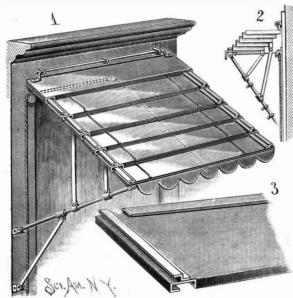


STONE'S BREAD CUTTER OR SLICING MACHINE.

device consists of a horizontal table, with a back connected from its top to one end of the base by a curved guide bar, against which the cutting blade is operated, and arranged in connection with this base, in the same plane, is an auxiliary table, adjustably attached to the main table by a rod or bar and thumb screws. The auxiliary table is held a sufficient distance away from the main table to permit the free movement of the knife between the two sections, the knife being journaled on the rod or bar connecting the two parts, to be capable of rotary motion. On the extended portion of the table supported by the connecting rod is a gauge for regulating the thickness of the slices to be cut, and there is also a gauge on the main table for use when small articles are to be sliced, to bring the work near the axis of the blade. The whole device is attached to the kitchen table or other support by means of a clamp. This device lends itself readily to a rocking stroke or motion of the knife, rendering unnecessary the complete revolution of the blade unless such motion is deemed most desirable in the work being done. For further information relative to this invention address the inventor as above.

AN IMPROVED METAL AWNING.

The awning represented in the illustration is designed to be constructed at a moderate cost, and to provide for the firm support of the several awning sections. It has been patented by Messrs. T. W. & B. T. Wood, of Berlin, Wis. Fig. 2 is a side view of the awning when folded, Fig. 3 showing the end of one of the sections, and Fig. 1 representing the awning in extended position. The upper awning section is provided with a rod or bar, to be secured to the window or door frame by staples, and all the sections have end flanges, so that they will readily interlock with each other. To steady and partly guide the sections, each of the lower sections has rods which pass through apertures in the downwardly extending sections of the flanges of the section above. To each side of the window or door frame is hinged a rod pivotally connected to the lower pivotally connected a brace, hinged lower down on the frame. The main body of the awning is supported by intermediate braces pivotally connected to sleeves on the main side rods, in connection with suitable stops. The awning is raised and lowered by a rope or cord attached centrally to the lower side of the lower section, and leading thence to sheaves at the top and side, where it is extended downward to within reach of the operator.



WOODS' METAL AWNING.

A NEW STRAIGHTWAY VALVE.

The accompanying illustrations show a new form of straightway valve for steam, water, gas, oils, etc., now being placed upon the market by the Lunkenheimer Brass Manufacturing Company, of Cincinnati, Ohio. In size it is smaller than the ordinary globe valve, the first figure showing the full size of a 3/4 in. valve. The two disks, C C, are independently and loosely secured to the operating stem, D, and are adapted to close against tapering seats in the valve shell, and being provided with ball and socket bearings at their backs, are evenly wedged against their corresponding seats when the valve is closed by the lever. The stem, D, is operated by a lever and turns in tapering ground joint bearings, being held in place by a nut, E, which is guarded against displacement by a "D" or square washer, G, on the same principle as used in the ordinary steam stop cock. Any desired friction can be brought to bear on this stem by means of the nut, thus securing a steam-tight joint and dispensing with the usual stuffing box. This frictional bearing also prevents displacement of the valve disks and lever, so that the valve will remain at any desired opening. The lever fits a square on end of stem and is detachable. The valve is easily taken apart when necessary by unscrewing nut, E, and upon removal of washer, G, stem, D, and cap, B, the disks can be withdrawn from the valve shell. These valves are at present being made in sizes in brass from ½ in. to 3 in., and in iron from 2 in. to 6 in. inclusive, screwed ends. The best steam metals are used in their manufacture, and they are designed to be used in place of gate valves, stop cocks, or globe valves, and especially for fluids in oil works, refineries, etc. Sizes larger than 4 in. are not so well suited for steam above eighty pounds pressure.



A NEW STRAIGHTWAY VALVE.

When placed near the ceiling they can be operated by a rod or rope. This new valve has been named the 'Handy" valve.

New Inventions.

Inventors of this or that device which is intended to overthrow all existing plans and systems often feel that the public do not appreciate their efforts, and leave their invention untried out of sheer pique, indifference to new things, or conservative ideas which can see no good in anything new. So far as this relates to awning section, and on this rod is a sleeve, to which is public travel or to large interests, it is a mistaken one on the part of inventors. Capital is always anxious to save even a small percentage of loss, and if a new machine or process actually accomplishes what it claims to, it is quickly adopted, but too often the claims made do not exist in fact, but only in the imagination of the inventor, and where this is the case the public find it out quickly. Not many years ago it was discovered that the system for using steam in marine engines was radically wrong, and that greater economy could be had by certain other systems. When the fact was established, no other kind of engines than the new were built, and ships which were worth it had their old engines torn out and thrown away, to be replaced by the new system. There was no hesitation whatever; it was simply the logic of facts. Sometimes the inventor is a pioneer, and makes discoveries which the world is not ready for, but if he is right in his principles, and has not discovered a new philosophy of mechanics to fit his machine, he will certainly attain the end he eeks. —The Engineer.

AN IMPROVED FODDER FORK.

The illustration represents a simple and convenient implement whereby corn fodder or grain in sheaves, etc., may be gripped and lifted upon a wagon, and readily released at the will of the operator. It has been patented by Mr. Charles L. Rudiger, of Ridgeway, Kansas. The implement has a single tine or fork bow, in connection with a metallic keeper bar having a ring eye and oppositely extending limbs. On one limb are ears pivotally secured to the ear of a ring traveler that slides on the handle, and both limbs lare slightly elastic, the limbs being so bent from their

hinge point that one of them extends toward the free end of the fork bow, and can be adjusted to clamp a sheaf or bundle of fodder within the bow of the fork.




RUDIGER'S FODDER FORK.

Upon the handle is a sliding sleeve having two parallel lugs, between which the lower end of the other keeperbar limb may be located when the sleeve is slid upwardly and suitably adjusted. Preferably there is a longitudinal slot in the sleeve, through which a guide pin is inserted in the handle to limit the travel of the sleeve and retain the lugs in proper alignment with the end of the keeper bar. The sleeve also has a handle to facilitate moving it to the proper position. The keeper bar by its elastic pressure holds the ring traveler frictionally engaged with the handle, and this, with the contact of the lower end of the keeper bar between the lugs, prevents slipping of the bar until it is designedly released.

AN IMPROVED REVERSIBLE SEAT FOR CHAIRS.

The illustration represents an improvement especially designed for application in the construction of barbers' chairs, the small figure being a sectional view through one portion of the chair frame and the actuating axle of the seat frame. The side pieces of the seat frame are bored to receive a rectangular hollow offset integral with one face of a plate through which is passed an axle, the extremities of which are cylindrical, and each provided with a longitudinal groove. The knob on the outer end of the axle has on its inner face a hub of greater diameter than the axle, and the cylindrical sections of the axle at their junction with the rectangular portion are journaled in bearings in each side piece of the chair frame. Over each cylindrical section of the axle slides a sleeve having on its inner end an interior flange and feathers, and with wings on its outer surface, as shown in the small figure, the inner ends of the feathers entering the longitudinal axle grooves and their outer ends entering slots in the bearings. Around the axle. within the sleeve and the hub of the knob, is a coiled spring, bearing at one end against the knob and at the other end against the flange of the sleeve. The seat is similarly upholstered on both sides, and is reversed by pushing the sleeve with one hand outward toward the knob, against the tension of the spring, thereby disengaging the feathers of the sleeve from the recesses in the bearings, and turning the knob with the other hand, the axle being then free to revolve a half turn. On releasing the sleeve, the spring forces it inward and causes its feathers to lock into the recesses of the bearings, when the seat has been completely reversed. A series of ventilating tubes is also provided within the seat frame, whereby the upholstering material of the seat will always be open to the access of air from the outside.

This invention has been patented by Mr. Joseph B. Popenhagen, of No. 85 Loomis Street, Chicago, Ill.



POPENHAGEN'S REVERSIBLE SEAT FOR CHAIRS.

AN IMPROVED PNEUMATIC RAILWAY SYSTEM.

The accompanying illustration represents a pneumatic railway system, patented by Mr. George W. King, designed to provide, by simple and efficient devices a continuous air current to the motor on the car body, without leakage, and without friction or pressure on the valves, while requiring no radical changes in the permanent way. Fig. 2 is a longitudinal section of a portion of the air tube or conduit, Figs. 3 and 4 being cross sections, while Fig. 1 represents the application of the system on a street railway. The underground conduit is indicated at A in Fig. 2, and it has a continuous slot over which fold flap valves riveted to the edges of the slot, as shown at G in Fig. weighed 273 pounds without the explosive, which con-position between two rows of heavy guide piles, tied

3. The piston, B. consists of a tube of slightly less diameter than the air tube, and on its outer edges are packing rings, F, making a close joint between the tubes A and B, while the upper face of the piston has a central depression serving as a recess for the ends of the valves when they are depressed. A hollow connecting shank, C, is rigidly secured to the piston in this depression, the upper end of the shank being connected with any suitably constructed motor on the car body. The shank is elliptical in horizontal section, its ends serving as openers or spreaders as they pass along in the slot of the tube, making continual communication between the tube and the motor. To gradually open the flaps as the air-connecting shank passes along, the lower longitudinal faces of the latter are provided with horizontal cams having curved under faces, whereby, as the shank passes along the air tube, communication will be had between the atmospheric air and the air in the pocket or chamber formed between the piston B and the tube A, and so much of the valves as is necessary to be spread apart will be relieved of air

pressure, thus reducing the frictional wear on the valves sisted of 16½ pounds of dynamite, the shell being 9 | the four corners by steel wire rope to the cross bracing to a minimum. To effect such communication with the outer air, the shank, C, is provided with short vertical air channels, D, the upper ends of which open out above the conduit, while their lower ends open into ent to witness the experiment, but the explosion took the space, E, below the flap valves when in their lowermost opened position, whereby any compressed air in the pocket between the cylinders will escape. It is claimed that the cost of construction and maintenance under this system will be low, the cars carrying no unnecessary weight, and there being small loss of power by friction, while it is unaccompanied by noise, and the cars can be started and stopped without jerking. The necessary bells, gongs, brakes, etc., may all be worked automatically by the compressed air, which may also, after use in the motor, be utilized to assist ventilation when this is deemed desirable.

For further information relative to this invention car roof being carried up to the full height of the usual address the patentee, No.

1251 High Street, West, Washington, D. C.

The Odor of Musty Volumes.

One of the assistants of the British Museum tells me that visitors to that institution frequently have a hard time getting "acclimated" to the place. An hour spent in the rooms invariably gives the visitor (for the first time) a headache. Sometimes it is only after repeated visits that one is able to indulge his researches without carrying away a headache with him. Women seem particularly sensitive to this curious malady, which is said to arise from the peculiar odor created by the storage of so many books. You can get some idea of what this odor is by going to your bookcase, that has been closed for twentyfour hours, and opening one of the doors: immediately your olfactories will


be greeted by the mustiest fragrance imaginable. Bib-|able, for it will be seen that the central aisle of the car is liomaniacs profess to love this odor, and many declare of full height, permitting ready access to the side seats that they cannot value a book unless it has about it of the main floor therefrom, while the side galleries that unmistakable and ineradicable smell which infects a volume when once it has crossed the sea in the hold do not extend to the full width of the seats on either

William Blades, on the other hand, says that the

is his theory that books require pure, dry air constantly, and the result of his experiments and experience seems to be that the most healthful kind of bookcase is one that has lattice doors, behind which may be hung thin curtains to keep out the dust.—Chicago News.

Explosion of a Dynamite Gun.

At a trial of the Justin dynamite gun, near Rome. New York, on May 27, the gun exploded and hundreds narrowly escaped being killed by the flying pieces. The gun was a 9 inch cannon which had been in use



KING'S PNEUMATIC RAILWAY SYSTEM.

inches in diameter and 44 inches long. It had been intended to try the Justin system of projecting dynamite by firing six shells, and large crowds were presplace in firing the first shell.

AN IMPROVED PASSENGER CAR.

The illustration shows a car not exceeding in height the usual drawing room coaches, or at the most only slightly so, so that the bridges and tunnels of the regular railway lines can present no obstacle to its passage, but the construction is such as to provide two floors or tiers of seats, thereby largely increasing the carrying capacity of the car. This is effected mainly by the manner in which the space at present occupied by the car ventilator is made available, the sides of the

> ventilator section, while the latter is inverted, its side shutters opening into the body of the car, as shown in the cross sectional view. Further vertical space is also afforded by depressing the floor of the car body between the end trucks, as shown in the longitudinal view, in which the side is broken away. Such depression of the floor, however, is not deemed indispens-

out against all bookcases which are tightly closed. It adds greatly to the convenience of passengers. The ventilator is arranged to permit the ready flowing off of water during rain without obstruction to the thorough ventilation of the car at all times.

> This car forms the subject of a patent which has been granted to Mr. Orlando Harriman, of No. 43 Wall Street, New York City.

Unfortunate Bridge Building.

Another accident occurred at the Louisville and Jeffersonville bridge, May 14, at Pier 4. The working chamduring the late war. The shell that burst the gun ber of the caisson had been built, launched, and was in

> together at heads, and the crib was being built upon the caisson roof, 13 courses being in position and partly concreted. The river had been rising rapidly, and the current was very strong, and the water about 28 feet deep. The guide piles at the lower end gave way first, and the other side followed; the caisson and crib, thus unsupported, toppled over and carried with it the caulkers and carpenters, and four men lost their lives, among them Charles P. Mitchell, the superintendent for Sooysmith & Co. Mr. Mitchell was struck by one of the falling cross braces, and the other men were carried under the caisson and the floats by the swift current and drowned.

> The "six" guide piles were 18 inches in diameter, driven 20 feet into the river bed through 28 feet of water, says the Courier Journal, of Louisville. The caisson was 25 by 54 feet on the base and was 24 feet high, including the roof. At the time of the accident the top of the caisson proper was 2 feet under water, but the cutting edge was not quite on the river bed. The caisson was suspended at

supported by the guide piles. According to the report of Louis P. Anshutz, one of the caulkers, these cables parted and at the same time the supporting timbers gave way. The caisson itself is said to have turned completely bottom-side up.

The Iron and Steel Institute will Visit the United States.

The annual meeting of the Iron and Steel Institute was lately held in the theater of the Institution of Civil Engineers, London, the president, Sir James Kitson, occupying the chair. The following papers were read:

On a new form of Siemens furnace, arranged to recover waste gases as well as waste heat, by Mr. John Head, London, and M. P. Pouff, Nevers.

Calculations concerning the possibility of regenerating the gas in the new Siemens furnace, by Prof. Akerman, Stockholm.

On the critical points of iron and steel, by M. F. Osmond, Paris.

On the carburization of iron by the diamond, by Prof. W. C. Roberts-Austen, London.

The changes in iron produced by thermal treatment, by Dr. E. J. Ball, London. On the Robert-Bessemer steel process, by Mr. F. Lyn-

wood Garrison, Philadelphia. Aluminum in carbureted iron, by Mr. W. J. Keep,

Detroit. On certain chemical phenomena in the manufacture

of steel, by Mr. W. Galbraith, Chesterfield.

The estimation of phosphorus in the basic Siemens bath, by Mr. W. Galbraith, Chesterfield.

On the Rollet process for producing purified castings, by Mr. A. Rollet, St. Etienne.

"The autumn meeting of the Institute is this year to be held in America. The meeting will be held in New York, and we hear," says Nature, "rumors of vast preparations that are being made by the hospitable metallurgists and engineers of the United States to wel-

come their British confreres. Members are left to make their own way to New York, but upon landing they become the guests of the American Institute of Mining Engineers. From an outline programme we have seen, it would appear that the only limit to the excursion will bethe time at the disposal of members, which, those who know American hospitality best will agree, is sure to be musty smell betokens the decay of a book, and he cries smoking and lookout room in the upper part, which exhausted long before the good nature of their hosts."



HARRIMAN'S PASSENGER CAR

above, each accommodating only a single row of chairs, side of the aisle below. The car is of the ordinary construction at the ends, except that it has a comfortable

The old process is briefly described: The logs are taken from the river dripping with water, and sawed into sections of the length required. This operation is of course common to some extent in the saw mills, and is probably familiar to the reader. These blocks are then taken to the machine used for cutting the staves, which contains a circular saw, thus causing the staves to possess the curves which can be observed in any common pail or tub. But it is in the dry houses that the marked improvements have been made. The old system which we are describing consists simply of wheeling the staves in their green condition to the brick dry house, where they were dried by a huge furnace from which pipes ran here and there beneath the rooms in which the staves were piled. These apartments had an open floor, that is, the different pieces of floooring were laid one or two inches apart to admit the heat from below. With this system from eight to ten days were consumed in getting the staves properly seasoned for use.

THE NEW PROCESS.

All this is changed and improved. The new process which was inaugurated merely on trial works to a charm, and it is the intention of the company to adopt and enlarge it. To begin with, an elevated platform is built about fifty feet in the air, of considerable width, to allow wheelbarrows to pass each other. To this, connected to and run by the main power, are built several elevators. At the foot of the elevators are located the machines for sawing out the staves. The staves are sawed and thrown one by one upon this elevator, and by it carried to the platform and dumped into the wheelbarrows. We must pause before we go further to describe the new dry house. It is known as a "tower kiln," and is built to a height of about fifty feet; 2 x 4s laid on the side are the material used. Of these tower kilns there are but two in the United States, the one at Troy and the one lately built by the Menasha Wooden Ware Company. This tower contains twenty apartments, each with a trap door at the top through which to dump the unseasoned staves. These apartments are filled to the brim by the wheelbarrows, which have in turn been filled by the elevators to the adjoining platform. Now comes the process of drying, which is the main advantage of the vast improvement, as it does not necessitate the use of fire in immediate connection with the dry house. A huge circular fan of about ten feet in diameter is cooped up in an iron encasement. This fan is so built that in its revolutions it draws in air. Before the aperture to admit this air is running up and down 4,000 feet of heated inch pipe that is heated by steam from an engine in connection. The heated air thus drawn in by the fan is forced by the same power in under and up into the dry house, the floors of which are iron with numerous holes through them to admit the heat. The time occupied to properly season the staves for use by this new method is from three to six days, or about one-half that occupied by the old. No fire is thus brought into the immediate vicinity of the dry house, and the ease with which the whole operation is performed is remarkable.—Coopers' Journal.

Stones that will Swim in the Human Eye.

Eye-stones are really portions of the covering of certain shell fish. They are found at the opening of the shell, and serve to close the entrance when the animal draws itself within. They are of various kinds, but those used as eye-stones are hard, stony bodies, about the size of split peas, one-third to one-sixth of an inch in diameter, a little longer than broad, having one surface plane and the other convex.

When they have been worn by the action of the sea, they are very smooth and shining. Like other shells, they are composed of carbonate of lime. When placed in a weak acid, such as vinegar, a chemical change takes place, carbonate acid gas is given off, and in its escape produces the movements which are popularly supposed to show that the stone is "alive."

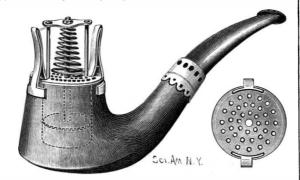
When one of these stones is placed under the eyelid, at the outer corner, the natural movements of the lid in winking push it gradually toward the inner side, and when it comes in contact with the mote which is causing the irritation, this is carried along and finally expelled with it. The belief that such stones have a peculiar detective power, and move about in the eve until they find and remove the irritating substance for which they have been "sent," has no foundation in fact.

It is interesting to know that in the lining membrane of the stomach of the crawfish there are found small bodies which go under the name of "crab's eyes," and look not unlike the true eye-stones. They have sometimes been mistaken for them, and presumably would serve a similar purpose.

THE tide tables for the Atlantic coast of the United States, together with 206 stations on the Atlantic coast of British America, for the year 1891, published by the United States Coast and Geodetic Survey, are now ready for issue, and copies can be obtained by addressing the office at Washington. Price twenty-five cents, | contact the spring arms at the side are pressed outward, | the fire,

AN IMPROVED TOBACCO PIPE TOP.

The illustration shows an attachable top or cover for a pipe, by means of which, also, the tobacco may be pressed down into the pipe bowl without removing the cover. It has been patented by Mr. Martin L. Schoch, of New Berlin, Pa. The small figure shows the bottom of the cover, which has numerous perforations, and is provided upon opposite edges with upwardly curved spring arms, doubled over and extending down to clasp the outer edge of the bowl, in such way that the cover may be conveniently attached or removed. A rod having on its lower end a stuffer plate is vertically movable through a hole in the center of the cover, as indicated by the dotted lines, there being a finger piece removably attached to the upper end of the rod. The finger piece has ears at each end adapted to slide upon guides extending upward from the top of the cover, a pyramidal spiral spring being coiled around the rod




SCHOCH'S TOBACCO PIPE TOP AND STUFFER.

between the guide arms, whereby the stuffer plate will be held in elevated position except when it is pressed down to pack the tobacco in the bowl.

AN IMPROVED HOIST AND CONVEYER.

The illustration represents a device adapted for use in elevating and transferring heavy substances, carrying the load horizontally to any desired point and low ering it. It has been patented by Mr. Oren W. O'Dell of Fenton, Mich. Fig. 1 is a side view of the device locked to receive a load, Fig. 2 being a front elevation of the carrier, which consists mainly of a hollow shell. near the top of the upper section of which are journaled two grooved pulleys, while on each side is pivoted the upper end of a spring-actuated arm, which is car ried downward and has a latch-head on its lower end.

The latch-heads are normally held within the lower tubular section of the shell by springs. A horizontally extending centrally-slotted latch-lever embraces and is pivoted to the central portion of the shell, and in the forward wall of the slot is pivoted a trip-bar. In the central section of the shell, beneath a spring, which normally retains the latch-lever in contact with the tubular lower section, are two grooved pulleys over which the hoisting rope passes. The hoisting or trip sleeve has a link at its lower end to which the load is



O'DELL'S HOISTING AND CONVEYING DEVICE.

attached, above which is a peripheral flange adapted for contact with the latches on the side arms pivoted at the upper end of the carrier. The track-rope employed in connection with the device is rigidly secured at both ends, where also keepers are located to engage the latches of the horizontal latch-bar. The hoisting rope, attached to the hoisting or trip sleeve, is passed up through the lower tubular section of the carrier, over one grooved pulley and under the other within the carrier, and parallel with and beneath the track-rope, to the operating drum. When the hoisting or trip sleeve, with its attached load, is carried upward within the tubular section of the shell, its peripheral flange bears against a trip-rod, by means of which the horizontal latch-lever is disengaged from the keeper and the carrier is free to travel on the track-rope to the delivery point, which is effected by the further winding of the hoisting rope. The other latch of the horizontal latch-lever is then engaged by the keeper, and by such

releasing the hoisting or trip sleeve and permitting it to drop to deliver the load.

The Specification of Letters Patent.

The late Judge Grier of the United States Supreme Court says:

"There are few things more difficult, even for well educated and practical lawyers, than to describe a new invention clearly, and point out the principle which distinguishes the subject of it from all things known before. As inventors are rarely experts, either in philology or law, it has long been established as a rule that their writings are to be scanned with a good degree of charity.

"But it is easy to abuse this liberality to the purpose of fraud.

"The public has rights to be guarded also, and these exact that the patentee's specification shall set forth his invention so fully and definitely that it cannot be readily misunderstood." (French vs. Rogers, vol. i., Fisher's Patent Cases, p. 138.)

The importance of clearly and correctly describing the use and operation of the invention is well set forth in the opinion of a patent law judge many years ago:

"The intention of the inventor, so as to effect the object designed, is to govern the construction of the language he employs. Inventors are not always educated or scientific men. Some of the most useful inventions have sprung from an illiterate source. Genius is not always blessed with the power of language. Courts look to the manifest design, in order to remove any ambiguity arising from the terms employed. But this ambiguity must not be such as would perplex an ordinary mechanic in the art to which it applies." (Page vs. Ferry, vol. i., Fisher's Patent Cases, p. 298.)

But the comparatively recent words of Judge Miller, now of the Supreme Court of the United States, are like "apples of gold in pictures of silver" to the inventor; they shine out in the inventor's firmament like the bright moon and stars to the lonely people under the splendors of the brilliant arctic night; they contain the most important information and advice to inventors, in words which are, at once, glowing, concise, beautiful and forcible:

"The growth of the patent system in the last quarter of a century in this country has reached a stage in its progress where the variety and magnitude of the interests involved require accuracy, precision, and care in the preparation of all the papers on which the patent is found. It is no longer a scarcely recognized principle struggling for a foothold; but it is an organized system with well-settled rules, supporting itself at once by its utility and by the wealth which it creates and commands. The developed and improved condition of the patent law, and of the principles which govern the exclusive rights conferred by it, leave no excuse for ambiguous language or vague descriptions.

"The public should not be deprived of rights supposed to belong to it, without being clearly told what it is that limits these rights.

"The genius of the inventor, constantly making improvements in existing patents—a process which gives to the patent system its greatest value—should not be restrained, by vague and indefinite descriptions of claims in existing patents, from the salutary and necessary right of improving on that which has already been invented.

"It seems to us that nothing can be more just and fair, both to the patentee and the public, than that the former should understand and correctly describe just what he has invented, and for what he claims a patent." (Merrill vs. Yeomans, vol. xi., Patent Office Ga-

And the late Judge Grier, after a wide experience in patent legislation, rings out these solemn words of

"The courts always labor to protect a man when they clearly see that he has made a good invention but has got among a set of bungling fellows to draw his patent; and many a time we have had to stretch almost our consciences to help through a good invention gainst a bad description drawn by some blockhead

"The difficulty has been that mechanics did not understand law, and lawyers did not understand mechanics."—The Practical Mechanic.

A Warning to Inventors.

The Manufacturer and Builder thinks it does not require much sagacity to take the Official Gazette of the Patent Office, which costs \$5 per year, and write letters each week to several hundred patentees throughand thence to and over the sheave at the delivery end, out the country, telling them you can sell their patent, and then extracting fees by various of the well known methods of swindling; but it does call for an amount of rascality that has hitherto been considered a kind of safeguard or restraining influence in these matters. The plausible letters that can be written throw a large percentage of inventors off their guard, and the scheme must be successful, as it still goes on.

> We can do no more than warn all who receive such communications to throw the letters or circulars into

Correspondence.

Kerosene and Spiders.

To the Editor of the Scientific American:

Did you or any of your readers ever hear that kerosene attracted spiders? I have a large can of kerosene in a shed, and under the faucet, to catch any drops in drawing the liquid, is a tin. Repeatedly I have found this kerosene tin filled with spiders, large and small, which have been drawn to it, apparently, for they are not to be seen in the room elsewhere. I should have supposed the smell of kerosene would repel any insect, but these spiders come to the tin as if it were a trap for them, and, of course, find their death in it.

Newburyport, Mass.

Covering the Sun's Disk.

To the Editor of the Scientific American:

In the very interesting article on optical illusions in the Scientific American of May 17, 1890, quoted from Mr. Liverseege's paper before the Midland Counties Chemists' Association, England, one slight inac curacy occurs which I beg leave to call attention to. He queries, "What is the diameter of a sphere which just hides the sun's disk at a certain distance, say ten feet? As far as I can answer the question I should say between three and four inches." Mr. Liverseege evidently had not tried the experiment, which is very easily done, taking the full moon's disk, which is substantially of the same average apparent diameter as the sun's. The problem is also one of simple calculation. The sun and moon subtend about half a degree of arc at mean distance (32 minutes). Half a de- $2.\pi \ r$ 2.3.1416.10.12

2.360 =1.0472 inches, just about the diameter of a silver quarter dollar. At arm's length-say 21/2 feet-a buckshot 0.26 of an inch in diameter (about 1/4 inch) fully covers the sun's or moon's disk, as any one may demonstrate by practical test. HENRY H. BATES.

U. S. Patent Office, Washington, D. C., May 23, 1890.

Submarine Navigation.

To the Editor of the Scientific American:

gree of a circle of 10 feet radius=

In your issue of May 17, which is just to hand, you have given a very interesting account of the experiments which were successfully carried out with the submarine boat Goubet. In your account you state that these experiments proved that the Goubet is able to come to a rest at any desired depth, and to maintain that position for any desired time, and you further state that it is impossible to say how this paradox is realized by the Goubet, and that it is a secret between the inventor and the government.

I do not lay claim to any knowledge of the process whereby this result is achieved by Mr. Goubet in his submarine boat, but I can easily give you a description of a process whereby the result can be produced. Nearly ten years ago I wrote a book for amusement somewhat similar to "Looking Backward," that is to say, it was supposed to be an account of a theoretical socialistic government, but I never took the trouble to have the book published. I believe the manuscript has been destroyed, but I remember that among many other inventions described in the book, I had given a description of a submarine boat which had the power of remaining at any desired depth for any length of time. The process by which this result was achieved was a very simple one, and depends on a few well known natural laws. A body that is immersed in water will have a tendency to rise if its weight is less Jour. than the weight of the water displaced, and a tendency to sink if its weight is greater than the weight of the water displaced. While water is not incompressible, yet its compressibility is so slight that the weight of a given bulk of water is practically the same at the surface of the sea and one hundred feet beneath the sur- been in contact with an iceberg. face, and therefore a body that commenced to rise or fall, by reason of its weight being smaller or greater

displaced be increased in size or decreased in weight ever so slightly, it will tend to rise, and a slight decrease in size or increase in weight will tend to make it sink. While the depth of a body in water could not be determined or regulated by the infinitesimal reduction in the bulk of the water displaced, yet it can be easily controlled by the fact that the pressure of the water increases rapidly with the depth. At the surface of the sea the pressure is about 14 lb. to the square inch; at a depth of a little over thirty feet, it is 28 lb., and at 100 feet it would be about 60 lb. per square inch. A difference in depth of one foot makes a difference in pressure of about seven ounces. A delicate appliance, which could be easily made, inside the submarine boat, enabled the pressure to be shown in quarters of a pound upon a dial with a movable needle. A movable handle, sliding round the edge of the dial,

touched them. Upon the needle touching one point it completed an electrical circuit, and so started a pump into operation to empty a tank, and in that way almost perfect equilibrium, a few ounces of water ejected would be sufficient to start it in an upward direction. This would be immediately checked by the needle on the dial breaking that circuit, and completing another by touching the other point, so stopping the pump and opening a small aperture for the admission of water into the tank. The vessel would therefore continually rise and fall automatically through a distance of not more than a foot or eighteen inches at most. By means of the sliding handle the depth could be immediately altered to any desired extent, and the movable needle would then keep the vessel automatically at that depth as long as desired.

Instead of the completion of the circuit on the dial similar result could be produced by decreasing or increasing its size. A cylinder with one end open to the water, and with a piston strictly water-tight sliding in it, worked by an electrical machine, would produce the same result. Drawing the piston back a few inches would decrease the size while maintaining the weight, and the vessel would therefore sink; while forcing the piston out a few inches would increase the size, and so make the weight of the water displaced greater than the weight of the vessel, and would, therefore, cause it to rise. The dial would keep the piston moving slightly backward and forward, and therefore keep the vessel within very narrow limits of the desired depth. This may or may not be the method employed by Mr. Goubet for maintaining his submarine boat at any desired depth, but it certainly is simple, practicable, HAROLD ROWN'TREE. and sure.

Westport, Mo.

Lassar's Treatment of Baldness.

The treatment recommended by Lassar, of Berlin, for alopecia pityrodes and alopecia areata has been attended with some brilliant results. According to Dr. Graetzer's article in the Therapeutische Monatschrift, but few cases resist the treatment, and after a few applications the downy sprouts may be seen. The following procedure is to be repeated daily:

1. The scalp should be lathered well with a strong tar soap for ten minutes.

2. This lather is to be removed with lukewarm water, followed by colder water in abundance; then the scalp is to be dried.

3. A solution of bichloride of mercury, 1 to 900, the menstruum being equal parts of water, glycerine, and cologne or alcohol, is to be rubbed on.

4. The scalp is then rubbed dry with a solution containing beta-naphthol, 1 part, and absolute alcohol, 200 parts.

5. The final step in the process is an anointing of the scalp with an unguent containing 2 parts of salicylic acid, 3 parts of tincture of benzoin, and 100 parts of neatsfoot oil.

This treatment should be persisted in for a period of six weeks or longer. Lassar, who, by the way, is the secretary-general to the International Congress of this year, has done much to awaken the profession from the lethargic state into which it had fallen in regard to the treatment of alopecia. He is reported to have treated a thousand cases in the manner described.—N. Y. Med.

A Collision with an Iceberg.

The Beacon Light, an English steamship for carrying oil in bulk between Liverpool and New York, recently arrived here in a somewhat damaged condition, having

The Beacon Light was a new vessel just off the stocks when she sailed. She was built for the oil trade, and than the weight of the water displaced, would con- had, among other improvements, a large electric light tinue in the same direction for a very considerable dis- for the purpose of searching in fog. The voyage was a favorable one until the evening of May 12, when it are gathered, spread upon wooden trays, and exposed If a body that is exactly equal in weight to the water became foggy. At midnight, when the watches were to the clear sunshine and warm dry night air of the changed, the temperature of the water was found to be interior valleys of California. As the available space 54 deg. This did not indicate the presence of ice in the between the vines does not always accommodate the vicinity, but, as the fog had grown denser, Capt. Elliott ordered the engines to be slowed down.

Twenty minutes after midnight the lookout sprang down upon the deck and cried out: "There's something white ahead!"

The captain hurriedly telegraphed to the engineer to reverse the engines. The helm was put hard to starboard. The ship had answered her helm, and began to swing her head quickly around to port. Then came a shock and a crash, and the terrified sailors saw a great avalanche of broken ice tumbling down upon the forecastle head and pouring over upon the forward deck. The bluff of the steamer's bow had struck the foot of the ledge. It was a glancing blow. and threw the Beacon Light fairly over upon her beam had two points separated by a distance equal to a ends. Great masses of ice, which had been knocked quarter of a pound division on the dial, and which from the ledge, fell into the ocean, and, after sinking a or rigid.

were in such a position that the movable needle just short distance, came up rapidly and dealt telling blows upon the side and bottom of the vessel.

The ship remained on her beam ends but a moment, and then quickly righted. She now began to feel the lessen the weight of the vessel. If the vessel was in effects of her reversed engines and backed slowly away from the iceberg, on which the searcher was still pouring its light and which appeared about six hundred feet long and ninety feet high at the peaks. The captain found that the vessel was not sinking, although she had evidently sprang a leak. The air was heard escaping from one of the tank compartments of the hold which had been empty, and he immediately had all of the cocks of the tanks shut and the plugs screwed in. The pumps were started, and it was found that these got rid of the water much faster than it poured into the hold, Captain Elliott was satisfied that the vessel was still seaworthy and proceeded on his course.

The Beacon Light was built in the yard of Sir William Armstrong & Co., at Newcastle, and registers causing the admittance of water to sink the vessel, or 2,107 tons. Her dimensions are: Length, 332 feet; the operation of the pumps to raise it, on the principle breadth of beam, 40 feet; and depth of hold, 28 feet. of increasing or decreasing the weight of the vessel, a She can make thirteen knots an hour at a comparatively small outlay of coal.

Grapes for Raisins.

The California raisin industry is one of our most profitable, promising, and rapidly extending specialties. Not only so, but the raisin is winning wide reputation for our State in distant parts, and our raisin districts, especially in the San Joaquin valley, are enjoying a good share of the influx of population. A single branch of production which made an outturn last year of one and a quarter million 20 pound boxes, or in round numbers 25,000,000 pounds of dried fruit, and which bids fair to increase this amount this year, possibly 33 per cent, is naturally attracting much attention. This interest is also stimulated, no doubt, by the fact that in spite of this production and the foreign product as well, there is this year a great shortage in the world's supply of raisins. The outlook is that those who have been planting raisins so resolutely and confidently during the last few years will find themselves luxuriating in generous returns this year if no unfavorable influence prevents the realization of present crop promise.

In winter are seen the vines in their regular rows correctly aligned from any point of view. The foliage has fallen, the canes have been pruned back to a few buds, and nothing appears to the casual observer but gnarly stumps with crests of pronged spurs, the old bark black, ragged, and uninviting, the ground covered with rubbish of dead leaves and brush and clods. Such is the aspect of a vineyard until the winter rains start the growth of verdure along the rows, then follow the plowing and harrowing, or cultivating, and the sorry vine stumps are surrounded by an even surface of well pulverized soil; soon the vine feels the warmth of the spring sunshine, the foliage starts, the gnarly, spurred head of the vine is hidden beneath a tuft of crisp, delicate leaves; then, if frosts forbear, out shoot the canes with twining tendrils, the vine stump is lost to sight, the field becomes an expanse of beautiful green mounds. Back and forth go the cultivators, each time the pathway of brown soil becoming narrower, until at last vine links tendrils with vine, and the field is a sea of green; vine stump, brown soil, everything is concealed beneath the dense mantle of verdure. Such is the California vineyard at midsummer. In young vineyards there will be protruding stakes and bare patches of soil, but in the old vineyards there is neither sign of stake nor trellis. The vine pruned to support its own weight, except such as it can distribute over the surrounding soil, needs no support. There is nothing handsomer in the midsummer landscape than the green of the vineyard contrasting with the browns and yellows of the grain fields or the unimproved hillsides. Orchards are green as well, but the vine has a density of foliage and a uniform verdure which can be selected as far as the eye can perceive.

As the summer shades into autumn, the scenes in the vineyard change. The heavy clusters of ripe grapes fruit, all surrounding spaces are employed. avenues around the vines are spread with trays, and the banks of the irrigation ditch are also covered.— Min. and Sci. Press.

Artificial Gutta-Percha.

Dr. Purcell Taylor, of London, claims to have succeeded in making a new insulating material, having all the properties of gutta-percha, but with a higher dielectric resistance. The new substance, which is to be called "purcellite," is, according to the writer, very tough and elastic. A piece of iron covered with it, he states, was hammered out flat, then bent and twisted until it broke, without even cracking the covering. The cost, it is added, is only about 1-40 that of guttapercha. It may be made any color, and either flexible

COAL HANDLING MACHINERY AT THE RONDOUT YARD OF THE DELAWARE AND HUDSON CANAL CO.

A coal elevating, trimming, and reloading apparatus has recently been erected on the dock of the Delaware & Hudson Canal Co., at Rondout, N. Y. The company have possession of an artificial island in the middle of Rondout Creek, which is entirely devoted to the storage of coal. It is surrounded by a bulkhead, and can

& H. canal enters the upper end of the creek, and barges direct from the anthracite coal regions during the season are continually arriving. Some are discharged at the island. others are sent on without breaking bulk to customers.

The coal handling plant which we illustrate embodies the apparatus of the Dodge Coal Storage Co., of Philadelphia, Pa. It may be resolved into three parts: The elevators, which discharge the boats, emptying them of their cargo; the trimmers, which take the coal from the elevators and deposit it upon the heaps; and finally the reloaders, which transfer coal from the heaps to the holds of outgoing barges or other vessels.

The elevators at present in use are floating structures, constructed on the general lines of a grain elevator. These elevators have a capacity of handling about 5,000 tons of coal a day, and were constructed for this company by the Chase Patent Elevator Co. of Fall River. Mass. An endless chain carrying buckets is kept in motion around a movable drop frame, which is raised or lowered by tackle. The frame is lowered endways into a vessel's hold, and at once makes

the hold, upon which the base of the frame sets. The string of buckets carry up coal continuously, while the frame seeks its bearing and rapidly raises it to the upper part of the elevator. Here it is received in pockets and is weighed. There are two weighing hoppers, so that the elevator need not be stopped while the final adjustment of the weights takes place. It is then delivered through a short chute to the foot of the coal trimmers.

In the lower cut on this page we illustrate an improved elevator which is shortly to be tested. This presents several distinctive features, which are shown clearly in the drawing. The endless chain of buckets is retained, but the elevating arrangements are modified so as to permit it to extend outward from the pier line a sufficient distance to reach the center of a boat. The bucket chain is worked from a fixed countershaft, and the buckets perform a double role, that of elevating and subsequently of transferring horizontally the coal by drawing it along a trough. The diagram shows the easy adjustability to height of ward course, and below is attached to a windlass. This ground are not confined within a trough, the coal itself

coal. They are joined at the top, or apex, by a large joint. At the lower ends they are based upon masonry the yard from the base of one truss to that of the other, | through the trough, now bottomless, and the formation accommodate a very large number of vessels. The D. forming a tension member or chord. They are steadied of a coal heap begins. At this point, which becomes



THE RELOADER SHOWING METHOD OF RAISING AND DELIVERING COAL INTO THE BARGE.

its way through the coal until it reaches the bottom of by guys fastened to the apex. An endless chain is ar-the great truss, which may be several hundred feet ranged with pulleys so as to travel up and down in two in length, is swung around in the arc of a circle, troughs, going up in one trough and descending in the against the base of any pile which it is desired to other. These troughs are carried by the truss on one reload into a vessel. side of the pile, termed the conveyer truss. At intervals on the chain square plates of iron or floats are attached that extend down from it and scrape along upon the bottom of the lower trough. The other trough lies along the upper member of the truss and is more properly a guide, the plates occupying the reverse position in it. Coal thrown into the lower trough will follow the motion of the chain. The floats fit the trough approximately only. The bottom of the trough up which the coal ascends is a steel band or ribbon 12 in. wide and 1/8 in. thick. At its lower end it is attached to a drum, around which it can be wound, while to its upper end a wire rope is attached by a shackle. This rope runs up the truss under the center of the working trough, and is carried around a pulley at its upper end, then running down to the base of the frame, being contained within a gas pipe on its down-

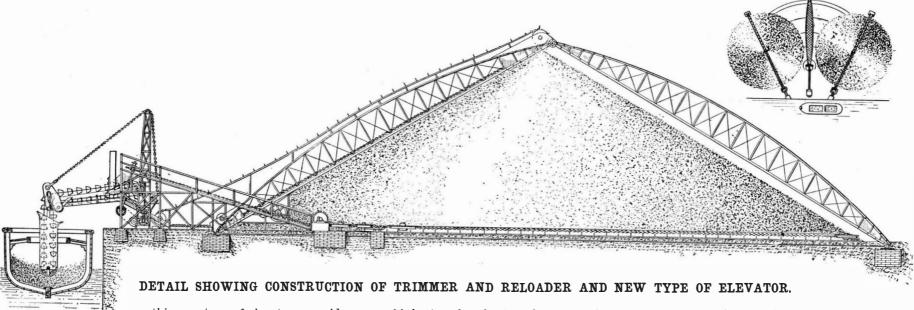
shear frames are used, whose general features of con- Coal is now discharged from the elevator chute to a struction and arrangement are shown very clearly in small pocket, and falls between the floats at the lower the engravings. Two trusses are used for each pile of end of the conveyer truss of the trimmer, near the ground level. The floats actuated by the chain draw pin passing through them, forming a species of hinged the coal away through the trough. Acted on by the moving floats, the coal is carried up the inclined trough and piling, and in addition two tension rods run across until it reaches the end of the ribbon. Here it falls

> the apex of a cone of coal, the mass rapidly rises, and in a few minutes the ribbon has to be still further advanced. In this way a conical heap is formed. As it rises it acquires greater area of base, and the ribbon is shifted less frequently. The same operation continues until the heap reaches the apex of the trusses. The two trusses are placed as nearly as possible at the angle of repose of coal, and it is surprising to see how closely the proper angle has been obtained. This angle is about 50° at the point of juncture and abuts at an angle of about 30° with the ground.

> The coal reloaders work on the same general principle. One of them is shown complete in the center of the upper front page engraving, and the pivoted end of the truss and the elevated path of the delivery end is shown in accompanying cut. An endless chain. armed with floats, is carried around a truss, which in this case lies on its side upon the ground, and which is supported by wheels which run on circular tracks. The truss is pivoted at one end, and by means of a windlass worked by hand, which operates the chain running along one of the tracks,

As the chain approaches the edge of the wharf, it is carried up so as to form an elevator and feed the coal into hoppers. From these hoppers it is drawn into pockets for weighing. It is weighed and then discharged through a chute into the hold of a vessel. Here also it is screened. The reloader differs from the trimmer, as far as its operations upon the level ground are concerned, in having no trough. In operation, when it is swung in against the base of a heap, the floats cut into the coal and scrape it away from the base of the heap and bear it on to the scales and load-

A gang of men is in attendance, who regulate the flow of coal in order that it may not be too rapid, who keep the tracks clear, so that the reloader can be swung in against the heap, and who operate the windlass as required. Although the floats on the level



is to be established upon the pier.

By the elevators of whatever system, the coal is lifted from the boat's hold and passed through a chute to the base of the trimmers. During this passage it is screened, a portion of the bottom of the chute being formed | bon and closes the trough for a greater or less portion of open work for this purpose. While much of the discharging is done without any manual assistance, a gang of trimmers is kept in the boat, who shovel coal down to the mouth or lower end of the elevator frame.

Having reached the dock, the coal has next to be raised and formed into piles. For this purpose trussed cides approximately with the lower end of the truss. tracks. As the latter has to serve for two heaps,

this new type of elevator, | provides a movable bottom for the trough, one which which it will be observed can be drawn up as far as desired, or which can be lowered, always closing the bottom of the trough for the extent which may be used. The lowering operation consists in feeding out rope from the windlass and winding the ribbon in upon its drum, so as to keep it tightly stretched. The reverse operation draws up the ribof its length. In using the apparatus for trimming coal the following is the sequence of operations:

The chain with its floats is put in motion. The steel ribbon is drawn up to a point a little beyond the proposed base of the pile, one point of which always coin-

forms windrows which act as the sides of a trough, and hold the moving coal perfectly in place. Where it elevates the coal, troughs are provided.

This gives a general idea of the operations of the three parts of the plant. In the outline drawing already alluded to, the elevator, trimmer, and reloader are all shown in their proper relations to each other. At the base of the conveyer truss is shown the drum on which the steel $\,$ ribbon is wound. Along the base of the heap the reloader chain can be traced, which afterward ascends the inclined plane on the left side of the cut. The small plan shows the formation of two coal heaps with the reloader between them, resting on the circular the machinery is arranged to drive the chain in either

As regards other details, the chains of the trimmers and reloaders are driven by sprocket wheels. This would not answer for the elevators of the type now in use, as they have to be raised and lowered. A short endless chain, driven from a sprocket wheel, lies within Street, Brooklyn, N. Y., to whom those desiring fur- from the hooks on the car delivery bar, and they fall

the main bucket chain. Teeth are attached to its links which, catching the links of the bucket chain, drive it at whatever level the frame may be set. Tension screws are applied to the bearings to keep the chains stretched. Between each pair of links where they would otherwise come in contact with each other is a bearing block of malleable iron that prevents wear and supplies a more fixed journaling for the end of the link.

The capacity of the yard is placed at 120,000 tons. There are six trimmers. The largest pair, 74 feet high and 260 feet spread, can form a pile of 30,000 tons capacity. There are three reloaders, one for each pair of trimmers. Five elevators are at present in use. In general the conveving machinery can dispose of two or three tons a minute. One important feature is that the coal is never dropped more than a foot, so that the formation of slack is avoided. Two engines, aggregating about 200 horse power, drive the trimmers and reloaders, of course not all at once.

The large capacity of the yard provides an element of security

ply. It represents the distributing point for anthracite coal by water in all directions, while coal may be sent by barges across the Hudson River to be transferred to other railroads. Improved coal-handling machinery makes such transfer economical.

AN IMPROVED ELEVATOR CAR.

The illustration represents an elevator car designed to facilitate the handling, transferring, and stowage | slot, adapted to engage and release the hooks by which into cars of grain that has been deposited in cribs or the filled mail bags are held upon a properly arranged granaries along the line of a railway, affording an elevator privilege at every station in the country upon around the circular chamber until their momentum is roads employing such cars. It has been patented by lost by friction. The station delivery bar, as shown,

divided into three compartments, one of which accommodates a boiler and engine, the smoke stack being hinged to fold down upon the car roof when the car is in transit. In the second compartment is a frame, adapted to be raised by chains and windlasses, or lowered so that its top will be flush with and form a portion of the car roof, the windlasses being located in the third compartment. The framework supports hoppers connected with scale beams so arranged that the weight of the grain may be read by an attendant upon the car roof, and the hoppers have discharge orifices to a conveyer belt that leads to a chute extending outward through the side of the car, where it is connected with such number of conveyers as may be necessary to reach the car that it is desired to load. A bucketed elevator is provided to transfer to the car the grain or corn to be handled, the elevator delivering directly to the receiving trough of a combined sheller and separator, and in connection with this elevator is a conveyer driven by a chain connection and arranged to be passed beneath the flooring of a crib or granary. This elevator is designed to have a capacity of three thousand bushels per day, while requiring the labor of only four men to operate it.


Presence of Mind in a Parrot.

A dispatch to the New York World from St. Louis says: Several days ago a thief entered the house of Dr. D. Morrow, at No. 308 Jefferson Avenue, and, choosing between a sideboard full of sil-

took the latter. The error of his preference was soon made manifest to him when the burglar reached the street, for the parrot set up vociferous cries of "Stop thief!" and whistled up all the dogs in the neighborhood. The thief stood this as long as there seemed is a curved rail adapted to engage the hooks of the the faintest show of escaping in spite of it, but at mail bags held upon a delivery bar swung out from the last, as men, boys, and dogs closed around him, he side of the car. This car delivery bar is adapted to be threw down the cage and nimbly sped away, but was swung out and in by means of a cord passing to a drum soon arrested.


AN IMPROVED MAIL CAR.

The illustration represents a novel construction designed to facilitate the delivery of mail bags from a moving train, and also the taking up of mail bags by such a train, which forms the subject of several patents



ELLIOT'S MAIL CAR AND DEVICES FOR RECEIVING AND DELIVERING MAIL BAGS.

between the front and rear trucks, and arranged upon a vertical axis, the chamber having at one side an entrance spout, which, by turning the chamber on its axis, will be swung out at the side of the car. This spout may be joined to the circular chamber by a hinge, if preferred, when it would be swung out independently of the inner chamber. In the top of the spout is a delivery bar, the bags being then carried into and Mr. James E. Snevely, of Chetopa, Kansas. The car is is hinged to standards at a short distance from the side rotten leaves, mostly mixed with cowdung, and with-



SNEVELY'S ELEVATOR CAR.

verware and a red-tailed gray parrot in a gilded cage, of the track, and a chain or cord extends outward from to dry. The operation of drying is facilitated by havthe bar to a fixed support, whereby the bar may be readily held at the desired height. The station receiver is shown in the form of a rectangular box sunk at the side of the track, and extending partly over it inside, simple connections with such drum also afford- the effect.

ing ready means for turning outward the spout of the circular chamber, this drum, with the crank or lever by which it is operated, being the only portion of the mail receiving and delivering apparatus which takes up any space within the car proper. The curved bar located issued to Mr. William H. Elliot, of No. 499 Eighth at or near the platform of the station releases the bags

> automatically into the box sunk under the track, where they are in no danger of being carried by momentum under and being crushed beneath the wheels of the cars, as sometimes happens when they are thrown loosely on the platform of the station. The bags may be delivered by the car and collected simultaneously, as the operations of delivery and collection do not in any way interfere with each other.

African Indigo.

The production of indigo in West Africa, says the Deutsche Wollen Gewerbe, is almost entirely in the charge of women, and its extent depends upon the manufacture of cotton goods by the natives. How important this industry is can be judged from the fact that millions of meters of cotton fabrics are annually manufactured, upon the primitive hand looms of the country, for the domestic consumption and for export. Especially extensive is the export of these goods to Brazil, where they have become very fashionable and are particularly used for decorative purposes. The

against strikes or other interruptions in the coal sup- ther particulars should apply. The receiver consists most popular color for these fabrics is the blue derived of a cylindrical chamber located below the car floor from indigo. A commission which, in 1886, was sent by the government from Lagos to Yoruba, to report on the culture of indigo, stated that in the city of Ibadan, with a population of about 150,000, nearly everybody is clothed in blue stuffs. Upon the banks of the Gambia River this industry is carried on very extensively. The indigo is there known under various names, as "Carro" in Mandingo, "N'Gangha" in Volof, "Elu" in Yoruba, "Suini" or "Luni" in Houssa, while the plant is called "Baba." In the valley of the Niger River the pure precipitate is produced, in which form alone the indigo has a market value. In Gambia and Yoruba it is found in the form of balls of

> out commercial value outside the country. The process of extracting the indigo is as follows: In an earthen vessel of about 60 quarts capacity the leaves are steeped and thereby an extract produced, which is fermented; then the liquid is poured off and exposed to the action of the air. When the precipitation takes place and all the dyestuff has settled to the bottom of the vessel, the supernatant liquor is poured off, the pulverulent precipitate mixed with a little gum and formed into small balls, etc. The materials to be dyed are steeped in the extract before exposing it to the air, and dried in the open air, which operation is repeated until the desired shade is obtained. For the production of stripes or of patterns in different shades of color, the material is sewed together where a lighter shade is desired, whereby the intensity of the blue is diminished.

Paper Matrices.

Paper matrices for making stereotype plates from type forms, used in newspaper offices, are prepared as follows: Make a jelly paste of flour, starch and whiting. Dampen a sheet of soft blotting paper, cover its surface with the paste, lay thereon a sheet of fine tissue paper, cover the surface with paste, and so on until four to six sheets of the tissue paper have been laid on.

The combined sheet thus made is then placed, tissue face down, upon the form of types, which are previously dusted with whiting, and with a brush driven down upon the types and thereon allowed

ing the types warmed by placing them upon a steamheated table. A blanket is placed over the paper during the drying operation.

A WEAK galvanic current, which will sometimes cure a toothache, may be generated by placing a silver coin on one side of the gum and a piece of zinc on the other. Rinsing the mouth with acidulated water will increase

Telephone Engineering

In a recent paper on this subject read before the New York Electrical Society by Mr. John J. Carty, he says:

Telephony is not wholly confined to the study of electricity; a broad and comprehensive knowledge of the subject requires also some familiarity with the physiology of the human voice and ear and an intimate acquaintance with the science of acoustics. A telephonist should be a good deal of a physicist.

The phonograph is destined to form an important part of the telephone system of the future. At some time no doubt a phonograph may be inserted in a telephone line to act as a sort of "talk meter," recording all conversation which goes over it. I once thought of a curious use to which the phonograph might be put, that is, in transmitting speech through one of the existing ocean cables. I have no doubt that a cable could be designed which would enable us to talk direct to Europe. In such a cable the idea would be to have the capacity and resistance as low as possible. Perhaps if there were a cable ten feet thick, we might talk through it. With the present cables signals are transmitted so slowly that before one telephone vibration reaches its destination, another is piled in on top of it, and confusion is the result. Now, my idea was to first speak into a phonograph and then turn the cylinder at a speed no faster than the cable can take care of the impulses, and to have at the other end a phonograph, also revolving slowly (but not necessarily synchronously), upon which a record would be made. This second cylinder could then be revolved at the proper speed, and if all went well, the transmission of speech through an existing open cable would have been accomplished. It has been estimated from a microscopic examination of the word "Hello" on a phonograph cylinder that it contains sixteen thousand indentations. If this is true, it would be quicker to send the phonograph cylinder by mail than to rely upon the cable.

The radiophone of Prof. Bell involves the most delicate and complicated theories of interaction within human knowledge. By means of this wonderful instrument, as you all know, it is possible to telephone between distant points without the aid of a wire. The ether is used to convey the impulses. This instrument has not yet found its way into practical use, but must some day form an important part in telephone systems

Telephone engineering is a science of the future. It is interesting on account of its possibilities rather than because of what has been accomplished. At the same time, the work which is daily being carried on by the system of the Long Distance Company shows that the plant of that company is unique among the engineering feats of the world.

Before the introduction of the telegraphs and railroads into this country it was doubtful if our union of States would be rendered sufficiently homogeneous to hold together; but steam and the telegraph have, up to the present time, enabled us to expand far beyond the conceptions of our forefathers and still remain the prosperous and united country that formed their ideal. Still, as our civilization becomes more complex, there is a demand for a more complete intimacy between the various portions of our body-politic, and the long-distance telephone comes in to meet this want and supplement the railroad, telegraph, and mail.

There is a possibility in connection with long-distance telephone service which has never before been pointed out, and that is its effect upon the language of our nation. As is well known, where people in different sections of a country rarely come in speaking contact with each other, there is a gradual change in the language which ultimately results in the formation of a dialect; and while the telephone can never compensate for those differences in speech which are due to climatic influences, it will be an important factor in preserving the uniformity of our language.

The telephone has never been used in a great war, but it is capable of martial application, perhaps not as important, but not less unique, than characterizes its use in time of peace. A short time ago, General Manager Hall, of the Buffalo Telephone Company, assembled in less than half an hour the entire Board of Trade of that city to attend a meeting on an important subject connected with their commercial interests, and which meeting could only have been called by the aid of the telephone. This should suggest to our military authorities its utility in the mobilization of the various State militia organizations. With a telephone in every block in every city in the land, it would be possible to assemble all of the State militia of this country in a few hours. In Germany, the telephone, like the telegraph and railroad, is controlled by the government, and telephone officials are assigned to a regular place in the field, to be taken on the commencement of hostilities.

Some time ago Mr. Preece made some experiments to determine the effect of the great Deptford 10,000 volt alternating current dynamo upon neighboring telephones, and he came to the conclusion that when this dynamo was working, all of the telephones in London would be interfered with, owing to their connection

with the earth. At that time I pointed out that by means of a dynamo properly connected with the earth and a set of telephones a besieged garrison might communicate with a relief party by signaling through the earth itself. Similar signals might be sent with the aid of a telephone from a ship to the shore, or from one ship to another. In this connection a remarkable statement has recently been attributed to Mr. Preece, to the effect that the operation of the Deptford dynamo created disturbance in the telephones of Paris.

Microscopical Notes.

Preservation of Alga.*-Having been perfectly successful in preserving the color of many of our fresh water algæ, it may be that the same method would prove successful with desmids. My plan is simply to have a wide-mouthed bottle, with glass stopper, filled with distilled water, in which I have a number of pieces of camphor. When it is desired to mount the algæ. I place a portion of the same in some of this camphorated water, to which a few drops of glycerine have been added, in a watch glass. At first it will become a vellow lemon color, but after a few hours the original green returns in its full vividness, and then I at once mount in a shallow cell, with a portion of the fluid. Draparnaldia plumosa thus mounted, twenty years ago, is to-day as beautifully green as at first, and the chlorophyl seems to be unchanged.

Camphor water is made by placing a lump of camphor in distilled water and leaving it there for several days, or until the fluid acquires a strong camphoric taste. It is used for mounting certain delicate vegetable structures. Creosote water, used for the same purpose, is made by dissolving creosote in a mixture of one part of alcohol and thirty parts of water.

Methyl alcohol, alcohol and glycerine, alcohol and carbolic acid, glycerine and honey, and a thousand other mixtures have been suggested from time to time as media possessing real or fancied advantages for general or special mounting purposes, but an experience of nearly twenty years with glycerine, balsam, and dammar has convinced me that these are practically all-sufficient, save in very isolated cases, as for instance where a liquid with a very high refractive index is required for some special investigation.†—The Microscope.

Confectioners' Secrets.

"People think that we charge a great deal for putting ice cream in moulds," said a confectioner to a Star writer the other day, "but that is because they don't realize what a skilled and difficult labor it is. It does seem a high price to pay \$2.50 for three pints of water ice—itself worth only 75 cents—in a shape. However, you will readily see that it is not excessive when I describe the elaborateness of the process. Suppose you order your three pints of cream in the shape of a hen, which is a comparatively simple one. I say you can imagine that it is merely necessary to squeeze the material into the mould with a spoon and then empty it out of the form, all ready to go on the table. As a matter of fact, the filling of the mould requires great care and skill.

"The operator has to take the material bit by bit and force it with his fingers into every crevice of the interior of the pewter, which is usually in two or three pieces. In the case of the hen, the bird opens into two halves from bill to tail, at the back, and the workman, seated before a row of tubs containing different kinds of cream, first fills in the wings with chocolate; then he stuffs the places for the bill and crest with orange water ice, and loads the breast cavity with speckled bisque to give the proper effect. The tail is filled with pistache and the body suitably made up otherwise, the mould being finally closed and the halves fastened together again. But that is only the beginning. Next, the mould thus stuffed must be put in a freezer, with ice and salt around it for a while, and when it has got thoroughly hard, the cream hen is taken out of the mould and put in a cold air box to freeze some more. When it comes out of that it is like a rock, and the last thing is to touch up the feathers with water colors, outline the eyes, and give a smooth finish to the general effect. Then you have your hen natural as life, with a vellow beak and crest, brown wings, speckled body, and green tail. May be you seat her in a nest of spun sugar to heighten the effect. This is what you call art. The ice cream, too, tastes better when so prettily served. Of course each kind of mould is filled on a different artistic plan. A swan, for instance, would be all of white vanilla with a yellow water ice bill."

"Where do the moulds that you use come from?" the confectioner was asked.

"From Paris," he replied. "They are very expensive. Twenty-five dollars apiece they cost, if not very elaborate. Pewter is the material always used, and I think they are made on wooden models. You can see for yourself how carefully they are made—each

* W. H. Wamsley, in Journ. of Micros. and Nat. Sci.

† F. L. James in Mic. Bul.

feather distinctly carved out so that it shows naturally in the cream bird. Beasts of different kinds and other things are equally artistic in other ways."

"You were speaking of spun sugar. How is it that you make it?"

"That is a confectioner's secret, and I oughtn't to give it away. However, I will tell you. No end of people exercise their wits to the point of despair in trying to make spun sugar. They know how to boil the sugar to just the right point, so that it will spin beautful threads, like silk; but when they have spun a few such threads, laboriously-not enough to fill a spool, perhaps - the mixture gets hardened and 'sugary,' and wont spin any more from the forks or whatever unsuitable instruments are employed. Now, I will inform you very simply how to make as good spun sugar as a confectioner can, in any quantity you may desire. Take two parts of granulated sugar to one part of cold water and stir them together in a saucepan-the larger the quantity, the easier the operation.

Let the mixture boil hard, without stirring, until a little of it dropped into cold water becomes at once as brittle as glass. Then remove the saucepan to a table and you are ready for business. Previously you must have provided yourself with a baker's egg beater, the wire end of which you have cut off with wire nippers, so as leave a handle with perhaps fifty long wire points projecting from the end. This is the tool with which spun sugar is made. You dip it into the saucepan and draw it out, a thread of candied sugar hanging from each point, and thereupon you wave the tool in every direction, to the right and left, over your head and all around as far as you can reach, above the greased pans with which you have completely covered as large an area on table and floor as possible.

When I make spun sugar, I place in the middle of a large room a large quantity of the boiling sugar and cover the entire floor, save the small space necessary for standing room, with huge bakers' pans. Then my assistant and myself dip our wire brushes into the hot candy and throw the spun threads all over the place, up to the ceiling and this way and that, redipping the brushes as often as is necessary, until the room looks like a silk factory. Finally, when we have spun all we want, it is gathered up and made into any shape desired. By the way, it may interest you to know that if you will dip white grapes, mandarin oranges, figs, nuts and such things into the same mixture that is prepared for spun sugar, you can make in this way as good fruit glaces as can be bought at any confectioner's. When the sugar has been boiled to a 'crack," pour it into previously warmed cups, drop in your fruits, fish them out as quickly as possible with forks, place them on greased pans, and set them out in the cold for a few moments. Twenty minutes later you will have the most delicious candies procurable. Would you like to know how to make ice cream for yourself as well as any confectioner can make it?"

"Very much indeed."

"Nothing could possibly be simpler.

"In the first place use pure cream, unmixed with milk or water—so long as the cream is not unusually thick—and fresh fruits. If you want to make strawberry ice cream, take a full quart of strawberries and a quart of cream. Mash the strawberries, put some sugar on them, and let them stand an hour or two. Then mix them with the cream and sweeten to the taste. Put the mixture into a freezer, turn the crank, and when it is frozen it will be as good ice cream as any one can produce. For orange water ice take the juice of a dozen oranges and three lemons and put with it as much water as there is juice, with sugar to suit the taste: then freeze it. The reason why homemade ice cream is nearly always a failure is that housewives will put milk or even arrow root into it."

"Is not a good deal of ice cream wasted by getting stale on your hands?"

"Not so much as a half pint. It will keep indefinitely in the porcelain-lined vessels we use. Tin is not good for the purpose, because it corrodes. How do we dispose of cakes that get stale on our hands? Throw them into the garbage barrel; nobody is poor enough hereabouts to want stale cake. The dough nuts and one or two other things sometimes are given to the garbage man personally. We don't lose so much in that way as you might suppose. Our loss is chiefly on charlotte russes, cream cakes, and eclaires, all of which sour in a day. The demand for these goods is very capricious, and we can never tell how many will be called for within a given 24 hours. May be 20 or 30 charlottes, for instance, will be left on the counter of an evening to be thrown away next morning. Mixed cakes, such as pound cakes, keep much better, though all cakes are best not later than the day after they are made. Macaroons will last fresh enough for a week. Pies are never left on our hands, because the demand for them is a very steady one. We might keep cakes for a long time in cold, air-tight boxes, but it is a trade necessity to have them always exposed on the counter or in a glass case that is constantly opened.—Washington Star.

WOOD CARVING.

To one having an idea of form and proportion, wood carving is not very difficult, even though a practical knowledge of drawing and modeling be wanting. Creditable specimens of carving have been produced by means of the pocket knife alone, by persons having dextrous hands and good eyes; but it takes a good workman to produce a fine job with poor tools, or none at all, therefore the average wood carver will be obliged to rely somewhat upon tools and appliances. In fact, the more complete the set of tools and the more perfect the accessories, the more readily can the work be done and the more satisfactory the result.

The principal tools are gouges, chisels, parting tools, curved and straight, a heavy mallet, a light mallet, a solid bench, and some clamps. As to materials: For the beginner soft woods are best, such as pine, whitewood, or cedar. After a little experience, pear, black




Fig. 3.-VIOLET PANEL.

walnut, and oak may be tried. Nine-tenths of the difficulty in carving is in working one's self up to the point of setting out in the work. The chances are that in the beginning the tyro will not succeed in producing the exact forms desired; but progress will be made with every successive trial.

It is, indeed, difficult to give any explicit directions for carving. We might almost say, here are the materials, the tools, and the design, the whole of carving is to take these tools and cut this design from this piece of material, using your own judgment, at the same time "making haste slowly."

The tools required are shown in Fig. 1, 1 being a firmer, 2 a straight gouge, 3 a curved gouge, 4 a bent chisel, 5 a front-bent gouge, 6 a back-bent gouge, 7 a parting tool, 8 a curved parting tool, and 9 a macaroni tool. These tools can be purchased either separately or in sets. There are other forms and many different sizes. It is well to begin with a half dozen medium sized tools, and then learn by experience what further tools are required. A flat and curved chisel and a flat and curved gouge, each one-half inch wide, a narrow deep gouge, and a parting tool are sufficient for the

The design is marked upon the wood to be carved. and the outline is shaped by means of a scroll saw, if pressure pipe of 8 inches diameter, manufactured by

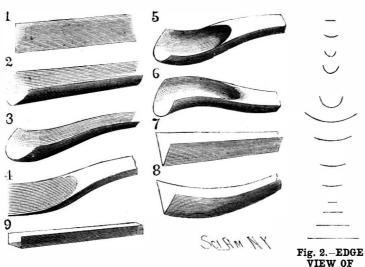


Fig. 1.-CARVING TOOLS.

nent part is isolated from the rest by cutting down its sides with the straight gouges and chisels. Then the lower portions are roughed out, and so on until each part of the block is reduced to the requisite thickness. In this part of the work a mallet is required to drive the gouges and chisels into the wood and remove superfluous portions.

In the later operations of paring the work to give it the final shape no mallet will be required, the tools being pushed forward by the pressure of the hand. Duravoid cutting too deeply, or raising slivers that run into the wood and spoil the work. Where the carving

is done on a flat surface in low relief, gouges having little curvature are required.

The tools should be kept as sharp as possible, to se cure smooth work and to economize labor. Carving tools are usually sharpened from both sides by means of suitable oilstone slips and by leather strops charged

The wood while being carved is held in place on the bench by means of screw clamps, or by pointed screws passing upward through the bench into the back of

In Fig. 3 is shown a panel of violets, which may be copied after some experience is gained. It is easier, however, to copy other carvings than to produce the work from engravings.*

Simple subjects should be chosen, and no work should be passed until it has been made as perfect as the tools, materials, and ability of the carver will permit. A final finish imparted with fine sandpaper is admissible: but neither sandpaper nor putty should be depended upon as material aids in this kind of work.

American Flax.

The tariff discussion has brought out some interesting facts with regard to flax production in the United States. More than a million acres in our Northwestern States are annually planted with the flax plant, but very little linen cloth, and that of the coarsest quality, is made here. A few mills are engaged in the manufacture of twine and thread from the fiber, but the flax is chiefly grown for the seed, of which some thirteen million bushels are produced each year. The crop is raised on new ground, the seed being thinly sown, and without cultivation, bearing a heavy yield of seed. When this is ripe the plants are cut by horse reapers, the seed thrashed out by a machine, and the straw burned on the ground. The fact that flax is not grown here for its fiber is laid by some to the account of our climate as being too dry and hot for its best development, but by others to the great cost of cultivating the plant with such an end in view. In Europe each farmer devotes but a small plot to flax, prepares the soil as carefully as for a garden bed, sows the seed very thickly, and keeps the crop nicely weeded. The plants, coming up closely, grow tall and branchless, developing the fiber at the expense of the seed, and they are pulled up by the roots before the seed ripens. After this the fiber must be extracted on the farm by laborious hand processes, as it costs too much to send the flax in bulk to the market. It will be easily seen that, even were our climate propitious, American farmers would be slow to engage in such a time and labor absorbing industry.—Garden and Forest.

Ingenious Expedient in Hydraulic Engineering.

F. S. Pecke, a civil engineer at Watertown, N. Y., lately accomplished in a very simple, cheap, and expeditious way what is usually a difficult and expensive operation—the laying of a long line of pipe in deep water. He had occasion to lay nearly 1,000 feet of suction pipe at Rouse's Point. The water was needed for manufacturing purposes, and as it was found that water near the shore was more or less roily and impure, it was necessary to have the inlet a considerable distance out into the lake. He purchased for the purpose a steel

> the Spiral Weld Tube Company, at East Orange, N. J., and used for couplings cast iron flanges, weighing, with bolts and gaskets, about 65 pounds to the pair. Plugging the end of the first length, he pushed it out on the surface of Lake Champlain and connected the second length, pushing this out in turn until the whole line was coupled. It then presented the unusual spectacle of a line of 8 inch pressure pipe, nearly 1,000 feet long, floating with a displacement of only 31/2 inches of its diameter. When the requisite length had been connected, the joint or receiving any injury. No buoys or floats were used in the operation, and no apparatus of any kind. The pipe is now in use as the suction of a steam pump, and gives perfect satisfaction. Work of this kind usually involves the

the design is to be in high relief, and the most promi- use of expensive and troublesome flexible joints, and Mr. Pecke's ingenious expedient is worthy of record. American Gas Light Journal.

TOOLS.

Production of Heat in Living Bodies.

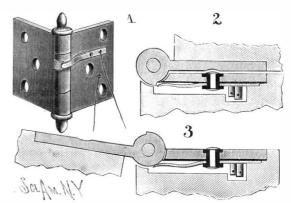
Heats of combustion of the principal nitrogen compounds contained in living bodies, and their role in the production of animal heat, by MM. Berthelot and Andre. - The data and results are given for sixteen nitrogenous bodies. The average heat of combustion is 9,400 cal. for fatty bodies, 5,700 cal. for albuminoids, ing this operation of paring, great care is required to and 4,200 cal. for carbohydrates, taking one gramme of

> *The reader is referred to "Wood Carving," by Fred Miller, and " Manual of Wood Carving," by W. Bemrose,

each substance. The conclusion is drawn that a weakening of the organism, with diminution of power of consumption of the food digested, shows itself first by general deposition of the most difficultly eliminated substances, fatty matters, then by failure to get rid of nitrogenous bodies, and finally by incapacity to consume the carbohydrates.—Academy of Sciences, Paris.

HINGE CONNECTION FOR ELECTRIC BURGLAR ALARMS.

The invention herewith illustrated provides means whereby the local battery circuit used to ring an alarm will be instantly closed when a door to be guided by the alarm is moved on its hinges. It has been patented by Mr. William M. Bleakley, of Verplanck, N. Y. Fig. 1 is a side view of a door hinge having such a circuit making and breaking device, Figs. 2 and 3 being sectional views. On one leaf of the hinge is applied any suitable insulating material, such as cardboard protected by varnish from moisture, and upon the insulating material a leaf spring forming a good conductor is so secured as to project toward and be adapted to engage the hub of the leaf. To insulate the spring from the leaf, the fastening is made by means of a rivet enveloped with insulating material, as shown in Figs. 2 and 3. The hub has a slight projection, formed by an annular flattened rib cut away for a short distance near the leaf, producing a recess which prevents contact with the spring when the hinge is folded, as shown in Fig. 2. Between the insulated rivet and the inner end of the spring is a binding post connecting the battery wire with the spring, another binding post on the hinge leaf connecting the other terminal of a battery circuit thereto. With this arrangement, when the door is closed, and the hinge is in the position shown in Fig. 2, the circuit remains open; but on the door being party or fully opened, the circuit is instantly closed and the electrical connection sounds an alarm. The device can also be readily arranged to sound the alarm when the circuit is opened, instead of when it is closed, by



BLEAKLEY'S HINGE FOR ELECTRIC BURGLAR ALARMS.

reversing the position of the enlargement on the hub, so that when the door is closed the spring will bear on the hub and produce a normally closed circuit that will be broken when the door is opened.

Indian Copper.

Dr. Charles C. Abbott, the Curator of the Archæological Museum of the University of Pennsylvania, re cently read a paper on "Implements from the Workshop of a Prehistoric Coppersmith." Dr. Abbott in his prefatory remarks referred to the two views now prominent with reference to the peopling of America. The one that the Indian is indigenous and native to this country, the other that from successive migrations from other continents a people arose that finally became the now readily recognized American Indian. "There is much to be said," he continued, "in favor of the former view, and yet I cannot myself summarily dismiss the arguments in favor of trans-oceanic migration." He then proceeded to discuss the use of copper among the Indians.

It is mentioned in the earliest references to Indians by European visitors to America. Captain John Smith, line was towed to position, the plug at the in his history of Virginia, speaks of the Indian women end removed, and the pipe sank easily in of the Southern Atlantic coast having pendants of cop-16½ feet of water without breaking a per, and again that "the Mangoaks have plenty of it, and beautify their houses with great plates thereof." Captain Smith found the Virginia Indian covetous of copper, and refers to a common personal ornament, consisting of "a broad piece of copper," and also to the custom of throwing pieces of copper in the river, when passing by their burial places. The records of the visitors and settlers in New England in the 17th century contain frequent references to copper, and Champlain records of an Indian whom he met in the valley of the St. Lawrence, that "he drew from his bag a piece of copper the length of a foot, which he gave me; the same was very handsome and very pure; giving me to understand that he had a quantity of it where he had taken this, which was on the border of a river near a great lake." These many references to copper give no hint of its use for any other than ornamental purposes, and yet, besides a few scattered beads, the few objects that have been procured from graves and village sites along our Northern Atlantic coast are either spear heads, arrow points, or celts.

RECENTLY PATENTED INVENTIONS. Railway Appliances,

CAR COUPLING. - James Mutton. Frisco, Utah Ter. This invention is designed to provide a coupling with which any form of drawhead may be conveniently and expeditiously attached to the draw bar, as well as a drawhead which will remain locked with an opposing drawhead, the device being one which can be uncoupled from the top or side of the car.

CAR COUPLING.-James F. Shannon, Macomb, Ill. Combined with an apertured drawhead a guide block, and a plate spring extending therefrom attached to the drawhead, is a slide block and a plate thereon to support a coupling pin in uncoupled position, the device being an improvement in link and pin couplers, whereby the coupling may be effected automatically.

CONNECTING ROD FOR BRAKE BEAMS. --Christian Feil, New Utrecht, N. Y. The main rod has attached thereto a bent supplemental rod, notched clamp plates being applied to the rods, one at each edge of the brake beam, making a secure connection with the beam without enlarging, boring or recessing it, the invention being applicable for street and other cars.

BAGGAGE CHECK.—Frank H. Crump, Washington, D. C. This is an excess tag with protective flap and bearing underneath similar coupons with printed scale of excess in weight and the date, to be punched by the agent, the coupons being successively torn off by each road over which the trunk passes, and thus constituting a basis of settlement with the road first receiving the trunk.

Mechanical,

WORK HOLDING TABLE FOR CARVING Machines.-Frank R. Potter, New York City. This is a table for supporting work of different lengths and widths, or work curved upward or downward or to either side, without the use of blocks or plates, the invention covering various novel features of construction and combinations of parts.

DRESSING TOOTHED CHISELS.-Floyd G. Smith, Buckhannon, West Va. This invention provides a machine for dressing chisels used by marble and stone cutters, there being used, in connection with a punch, a die made in sections and adjustable, so that it can be set to suit any suitable size of punch, for the dressing of the most delicate carving tool or the largest size of chisels.

FRICTION CLUTCH. — William H. Mc-Connell, Nelsonville, Ohio. This is a device designed to be simple and durable in construction and especially adapted to all classes of hoisting and other machines comprising two segmental arms pivoted at one end of the driving pulley, toggle arms connected with their free ends, and a block or crosshead sliding radially on the driving pulley and connected with the toggle arms

Agricultural.

CORN PLANTER.—Knut Buland, Linn Grove, Iowa. This is a machine in which the seed dropper also acts as a marker, the ground being broken in advance of the planters by pulverizing disks, while grooves in the drive wheels, following in the track of the planters, cover the earth over the seed dropped.

SEED PLANTER AND FERTILIZER DISTRIBUTER.-John M. Johnson, Prosperity, S. C. This is a machine of the sulky class designed to simultaneously plant two rows of cotton or other seed or distribute two lines of fertilizer at variable distances apart, and whether the rows or lines be straight or laterally crooked, while most of the mechanism is within easy reach of the driver from his seat.

SICKLE DRIVING MECHANISM. -Patrick C. Gibbons and George R. Heaberlin, Baring, Mo. This is for use in connection with mowers and similar machines, a pin being adapted to travel in the groove in the sickle-driving wheel to sustain friction equally upon all its faces and be capable of instantane ous reverse movement, imparting a uniform movement to the sickle bars and preventing their becoming

LAWN MOWER. — Jules P. Blondeau. St. Joseph, Mo. This invention covers a combined grass receiver and dumper to catch and carry the grass while the lawn mower is being operated, avoiding the labor of raking and injury to the sod, the attachment being readily applied to or removed from a lawn mower and adjusted to handles of different height.

Miscellaneous.

REEL HOLDER.—Henry A. Buchholz. New York City. This is a device whereby a number of reels containing ruching or other material for exhibition may be so placed in a stand or holder as to be conveniently examined, the device being of simple construction and readily manipulated.

WAFFLE IRON HANDLE.—Ernest H. Chesterton, Los Angeles, Cal. This is a handle adapted for quick application to the handle socket of the iron, and consists of a double-armed spring strip, the ends of the arms being arranged to fit within the iron sockets, and one or both of the arms having projections adapted to bear against shoulders formed on the iron sockets.

FOLDING TABLE AND STEP LADDER.-Levi Tobey, Morris, N. Y. This is a combination article of furniture, designed to be readily placed in position and firmly held for service in either capacity, being especially fitted for an ironing table, while it is strong and durable, and can be folded so as to occupy but little space.

HAME.-Martin V. Nichols, Port Arthur, Ontario, Canada. This hame has a slot or pass age for the hame strap, with a number of blocks adapted to fill such passage, except the room necessary for the strap, the blocks being adjustable, whereby the strap | matically close snugly thereto,

may be held above or below or between them, the place of connection of the hames with the strap being set at any point desired.

STEERING APPARATUS FOR VESSELS -Julio E. Garcia-Sanchez, New York City. This invention provides for a rudder at the bow as well as one at the stern of the boat, the two rudders being connected nd operated by tiller ropes from a drum mounted in standards on the deck, the tiller ropes being reversely wound on the drum, so as to turn the rudders in oppo-

WINDMILL.—Julio E. Garcia-Sanchez, New York City. This is a windmill of which the wings may be lowered and closed when not required for use and automatically opened by the wind when raised into position, and in which also the rate of movement of the mill may be readily regulated, the invention covering various novel features and combinations of parts.

SURFACE WATER DRAINAGE CONNEC-TION .- Charles P. K. Kahler, Baltimore, Md. This invention provides means, in connection with a pipe or conduit and suitable basins, whereby the waste water may be carried off without having gutterways at street crossings, and whereby the water may be carried from one side of the street under cable conduits and the like to the other side.

SANITARY SERVICE TANK FOR WATER CLOSETS.-Richard A. L. Blondel, No. 60 Hudson Street, Boston, Mass. Two patents under this title have been issued to this inventor, one providing a flushing valve in a water closet tank, an after-filling valve, and mechanism by which to operate both valves, with no danger of the tank overflowing or of a constant flushing flow, while the siphon of the closet is kept properly filled at all times; and the other providing, in connection with the tank and closet proper, a circuit having two breaks, a closer for one of such breaks being arranged for operation whether the tank be full or empty, while a second closer is automatically operated as the tank fills and empties, so that it will close the circuit when the tank is full and break the circuit when the tank is empty.

PIPE STOPPER. — William Baguley, New York City. This device consists of a split collar with apertured lugs engaging bolts having eye bolts received by a head plate with apertured lugs, such stoppers being more particularly designed for use in testing waste pipes to detect flaws through which sewer and other gases would escape.

ORE FEEDER. - George C. Mueller. St. Louis, Mo. This is a conveyer especially adapted for feeding crushed ore to stamp batteries, whether the material is fine or coarse, wet or dry, and has a casing with inclined bottom in which a screw conveyer is held to revolve, while a vertically adjustable essentially triangular shed is located in the casing above the con-

BURNING HYDROCARBON OILS.—Ethan Rogers, Ballston, N. Y. This invention is designed to overcome the difficulty in burning oil by means of a blast, providing a system by which the pump employed to raise the oil to flow to the burners is driven by the belt employed to drive the fan, whereby the fan must operate when the pump is operated, and the required amount of air will be delivered at all times to the burner.

HEATER. - Charles L. Haight, Pittsburg, Pa. In this device a duplex hood is employed, adapted for suspension above the burner, the inner hood having an opening in its upper portion, and there being a connection between the outer hood and the heater, the construction being especially adapted for use with natural gas burners, to concentrate the ignited gas at the burner and conduct the heat with the waste products downward through a heater, and thence through and out of the heater to the flue in which the burner is located.

EXTENSIBLE STOVE PIPE JOINT. -James P. Warren, Chicago, Ill. A longitudinal rod is secured at one end to the inner side of one joint of pipe and a vertically slotted bracket on the inner side of the other section, the rod passing through the slot, in which a vertically swinging cam is pivoted, whereby a joint may be quickly and conveniently altered in its length to suit the situation and avoid the making of a special

FOUNTAIN.—Charles P. F. Baillairge Quebec, Canada. This fountain is made with a double casing having a water space between its walls, jet orifices in the outer wall and opposite lenses in the inner wall, in combination with which an electric light or other lamp is used, with or without colored lantern panes, to direct a beam of light through the lenses and into the issuing jet of water.

TRACE DETACHER. — John D. Blakeman, Smith's Grove, Ky. This is a detacher for singleand consists of a novel construction and arrangement of parts whereby a pull upon a strap is made to quickly disconnect the trace from the singletree.

COMBINATION GARMENT. - John T. Brodnax, New Orleans, La. This is a combination shirt or vest and suspenders, the invention being an improvement on a formerly patented invention of the same inventor, providing a new construction, combination and arrangement of parts.

UNDER GARMENT. - This is another patent granted the above inventor, according to which a re-enforce is applied to the fronts and backs of all kinds of vests and shirts, especially dress or bosom shirts, to greatly increase their strength and durability and provide pockets or passages in which suspenders are covered and concealed, while having all required freedom of lateral movement.

BANGLE. - Joseph P. Howard, New York City. This is a multiple bangle, comprising in one several rings or bands to encircle the wrist, and is so made in the means of uniting the several rings to each other that the bangle may be enlarged to facilitate putting it on and off, and when on the wrist it will auto-

NEW BOOKS AND PUBLICATIONS.

GEMS AND PRECIOUS STONES OF NORTH AMERICA. A popular description of their occurrence, value, history, archæology, and of the collections in which they exist, also a chapter on pearls, and on remarkable foreign gems owned in the United States. By George Frederick Kunz. The Scientific Publishing Company. New York, 1890. Pp. 336. Illustrated with eight colored plates and numerous engravings. Price \$10.

The above summary of what is contained in this work coupled with the name of its distinguished author, is sufficient assurance of its value. In general terms, it covers the entire ground of the mineralogy of gems with special reference to this continent. Up to the present time, North America has done little in the way of contributing to the world's riches in the way of jewels, and one of the objects of Mr. Kunz's work is to act as suggestion to the miners and mineralogists of America, in order that they may bring forward their country into the front ranks of jewel- producing lands. Much of Mr. Kunz's past work has been familiar to our readers, and this book fully sustains his reputation. It is printed and illustrated in very elegant form, appearing a true edition de luxe, one worthy a place beside King's classic treatises on gems. The colored plates are a surprise to the mineralogist from their accuracy of coloring and drawing. A very interesting chapter is devoted to the work of the aborigines of America, and shows that these primitive races did more proportionately in their own way to utilize the beautiful minerals of America than have their Caucasian successors

L'Exposition Universelle. Paris: J. Rothschild. 1890. Pp. xvi, 694. illustrations.

The entire history of the Paris exposition of 1889, its preliminaries and general features, and the details of all its parts, are given in this volume in the systematic method and well arranged form so characteristic of French publications. For those familiar with the French language it gives in small compass all that can be desired concerning the exposition in general. The numerous illustrations, many of which will be familiar to our readers, add to the value and interest of the volume. Many interesting figures of cost, etc., appear. Thus it is shown that the actual cost of the main buildings and appendages was less than thirty millions of francs, and amounted to three millions less than the estimates. The construction of the great buildings and of the Eiffel tower are well illustrated and described. Several portraits of those connected with the administration of the fair are also of interest.

SCIENTIFIC AMERICAN BUILDING EDITION

MAY NUMBER.-(No. 55.)

TABLE OF CONTENTS.

- 1. Elegant plate in colors representing a tasteful cottage of moderate cost at Buffalo, N. Y. Perspective elevation, floor plans, sheet of details, etc.
- Colored view of a residence at St. George, Staten Island, N. Y. Estimated cost \$20,000. Floor plans, perspective elevation, sheet of details, etc.
- 3. Stone residence, corner of St. Nicholas Place and 150th Street, New York city. S. Burrage Reed,
- New buildings at Eastgate and Bridge Streets,
- Engravings of the residence of J. M. Johnson, Binghamton, N. Y. Perspective elevations and floor plans. Cost \$19,000 complete.
- 6. Perspective view of the office buildings of the Gotthard Railroad in Lucerne.
- An English cottage. Perspective and floor plans. 8. A cottage recently erected at Binghamton, N. Y., cost complete \$3,800. Plans and perspective.
- A residence in the Gothic style erected at New Brighton, S. I. Floor plans and perspective.
- 10. Excellent design of a country house recently erected at Belle Haven, Conn. Cost \$14,250. Oscar S. Teale of New York, architect. Perspective views and floor plans.
- 11. A double dwelling at Yonkers, N. Y., erected at a coss of \$8,000. Plans and perspective.
- 12. Residence of Chas. Kappes, Esq., at Stapleton' Staten Island, N. Y. Cost complete \$4,000. Perspective elevation and floor plans.
- 13. Cottage at Greenwich, Conn., erected at a cost of \$7,250 complete. Floor plans and perspective.
- 14. Miscellaneous Contents: High buildings. Bad flues.-Imitation ebony.-Destruction of asphalt pavement by gas.-Art of building.-Improved dumb waiters, illustrated.—An improved skylight, illustrated.-Rogers miter planer, illustrated.-Dumb waiters and hand power elevators.-A fine window in the Convent of the Sacred Heart, illustrated.-Improved sash pulleys, illustrated.-A hot air and hot water heater, illustrated.-Colors for mortar.—Improved adjustable grooving head, illustrated.—An improved window screen frame illustrated.

The Scientific American Architects and Builder Edition is issued monthly. \$2.50 a year. Single copies. 25 cents. Forty large quarto pages, equal to about two hundred ordinary book pages; forming, practically, a large and splendid MAGAZINE OF ARCHITEC TURE, richly adorned with elegant plates in colors and with fine engravings, illustrating the most interesting examples of Modern Architectural Construction and allied subjects.

The Fullness, Richness, Cheapness, and Convenience of this work have won for it the LARGEST CIRCULATION of any Architectural publication in the world. all newsdealer

MUNN & CO., PUBLISHERS. 361 Broadway, New York,

Business and Personal.

The charge for Insertion under this head is One Dollar a line for each insertion; about eight words to a line. Advertisements must be received at publication office as early as Thursday morning to appear in next issue.

For Sale-New and second hand iron-working machinery. Prompt delivery. W. P. Davis, Rochester, N. Y. Tuerk water motors at 12 Cortlandt St., New York.

Presses & Dies. Ferracute Mach. Co., Bridgeton, N. J. Hoisting Engines. The D. Frisbie Co., New York city.

For best hoisting engine. J. S. Mundy, Newark, N. J. For steel castings of best quality, write the Buffalo Steel Foundry, Buffalo, N. Y.

Send to H. W. Knight & Son, Seneca Falls, N. Y., for atalogue of pattern letters and figures.

Belting .- A good lot of second hand belting for sale eap. Samuel Roberts, 369 Pearl St., New York.

A rare chance to buy rights to manufacture two good atents. Address J. R. Wilson, Bloomville, Ohio.

Best Ice and Refrigerating Machines made by David Boyle, Chicago, Ill. 140 machines in satisfactory use Steam Hammers, Improved Hydraulic Jacks, and Tube

Expanders. R. Dudgeon, 24 Columbia St., New York. Best drying machines for grain, sand, clay, fertilizers,

et feed, etc. Made by S. E. Worrell, Hannibal, Mo. Screw machines, milling machines, and drill presses. The Garvin Mach. Co., Laight and Canal Sts., New York.

"How to Keep Boilers Clean." Send your address for free 96 p. book. Jas. C. Hotchkiss, 120 Liberty St., N. Y. Wanted-Hard rubber or celluloid and metal article

nanufactured. For particulars address F. P. Snow, Albina, Oregon. Split Pulleys at low prices, and of same strength $% \left(\mathbf{r}\right) =\mathbf{r}$ and

appearance as Whole Pulleys. Yocom & Son's Shafting Works, Drinker St., Philadelphia, Pa. Guild & Garrison, Brooklyn, N. Y., manufacture

steam pumps, vacuum pumps, vacuum apparatus, air pumps, acid blowers, filter press pumps, etc. For low prices on Iron Pipe, Valves, Gates, Fittings, Iron and Brass Castings, and Plumbers' Supplies, write

A. & W. S. Carr Co., 138 and 140 Centre St., New York. For the original Bogardus Universal Eccentric Mill, Foot and Power Presses, Drills, Shears, etc., address J S. & G. F. Simpson, 26 to 36 Rodney St., Brooklyn, N. Y.

The Holly Manufacturing Co., of Lockport, N. Y., will send their pamphlet, describing water works ma-chinery, and containing reports of tests, on application.

The best book for electricians and beginners in electricity is "Experimental Science," by Geo. M. Hopkins. By mail, \$4; Munn & Co., publishers, 361 Broadway, N. Y.

Send for new and complete catalogue of Scientific and other Books for sale by Munn & Co., 361 Broadway, New York. Free on application.



HINTS TO CORRESPONDENTS.

Names and Address must accompany all letters, or no attention will be paid thereto. This is for our information, and not for publication.

References to former articles or answers should give date of paper and page or number of question.

Inquiries not answered in reasonable time should be repeated; correspondents will bear in mind that some answers require not a little research, and, though we endeavor to reply to all, either by letter or in this department, each must take his turn.

Special Written Information on matters of personal rather than general interest cannot be expected without remuneration.

Scientific American Supplements referred to may be had at the office. Price 10 cents each.

Books referred to promptly supplied on receipt of price.

Minerals sent for examination should be distinctly marked or labeled.

(2252) J. B. asks for the simplest way to ascertain the amount of lime in Paris white or whiting. A. Dissolve in dilute hydrochloric acid and precipitate the lime from ammoniacal solution (filtering first if nessary) with solution of ammonium oxalate.

(2253) J. M. T. asks: 1. What is meant by an alternating current, and what is its primary object? A. An alternating electrical current is one which flows alternately in opposite directions. It may be used like other currents for electric illumination, and finds one of its chief applications in the transformer system. 2. How many Leclanche cells will it require to light a 16 candle power incandescent lamp? A. The Leclanche battery is not at all suited to electric lighting purposes. It would require a large number, say 100, to run a 16 candle power lamp for a short time.

(2254) H. H. asks: What is most benerial in preventing the sweating of following: To one part of salicylic acid add one of subnitrate of bismuth and two of starch. Wash, and apply powder freely.

(2255) J. W. M. asks how to make a silver polish for lead pipe that will last about six months. A. To a 10 per cent solution of nitrate of silver add ammonia until the precipitate first formed is redissolved. Add about one-tenth the volume of whiting, and apply after shaking, with a rag. It will stain the rag, fingers, and any organic substance it comes in contact with.

(2256) C. B. H. asks how to remove the oloring matter from a strong solution of sal soda and soap bark. A. Try filtering through a percolator or funnel packed with bone or blood charcoal,

(2257) C. B. W. asks for a recipe for a grafting wax. A. Melt together 3 parts resin, 3 parts eeswax, and 2 parts tallow.

(2258) A. T. writes: I would like to nickel-plate some small articles. Can I do it without a battery? If so, please tell me how. A. To nickel-plate satisfactorily, some kind of battery is advisable. refer you to our Supplement, No. 436, for formula, etc. On some materials a slight nickel coating can be obtained by simple immersion in the nickeling solution.

TO INVENTORS.

An experience of forty years, and the preparation of more than one hundred thousand applications for patents at home and abroad, enable us to understand the laws and practice on both continents, and to possess unequaled facilities for procuring patents everywhere. A synopsis of the patent laws of the United States and all foreign countries may be had on application, and person contemplating the securing of patents, either at home or abroad, are invited to write to this office for prices, which are low, in accordance with the times and our extensive facilities for conducting the business. Address MUNN & CO.. office Scientific American, 381 Broadway, New York.

INDEX OF INVENTIONS

For which Letters Patent of the United States were Granted

May 20, 1890,

AND EACH BEARING THAT DATE. [See note at end of list about copies of these patents.] Air brake pumps, automatic govornor for, G. W. boiler alarm. Armature for dynamos, etc., A. Schmid.......... 428.289 Armpit shield, G. M. Sigsbee. 428,534
Axle, vehicle, W. Jones 428,107 Babywalker, A. Burkholder..... 428,452 Bag. See Mail bag. Barber's appliance, Dugan & Schoff. 428,203
Bathtub, folding, E. H. Grant 428,480

 Bearing, ball, R. T. Torkelson
 423,557

 Bearings, roll for roller, J. W. Hyatt
 428,492

 Bed, folding, F. Bennett
 428,368

 Bed, folding, J. David
 428,200

 Bed, folding, A. E. Jacobson
 428,212

 Bed, sofa, Newhouse & Hansen...... 428,177

 Bell, alarm, Allen & Goulden
 428,188

 Belt fastener, Parsons & Brown
 428,130

 Bench. See wash bench. Board. See Sign board. Bolt. See Fish plate bolt.
Bottle, ink, A. E. Dain.
 Bottle neck finishing machine, C. Leng
 428,218

 Bottle stopper, Fox & Hegele
 428,248
 Bottle stopper, H. B. Stewart. 428,425
Box. See Fly paper packing box. Tool box.
Box or canister, S. E. Cornell. 428,272 Brake. See Vehicle brake. Velocipede brake. 428,447 Brake beam connecting rod, C. Feil...... 428,333
 Brake block, H. J. Richardson
 428,230

 Brake shoe, C. Herron
 428,305

 Brick machine, H. E. Long
 428,173

 Bridge gate, swinging, P. H. Day
 428,075

 Bridge, suspension, J. O. Hill
 428,338

 Bridle bit, S. L. Adams, Jr
 428,197

 Brush, J. Rich
 428,14

 Brush attachment, I. A. Hortman
 428,491

 Brush, electric bath, R. E. Williams
 423,54

 Brush holder, J. M. Riley
 428,415

 Brush holder, palette, J. F. Way
 428,23

 Buckle, S. E. Harsh
 428,488

 Buckle, harness, J. Q. Steele
 428,154

 Burglar or other alarm, L. F. Lamkin...... 428,112
 Cabinet, family bible, J. Melville.
 428,34

 Cabinet, physician's, Noll & Lowe
 428,40

 Calendar, H. S. Prentiss
 428,318

 Cam, multiple, H. S. Prentiss
 428,318

 Camera, T. H. Blair
 428,448

 Can closure, A. S. Lambert
 428,343

 Cart attachment, street, W. S. Livengood
 428,343

 Cart attachment, street, W. S. Livengood
 428,503

 Car, coal, E. R. Steinhilber
 428,23

 Car coupling, H. C. Armstrong et al.
 428,54

 Car coupling, W. Davids
 428,16

 Car coupling, J. A. Frenzel. 428,581
Car coupling, Martin & Harris. 428,118, 428,118

 Car coupling, J. Mutton
 428,34

 Car coupling, J. F. Shannon
 426,35

 Car drawbar and link, railway, G. Leverich
 428,21

 Car, freight, E. F. Hammeken
 428,03

 Car or other dome, S. Strahan
 428,42

 Car, railway, J. A. Brill
 428,06

 Car step, C. Freese
 428,16

 Car, street, J. W. Evans
 428,08

 Car wheels, flask for moulding, J. R. Whitney
 428,29

 Cars, etc., attachment for street, W. S. Liven-Card grinder, R. Schofield..... 428,55 Card grinding machine, C. H. Foss. 429,08
Carillon, L. Haberkam 428,20
Carrier. See Cash or bundle carrier. tion, G. S. Adams 428,32 Carving machines, work holding table, F. R. Pot-
 Casing head, M. R. Skinner
 428,42

 Caster, F. H. Roedell
 428,14
 Celery hilling machine, M. M. Ranney...... 428,35 Chair, T. H. Speakman..... 428,1

 Channel iron, S. Stuart
 428.2

 Check, baggage, F. H. Crump
 428,4

| 2 Galvanic battery, A. J. MacDonald | | ~ ~ ~ ~ ~ ~ ~ ~ ~ ~ ~ ~ ~ ~ ~ ~ ~ ~ ~ | ' N N | 8 |
|--|---|---|------------------------|-------------|
| Dong filler, O. Hammerstein | | | 428,451 | G |
| Clark vrappling machine, R. A. Bright. | ۱ | long filler, O. Hammerstein | | G |
| Clothes drace A. Smith. 428,35 Clothes line holder, G. H. Regar | | Cigar wrapping machine, R. A. Bright | 428,550 | G |
| Clothes line holder, G. H. Regar | ١ | Cloth piling machine, J. Novotny | 428,128 | G H |
| Clutch, Triction, W. H. McConnell | | Clothes line holder, G. H. Regar | 428,412 | B |
| Coffin fastener, H. C. Forshay Coke from ovens, device for removing, W. H. Dinsmore. Dinsmore. W. S. Finney 283,66 Collar, horse, C. K. Marshall 282,18 Collar fastener, horse, W. S. Finney 282,18 Collar fastener, horse, W. S. Finney 282,18 Collar fastener, horse, W. S. Finney 282,18 Composition or fuster, A. Herrmann (r). 11,177 Combination article, J. B. Mitchell 282,19 Composition of matter for use in the mechanic arts, E. Andrews 282,50 Confection moulds, machine for making, C. B. 282,50 Confection moulds, machine for making, C. B. 282,50 Confection moulds, machine for making, C. B. 282,50 Conclusing, See Care coupling, Pipe coupling, Thill coupling, Wire coupling, Pipe coupling, Thill coupling, See Care coupling, Pipe coupling, Coupling like, die for, M. Kennedy, Crate, Campbell & Cox. Crate, E. Spencer. Crate, Campbell & Cox. Crate, | I | Clutch, friction, W. H. McConnell | 428,568 | H |
| Dilsmore | I | | | H |
| Collar, horse, C. K. Marshall. 482,38 Coloring matter, A. Herrmann (r) | Į | Dinsmore | | H |
| Combination article, J. B. Mitchell | I | Collar, horse, C. K. Marshall | 428,218 | H |
| Composition of matter, A. J. McDaniel. 482,191 Composition of matter for use in the mechanic arts, E. Andrews 482,544 Condenser, W. Simpkin. 482,000 Confection moulds, machine for making, C. B. Overbaugh. 482,012 Cooking apparatus, portable, S. J. McDowell. 482,650 Coupling. See Car coupling. Pipe coupling. Thill coupling. Wire coupling. Coupling links, die for, M. Kennedy. 482,275 Crate, Campbell & Cox. 482,331 Crael for warping machines, P. A. Whitmore. 482,301 Crael for warping machines, F. A. Whitmore. 482,301 Crocheting or overseaming machine, J. M. Merrow. 482,601 Crocheting or overseaming machine, J. M. Merrow. 482,601 Crucible furnace, J. B. Alzugaray. 482,411 Crupper stuffing machine, B. A. Schuler. 482,501 Cutter, See Paper cutter. 482,501 Cutting machine, wood, J. L. Gage. 482,471 Damper, stovepipe, D. L. Osborn. 482,501 Cutting machine, wood, J. L. Gage. 482,471 Damper, stovepipe, D. L. Osborn. 482,182 Decorticating machine, J. T. Stewart. 482,502 Cutter, See Paper cutter. 482,501 Cutting machine, Wood, J. T. Stewart. 482,502 Decorticating machine, J. T. | I | Combination article, J. B. Mitchell | 428,398 | В |
| Composition of matter for use in the mechanic arts, E. Andrews 48,344 Condenser, W. Simpkin. 28,335 Confection moulds, machine for making, C. B. Overbaugh 482,535 Cooking apparatus, portable, S. J. McDowell 482,636 Coupling. See Car coupling. Pipe coupling. Thill coupling. See Car coupling. Pipe coupling. Thill coupling links, die for, M. Kennedy. 482,77 Crate, Campbell & Cox 482,337 Crate, F. E. Spencer. 482,535 Creel for warping machines, F. A. Whitmore. 482,367 Crate, F. E. Spencer. 482,535 Creel for warping machines, F. A. Whitmore. 482,367 Crocheting or overseaming machine, J. M. Merrocube furnace, J. B. Alzugaray. 482,441 Crupper stuffing machine, B. A. Schuler. 482,457 Crutchy of the Company of the Coupling of the Crutchy of the Coupling of the Coup | | Compass, beam, Welles & Harrison | 428,191 | В |
| Condenser, W. Simpkin | | Composition of matter for use in the mechanic | | H |
| Overbaugh Coupling, See Car coupling, Pipe coupling, Thill coupling, Wire coupling, Pipe coupling, Thill coupling, Wire coupling, Coupling links, die for, M. Kennedy. Crank connection, J. E. T. Bartlett. 428,257 Crate, Campbell & Cox Crack, F. E. Spencer. Crate, Campbell & Cox Crack, Campbell & Cox Crack, Campbell & Cox Crack, Campbell & Cox Crocheting or overseaming machine, J. M. Mergory Cruchle furnace, J. B. Alzugaray. 428,444 Crutoh, J. Dohone Cultivator, W. J. Gohn Curry comb rack, A. B. Friedmann. 428,050 Curry comb rack, A. B. Friedmann. 428,050 Curto, Street, I. H. Walnwright. 428,050 Cut-ouf, N. P. Stevens. Cuttour, N. P. Stevens. Cuttour, See Paper cutter. 428,050 Cuttor, See Paper cutter. 428,050 Cuttor, See Paper cutter. 428,100 Cutter, See Posthole digger. 428,100 Cutter, See Clothes drier. 428,100 Creating machine, A. W. Robinson. 428,100 Creating stock, Laundry & Warren. 428,100 Cre | | Condenser, W. Simpkin | | H |
| Coupling. Wire coupling. Wire coupling. Coupling links, die for, M. Kennedy. Capter. Campbell & Cox Crate, F. E. Spencer. Crate, Campbell & Cox Crate, F. E. Spencer. Crate, Campbell & Cox Crate, F. E. Spencer. Crocheting or overseaming machine, J. M. Merrow. Crocheting or overseaming machine, J. M. Merrow. Cov. Crucible furnace, J. B. Alzugaray. 428,26 Crucible furnace, J. B. Alzugaray. 428,40 Crupper stuffing machine, B. A. Schuler. 428,40 Crutch, J. Dobney. 428,40 Crutch, J. Dobney. 428,40 Cultivator, W. J. Gohn. 428,40 Cultivator, W. J. Gohn. 428,50 Cultout, N. P. Stevens. 428,50 Cultoud, N. P. Stevens. 428,50 Cultoud, N. P. Stevens. 428,50 Cultour, See Paper cultur. Cutting machine, N. Chandler. 428,25 Culting machine, J. T. Stewart. 428,25 Culting machine, M. C. Patridge. 428,26 Cutter. See Paper cultur. Capter. 428,26 Cutter. See Paper cultur. 428,27 Dental fask, J. E. Register. 428,31 Desk, duplex, W. O. Partridge. 428,31 Digger. See Posthole digger. Potato digger. 428,31 Door check, neumatic, J. A. Sherman. 428,32 Drainage connection, surface water, C. P. K. Kahler. 5 Carkin. 428,43 Dredging machine, A. W. Robinson. 428,43 Dredging machine, A. W. Robinson. 428,44 Dredging machine, Sampa-cuttaing device, W. S. Carkin. 428,45 Carkin. 428,45 Carkin. 428,45 Electric current generator regulator, G. Pfann-kuche. 428,45 Electric unrent generator regulator, G. Pfann-kuche. 428,46 Electric machine or electric motor, dynamo, E. Crosadale. 428,55 Electric machine or electric motor, dynamo, E. Crosadale. 428,56 Electric machine or electric motor, dynamo, E. Crosadale. 428,56 Electric machine, J. F. Mehren. 428,55 Electric machine, S. H. A. Sherman. 428,55 Electric machine, T. C. Belding, 428,55 Electric meter, J. F. Mehren. 428,55 Electric meter, D. W. H. Chapman. 428,55 Electr | | Overbaugh | | H |
| Coupling links, die for, M. Kennedy. 483,27 Crank connection, J. E. T. Bartlett. 428,25 Crate, Campbell & Cox 428,33 Crate, F. E. Spencer. 483,35 Creel for warping machines, F. A. Whitmore. 482,25 Crocheting or overseaming machine, J. M. Merrow. 482,25 Crucheling or overseaming machine, J. M. Merrow. 482,25 Crucheling Cruchen, B. A. Schuler. 428,45 Crutch, J. Dobney. 428,46 Cutch, J. Dobney. 428,46 Cutry, Street, H. H. Wainwright. 428,43 Cutry combrack, A. B. Friedmann. 428,45 Cut-out, N. P. Stevens. 428,45 Cut-out, N. P. Stevens. 428,45 Cutcher, See Paper cutter. 428,45 Cutter. See Paper cutter. 428,45 Cutter. See Paper cutter. 428,45 Cutter. See Paper cutter. 428,45 Decorticating machine, J. T. Stewart. 428,25 Decutial fisak, J. E. Register. 428,15 Dectal fisak, J. E. Register. 428,41 Digger. See Posthole digger. Potato digger. 5 Door check, neumatic, J. A. Sherman. 428,43 Drainage connection, surface water, C. P. K. Kahler 5 Carkin. 428,45 Dredging machine, spud-actuating device, W. S. Carkin. 428,44 Dredging machine, spud-actuating device, W. S. Carkin. 428,45 Dredging machine, spud-actuating device, W. S. Carkin. 428,45 Carkin. 428,45 Carkin. 428,45 Dredging machine, spud-actuating device, W. S. Carkin. 428,46 Cark machine for covering, F. Rockett. 428,45 Dredging machine, spud-actuating device, W. S. Carkin. 428,45 Carkin. 428,45 Carkin. 428,45 Carkin. 428,45 Carkin. 428,46 Carkin. 428,47 Credging machine, Spud-actuating device, W. S. Carkin. 428,47 Carkin. 428,48 Carkin. 428 | - | Coupling. See Car coupling. Pipe coupling. Thill | | |
| Crate, F. E. Spencer. 428,35 Creel for warping machines, F. A. Whitmore. 428,26 Crocheting or overseaming machine, J. M. Merrow. 428,26 Crocheting or overseaming machine, J. M. Merrow. 428,44 Crupper stuffing machine, B. A. Schuler. 428,44 Crupper stuffing machine, B. A. Schuler. 428,44 Crutoth, J. Dobney. 428,46 Curb, street, H. H. Walnwright. 428,43 Curry comb rack, A. B. Friedmann. 428,38 Cut-off, R. P. Stevens. 428,45 Cut-out, N. P. Stevens. 428,45 Cut-out, N. P. Stevens. 428,35 Cuttery polisher and sharpener, M. Siersdorfer. 428,32 Cutter, See Paper cutter. 428,42 Cutter, See Paper cutter. 428,45 Cutter, See Paper cutter. 428,45 Decrital fiask, J. E. Register. 428,15 Decratif fiask, J. E. Register. 428,15 Digger. See Posthole digger. Potato digger. 428,47 Digger. See Posthole digger. Potato digger. 428,47 Dordging machine, A. W. Robinson. 428,14 Direct on the state of the | - | Coupling links, die for, M. Kennedy | | E |
| Cronchie furnace, J. B. Alzugaray (28,46) Cruchie furnace, J. B. Alzugaray (28,44) Cruthe, J. Dobney (28,46) Cruch, J. Dobney (28,46) Cutto, J. Dobney (28,46) Cutto, J. Dobney (28,46) Cutto, J. Dobney (28,46) Cutto, J. Gobhn (28,46) Cutto, J. Gobhn (28,46) Cutto, W. J. Gobhn (28,46) Cuttory comb rack, A. B. Friedmann (28,46) Cuttory on the state of th | | Crate, Campbell & Cox | 428,331 | E |
| Crucible furnace, J. B. Alzugaray (28,44) Crutuph, J. Dobney (28,46) Crutpe, S. A. S. Priedmann (28,46) Cutrb, Street, H. H. Wainwright (28,45) Cutrb, street, H. H. Wainwright (28,45) Cutrb, Green, R. C. R. A. B. Friedmann (28,46) Cut-origare, engine, N. Chandler (28,46) Cut-out, N. P. Stevens (28,48) Cutlery polisher and sharpener, M. Siersdorfer (28,48) Cutlery Disher and sharpener, M. Siersdorfer (28,48) Cutler, See Paper cutter. Cutting machine, J. T. Stewart (28,42) Decorticating machine, J. T. Stewart (28,42) Decorticating machine, J. T. Stewart (28,42) Dest, Cuplex, W. O. Partridge (28,44) Digger. See Posthole digger. Potato digger- Door check, pneumatic, J. A. Sherman (28,43) Drainage connection, surface water, C. P. K. Kahler (28,44) Dredging machine, A. W. Robinson (28,44) Dredging machine, A. W. Robinson (28,44) Dredging machine, A. W. Robinson (28,44) Driels (28,44) | | | | E |
| Crutch, J. Dobney | | | | E |
| Curry comb rack, A. B. Friedmann (28,08) Cut-offgear, engine, N. Chandler (28,08) Cut-offgear, engine, N. Chandler (28,08) Cutlery polisher and sharpener, M. Siersdorfer (28,32) Cutter. See Paper cutter. Cutting machine, wood, J. L. Gage (28,47) Damper, stovepipe, D. I. Osborn (28,12) Decorticating machine, J. T. Stewart (28,25) Derkal flask, J. E. Register (28,18) Desk, duplex, W. O. Partridge (28,14) Digger. See Posthole digger. Potato digger. Door check, pneumatic, J. A. Sherman (28,23) Drainage connection, surface water, C. P. K. Kahler (28,14) Dredging machine, A. W. Robinson (28,14) Dredging machine, A. W. Robinson (28,14) Dredging machine, A. W. Robinson (28,14) Drien. See Clothes drier. Drill swaging stock, Laundry & Warren (48,16) Drill swaging stock, Laundry & Warren (48,16) Earth apparatus for raising and moving, R. T. White (28,14) Electric rod, W. Wright (28,14) Electric induction device, E. A. Colby (42,37) Electric induction device, E. A. Colby (42,37) Electric induction device, E. A. Colby (42,37) Electric meter, J. F. Mehren (42,38) Electric meter, A. Frager (42,30) Electric meter, J. F. Mehren (42,30) Electric motor or generator, H. Groswith (42,43) Electric wires, elevated conduit for, H. N. Ruttan (42,43) Electric meter, J. F. Mehren (42,43) Electric motor regulator, W. H. Knight (42,43) Electric motor or generator, H. Groswith (42,43) Electric meter, J. F. Mehren (42,43) Electric motor or generator, H. Groswith (42,43) Electric motor or generator, W. H. Knight (42,43) Electric motor or generator, W. H. Knight (42,43) Electric motor, W. H. Chapman (42,43) Electric motor or generator, H. Groswith (42,43) Electric motor, W. H. Chapman (42,43) Electric motor, W. H. Chapman (42,43) Electric motor, W. H. Chapman | | Crutch, J. Dobney | 428,467 | I |
| Cut-offgear, engine, N. Chandler 428,45 Cut-out, N. P. Stevens 428,37 Cutlery polisher and sharpener, M. Siersdorfer 428,32 Cutter, See Paper cutter. 428,32 Cutter, See Paper cutter. 428,37 Damper, stovepipe, D. I. Osborn 428,12 Descorticating machine, J. T. Stewart 428,47 Damper, stovepipe, D. I. Osborn 428,12 Desk, duplex, W. O. Partridge. 428,46 Digsets, lead lined, S. Smith 428,44 Digsets, See Posthole digser, Potato digger Door check, pneumatic, J. A. Sherman 428,33 Drainage connection, surface water, C. P. K. Kahler Dredging machine, A. W. Robinson 428,44 Dredging machine, Spud-actuating device, W. S. Carkin 428,45 Drein See Clothes drier. 428,46 Drill swaging stock, Laundry & Warren 428,48 Dust collectors, ventilating hood for, J. T. Briggs 428,66 Ear muff, C. Moore 428,55 Earth, apparatus for raising and moving, R. T. White. 428,45 Electric current generator regulator, G. Pfannkoche 428,45 Electric induction device, E. A. Colby 428,37 Electric induction device, E. A. Colby 428,37 Electric induction device, E. A. Colby 428,37 Electric machine or electric motor, dynamo, E. Croasdale 428,48 Electric meter, J. F. Mehren 428,48 Electric meter, J. F. Mehren 428,48 Electric induction device, E. A. Colby 428,37 Electric motor or generator, H. Groswith 428,48 Electric motor or generator, H. Groswith 428,48 Electric motor or generator, H. Groswith 428,48 Electric machine or electric motor, dynamo, E. Electric machine or electric motor, dynamo, E. Electric machine or electric motor, H. N. Ruttanholm, 128,45 Electric motor or generator, H. Groswith 428,16 Electric signal circuit, O. W. Hart. 428,16 Electric signal circuit, O. W. Hart. 428,16 Electric motor or generator, H. Groswith 428,16 Electric motor or generator, H. Groswith 428,16 Electric motor or generator, W. H. Knight. 428,16 Electric motor or generator, H. Groswith 428,16 Electric paper, P. J. Pauly, Jr. 428,55 Eraser, pencil, M. A. L | | Curb, street, H. H. Wainwright | 428,432 | ī |
| Cuttery polisher and sharpener, M. Siersdorfer 428,22 Cutters. See Paper cutter. Cutting machine, wood, J. L. Gage 428,47 Damper, stovepipe, D. I. Osborn 428,12 Decorticating machine, J. T. Stewart 428,25 Dectail flask, J. E. Register 428,14 Diesk, duplex, W. O. Partridge 428,14 Digger. See Posthole digger. Potato digger. Door check, pneumatic, J. A. Sherman 428,23 Drainage connection, surface water, C. P. K. Kahler 428,14 Dredging machine, A. W. Robinson 428,14 Drier. See Clothes drier. Drill swaging stock, Laundry & Warren 428,24 Dust collectors, ventilating hood for, J. T. Briggs 428,06 Eart muff, C. Moore 428,24 Earth. apparatus for raising and moving, R. T. White 428,45 Eccentric rod, W. Wright 428,45 Eccentric rod, W. Wright 428,45 Electric current generator regulator, G. Pfann-kuche 428,45 Electric induction device, E. A. Colby 428,37 Electric induction device, E. A. Colby 428,37 Electric machine or electric motor, dynamo, E. Croasdale 428,28 Electric meter, J. F. Mehren 428,28 Electric meter, E. W. Von Siemens 428,28 Electric meter, E. W. Von Siemens 428,28 Electric motor or generator, H. Groswith 428,16 Electri | | Cut-offgear, engine, N. Chandler | 428,45 3 | I |
| Cutting machine, wood, J. L. Gage. 428,17 Damper, stovepipe, D. L. Osborn. 428,12 Decorticating machine, J. T. Stewart. 428,25 Derital flask, J. E. Register. 428,13 Desk, duplex, W. O. Partridge. 428,44 Digseter, lead lined, S. Smith. 428,14 Digger. See Posthole digger. Potato digger Door check, pneumatic, J. A. Sherman. 428,23 Drainage connection, surface water, C. P. K. Kahler. 428,44 Dredging machine, A. W. Robinson. 428,14 Dredging machine, A. W. Robinson. 428,14 Dredging machine, Spud-actuating device, W. S. Carkin. 428,14 Drier. See Clothes drier. Drill swaging stock, Laundry & Warren. 428,46 Dust collectors, ventilating hood for, J. T. Briggs 428,06 Eart muff, C. Moore. 428,25 Earth apparatus for raising and moving, R. T. White. 428,45 Electric rod, W. Wright. 428,25 Electric rod, W. Wright. 428,25 Electric induction device, E. A. Colby. 428,37 Electric induction device, E. A. Colby. 428,37 Electric induction device, E. A. Colby. 428,37 Electric mother or electric motor, dynamo, E. Croasdale. 428,26 Electric meter, J. F. Mehren. 428,26 Electric meter, J. F. Mehren. 428,25 Electric motor or generator, H. Groswith. 428,16 Electric motor, W. H. Khight. 428,16 Electric motor or generator, H. Groswith. 428,16 Electric motor, W. H. Chapman. 428,25 Electric motor or generator, W. Stanley, Jr. 428,55 Electric motor or generator, W. Stanley | | Cutlery polisher and sharpener, M. Siersdorfer | | l l I |
| Decorticating machine, J. T. Stewart. | | Cutting machine, wood, J. L. Gage | | I |
| Desk, duplex, W. O. Partridge. | | Decorticating machine, J. T. Stewart | 428,257 | I |
| Digger. See Posthole digger. Potato digger. Door check, pneumatic, J. A. Sherman. 428,33 Drainage connection, surface water, C. P. K. Kahler 428,44 Dredging machine, A. W. Robinson. 428,44 Dredging machine, spud-actuating device, W. S. Carkin. 428,16 Dress stays, machine for covering, F. Rockett. 428,16 Dress stays, machine for covering, F. Rockett. 428,16 Drier. See Clothes drier. Drill swaging stock, Laundry & Warren. 428,49 Dust collectors, ventilating hood for, J. T. Briggs 428,66 Ear muff, C. Moore. 428,51 Earth, apparatus for raising and moving, R. T. White. 428,48 Eaves trough beading machine, T. C. Belding. 428,54 Eccentric rod, W. Wright. 428,54 Electric induction device, E. A. Colby. 428,37 Electric induction device, E. A. Colby. 428,37 Electric induction device, E. A. Colby. 428,37 Electric machine or electric motor, dynamo, E. Croasdale. 428,28 Electric meter, J. F. Mehren. 428,28 Electric meter, J. F. Mehren. 428,28 Electric motor or generator, H. Groswith. 428,45 Electric motor regulator, W. H. Knight. 428,16 Electric motor regulator, W. H. Knight. 428,16 Electric wires, elevated conduit for, H. N. Ruttan. 428,16 Electric activety, W. J. Jenks. 428,45 Electrical converter, W. Stanley, Jr. 428,57 Electrical converters, building, W. Stanley, Jr. 428,57 Electrical peater, J. I. Ashbaugh. 438,48 Electro gates, means for operating, A. Newell. 428,16 Electric wires, elevated conduit for, H. N. Ruttan. 428,16 Electric motor of generator, H. Groswith. 428,16 Electric motor of generator, H. Groswith. 428,16 Electric spanity, J. J. Ashbaugh. 438,48 Electric spanity, J. A. Bandound. 438,67 Electrical peater, J. J. Ashbaugh. 438,48 Electric spanity, J. J. Ashbaugh. 438,48 Electric spanity, J. A. L. T | | Desk, duplex, W. O. Partridge | 428,407 | j |
| Drainage connection, surface water, C. P. K. Kahler | | Digger. See Posthole digger. Potato digger- | | F |
| Dredging machine, spud-actuating device, W. S. Carkin | | Drainage connection, surface water, C. P. K. | | F |
| Dress stays, machine for covering, F. Rockett. 428,14 Drier. See Clothes drier. Drill swaging stock, Laundry & Warren. 428,49 Dust collectors, ventilating hood for, J. T. Briggs 228,06 Ear unff, C. Moore. 428,51 Earth, apparatus for raising and moving, R. T. White. 428,55 Eccentric rod, W. Wright. 288,55 Eccentric rod, W. Wright. 428,55 Electric current generator regulator, G. Pfann- kuche. 428,31 Electric funnace for melting metals, E. A. Colby. 428,37 Electric induction device, E. A. Colby. 428,37 Electric machine or electric motor, dynamo, E. Croasdale. 428,38 Electric meter, A. Frager. 428,08 Electric meter, J. F. Mehren. 428,28 Electric motor, W. H. Chapman. 428,45 Electric motor regulator, W. H. Knight. 428,16 Electric motor regulator, W. H. Knight. 428,16 Electric ignal circuit, O. W. Hart. 428,16 Electric signal circuit, O. W. Hart. 428,16 Electrical converter, W. Stanley, Jr. 428,57 Electrical converter, W. Stanley, Jr. 428,57 Electrical converter, W. J. Jenks. 428,26 Electric aut-out, W. J. Jenks. 428,26 Electric motor regulator, E. T. Young. 428,16 Electric reversing mechanism, E. T. Young. 428,16 Electric reversing mechanism, E. T. Young. 428,16 Engine. See Steam engine. E. T. Young. 428,16 Eraser, plackboard, F. Franning. 428,35 Eraser, pencil, M. A. L. Thomas. 428,35 Eraser, pencil, M. A. | | Dredging machine, spud-actuating device, W. S. | | F |
| Drill swaging stock, Laundry & Warren | | Dress stays, machine for covering, F. Rockett | | I |
| Earth apparatus for raising and moving, R. T. White | | Drill swaging stock, Laundry & Warren | 428,498 | I |
| White. | , | Ear muff, C. Moore | 428,511 | ļ |
| Eccentric rod, W. Wright | | White | 428,437 |] |
| | | Eccentric rod, W. Wright | . 428,542 | i I |
| Electric induction device, E. A. Colby |) | kuche | 428,317 | , |
| Croasdale | , | Electric induction device, E. A. Colby | 428,379 | l |
| Electric meter, E. W. Von Siemens | 7 | Croasdale Electric meter, A. Frager | . 428,380 . 428,084 | 1 |
| Electric motor or generator, H. Groswith |) | Electric meter, E. W. Von Siemens | . 428,290 | 1 |
| Electric signal circuit, O. W. Hart. | 5 | Electric motor or generator, H. Groswith | . 428,481 | 1 |
| tan. 428,14 Electrical converter, W. Stanley, Jr. 428,57 Electrical converters, building, W. Stanley, Jr. 428,57 Electrical cout-out, W. J. Jenks. 428,55 Electrical neater, J. I. Ashbaugh 428,44 Electro-deposition. D. Garrett. 428,06 Elevator gates, means for operating, A. Newell. 428,16 Elevator reversing mechanism, E. T. Young 428,16 Engine. See Steam engine. 428,26 Eraser, blackboard, F. Fanning 428,25 Eraser, pencil, M. A. L. Thomas 428,33 Evaporating apparatus, A. Miller 428,26 Exhibitor, goods, Krause & Wright 428,16 Fair leader, W. N. Gesner 428,36 Farm gate, J. Stephenson 428,57 Fastening device, W. J. Boda 428,06 Faucet, M. N. Maloney 428,16 Fence, D. K. Briggs. 428,16 Fence post, J. Copenhaver 428,36 Fibrous plants, machine for scraping the pulp etc., from, R. G. Ward 428,36 File, paper, A. Dom. 428,57 File, paper, P. J. Pauly, Jr. 428,51 Filter, E. Bourne 428,47 File, paper, P. J. Pauly, Jr. 428,51 Filter, E. Bourne 428,47 File, paper, P. J. Pauly, Jr. 428,57 File, paper, A. Dom. 428,57 Food, capsuled condensed, J. Maggi 428,57 Foot, extension, E. L. O'Connor. 428,27 Frod, extension, E. L. O'Connor. 428,27 Froe, sprinkler, A. Speirs 428,47 Foot, extension, E. L. O'Connor. 428,47 Furnace. See Crucible furnace. Electric furnace. Furniture, J. Gramke, Jr. 428,07 Gas holder, Newell & Kehr. 428,17 Gas hol | 3 | Electric signal circuit, O. W. Hart | . 428,095 |] |
| Electrical converters, building, W. Stanley, Jr. 428,55 | | tan | . 428,145 | |
| Electrical heater, J. I. Ashbaugh | 1 | Electrical converters, building, W. Stanley, Jr | . 428,575 |]] |
| Elevator gates, means for operating, A. Newell. 428,15 | ; | Electrical heater, J. I. Ashbaugh | . 428,443 | 1 |
| Engine See Steam engine Eraser, blackboard, F. Fanning 428,55 |) | Elevator gates, means for operating, A. Newell | . 428,126 | 1 |
| 5 Eraser, pencil, M. A. L. Thomas. 428,25 6 Evaporating apparatus, A. Miller 428,25 6 Exhibitor, goods, Krause & Wright 428,11 7 Fair leader, W. N. Gesner 428,35 7 Farm gate, J. Stephenson 428,05 7 Fastening device, W. J. Boda 428,06 5 Fedwater purifler, Pencock & Reagan, Jr 428,16 5 Fence, D. K. Briggs 428,17 6 Fence post, J. Copenhaver 428,36 7 File, paper, R. G. Ward 428,37 7 File, paper, R. G. Ward 428,37 8 File, paper, A. Dom 428,48 9 File, paper, P. J. Pauly, Jr 428,48 9 File, Date bolt, Tyzick & Lawton 428,48 9 File, See Dental flask. Filushing tank, A. Rosewater 428,27 9 Flyaper packing box, H. Jarmuth 428,27 9 Foot, extension, E. L. O'Connor 428,27 9 Foot, extension, E. L. O'Connor 428,27 9 Fouch, capsuled condensed, J. Maggi 428,37 9 Fuel economizer, R. Newton 428,47 9 Fuel economizer, R. Newton 428,47 9 Fuel economizer, R. Newton 428,47 9 Gas holder, Newell & Kehr 428,10 <td>l</td> <td>Engine. See Steam engine. Eraser. blackboard. F. Fanning</td> <td></td> <td>Į:</td> | l | Engine. See Steam engine. Eraser. blackboard. F. Fanning | | Į: |
| Fair leader, W. N. Gesner. 428,3 Fair gate, J. Stephenson. 428,5 Fastening device, W. J. Boda. 428,0 Faucet, M. N. Maloney 428,5 Fedewater purifier, Pencock & Reagan, Jr. 428,1 Fence, D. K. Briggs. 428,4 Fence post, J. Copenhaver. 428,3 Fibrous plants, machine for scraping the pulp. etc., from, R. G. Ward 428,5 File, paper, A. Dom. 428,5 File, paper, P. J. Pauly, Jr. 428,5 File, paper, P. J. Pauly, Jr. 428,5 File, paper, P. J. Pauly, Jr. 428,4 Files See Dental flask. Flue scraper, D. K. Strachan. 428,2 Fish plate bolt, Tyzick & Lawton 428,4 Flue scraper, D. K. Strachan. 428,7 Flushing tank, A. Rosewater. 428,2 Flood, capsuled condensed, J. Maggi 428,5 Foot, extension, E. L. O'Connor. 428,6 Foot, extension, E. L. O'Connor. 428,6 Fountain, C. P. F. Baillairge. 428,3 Fruel economizer, R. Newton 428,4 Furnace. See Crucible furnace. Electric furnace. Gas holder, A Newell 428,1 Gas lighter, electric, R. T. Walton 428,1 Gas holder, Newell & Kehr. 428,1 Gas producer, W. J. Taylor. 428,2 Gate, See Bridge gate. Farm gate. Gate, W. Smith. 428,1 Glassware grinding and polishing machine, Wood & Snoburger. 428,1 Glieve fastening, R. H. Hutchinson. 428,1 Glieve fastening, R. H. Hutchinson. 428,1 Gliyeerine from spent soap lye, recovering, | j | Eraser, pencil, M. A. L. Thomas Evaporating apparatus, A. Miller | . 428,324 . 428,281 | |
| Fastening device, W. J. Boda | 9 | Fair leader, W. N. Gesner | . 428,391 | 1 |
| Feedwater purifier, Pencock & Reagan, Jr. 428.13 Fence, D. K. Briggs. 428.25 Fence post, J. Copenhaver. 428.35 Fibrous plants, machine for scraping the pulp, etc., from, R. G. Ward. 428.35 File, paper, A. Dom. 428.35 File, paper, P. J. Pauly, Jr. 428.51 Filter, E. Bourne. 428.16 Fileplace, C. L. Page 428.27 Fish plate bolt, Tyzick & Lawton 428.45 Flask. See Dental flask. Flue scraper, D. K. Strachan. 428.25 Flushing tank, A. Rosewater. 428.27 Foot, extension, E. L. O'Connor. 428.27 Foot, extension, E. L. O'Connor. 428.27 Foot, extension, E. L. O'Connor. 428.27 Fountain, C. P. F. Baillairge. 428.37 Furnace. 428.37 Furnace. 428.37 Furnace. 428.37 Gas, apparatus for separating liquids from natural. 428.37 Gas, apparatus for separating liquids from natural. 428.37 Gas holder, A Newell. 428.17 Gas lighter, electric, R. T. Walton 428.17 Gas producer, W. J. Taylor. 428.27 Gate. See Bridge gate. Farm gate. 328.37 Gate. See Bridge gate. Farm gate. 328.37 Glassware grinding and polishing machine, Wood 428.37 Glove fastening, R. H. Hutchinson. 428.47 Glove fastening, R. H. Hutchinson. 428.17 | ï | Fastening device, W. J. Boda | . 428,063 | 1 |
| Fence post, J. Copenhaver | 5 | Feedwater purifier, Peacock & Reagan, Jr | . 428,131 | 1 |
| etc., from, R. G. Ward | 8 | Fence post, J. Copenhaver | . 425,300 | |
| 8 File, paper, P. J. Pauly, Jr. 428,51 1 Filter, E. Bourne 428,12 Fireplace, C. L. Page 428,27 Fish plate bolt, Tyzick & Lawton 428,47 Filask. See Dental flask. 428,27 Flus scraper, D. K. Strachan 428,55 Flushing tank, A. Rosewater 428,27 Food, capsuled condensed, J. Maggi 428,27 Foot, extension, E. L. O'Connor 428,27 Foot, extension, E. L. O'Connor 428,27 Fountain, C. P. F. Baillairge 428,34 Furnace. See Crucible furnace. Electric furnace. 5 Furnace. See Crucible furnace. Electric furnace. 6 Galvanic battery, A. J. MacDonald 428,01 Gas apparatus for separating liquids from natural liquids from liquids liquids from natural liquids from natural liquids from liquids liquids from natural liquids from liquids liquids from natural liquids | 8 | etc., from, R. G. Ward | . 428,325 | |
| Fireplace, C. L. Page | 8 | File, paper, P. J. Pauly, Jr | . 428,517 | 1 |
| Flue scraper, D. K. Strachan | 3 | Fireplace, C. L. Page | . 428,278 | : [|
| Flushing tank, A. Rosewater | | Flask. See Dental flask. Flue scraper, D. K. Strachan | . 428,538 | |
| 7 Foot, extension, E. L. O'Connor. 428,22 Force, sprinkler, A. Speirs 428,22 Fountain, C. P. F. Baillairge 428,34 Fuel economizer, R. Newton 428,44 Furnace. See Crucible furnace. Electric furnace. 14 Furniture, J. Gramke, Jr. 428,01 Galvanic battery, A. J. MacDonald 428,01 Gas, apparatus for separating liquids from natural, W. Moore 428,11 Gas holder, Newell 428,11 Gas lighter, electric, R. T. Walton 428,12 Gate. See Bridge gate. Farm gate. 624 Gate, W. Smith 428,12 Glassware grinding and polishing machine, Wood 48,12 Glove fastening, R. H. Hutchinson 428,12 Glycerine from spent soap lye, recovering, | 9 | Flypaper packing box, H. Jarmuth | . 428,277 | 1 |
| 0 Fountain, C. P. F. Baillairge | | Foot, extension, E. L. O'Connor | . 428,220 |)] : |
| 8 Furnace. See Crucible furnace. Electric furnace. 1 nace. 2 Galvanic battery, A. J. MacDonald | 0 | Fountain, C. P. F. Baillairge | . 428,365 | 1 |
| Furniture, J. Gramke, Jr | 8 | Furnace. See Crucible furnace. Electric fur | | |
| 9 Gas, apparatus for separating liquids from natural, W. Moore. 428,3 4 Gas holder, A Newell 428,1 6 Gas holder, Newell & Kehr. 428,1 6 Gas lighter, electric, R. T. Walton. 428,2 6 Gas producer, W. J. Taylor. 428,2 6 Gate. See Bridge gate. Farm gate. 428,5 6 Gate, W. Smith. 428,5 6 Glassware grinding and polishing machine, Wood 48,1 6 Glove fastening, R. H. Hutchinson. 428,1 6 Glycerine from spent soap lye, recovering, | | Furniture, J. Gramke, Jr | . 428,090 428,016 | |
| Gas holder, A Newell | | Gas, apparatus for separating liquids from natu | ı - | - |
| 0 Gas lighter, electric, R. T. Walton. 428,4 9 Gas producer, W. J. Taylor. 423,2 2 Gate. See Bridge gate. Farm gate. 428,5 3 Gate, W. Smith. 428,5 4 Glassware grinding and polishing machine, Wood & Snoburger. 428,1 6 Glove fastening, R. H. Hutchinson. 428,1 9 Glycerine from spent soap lye, recovering, | | Gas holder, A Newell | . 428,125 | ; |
| 2 Gate. See Bridge gate. Farm gate. 3 Gate, W. Smith | (| Gas lighter, electric, R. T. Walton | . 428,433 | 3 |
| 5 Glassware grinding and polishing machine, Wood 2 & Snoburger | 2 | Gate. See Bridge gate. Farm gate. | | |
| Glycerine from spent soap lye, recovering, | í | Glassware grinding and polishing machine, Woo & Snoburger | d 428,195 | , |
| Homoro - Homoro |) | Glove fastening, R. H. Hutchinson | . 428,100 |) |

| Graphophone, M. L. Deering | | P |
|--|------------------------|-------------|
| Grinding twist or other drills, machine for, Storey & Bamford | 428,426 | P P |
| guard. Gun carriage, B. B. Hotchkiss | | P |
| Hammer handle attachment, M. E. Reilly Handle. See Knob handle. Vehicle handle. | | P |
| Handle. See Knob handle. Vehicle handle. Hanger. See Coat hanger. Tobacco hanger. Harrow, W. M. Brinkerhoff et al | 428,329 | P P |
| Harrow, D. C. Markham | 428,310 | P |
| Harrow tooth holder, reversible, D. C. Troxel Harvester, G. G. Hunt | 428,275 | P P P |
| Harvester, grain, J. A. Graham | - ! | P |
| Heater. See Electrical heater. Seed meal heater. Watering tank heater. | 1 | P |
| Heater, C. L. Haight | 428,137 | P |
| Hinge, M. A. Morris | 428,349 | P |
| Holder. See Brush holder. Clother line holder. | 428,430 | P |
| Gas holder. Paper holder. Plate, cup, and saucer holder. Sash holder. Twine holder. | | P |
| Twine or cord holder. Hook. See Check hook. Singletree hook. Whiffletree hook. | | P |
| Hops, apparatus for extracting, J. Irlbacker Horse spreading device, Hague & Bolles | | P |
| Horseshoe, E. & P. Maloney | 428.117 | B |
| Horseshoe, J. Russell | 428,312 | B |
| Hydroart, fire, Viney & Dalton | | F |
| Rogers | 428,565 | F |
| Ice cutting implement, G. F. Jarvis | 428,563 | Б |
| Inking pad and holder, J. E. Bohac | 428,242 428,545 | F |
| Insulator for electric railway wires, H. P. Brown Iron. See Channel iron. Soldering iron. | | F |
| Ironing table, J. Shull | - | F |
| J. F Morell | 428,400 | F |
| Ehrlich Knitting machine, J. P. Harriman | 428,304 | F |
| Knob handle, lock, H. Anderson Knobs to sockets, means for attaching door, E. B. Owen | | F |
| Labeling apparatus, hand, H. R. Fay Lace fastening shoe, M. J. Ward Ladder, step, Coolahan & Fleeman | 428,246 428,434 | F |
| Ladder, step, Coolahan & FleemanLadle and mould for lead hammers, combined, Co | | F |
| H. Field, Jr. Lamp, R. T. Barton | 428.367 | H |
| Lamp, alternating current arc, G. Westinghouse, Jr Lamp, arc, C. P. Breese | 428,435 | I |
| Lamp burner attachment, E. S. Crockett Lamps, device for elevating and lowering electric. | 428,463 | 2 |
| Morris & Voll | 428,401 | 67 |
| Latch, J. V. H. Nott | | 8 |
| Lifter. See Transom lifter. Liniment, S. J. Lancaster Lock. See Magnetic lock. Time lock. | 428,344 | 20 02 |
| Lock, O. R. Cooke. Locomotive, J. E. Phillips. | 428,553 428,179 | 8 |
| Locomotive, electric, J. F. McLaughlin Locomotive or car pilot, A. Komp | 428,175 428,110 | 8 |
| Loom, West & Wood | 428,253 | 8 |
| Loom shedding mechanism, J. Haggenmacher Loom shuttle changing mechanism, A. Sinclair Loom smash protector mechanism, Thompson & | 428,322 | 2 |
| Crook | 428,292 | 8 |
| Low water boiler alarm, O. E. Guss | 428,482 | 5 |
| Magnetic lock, J. Schneider | . 428,387 | 5 |
| Mail pouch, W. H. Price | 428,410 | 67 67 |
| L. Redfield | . 428,138 | 2 |
| Metallic precipitates, treatment of, E. K. Mitting Metals, melting, refining, and casting, E. A. Colby | . 428,566 | 8 |
| Meter. See Electric meter. Mill. See Clay grinding mill. | 400 804 | 8 |
| Mill appliance, S. Forter | . 428,115 | 5 |
| ing into rotary, J. P. H. Gastrell | . 428,477 | 8 |
| motor. Wave motor. Mower or harvester cutting apparatus, C. W | | |
| Mowers, combined grass receiver and dumper for lawn, J. P. Blondeau | r | 1 |
| Mowers, grass receptacle for lawn, C. Buchmulle Multiple switch board system, three-wire, E. P | r 428.074 | 1 |
| Warner Nail, J. Haish Nailyng implement hand 1 Joseph | . 428,091 | 1 |
| Nailing implement, hand, J. Jessop | . 428,255 | |
| Nut lock, Trimble & Kirkpatrick | . 428,183 | |
| Oil feeder, R. B. Price Ordnance, hydraulic brake for, H. Schneider | . 428,135 | |
| Ore feeder, G. C. Mueller Oven, baker's, E. A. C. Petersen | . 428,521 | |
| Overdraw loop, S. E. Harsh | | 1 |
| Pail, dinner, Heeckstadt & Moe | . 428,109 | |
| R. Troendle | . 428,184 . 428,464 | 1 |
| Paper, frame for coating aristotype, E. A. Gilber Paper holder and cutter, roll, L. Ehrlich428,476 | 3, 428,474 | |
| Paper holder and cutter, roll, E. S. Knight Paper holder and cutter, roll, C. K. Pickles | | |

Paper, machine for applying wax to, Watts & Henry 428,190

| American. | 365 |
|--|--|
| Fraphophone, M. L. Deering | Pick handle sleeve and head brace, G. J. Schoettle |
| Frinding twist or other drills, machine for, Storey & Bamford | Pictures, manufacturing transparent relief, W. Hagelberg 428,483 |
| Guard. See Railway crossing stock guard. Tail guard. | Pipe connection, flexible, H. Vering 428,186 Pipe coupling, A. Cochran 428,076 |
| Gun carriage, B. B. Hotchkiss. 428.209 Hame fastener, L. Anderson 428,059 Hame fastener, L. Anderson 428,059 | Pipe stopper, W. Baguley |
| Hammer handle attachment, M. E. Reilly 428,524 Handle. See Knob handle. Vehicle handle. Hanger. See Coat hanger. Tobacco hanger. | Planter and fertilizer distributer, seed, J. M. Johnson |
| Harrow, W. M. Brinkerhoff <i>et al.</i> | Plate, cup, and saucer holder, J. H. Yund 428,543 Pliers and calipers, balance wheel, G. B. Widdi- |
| Harrow, D. C. Markham | field |
| Harvester, G. G. Hunt 428,275 Harvester, grain, J. A. Graham 428,479 | Plow, sulky, C. Anderson |
| Hat brims, apparatus for heating and softening, H.H. Turner et al | Posthole digger, I. J. Merrick |
| Heater. See Electrical heater. Seed meal heater. Watering tank heater. Heater, C. L. Haight | Power. See Churn power. Power transmitter, H. R. Knox |
| Heater, W. H. Randall 428,137 Hinge, M. A. Morris 428,402 | Preserving compound, Bate & Owen |
| Hoisting and conveying device, O. W. O'Dell 428,349 Hoisting machine, A. T., Kelliher 428,108 | Stanley 428,153 Printing press, J. Thomson 428,182 |
| Hoisting machine, H. B. Tefft | Projectiles, detachable gas check for, H. Maxim. 428,311 Protector. See Tree protector. |
| Gas holder. Paper holder. Plate, cup, and saucer holder. Sash holder. Twine holder. | Pulley, split, E. J. Pennington. 428,520 Pump, I. Thornton. 428,238 |
| Twine or cord holder. Hook. See Check hook. Singletree hook. Whiffletree hook. | Pump, steam air, A. P. Massey |
| Hops, apparatus for extracting, J. Irlbacker | Puzzle, P. Foy |
| Horseshoe, E. & P. Maloney | Rag duster, Taylor & Bradburn |
| Horseshoe, J. Russell 428,231 Hub, metallic wheel, A. L. H. Messmer 428,312 | Railway crossing stock guard, C. O. Davidson 428,078 Railway, electric, R. M. Hunter428,098, 428,210, 428,211 |
| Hydrant, fire, Viney & Dalton | Railway, electric, Legg & Nile |
| Rogers. 428,353 (ce cakes, apparatus for planing, J. Kavanagh. 428,565 (se cream freezer E. H. Shaw. 428,148 | Railway trains, electric communication with, T. J. Houck |
| Ice cream freezer, E. H. Shaw | Railways, horizontal deflecting pulley for cable, G. Leverich |
| Inking pad and holder, J. E. Bohac | Emery |
| Insulator for electric railway wires, H. P. Brown 428,071 Iron. See Channel iron. Soldering iron. | Rae |
| Ironing table, J. Shull | Brown. 428,072 Rain water conductors, joint for, J. W. Abrahams 428,262 |
| Journal, journal box, and bearing, anti-friction, J. F. Morell | Range, D. H. Erdman |
| Key instruments, apparatus for playing, P. Ehrlich | change therefor, apparatus for, J. Owen 428,514 Recorder. See Cash recorder. Time recorder. |
| Knitting machine, J. P. Harriman | Register. See Cash register. Regulator. See Electric current generator regulator. |
| Owen | Rifle fore sight, Cochran & Bond |
| Lace fastening shoe, M. J. Ward 428,434 Ladder, step, Coolahan & Fleeman 428,460 | rers, I. B. Hammond |
| Ladle and mould for lead hammers, combined, C. H. Field, Jr | Roller. See Cigar bunch roller. Land roller. Rolling switch points, rolls for, I. D. Weaver 428,580 |
| Lamp, R. T. Barton | Roof cresting, C. B. Nelson |
| Jr | Rubber striping device, N. C. Videto |
| Lamp burner attachment, E. S. Crockett | Saddle and attachment, harness, P. Donohue |
| Land roller and ditcher, combined, P. Verliff 428,187 Latch, J. V. H. Nott | Salt, manufacturing, A. Miller. 428,282 Sash cord fastener, G. Moebs 428,122 |
| Latch, alarm, M. A. Dibble | Sash cord fastener, Randel & French |
| Liniment, S. J. Lancaster | Sash holder, W. H. Bennett 428,547 Sash holder, G. Kendall 428,397 |
| Lock, O. R. Cooke | Saw, H. F. Poore 428.411 Sawmill dog, P. Payette 428,518 Sammill dog, P. Payette 428,518 |
| Locomotive, electric, J. F. McLaughlin | Scales, weighing and price, H. C. Hart |
| Loom for weaving pockets, J. T. Meats | Screw tap, F. Hoerle, Jr |
| Loom shuttle changing mechanism, A. Sinclair 428,322 Loom smash protector mechanism, Thompson & | Semaphore apparatus, electric, Stitzel & Weinedel |
| Crook | Sewer trap, J. A. I. Claudon |
| Low water boiler alarm, O. E. Guss | Sewing machine table, Donn & Cuthbert |
| Magnetic lock, J. Schneider | Shade or reflector, E. Blackman 428,369 |
| Mailing case for bottles. E. R. Phillips | |
| L. Redfield | Shirt, R. H. Hutchinson 428,099 Shirt, M. Penkert 428,409 |
| Metallic precipitates, treatment of, E. K. Mitting. 428,566 Metals, melting, refining, and casting, E. A. Colby 428,552 | Shirt or vest and suspenders, combined, J. T. Brodnax 428,374 |
| Meter. See Electric meter. Mill. See Clay grinding mill. Mill appliance S. Forter. 428 301 | Shock compressor and binder, W. T. Parks |
| Mill appliance, S. Forter | |
| ing into rotary, J. P. H. Gastrell | 1 |
| motor. Wave motor. Mower or harvester cutting apparatus, C. W. | Wayland & Baldwin 428,579 Singletree hook, A. Scott 428,531 |
| Crannell 428,077 Mowers, combined grass receiver and dumper for | Sliding and swinging gate, C. C. Alexander 428,160 Soap lye, apparatus for concentrating spent, |
| lawn, J. P. Blondeau | Soap lye, apparatus for the distillation of con- |
| Multiple switch board system, three-wire, E. P. Warner | |
| Nail, J. Haish 423,091 Nailing implement, hand, J. Jessop 428,105 Nailing machine, Ross & Bilbie 428,255 | Soldering iron, self-heating, Sundeen & Molander 428,236 |
| Nating machine, Ross & Bible 428,255 Needle, O. H. Blood 428,265 Nut lock, Trimble & Kirkpatrick 428,183 | and treating, A. J. Adamson 428,439 |
| Oil burner, M. Hathaway. 428,000 Oil feeder, R. B. Price 428,135 | Spinning spindle support, W. F. Draper 428,556 |
| Ordnance, hydraulic brake for, H. Schneider | Sporting trap, W. T. Hill |
| Oven, baker's, E. A. C. Petersen 428,521 Overdraw loop, S. E. Harsh 428,487 | Spring motor, A. A. Wood |
| Pad. See Inking pad. Pail, dinner, Heeckstadt & Moe | |
| Paint vessel and package, H. J. Koempel | Steam muffler, E. A. Leland |
| R. Troendle 428,184 Paper cutter. roll, D. F. Crowder 428,464 Paper, frame for coating aristotype, E. A. Gilbert 428,081 | iron into, F. G. Bates |
| Paper holder and cutter, roll, L. Ehrlich 428,473, 428,474 Paper holder and cutter, roll, E. S. Knight | Steering apparatus, E. F. Barnes |
| Paper holder and cutter, roll, C. K. Pickles 428,528 Paper holder and cutter, roll, G. Rein 428,528 | Stone sawing machines, saw blade for, J. H. Jacobs |
| Paper holder and cutter, roll, E. B. Weston 428,193 | |

Strainer, water conductor, J. Wock...... 428,581

Churn, J. L. Smith 428,923 Glycerine recovered from spent soap lye, distillChurn power, W. H. Swogger 428,158 ing, Domeier & Hagemann 428,471
Churns, removable strainer for, A. W. McLaren 428,404 Governor, stop, Bole & Hamilton 428,064 Photo-mechanical printing plate, O. Dubois 428,472

| Street indicator, R. P. Alley | |
|--|-------------------------------|
| Sugar refineries, process of and apparatus for using heat in, S. M. Lillie | 28,217 |
| Table, See Ironing table. Pag, C. F. Moseley | 28,314 |
| 'ank. See Flushing tank. 'elegraph, multiplex, F. J. Patten | 28,222 |
| elegraphy, multiplex, F. J. Patten | 28,226 |
| Celephone, J. C. Ludwig | 28,427 |
| Thill coupling, A. W. Baldwin | 28,424 |
| Yile, illuminating, J. Jacobs | 28,393 28,103 |
| Time recorder, watchman's, Egan & Gray | 28,080 28,512 |
| Cobacco hanger or stick, W. H. Petree | 28,065 28,243 |
| Cool box, S. H. Jennings | 28,421 28,060 |
| Yower, G. Corbett | 28,450 |
| Prack laying apparatus, R. E. Hurley | |
| Pree protector, L. C. Fouquet | 28,271 |
| Trunk, A. C. Frankel | 128,274 |
| Twine holder, wrapping, J. J. Hooker | 28,561 28,340 |
| rypewriting machine, G. W. N. Yost | 128,438 |
| Jmbrella runner, W. H. Gaskill | 128,390 128,375 |
| Valve, C. Birkery | 128,316 |
| H. Blake | 428,541 428,241 |
| Vehicle brake, H. M. Wingert | 128,267 128,268 |
| Vehicle shifting seat, C. M. Blydenburgh Vehicle spring, T. E. Allen Vehicle, two-wheeled, A. J. Glick | 428,440 428,303 |
| Vehicle wheel, Messmer & Luthman | 428,159 428,356 |
| Velocipede brake, S. Elliott | 428,388 428,147 |
| Voltaic armor, A. I. Scott | 428,350 |
| dry, E. A. Adams | 428,070 4 28,486 |
| Washing machine, C. F. Goss | 428,417 |
| Church | 428, 278 |
| del | 428,113 428,092 |
| Watering tank heater, A. McGowen | |
| Arkell | 428,114 |
| Wells, rig for drilling, G. Corbett | 428.176 |
| Whiffletree hook, Sant, Sr., & Boardwell | 428,170 |
| Window bead fastener, Randel & French Window screen, G. L. Reynolds Window screen, adjustable, Markham & Pomeroy | 428,413 |
| Wire reducing machine, F. A. Peck428,519, Wire coupling, D. B. Morrison | 428,123 |
| Woodworking machine feed mechanism, C. J. Olson | |
| TRADE MARKS. | 17 090 |
| Baking powder, Lievre, Fricke & Co17,925 Biscuits, crackers, wafers, and similar articles Holmes & Coutts | , 17,938 |
| Canned foods and relishes, W. B. Timms | . 17,940 z |
| Company | . 17,927 . 17.9 2 2 |
| Games played with boards, dice, and counters. E G. Selchow Hoof stuffing, Atkins & Durbrow | . 17,924 . 17,921 |
| Milk, butter, cheese, and similar articles, Genera Company of the Pure Milks | . 17,937 . 17,935 |
| Tea, Lievre, Fricke & Co | 17,932 1 |
| Orchard Company | . 17,9 2 3 |
| | |

DESIGNS.

Handle for canes, umbrellas, etc., C. L. Dreher.

A printed copy of the specification and drawing of any patent in the foregoing list will be furnished from this office for 25 cents. In ordering please state the name and number of the patent desired, and remit to Munn & Co., 361 Broadway, New York.

Canadian Patents may now be obtained by the inventors for any of the inventions named in the foregoing list, provided they are simple, at a cost of \$40 full instructions address Munn & Co., 361 Broadway. New York. Other foreign patents may also be obtained,

Mdvertisements.

Inside Page, each insertion - - - 75 cents a line Back Page, each insertion - - - \$1.00 a line.

Back Page, each insertion --- \$1.00 a line. The above are charges per agate line—about eight words per line. This notice shows the width of the line, and is set in agate type. Engravings may head advertisements at the same rate per agate line, by measurement, as the letter press. Advertisements must be received at publication office as early as Thursday morning to appear in next issue.

USE ADAMANT WALL PLASTER



It is Hard, Dense, and Adhesive. Does not check or crack, It is impervious to wind, water, and disease germs. It dries in a few hours. It can be applied in any kind of weather. It is in general use. Licenses granted for the mixing, using, and selling.

Address ADAMANT MFG. CO. 309 E. Genesee St., Syracuse, N. Y.

Patent Foot Power Machinery

Outfits.

power, can successfully compete with the large shops, by using our New LABOR SAVING Machinery, latest and most improved for practical shop use, also for Industrial Schools, Home Training, etc. Catalogue free. Seneca Falls Mfg. Co. 695 Water Street, Seneca Falls, N. Y.

SHIP CANALS IN 1889.—A PAPER by R. E. Peary, M. Am. Soc. C. E., giving brief data concerning every ship canal completed, in progress and projected. Contained in SCIENTIFIC AMERICAN SUPMENT, Nos. 735 and 736. Price 10 cents each. To be had at this office and from all newsdealers.





THE BEST LIME KILN KNOWN or no pay. C. D. PAGE, Rochester, N. Y.

Fine Taps, Dies, Reamers, Etc.



Bolt Cutters, Hand and Power Drilling Machines, Punch ing Presses, Tire Benders, Tire Upsetters, and oth-WILEY & RUSSELL MFG. CO., Greenfield, Mass.



ICE-HOUSE AND REFRIGERATOR.
Directions and Dimensions for construction, with one
illustration of cold house for preserving fruit from
season to season. The air is kept dry and pure throughout the year at a temperature of from 34° to 36°. Contained in SCIENTIFIC AMERICAN SUPPLEMENTNO. 116.
Price 10 cents. To be had at this office and of all newsdealors



•••• GEARS BRASS RACKS & PINIONS.

8 Medford Street, T. F. WELCH, BOSTON.

SPECIAL MACHINERY and Appliances executed with perfect workmanship, Entire confidence and interest guaranteed. Draughting, Patternmaking, Planing, Turning, Drilling, etc., etc. WM. GRUNOW, JR., 204 & 206 East 43d St., New York.

Scientific Book Catalogue

RECENTLY PUBLISHED.

Our new catalogue containing over 100 pages, includ-ng works on more than fifty different subjects. Will be nailed free to any address on application.

MUNN & CO., Publishers Scientific American, 361 Broadway, New York

DERFORATED METALS : MINING SCREENS, COALAND ORE SEPARATORS, REVOLVING AND SHAKING SCREENS JIGS & STAMP BATTERIES FORALL KINDS OF MILLING & MINING MACHINERY RALL OTHERUS ⊾HARRINGTON & KING PERFORATING © ,CHICAGO.



HARRISON CONVEYOR!

Handling Grain, Coal, Sand, Clay, Tan Bark, Cinders, Ores, Seeds, &c. Send for BORDEN, SELLECK & CO., Sole Manu'f'ers, Chicago, III.

ON GAS ENGINES. — A VALUABLE paper by E. Delamare-Deboutteville, touching upon the history of gas motors in general, and describing in detail the "Simplex" engine invented by the author and Mr. Malandin. With 23 figures. Contained in SCIENTIFIC AMPERICAN SUPPLEMENT, Nos. 715 and 716. Price 10 cents each. To be had atthis office and from all newsdealers.



EDISON LAMPS

For Batteries or Dynamos. 36 Candle Power. We will send free, Catalogue E,

which gives prices and description of lamps, together with directions How to Make a Cheap Battery

Manufacturers, Agriculturists, Chemists, Engineers, Me

chanics, Builders, men of leisure, and professiona

men, of all classes, need good books in the line of their respective callings. Our post office department

permits the transmission of books through the mails at very small cost. A comprehensive catalogue of

useful books by different authors, on more than fifty different subjects, has recently been published for free circulation at the office of this paper. Subjects

classified with names of author. Persons desiring

a copy, have only to ask for it, and it will be mailed

MUNN & CO., 361 Broadway, New York Gates Cornish Rolls Pulverizer

Simple, Durable, Compact, Dustless, and a finished product direct from the machines.

The best Ore Granulator for leaching and concentration.

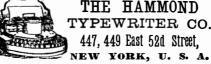
MANUFACTURE ALSO

Gates Rock and Ore Breakers

GATES IRON WORKS, C So. Clinton St., Chicago. 215 Franklin St., Boston, Mass.

EDISON LAMP CO., HARRISON, N. J.

The First Prize of a Gold Medal awarded the "Hammond" at the Paris Exposition.



YPEWRITERS.

Largest like establishment in the world. First-class Second-hand Instruments at half new prices. Unprejudiced advice given on all makes. Machines sold on monthly payments. Any Instrument manufactured shipped, privilege to examine, EXCHANGING A SPECIALTY. Wholesale prices to dealers. Illustrated Catalogues Free.

TYPEWRITER | 70 Broadway, New York, HEADQUARTERS, { 144 La Salle St., Chicago, }

MARINE ENGINE GOVERNORS.—BY rchill. A place for the wider use of engine son seagoing vessels, as a measure of safety, d in Scientific AMERICAN SUPPLEMENT, No. rice 10 cents. To be had at this office and from



DRY AIR REFRIGERATING MACHINE, AIK KEPKIUEDATING https://doi.org/10.100/10.000/10.000/10.000/10.000/10.000/10.000/10.000/10.000/10.000/10.000/10.000/10.000/10.00000/10.0000/10.0000/10.000000/10.0000/10.0000/10.00000/10.00000/10.0000/10.0000/10.0000/10.0 cold air per hour, when running at a speed of 100 revolu-tions per minute, and capable of reducing the tempera-ture of 90° above to 50° below zero. With five figures, showing plan and side elevation of the apparatus and diagrams illustrative of its performance. Contained in SCIENTIFIC AMERICAN SUPPLEMENT, No. 288. Price 10 cents. To be had at this office and from all news-dealers.



STEEL TYPE for TYPEWRITERS, Stencils, Steel Stamps, Rubber and Metal Type Wheels. New York Stencil Works, Mfrs. 100 Nassau Street, New York.

ICE and REFRIGERATING MACHINES The Pictet Artificial Ice Company (Limited), Room 6, Coal & Iron Exchange, New York.

CELEBRATED SUTTON PIONEER RUBBER PACKING POSITIVELY AND FRICTION

Starrett's Surface Gauge.

Improved Sleeve, with Needle Clasp, will fit all my gauges as formerly made.
Price: No. 1, 8 in., \$2; No. 2, 12 in., \$2.75; No. 3, 12 in., with 6 in. extension, \$3.
Combination Squares, Hardened Steel Squares, Bevel Protractors, Fay's Patent Spring Dividers, Spring Calipers, Micrometer Caliper Squares, Steel Rules, etc.
Send 2-cent stamp for full illustrated list. I. S. STARRETT, ATHOL, MASS.
MANUFACTURER OF FINE TOOLS.



THE FORSTNER BIT is far superior to the Old Centre Guided Bits. Smooth Round, Oval, or Square Holes. Invaluable to carpenters, cabinet and pattern makers. Highest awards Am. Inst., N. Y. Send \$8.25 for set (3-8 to 11-8), in fine case, or 55c. for sample bit, mailed free. BRIDGEPOHT GUN IMPLEMENT CO., IT Maiden Lane, New York.

OIL WELL SUPPLY CO. Ltd. 91 & 92 WATER STREET, Pittsburgh, Pa., Manufacturers of everything needed for ARTESIAN WELLS

for either Gas, Oil, Water, or Mineral Tests, Boilers, Engines, Pipe, Cordage, Drilling Tools, etc. Illustrated catalogue, price lists and discount sheets on request. ELECTRICITY, LIGHT AND HEAT. —A lecture by Prof. C. F. Brackett, delivered before the New York Electric Club—Facts about electrical conductors. Production of electric light in the cheanest possible way. The relations between the three vibratory forces and the significance of Herz's recent experiments. Contained in SCIENTIFIC AMERICAN SUPPLEMENT, Nos. 683 and 684. Price 10 cents each. To be had at this office and from all newsdealers.



catalogue. Pierce Artesian and Oil Well Supply Co., 80 Beaver Street, New York.

THE Scientific American

ESTABLISHED 1846.

The Most Popular Scientific Paper in the World.

Only \$3.00 a Year, including Postage. Weekly. 52 Numbers a Year.

This widely circulated and splendidly illustrated paper is published weekly. Every number contains sixteen pages of useful information and a large number of original engravings of new inventions and discoveries, representing Engineering Works, Steam Machinery, New Inventions. Novelties in Mechanics, Manufactures. Chemistry, Electricity, Te egraphy, Photography, Architecture, Agriculture Horticulture, Natural History, etc. Complete List of Patents each week.

Terms of Subscription.—One copy of the SCIEN-

TIFIC AMERICAN will be sent for *one year*—52 numbers— postage prepaid, to any subscriber in the United States, Canada or Mexico, on receipt of three dollars by the

publishers; six months, \$1.50; three months, \$1.00. Clubs.—Special rates for several names, and to Post Masters. Write for particulars.

The safest way to remit is by Postal Order, Draft, or Express Money Order. Money carefully placed inside of envelopes, securely sealed, and correctly addressed, seldom goes astray, but is at the sender's risk. Address all letters and make all orders, drafts, etc., pay-

MUNN & CO., 361 Broadway, New York. THE

Scientific American Supplement.

This is a separate and distinct publication from THE SCIENTIFIC AMERICAN, but is uniform therewith in size, every number containing sixteen large pages full of engravings, many of which are taken from foreign papers, and accompanied with translated descriptions. THE SCIENTIFIC AMERICAN SUPPLEMENT is published weekly, and includes a very wide range of contents. It presents the most recent papers by eminent writers in all the principal departments of Science and the Useful Arts, embracing Biology, Geology, Mineralogy, Natural History, Geography, Archæology, Astronomy, Chemistry, Electricity, Light. Heat, Mechanical Engineering. Steam and Railway Engineering, Mining, Ship Building, Marine Engineering, Photography, Technology, Manufacturing Industries, Sanitary Engineering, Agriculture, Horticulture, Domestic Economy, Biography, Medicine, etc. A vast amount of fresh and valuable information obtainable in no other pub-

lication.

The most important Engineering Works, Mechanisms, and Manufactures at home and abroad are illustrated

Price for the SUPPLEMENT for the United States and Canada, \$5.00 a year, or one copy of the SCIENTIFIC AM-ERICAN and one copy of the SUPPLEMENT, both mailed for one year for \$7.00. Single copies 10 cents. Address and remit by postal order, express money order, or check,
MUNN & Co., 361 Broadway, N. Y.,

Publishers Scientific American.

Building Edition.

THE SCIENTIFIC AMERICAN ARCHITECTS' AND BUILDERS' EDITION is issued monthly. \$2.50 a year. Single copies, 25 cents. Forty large quarto pages, equal to about two hundred ordinary book pages; forming a large and splendid Magazine of Architecture, richly adorned with elegant plates in colors, and with other fine engravings; illustrating the most interesting examples of modern Architectural Construction and allied subjects.

A special feature is the presentation in each number of a variety of the latest and best plans for private residences, city and country, including those of very moderate cost as well as the more expensive. Drawings in perspective and in color are given, together with full

Plans, Specifications, Sheets of Details, Estimates, etc. The elegance and cheapness of this magnificent work have won for it the Largest Circulation of any Architectural publication in the world. Sold by all

newsdealers. \$2,50 a year. Remit to MUNN & CO., Publishers, 361 Broadway, New York. Founded by Mathew Carey, 1785.

HENRY CAREY BAIRD & CO. Industrial Publishers, Booksellers, and Importers, 810 Walnut St., Philadelphia, Pa., U. S. A.

137 Our new and Revised Catalogue of Practical and
Scientific Books, 86 pages, 8vo, and our other Catalogues
and Circulars, the whole covering every branch of Science applied to the Arts, sent free and free of prostage
to any one in any part of the world who will furnish his
address.

ELECTRICAL BOOKS

RECENTLY PUBLISHED.

Electricity in Our Homes and Workshops.—A Practical Treatise on Auxiliary Electrical Apparatus. By Sydney F. Walker. With many illustrations. 1889. \$1.50.

Send for Special Electrical Book Catalogue. MUNN & CO., Publishers of the SCI. AM., 361 Broadway, New York.

FOR SALE.

Owing to dissolution of partnership,

C. H. DE LAMATER & CO.

have closed their extensive manufactory at the foot of West 13th Street, New York, disposed of Hot Air Pumping Engine and Steam Pump business to the DE LAMATER IRON WORKS (incorporated 1889), and to close out the remainder, offer for sale a very desirable lot of

Lathes, Planers, Drilling, Shaping, Slot-ting, Boring, Cutting Off, Nut Tap-ping, Bolt Cutting, and Milling Ma-chines, Gear Cutters, Emery Tool Grinders, Screw Machines,


Vises, Lathe and Planer Tools, Drills, Taps, And a variety of

Small Tools, Boiler Punching and Shear-

ing Machines, with lot of Small Tools,
Anvils, Sledges, Tongs,
Blocks, Rope, Bolts, Nuts, Washers, Packing, Pipe,
Fittings, Brass Valves, Bar Iron and Steel, Steam Hammers, and three Rider Cut-off Engines.



HOME-MADE INCUBATOR.cal directions for the manufacture of an effective incu-bator that has been carefully tested and found to per-form all that may be reasonably expected; with direc-tions for operating. With 4 figures. Contained in Scr-ENTIFIC AMERICAN SUPPLEMENT. NO. 630. Price 10 cents. To be had at this office and from all newsdealers.



ICE-HOUSE AND COLD ROOM.-BY R. 3. Hatfield. With directions for construction. Four ingravings. Contained in SCIENTIFIC AMERICAN SUPLEMENT, 59. Price 30 cents. To be had at this office and of all newsdealers.

SCREW PITCH and CENTRE GAUGE



and GENT RE GAUGE.
Improved Surface Gauge. Try
and Centre Squares. Standard
steel Rules, Steel Caliper Rules,
Universal Bevels, Bevel Protractors, Depth Gauges, Hardened Steel Squares, Graduated
Steel Squares, Spring Calipers,
Hardened Straight Edges, etc.,
etc.

Illustrated Catalogue and Price List free.

STANDARD TOOL CO., ATHOL, MASS. HOW 'TO MAKE E. BATTERIES AT HOME.
25 Cents. B. F. EVANS, MADISON, WIS.

DEAF NESS & HEAD NOISES CURED by Peck's INVISIBLE TUBULAR EAR CUSHIONS. Whispers heard, Comfortable. Successful where all Remedies FAIL. Ills. book & proofs free. Address V. HISCOX, 853 Broadway, New York.



After being on the Market Five Years The "ACME" Still Leads!

Sizes One, Two, Three, and Four Horse Power. Arranged for either NATURAL GAS or Kerosene Oil fire, as ordered. No extra insurance required on account of the oil fire.

Send for catalogue giving full particulars and prices.

Acme Automatic Safety Oil ROCHESTER MACHINE TOOL WORKS, Brown'S RACE, ROCHESTER, N. Y.



CRANE'S PERFECT WATER COLOR MEDIUM.

This Medium makes all colors flow freely, adds to their brilliancy, makes them less sensitive to light, fastens the first wash against disturbance in retouching, makes colors adhere better to the paper, and the paper needs no previous wetting. For Architects and Artists. By mail, 25 cents.

Manufactured by The Frederick Crane Chemical Co., Short Hills, N. J.

NV ENTO R. :-We make anything you want from a Screw to Complete Working Model. Inventions perfected, details worked out, drawings made. Repairs. Circulars sent. Small private workshops fitted with lathes and complete outils of tools to let by the hour. ek, to inventors for experimenting. WEED & CO., 106 Liberty Street, New York.

BARNES

PAT. FOOT POWER MACHINERY.

I feel so highly pleased with your Velocipede Foot Power with meat, that I wish to add my testimony to the superiority. I did not expect to like it, but having used the Velocipede Power, I would have nothing else. It so greatly lessens the fatigue of using foot power, in fact, it may be said to be almost without tatigue, and is a steadier motion. I only wish I had known of it sooner. Send for catalogue. W. F. & J. BARNES CO., 399 Ruby St., Rockford, Ill.

THE PHONOGRAPH.—A DETAILED description of the new and improved form of the phonograph just brought out by Edison. With 8 engraphings. Contained in SCIENTIFIC AMERICAN SUPPLEMENT, No. 632. Price 10 cents. To be had at this office and from all newsdealers.



KEEP COOL! CLARK'S
Light - Running Ventilating
FANS.

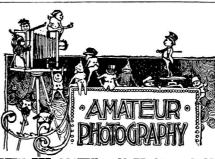
Adapted for Ventilating and Drying of every description.
Catalogue free.
GEO. P. CLARK,
Box L, Windsor Locks, Conn.
Jas. Goldsmith, Agent, 744 B'way, New York.

BARREL MACHINERY.
E. & B. HOLMES.
ALSO A FULL LINE OF WOOD WORKING MACHINERY.

ALSO A FULL LINE OF WOOD WORKING MACHINERY.

Sample, by mail, \$1. P. O. Box 2002, New York City.

THE TEACHING OF SCIENCE.—
Report of the British Association Committee appointed for the purpose of inquiring into and reporting upon the present methods of teaching chemistry. Contained in SCIENTIFIC AMERICAN SUPPLEMENT. Nos. 734 and 735. Price tan eents each. To be had at this office and from allnews dealers.



EVEN THE BROWNIES MAKE PHOTOGRAPHS

PHOTOGRAPHIC OUTFITS FOR AMATEURS.

Send for our New Illustrated Catalogue and copy of Modern Photography.

ROCHESTER OPTICAL CO..


18 AQUEDUCT ST., ROCHESTER, N. Y.

"ELECTRIC" SPIRAL SCREW DRIVER Screws are turned in by pushing the driver.

THE NEW NON-CONDUCTING MATERIAL

is a Flexible Felt Made of Pure Asbestos, in a finely divided fibrons state, indestructible by heat and unexcelled as a Non-Conductor. U. S. Navy tests show it to be superior to Hair Felt in Non-Conducting qualities. Made into sectional form for pipes and into sheets and rolls for large surfaces. Send for Samples. Asbestos Boiler Coverings, Steum Packings, Asbestos Cloth, Asbestos Building Paper, etc.

THE CHALMERS-SPENCE CO., 59 and 61 Liberty St., New York. Branches:—Philadelphia, Chicago, Pittsburgh, Boston.





SUPMAN AUTOMATIC STEAM ENGINES.

OVER 2500 IN USE MARINEAUD STATIONARY SAFE,
RELIABLE AND ECONOMICAL REQUIRING NO SKILLED ENGINEER.
SEND 40ENTS.
FOR ILLUSTRATED CATALOGUE. 12 CORTLAND: SI NEW YORK.

CONDENSATION OF CARBON PARticles in Smoke. By R. Irvine, F.R.S.E.—An account of experiments made with aview to the application of electricity in the manufacture of lamp black. Contained in SCIENTIFIC AMERICAN SUPPLEMENT, No. 7 12. Frice 10 cents. To be had at this office and from all newsdealers.



PATENT DRII.I. CHUCK.
for holding either Straight, Taper,
or Square shank t/ols. Send for
catalogue to STANDARD TOOL Co.,
Cleveland, O.. Manufacturers of
wist Drills. Taps, Reamers, Milling Cutters, Chucks & Special Tools.



No extra charge; all makes, new or 2d hand lowest prices guaranteed; Send for Cata Rouse, Hazard & Co., 16 G St. Peoria, Ik. RAILWAY AND STEAM FITTERS' SUPPLIES

Rue's Little Giant Injector. SCREW JACKS, STURTEVANT BLOWERS, &c.

JOHN S. URQUHART, 46 Cortlandt St., N. Y.



WHAT Uncle Sam and Aunt Columbia think, etc., of ASHINGTON and Seattle its Metropolis. Address ASHINGTON Eshelman, Llewellyn & Co., Seattle, Wash.

POKANE FALLS Is the most rapidly growica, railway center and metropolis of a territory containing 200,000 square miles; unparalleled mineral,
agricultural, and timber resources. Finest water power
in the world. Send for full particulars including handsome book "Spokane Falls illustrated," to CLOUGH &
GRAVES, Financial Agents, Spokane Falls, Washington. Bank references given.



Trade Mark Manhattan. MANHATTAN
Registered, Sept. 24, SELF-LUBRICATING
1889, No. 17,054. SELF-LUBRICATING

Plumbago Packing
is the best to be had for Steamers,
Locomotives, Stationary Engines,
Pumps, with oil, hot or cold water.
Valves, Steam Hammers, etc. It is
made round and square.
Send for circulars, or sample for
trial to the General Agents,
COMENT MAYERIA & CO

GREENE, TWEED & CO., 83 CHAMBERS ST., N. Y.



ADAPTATION OF THE STEAM ADAPTATION OF THE STEAM Machinery in Marine Construction.—A lecture by Chas. E. Emery Ph.D., delivered in the Sibley 'ollege Course. An interesting discussion of steam engineering practice as applied to ships, with a comparison of the performance of seagoing vessels of different sizes, operating under different conditions. With 7 illustrations. Contained in SCIENTIFIC AMERICAN SUPPLEMENT, Nos. 733 and 734. Price 10 cents each. To be had at this office and from all newsdealers.

PLAYS Dialogues, Tableaux, Speakers, for School, Club & Parlor. Best out. Catalogue free. T. S. Denison, Chicago, Ill.

\$10.00 to \$50.00 per night. A light and pronient in the light and pronients. Magic Lanterns and Views of popular subjects. Catalogues on application. Part 1 Optical. 2 Mathematical, 3 Meteorological, 4 Magic Lanterns, etc. L. MANASSE. 88 Madison Street, Chicago, Ill.

-DIVING APPARATUS AND FIRE DEPARTMENT SUPPLIES
A.J. MORSE & SON 140 CONGRESS ST. BOSTON.



ROCK BREAKERS AND ORE CRUSHERS
We manufacture and supply at short notice and lowest rates, Stone and Ore Crushers, containing the invention described in Letters Patent issued to Eli W. Blake, June 15, 1858, together with NEW AND VALUABLE IMPROVEMENTS, for which Letters Patent were granted May 11th and July 20th, 1880, to Mr. S. L. Marsden. All Crushers supplied by us a re constructed

ler these patents. RREI. FOUNDRY & MACHINE CO., Manufacturers, ANSONIA, CONN. COPELAND & BACON, Agents, NEW YORK and PHILADELPHIA.

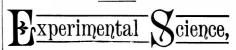
"FISHKILL" CORLISS ENCINE COMBINING A MAXIMUM OF ECONOMY, EFFICIENCY, AND DURABILITY.
Fishkill Landing Machine Co., Fishkill-on-Hudson, N. Y.

PROPOSALS.

Proposals for Machinery and Machine Tools for the U. S. Navy Yard, Mare Island, California. May 19, 1890.—Sealed proposals, endorsed "Proposals for Machinery and Machine Tools, for the Mare Island Navy Yard, to be opened June 17, 1890," will be received at the Bureau of Provisions and Clothing, Navy Department, Washington, D. C., until 12 o'clock noon, June 17, 1890, and publicly opened immediately thereafter, to furnish at the Mare Island Navy Yard, one universal milling machine, one horizontal boring machine, one Saunders pipe machine, one pattern maker's lathe, and one iron planing machine, ene Blank forms of proposals containing specifications, etc., will be furnished on application to the Bureau, the Commandant, Mare Island, or the Navy Pay Office, San Francisco, Cal. The articles must in all cases conform to the Naval standard and pass the usual Naval inspection. The Department reserves the right to waive defects or to reject any or all bids not deemed advantageous to the Government.

THOS. J. LASIER, Acting Chief of Bureau.

NOW READY.





BY GEO. M. HOPKINS

740 Pages. 680 Illustrations.

PRICE, by mail, postpaid, \$4.00

SEND for FREE ILLUSTRATED CIRCULAR and Table of Contents.

MUNN & CO., Publishers, Office of The Scientific American,

361 Broadway, New York. FOR SALE AT A BARGAIN!

The plant lately owned by the Sagamore Manufacturing Company, formerly the Victor Mower Company, consisting of Machine Shop with Iron and Wood Working Machinery, a Large Foundry with complete outfit, Steam Engine and Boiler, Storehouses, etc. Located on the Boston & Albany Railroad at Niverville, N. Y. (Kinderhook Station, near Albany). Railroad track runs into the works. For particulars enquire of the FARMER'S NATIONAL BANK,

Automatic Revolving Advertising Show Case.

For sale on royal and the advertising and the rived by investing interests are derived by investing matter in 8 minutes. Can be run by electricity or clockwork, and could be placed in every hotel, theatre, railroad station, ferry house, large store, in fact, every place where there is large traffic, and the advertising through it would prove same most effective. Full size in operation can be seen by appointment.

E. GRAF, 52: East 81st Street, New York.



VOLNEY W. MASON & CO., FRICTION PULLEYS CLUTCHES and ELEVATORS



The Scientific American PUBLICATIONS FOR 1890.

The prices of the different publications in the United States, Canada, and Mexico are as follows: RATES BY MAIL.

The Scientific American (weekly one year . \$3.00
The Scientific American Supplement (weekly), one

The Scientific American, Spanish Edition (monthly) one year,

COMBINED RATES.

The Scientific American and Supplement. \$7.00
The Scientific American and Architects and Builders Edition. 5.00
The Scientific American, Supplement, and Architects and Builders Edition. 9.00 Proportionate Rates for Six Months.

This includes postage, which we pay. Remit by postal or express money order, or draft to order of

MUNN & CO., 361 Broadway, New York,

WORKING MODELS & LIGHT MACHINERY. INVENTIONS DEVELOPED. Send for Model Circular. Jones Bros. E Co., Cin'ti, O.

Advertisements.

Inside Page, each insertion - - - 75 cents a line. Back Page, each insertion - - - \$1.00 a line.

The above are charges per agate line- about eight words per line. This notice shows the width of the line, and is set in agate type. Engravings may head advertisements at the same rate per agate line, by measurement, as the letter press. Advertisements must be received at publication office as early as Thursday morning to appear in next issue.

Victor Bicycles!



For pleasure, business, recreation, and for anything you could use a bicycle for. VICTORS ARE BEST! Send for catalogue

Overman Wheel Co., Makers, Chicopee Falls, Mass.

THE COPYING PAD.—HOW TO MAKE THE COPYING PAD.—HOW TO MAKE and how to use; with an engraving. Practical directions how to prepare the gelatine pad, and also the anilineink by which the copies are made; how to apply the written letter to the pad; how to take off copies of the letter. Contained in SCIENTIFIC AMERICAN SUPPLEMENT, No. 43%. Price 10 cents. For sale at this office and by all newsdealers in all parts of the country.



OTTO GAS ENGINES. Over 25,000 Sold.

| HorizontalOtto Gas Engines. |
|---------------------------------------|
| Vertical OttoGas Engines. |
| Twin Cylinder. Otto Gas Engines. |
| CombinedOtto Gas Engines and Pumps. |
| and Pumps. |
| Combined Otto Gas Engines |
| CombinedOtto. Gas Engines and Dynamos |
| OTTO CAS ENGINE WORKS |

OTTO GAS ENGINE WUKKS CHICAGO, PHILADELPHIA.

New York Agency, 18 Vesey Street.

THE AMERICAN BELL TELEPHONE CO.

95 MILK ST., BOSTON, MASS.

This Company owns the Letters Patent granted to Alexander Graham Bell, March 7th, 1876, No. 174,465, and January 30th, 1877, No. 186,787.

The transmission of Speech by all known forms of Electric Speaking Telephones infringes the right secured to this Company by the above patents, and renders each individual user of telephones not furnished by it or its licensees responsible for such unlawful use, and all the consequences thereof, and liable to suit therefor.

THE BRIDGEPORT WOOD FINISHING CO G. M. BREINIG. AGENT, PRINCIPAL OFFICE AT MANUFACTORY NEW MILFORD, CONN. NEW YORK OFFICE 240 PEARL ST. CHICAGO OFFICE & WAREHOUSE 211 EAST RANDOLPH TI MANUFACTURERS OF WHEELERS PATENT WOOD FILLER. BREINIGS LITHOGEN SILIGATE PAINT LITHOGEN PRIMER, WOOD STAINS SILEX FLINT AND FELDSPAR.

PAMPHLET GIVING DIRECTIONS FOR FINISHING HARD WOOD FREE TO ANY ADDRESS.


\$85 Lovell Diamond Safety \$85 Diamond Frame, Steel Drop Forgings, Steel Tubing, Adjustable Ball Bearings to all Running Parts, including Pedals. Suspension Saddle. Finest material money can buy. Finished in enamel and nickel.

Strictly high grade in every particular. No better machine made at any price.

BICYCLE CATALOGUE FREE. JOHN P. LOVELL ARMS CO., 147 Washington Street, BOSTON, MASS.

IDEAL MUSICAL BOX

Is the Latest Invention in Swiss Musical Boxes It is the Sweetest and Most Perfect Instrument for the Parlor. Any number of tunes can be ob-tained for it. The Largest Stock of Musical Boxes in America. Send 4 centstamp for Illustrated Catalogue. JACOT & SON, SOO BROADWAY, NEW YORK.



BER ROOFING.

For Shed or Outbuilding.

Excellent roof complete. Any one can lay it.

\$2.00 per 100 Sq. Feet.
Sample free if you state size of roof.
42 West Broadway, New York City.
INDIANA PAINT & ROOFING CO.

ALUMINUM.—DESCRIPTION OF THE method of manufacturing this metal from cryolite as practiced at the Alliance Aluminum Works at Wallsend. With 3 figures. Contained in SCIENTIFIC AMERICAN SUPPLEMENT, NO. 731. Price 10 cents. To be had at this office and from all newsdealers.



FORGING AND WELDING BY PETROLEUM AIR BLAST FIRES

Wm. Pickett, Son & Co., To Lake St., Chicago; and St. Louis. W. S. Collins, 171 B'way, New York; Chilion Jones, Gananoque, Can.; G. M. Smith, Los Angeles, Cal.; Alden Speare's Sons & Co., 3 Central Wharf, Boston; Kalamazoo Spring & Axle Co., Kalamazoo, Mich. **We will replace in Stock or Mutual Companies any Insurance canceled on account of using this system when installed according to our plans.

THE AERATED FUEL COMPANY, Springfield, Mass. .

poiler Coverings, Millboard, Roofing, Building Felt, Liquid Paints, Etc. SCRIPTIVE PRICE LIST AND SAMPLES SENT FREE. H. W. JOHNS MFG. CO., 87 Maiden Lane, N.Y.

ELECTRO MOTOR. SIMPLE, HOW TO make. By G. M. Hopkins.—Description of a small electro motor devised and constructed with a view to assisting amateurs to make a motor which might be driven with advantage by a current derived from a battery, and which would have sufficient power to operate a foot lathe or any machine requiring not over one man power. With 11 figures. Contained in SCIENTIFIC AMERICAN SUPPLEMENT, No. 641. Price 10 cents. To be had at this office and from all newsdealers.

PHE PENNA. DIAMOND DRILL & MFG. CO. BIRDSBORO, PA., Builders of High Class Steam Engines. Diamond Drilling and General

Machinery. Flour Mill Rolls Ground and Grooved.



THE STANDARD OF THE WORLD For all kinds of PASSENGER and FREIGHT Elevator Service.

OTIS BROTHERS & CO. NEW YORK. General Offices,

GRAVES ELEVATORS.

The value of the SCIENTIFIC AMERICAN as an advertising medium cannot be overestimated. Its circulation is many times greater than that of any similar journal now published. It goes into all the States and Teritories, and is read in all the principal libraries and reading rooms of the world. A business man wants something more than to see his advertisement in a printed newspaper. He wants circulation. This he has when he advertises in the SCIENTIFIC AMERICAN. And do not let the advertising agent influence you to substitute some other paper for the SCIENTIFIC AMERICAN, when selecting a list of publications in winca you decide it is for your interest to advertise. This is frequently done, for the reason that the agent gets a larger commission from the papers having a small circulation than is allowed on the SCIENTIFIC AMERICAN.

For rates see top of first column of this page, or address MUNN & CO., Publishers.

361 Broadway, New York.

CHEMICAL ICE MACHINES

Steam and Belt Machines to make 700 Pounds Ice in Twenty-four Hours.

C. H. DE LAMATER & CO., Foot West 13th St., New York.



CROSBY STEAM GAGE & VALVE CO. 98 Oliver St.



Withor without Governor. Supplies from hydrant pressure the cheapest power known. Invaluable for blowing church organs, running presses, sewing machines, lathes, saws, coffee mills, fans, sausage cutters, elevators, and all machinery requiring light power. No firing, no fuel, no ashes, no repairs, noiseless and compact. No extra insurance. Always ready. Supplies from ½ to 10 H. P. Interchangeable jets and improved in every detail. References in all parts of the country.

Send for special circulars to the Backus Water Motor Co., Newark, N. J.

MECHANICAL ENGINEERING in Electrical Industries.—An address by Prof. John Perry, D.Sc., F.R.S., discussing the importance to electricians of a thorough knowledge of engineering. Calined in SCIENTIFIC AMERICAN SUPPLEMENT. No. 727. Price 10 cents. To be had at this office and from all newsdealers.

NEW KODAKS



"You press the button, we do the rest."

> Styles and Sizes ALL LOADED WITH **Transparent** Films.

Seven New

For sale by all Photo. Stock Dealers.

THE EASTMAN COMPANY, ROCHESTER, N. Y. Send for Catalogue.

If you are a CARPENTER, CARPENTER, MILLWRIGHT, CABINE

and want First-Class TOOLS

Send 8 cents in stamps for our Woodworkers' Tool Catalogue No. 12, 200 pages, 700 illustrations. The most complete catalogue of these goods ever issued.

CHAS. A. STRELINGER A. C. STRELINGER A. CHAS. A. STRELINGER & CO., Detroit, Mich.



MESSRS. MUNN & CO., in connection with the publication of the Scientific American, continue to examine improvements, and to act as Solicitors of Patents for Inventors.


In this line of business they have had forty-one years' experience, and now have unequaled facilities for the preparation of Patent Drawings, Specifications, and the presention of Applications for Patents in the United States. Canada, and Foreign Countries. Messrs. Munn & Co. also attend to the preparation of Caveats, Copyrights for Books, Labels, Reissues, Assumments. and Reports on Infringements of Patents. All business intrusted to them is done with special care and promptness, on very reasonable terms.

A pamphlet sent free of charge, on application, concaining full information about Patents and how to procure them; directions concerning Labels, Copyrights, Designs, Patents, Appeals, Reissues, Infringements, Assignments, Rejected Cases. Hints on the Sale of Patent, Laws, showing the cost and method of securing patents in all the p incipal countries of the world.

tent Laws, showing the cost and method of securing patents in all the p incipal countries of the world.

MIUNN & CO., Solicitors of Patents,
361 Broadway, New York.

BRANCH OFFICES.—No. 622 and 624 F Street, Pagide Building, near 7th Street, Washington, D. C.



Shipman Automatic Steam Engine

STATIONARY and MARINE. 2, 4, 6, and 8 Horse Power Single, and 8, 12, and 16 Horse Power Compound THE SHIPMAN STEAM LAUNCHES

From 22 to 50 feet in Length.

SAFE, ROOMY, DESIRABLE.

Send for Catalogue. Mention Sci. AM

WORKING MODELS and Experimental Machinery, metal or wood, made to order by MASON & RAICH, successors to J. F. Werner, 47 & 49 Centre Street, New York.



SHIPMAN ENGINE CO., 200 SUMMER STREET, BOSTON, MASS

ples, its development, its future and perfection.—A paper by E. N. Dickerson, giving an outline of the history of the steam engine, and discussing the principles upon which it operates and which limit its capacity. With 2 figures. Contained in SCIENTIFIC AMERICAN SUPPLEMENT, NO. 636. Price 10 cents.

To be had at this office and from all newsdealers. TOOL AGENTS WANTED
in every SHOP in the United States.
Send 10 c for Catalogue, Stationery &c. A.
THE FINEST OF MERHANICAL TOOLS A SPECIALTY
C.B. JAMES, 98 (A) EST. CHICAGO.



The MUIDE OF 19th CENTURY.

Charter Gas Engine Co. Simplicity, Safety. P.O. Box 148, Sterling, Ill.

Steam! Steam!

Quality Higher, Price Lower. For Strictly Cash, Complete Fixtures except Stack. 2-Horse Eureka Boiler and Engine, - \$135 4. " " " " . - 210 Other sizes at low prices. Before you buy get our prices.

B. W. PAYNE & SONS, Drawer 56. ELMIRA, N. Y.





A Substitute for Coal or Coke. 100 Gallons of 011 against 2,490 Pounds of Coal A SYSTEM FOR BURNING CRUDE PETROLEUM.

The best practical re yilts obtained by the memufacturers of steel, Drop Forgrings. Brass Work Bolt and Nat Works, and many othe branches of commercial product. We invite proposals and will give estimates for the alteration or construction of works under our system. THE STANDARD OIL FUEL BURNER CO., Fort Plain, N. Y.



JENKINS STANDARD PACKING! JENKINS BROS., 71 John Sc., N. Y.; 105 Milk St., Boston.; 21 North 5th St., Phila.; 54 Dearborn St., Chicago

BASE BALL. - A DESCRIPTION OF the great national game of the United States, by an English writer, Jno. Newton Crane, with diagram of the field and 7illustrations of players. Contained in SCIENTIFIC AMERICAN SUPPLEMENT, No. 693. Price 10 cents. To be had at this office and from all newsdealers.

VOLUNTEER COLUMBIA.



Price, \$90.

A high-grade wheel in every respect, with the essential qualities of the Expert Columbia, no metal but steel being used in its construction.

THE BEST MACHINE for the MONEY.

We make all the popular style of high grade machines. Illustrated Catalogue free.

POPE MFG. CO., BRANCH HOUSES:
12 Warren St., New YORK.
29 Wabash Ave., CHICAGO.



Catalogue free. Address Typewriter Department. POPE MFG. CO., Boston, New York, Chicago.

PRINTING INKS. THE "Scientific American" is printed with CHAS.
ENEU JOHNSON & CO.'S INK, Tenth and Lombard Sts.. Phila.. and 47 Rose St., opp. Duane St., N. Y.