


### WEEKLY JOURNAL OF PRACTICAL INFORMATION, ART, SCIENCE, MECHANICS, CHEMISTRY, AND MANUFACTURES. Ą **\$3 per Annum** [IN ADVANCE.] Vol. XVII.--No. 25.

(NEW SERIES.)


NEW YORK, DECEMBER 21, 1867.

rounds the grate, forming the furnace and ash pit, the grate Improved Safety Generator and Portable Engine. Fig. 1 of the accompanying engravings represent the Wilash pit is seen in the end section, Fig. 3. Tho upper portion cox portable steam engine and safety steam generator combined. The engine is placed horizontally on the side of the of these sections is the steam chamber, or steam and water generator. The cylinder, bed piece, slides, and main bearing space. The flat sides of these chambers are stayed by numerous studs, cast in, which are represented at B, Fig, 2, and are cast in one piece, and therefore cannot get out of line by displacement or the working strain upon the parts, and are by the white circles in Fig. 3. There are three openings in




not subject to unequal contraction and expansion either by the heat of the boiler or of the cylinder; indeed, the generator is so constructed, as will be presently described, that there is little heat given off from the exterior. The cylinder has a cast-iron polished jacket, the crank is balanced, the material is excellent, and the workmanship-as was evident to all who examined the engine exhibited at the late Fair of the American Institute -of the very best description. The connection of the governor with the inlet pipe is direct, and the pipe itself as short as possible, and of ample diameter; thus the steam is never cramped and the quantity admitted to the cylinder is under perfect control. The pump and fly wheel are placed on the side opposite the cylinder, the shaft crossing the back end of the generator. On the front are seen the steam gage, water gage, damper handle. etc. The whole arrangement is neat, compact, and serviceable. Figs. 2, 3, and 4 present diferent views of the generator, of which Fig. 1 is a perspective representation, which, how-

Fig.2




The sections are held by the milled flanges sufficiently 2. being seen at A Figs. 2 and 3. The form of the fire box and | far apart to allow the flame and gases to pass between their respective sides. The stays, B, are made with an excess of strength over the flat surfaces they support, so that when dangerous pressure occurs a small hole will be formed by the giving way of the metal between the stays before the stays themselves will part, and a disastrous explosion be thereby prevented.

There are curved partitions within the ring portion as shown in Fig. 4, for the purpose of aiding the circulation of the water. The column of water next the furnace is being constantly converted into mingled steam and water which being lighter than the solid columns of water on the opposite side of the partition, the difference in gravity induces rapid circulation, by which the steam is swept from the heating surface as fast as generated and fresh water is as constantly



brought in contact with the heated sides of the surface, the steam being carried to the chamber above, where it separates from the water and rises into the steam space, while the solid water returns to the other side of the partition, carrying with it the sediment, which settles in the quiet space below the grate, and may be blown out through a cock on the back

The same bolts that hold the sections together extend through the cast-iron ends and support the whole structure.



The sides, top, and bottom of the generator-in fact the whole space between the castiron ends-is covered with a sheet-metal jacket made double and filled with plaster of Paris or some other non conductor, which prevents loss of heat by radiation.

Boilers constructed in sections have within a few years attained a great popularity, and this is not strange when it is considered that when the

three to ten horse-power. Fig. 2 is a semi-sectional view of a portion of the generator. As will be seen, the generator is constructed in sections, one of them being shown very perfectly in Fig. 4. These sections are of cast iron, forming

## THE WILCOX COMBINED STEAM GENERATOR AND ENGINE.

large mass of water and steam finds vent through the shell of a boiler, its sudden liberation spreads destruction around. If a hole of a few inches in area is made, the steam and water escape only gradually and without doing serious harm. It is impossible, probably, to prevent the giving out of boilers through carelessness or ignorance; the remedy appears to be to so construct the boiler that when any part fails,

ever, is a small one, intended for a portable engine of from each section surrounded by circular flanges, C, and by these only a portion can give out at a time. This object openings each section communicates with those adjacent. may be attained by building the boiler in sections, so These flanges are milled off to form the joints, each alternate that if one fails the others are left intact and their conone having a slight lip that fits in a corresponding recess in tents liberated gradually by escaping through the small the next. The sections are then brought together and se- openings communicating with the ruptured section. The hollow chambers, which are fitted and bolted together to any cured by means of a stout bolt passing through each of the sections, however, of this generator are of such great strength required number. The lower portion is a ring which sur- apertures, C, upon which is placed a cap, D, and nut, E, Fig. that they can be burst only by the grossest stupidity. They

are tested to a pressure of from 400 to 500 pounds per square inch before being combined, even when the working pressure required is from 60 to 100 pounds only.

In small boilers there is not always sufficient steam and water capacity in proportion to the work demanded, and in case of a heavy load being thrown upon the engine or fresh fuel put upon the fire there will be fluctuations in the water level, the steam pressure inducing foaming and demanding constant care and the most skillful management.

This generator is so proportioned as to be free from the above objections, and is very economical in fuel and perfectly safe from danger of explosion. For further information apply to the Wilcox Caloric and Steam Engine Company, Providence, R. I.

### SURFACE CONDENSATION FOR MARINE ENGINES .--- THE LOSS BY "BLOWING OFF."

The subject of the surface vs. the jet condenser is a constant theme with engineers, and although we do not by any means desire to pronounce against the employment of surface condensers in sea-going steamers, we think the economy attainable from their use is to a considerable extent overrated. In order to appreciate this, let us in the first place look at the possible theoretical gain attainable by the use of a surface condenser (irrespective of the cost of the apparatus and the expense of its maintenance), and then examine the drawbacks attending its employment.

The water of the ocean contains on an average  $\frac{1}{32}$  part of its weight of salt, and it is a common practice with seagoing engineers to carry the water in the boilers at about double this degree of saltness, that is, containing  $\frac{2}{32}$  parts of its weight of salt. It is clear that if the feed water enters the boiler at a degree of saturation represented by  $\frac{1}{32}$  part of its weight of salt, and the water in the boiler contains  $\frac{2}{32}$ parts, and it is desired to keep it at the latter degree of saltness, one part of the feed water must be blown off into the sea, and that an equal part will remain to be evaporated. Now, from the fact that in order that the water shall not exceed this degree of saltness  $(\frac{2}{32})$ , as much feed water must be blown off as is evaporated into steam, many think that this loss is very much greater than it really is. Suppose the sum of the latent and sensible heat in the steam to be 1,210°, that the feed water enters the boiler at 110°, and is blown off at 230° (the temperature of the water in the boiler), the following simple calculation will show the loss by "blowing off" 1,210° total heat in the steam-120° the temperature of the feed water=1,090° heat required from the furnaces for the water that is to be evaporated. Now the temperature of the water blown off from the boiler is 120°, and this deducted from 230°, the temperature of the water in the boiler, gives 110°, the loss of heat by "blowing off." As one part, requiring 1,090° is evaporated, and one part requiring 110° is blown into the sea, the total heat utilized from the fuel is  $1,090^{\circ}+110^{\circ}=1,200^{\circ}$ ; and of this  $110^{\circ}$  is wasted. Hence  $110^{\circ} \times 100 \div 1,200^{\circ} = 9.16$ , the percent of loss by "blowing off" to maintain the saturation at  $\frac{2}{32}$ . This method of calculation is of course applicable to any degree of density of the salt water in the boiler; it is only necessary to allow for the ratio the portion of water blown off bears to the portion evaporated. Supposing, for instance, that the degree of saturation of the water in the boiler was  $\frac{3}{32}$  (a saturation sometimes maintained), instead of  $\frac{2}{32}$ , the calculation of loss would be as follows, bearing in mind that in this case two parts of the water pumped into the boiler are converted into steam, while but one part is blown overboard. Therefore  $1,090^{\circ} \times 2 = 2,180^{\circ}$ , is the heat required from the furnaces for water that is converted into steam ; and hence, 110° (temperature of the one part blown off)  $\times 100 \div 2,180 = 5.04$  per cent, the loss by "blowing off" to maintain the saturation at  $\frac{3}{39}$ . And the same method of calculation may be used to ascertain the economy of using a heater to raise the temperature of the feed water, by passing it around or through a series of tubes, on the other side of which the hot water blown off from the boiler circulates, before being discharged into the sea. But it should be pointed out that it will not give a true result to calculate the loss by "blowing off," first with the heater and then without it, and then to call the difference between these two amounts the gain; for the reason that this method does not bring the important element of the heat imparted to that portion of the water which is converted into steam into the calculation, the saving is the difference between the heat required from the fuel to boil off that por-

scalding water and steam to escape over the fires. This being the case, if the engineer stints the quantity of water blown off, although at first he will be able to carry more steam and burn less coal, it will not be long before he will find that "she does not steam as well as she did." and the coal pile is being reduced more rapidly; hence it is far better to submit to the constant, but not increasing loss of a liberal 'blowing off," than by stinting it to make a little more steam at first, in a short time to be followed by such a degree of incrustation as not only to far more than neutralize the economy attainable at the start, but also to incur a great amount of labor in picking off the hard scale, when the vessel arrives in port, as well as to shorten the life of the boilers by the overheating, and the incessant chipping of the scaling hammers.

With this state of affairs staring them in the face, it is not surprising that marine engineers have for a great many years given great attention to the method of condensation which theoretically, returns pure fresh water to the boilers, and thus saves not only the loss of "blowing off," but also prevents the deposition of scale, and consequently keeps the heating surfaces in contact with the water in the highest state of efficien cy. This apparatus, the Surface Condenser, is contemporane ous with the early history of steam navigation. Condensing the exhaust steam from the engine by bringing it in contact with metallic surfaces, the other side of which is maintained at a low temperature by contact with water, and then pumping the fresh water made by this condensation of the steam from the engine back again into the boiler, is a method so obvious that it is not surprising that our forefathers, engaged in steam navigation, made use of it; the more so as they were bothered with scale from the outset, much more, in fact than we are, because their boilers were but poorly contrived to give the easy access necessary for the use of scaling tools.

Bnt in the early history of surface condensation it was soon found out that the theoretical gain expected to attend its use was not attainable, either as regards stopping the waste of heat by blowing off, or wholly preventing the formation of scale on the heating surfaces.

It was soon established that if the surface condenser was practically perfect---that is, that there was no leakage be tween the salt and fresh water compartments, and salt water was pumped back into the boilers by the feed pump--that the boilers were speedily corroded or eaten away, and injured even more than by the effects of incrustation. Various hypotheses have been from time to time advanced in explana tion of this phenomenon. Among others, that the corrosion was caused by galvanic action; the voltaic current, accord ing to this theory, produced by the contact and circulation of the feed water about the brass of the condenser and the copper of the feed pipes. No sooner had this view of the case been generally talked about among engineers, than copper or brass feed pipes were suppressed, and cast iron substituted besides, the tubes, and indeed every part of the condenser made of brass which came in contact with the feed water. were covered with tin. So if copper and brass had any thing to do with corrosion, it clearly would stop as soon as that cause was removed. But as far as our knowledge goes, and from conversation with many sea-going engineers of great experience, it does not seem that these changes have effected any good at all, except to save the expense of a little brass The view, however, which seems to explain this corrosion more satisfactorily than any other is, that it is caused by a chemical action of the feed water on the clean surfaces of the boiler. And means to prevent corrosion founded on this explanation, appear to have been uniformly followed by very satisfactory results. It seems to be pretty conclusively established that if the surface condenser is tight, and the feed wa ter boiled off, condensed, and punped back again into the boiler for a considerable time, without being changed by blowing off or mixing it with sea water, that the feed water acquires an acid and corrosive property which attacks the seams, and also selects places in the middle of sheets to eat into, until the iron often looks as though it had had the small pox.

This corrosive property of the feed water, so it is stated, is acquired from the decomposition of the lubricants used in ence and observation sustain the conclusion that the saving in practice is not over 8 per cent., and when against this savcylinders and steam chests, more particularly the tallow doubtless increased from the sulphuric acid almost always ing is placed the great excess in original cost of this condenser used in its rectification. The means to prevent corrosion, if over the ordinary jet, and its greater complication, it must it is produced by this cause, at once suggest themselves be admitted that the field for the surface condenser is much more limited than would appear at first sight. they are twofold; first, a thin layer of scale must be permit-From what has been stated, it is obvious that for ocean ted to form on the interior surfaces of the boilers, and the wa ter in them must be frequently changed, by blowing off and routes of moderate length, when the accounts are squared at tion of the water which makes the steam. Thus, if without pumping salt water into them. The layer of scale of course the end of a year, no real economy will be found to have resulted from surface condensation. For instance, to employ it a heater 1,250° is required, and with a heater but 1,150°, the prevents the water from coming in contact with the iron, and changing the water cleans it of the corrosive properties on a Long Island Sound route, although the steamers scarceit may have acquired by continually passing through the enly ever leave water as salt as the ocean, is, to say the least, very short-sighted and extravagant engineering. gine. This method is now the usual practice with sea-going steamers fitted with surface condensers, and we believe the difficulties which not long since bid fair to put a damper on SOME USEFUL HINTS. its use have been wholly removed. Again, the tallow and Doctor Hall in his most excellent monthly for December oil used in the cylinders is carried over into the condenser by states his views and experience on many utilitarian subjects the steam, and sometimes to such an extent as to choke the in his unique way which we transfer to these columns. tubes, and frequently to form hard balls, or pellets, which By the way, a new volume of the Journal of Health comcollect in the condenser and sometimes interfere with the mences on the 1st of January and we would recommend it as action of the valves of the air and feed pumps. a most useful and entertaining family magazine. Price \$1.50 And this fact leads us to a consideration of the construction a year, published monthly. Address W. W. Hall, M. D. No. of surface condensers. The condensing surfaces almost always 2 West 43d street, New York. consist of a great number of small tubes, by some engineers DRIVING NAILS .- Within a year we have seen it stated, as made § of an inch outside diameter, and seldom if ever over 1 inch; now the great end to be attained in the construction a new truth, that if a nail were wetted in the mouth and if, of this species of condenser, is to secure these tubes in the in addition, the narrow edge was placed with the grain of the tube heads, so that the joints will be tight, and at the same wood, it would seldom split the board into which it was driven. portions which are exposed to the highest temperature from | time to allow the tubes to slip back and forth through the We well remember to have seen our father do this as far back the furnaces-particularly the crown sheets-are liable to be | joint as their lengths are altered by the varying temperatures as in eighteen hundred and eighteen. But errors and truth made red hot, and to be bulged in and ruptured, allowing the within the condenser; further, these joints must be made so are alike exhumed from the grave of the past in mechanics

that the tubes may be easily and quickly withdrawn, either to clean them from the impurities already alluded to carried over by the steam, or to replace a defective one. Simple as these conditions may appear at first sight, the fact that there is scarcely a point about the marine steam engine which has received so much attention from engineers as this one, and has been the subject of so many patents, shows that it has not by any means been an easy problem to solve. The expense of some of these plans is so great as to almost preclude their use in ships designed for commercial purposes. For instance, in the patent adopted by Mr. Isherwood for the navy, each joint is made in the thick brass tube heads as follows :first, a hole, a loose fit for the tube, is bored through the head, then this hole is counterbored about half way through. thus forming part of a stuffing box; into this larger hole a rubber ring is inserted, surrounding the ends of the tubes, which projects a short distance beyond the head; a polished brass ferrule, or ring, is then inserted around the tube, and rests on the rubber ring, on which it is pressed by a composition follower, which is large enough to perform the same duty for a great number of tubes. This follower is bored similar to the tube head, that is, first with holes the size of of the tube, and then counterbored to suit the ferrule, which forms the gland of the stuffing box. As many of these condensers have six or seven thousand tubes, and thus require 12,000 or 14,000 such complicated joints as we have just described, the enormous expense of constructing such an apparatus will be easily perceived.

With this plan not only is it almost impossible to discover a leaky or defective tube, but after it is found out, a heavy follower, which makes the joint of several hundred tubes, has to be removed. Again, as this follower presses on the glands of so many stuffing boxes, it is quite impossible to put the exact pressure on each of these stuffing boxes which the packing in them requires to make a perfect joint; the consequence is that a considerable number of the tubes are either so tightly packed that they cannot contract or expand without bending, or they are so loosely packed that the joints leak from the salt to the fresh water side of the condenser.

For these and other reasons it is pretty certain that this surface condenser is not only the most expensive, but at the same time the most inefficient introduced, and yet hundreds of thousands of dollars have been wasted in their construction in the U.S. Navy during the last five or six years.

Now that we have directed attention to the worst closed surface condenser we know of, we will take great pleasure in pointing out the most efficient, and at the same time the most inexpensive one yet introduced. The tubes are the same as in the former one, but they are secured into the heads in a very different manner. The heads are of cast iron, and the holes for the tubes are bored of a uniform diameter straight through them, about twice the area of the tubes. In the annular space between the tubes and these holes, a soft pine cylinder (in length about twice the thickness of the tube head) is driven. This simple device forms a positively perfect joint. because not only is it tight, but it allows in the most complete way for contraction and expansion, and so easy is this joint made, that the tube of a surface condenser of large size can be removed and replaced in one day by the firemen and coal passers of a steamer. This condenser is an American invention, and so complete is it regarded that it has been adopted extensively by the most conservative marine engineers in Great Britain. It is well known as the Horatio Allen patent.

To retrace our steps a little, we will direct attention to the fact that in the first part of this article we pointed out the losses caused by "blowing off," to prevent the deposition of salt and scale; surface condensation is intended to prevent those losses. From our remarks on this point it seems pretty plain that the possible theoretical saving attainable by the use of this type of condenser, is not over 12 per cent at the outside; and when the fact is borne in mind that this theoretical saving cannot, for reasons already shown, be obtained in practice, it is obvious that the actual saving is considerably less than that which is theoretically calculated. Experi-

gain will be  $1150^{\circ} \times 100 \div 1,250 = 8$  per cent.

It need scarcely be stated that the object of blowing off a portion of the water from boilers using sea water, is to prevent the deposit of salt and other substances, which form scale on the heating surfaces. If a portion of the water was not blown off, the boiler would speedily become choked with salt, and the heating surfaces incrusted with a thick layer of hard, non-conducting scale; because only pure water is evaporated, and the solid substances in it remain in the boiler. It will be readily perceived that if the water is carried at such a degree of saltness as to cause the surfaces, which conduct the heat of the furnaces to the water, to become incrusted with a non-conducting substance (such as scale is), that not only will the evaporative efficiency of the boiler become less and less, as the deposition of scale increases, but the incrustation may become of such a thickness, on certain parts, as to almost prevent the heat of the fires from being transmitted to the water; as a consequence of this condition, those

medicine and theology, and even in so-called "science" itself; the best remedy under the circumstances is for each man to be for himself "wary" of what is new, look into everything proposed with a patient, close and critical eye, and never give up old things too readily; for in very many cases, our fathers were wiser in their generations than we sometimes give them credit for.

ANIMAL GRAFTING.-Mr. Best, a French naturalist, cut on a rat's tail and joined it on to the freshly cut tail of another rat; the parts grew together and waggled like any other tail: in four months it was found that all the proper vessels. veins, arteries, and nerves were supplied. Dr. Allen, of Bond street, narrates that a tooth freshly drawn from a negro boy was inserted into the socket from which his mistress had a "snag" taken, and it grew firm and did her good service for many years. It was considered at that time, that as the boy belonged to the mistress, so did his tooth and that hence the exchange was no robbery.

But the tables, later on, were turned against the white man. The owner of a plantation had a faithful and most truthful old negro, to whom he committed the fattening of a turkey for a Christmas dinner; but on Christmas morning the turkey was no where to be found; some of the other "hands," on being questioned, gave the information, that the faithful old servant had killed the turkey the night before and made a good supper of it himself. The master was surprised and greatly grieved; and summoning the old man to his presence, he acknowledged that he had killed and eaten the turkey. But, said the master, don't you think it wrong to steal from me that way, making use of my property? Why no, massa, that's no stealing. I'm your property and the turkey is in me, and we bofe belong to you as before, only turkey has changed places, and instead of being in the coop, he is in a safer place, in my stomach, and we bofe are yours, turkey and negro too and you have as much as you had before, so I done no wrong." The logic puzzled the master, and he let Sambo off.

FLESH UNITING .- It is a common surgical operation to supply a new nose or ear or part of the face or lips from the arm, letting them grow together, then cut the arm loose, and man ipulate the flesh into the proper shape.

An iron gate slammed to, while my neighbor's child was holding to the stationary upright; the mother saw it from her window, and running to her child she found the fleshy part of the end of the thumb cut off: with great presence of mind she pressed the severed pieces together: they united firmly. Our readers may make a practical use of these facts in many of the accidents of life; after all, these are the application of a principle of a common cut or gash, for if instantly the sides are pressed together and are kept together, the healing process goes on with great rapidity, leaving only a scar.

HAIR REMOVED .-- Persons are sometimes annoyed by hairs growing in unsightly places, which may be removed. Thus, take sixty grains of quicklime, forty grains of yellow sulphate of arsenic and sixty grains of powdered starch, make it into a paste with water, apply it to the spot from which it is desired to remove the hair, and in a few minutes it is done.

[But Doctor what is the effect on the skin of the patient ?]

FROSTY WEATHER.-Few have failed to observe what a vigor and elasticity are imparted to both mind and body by a frosty atmosphere, and what a loss of all these there is in a hot summer day; this is probably owing to the fact that at noon of any clear frosty day in winter, there is ten times as much elasticity in the air as there is at any noon of summer; hence to all invalids, the days most valuable for exercise are those of frosty weather, and those least beneficial are where it is warm or thundery; hence every hour (f daylight spent in the open air in frosty weather in some kind of out-door activities is that much gain to the vitality of the system, im parting vigor to the mind, elasticity to the body, and eleva tion to the moral feelings and power of the man.

SEA SICKNESS is caused in great part by the confusing effect which the tossing on the water has upon the brain, and multitudes of ways have been pursued for avoiding or at least mitigating this annoyance. The best plan is to let it have its course and rid the system of that excess of bile which is almost always present in this over-eating age; the general health rarely fails to be greatly improved by it, al though in very rare cases, perhaps not over one in a million, dies under the effects of the long continued and exhausting retching. If a person will lie down with the eyes closed, and not allow the head for an instant to be raised from the pillow there is an almost entire exemption from nausea and other discomforts, but the result of this course is that it will be necessary to keep a bed during the entire voyage; the effort should be to shorten the sickness and get rid of it as soon as possible, and this is best done by not lying down at all, but resolutely keeping on the feet on deck, in the open air, if the weather permits, that is, if it is not raining; this requires moral courage and some considerable force of will and character, but it seldom fails to abridge the period of sea-sickness, sometimes to confine it to a few hours duration and then the remainder of the voyage can be enjoyed as it ought to be. The tendency to nausea on ship-board is abated somewhat by any stimulus which acts decidedly on the nervous system, such as chloroform, brandy, opiates, etc. Irritants, such as the strongest spices, abate nausea; so will great mental emotion, in short, any thing which draws off the attention of the mind. No person can get sea-sick if the ship is on fire, nor will a person who is drunk. A brisk purgative is good just before going on board or a dose of medicine taken the night |y, the reasons for such a result may be seen as follows :--before. Still the wisest, most healthful and most expeditious 1st, The pressure upon piston valves of different sizes in

all medicines, and manfully determine to keep upon your feet and let it do its worst.

In this connection space may be given to sea voyages, and the best means of enjoying them; and first of all have a plenty of woolen clothing and wear it even in midsummer except during the middle of still days; but every day, and all day a good flannel shirt should be worn next the skin even in the tropics, to counteract the baleful effect of damps, fogs, and changes of temperature. The British government compels its sailors to wear woolen flannel shirts all the year round in all latitudes as a result of its observed necessity in keeping off disabling diseases.

PROTECTING THE FEET from the dampness of the decks is an indispensable item of health and comfort on ship-board as the boards are seldom dry for two hours at a time in any voyage. Thick soled shoes and woolen hose should be worn at all times while at sea. Much has been said and written in praise of the pure air of the sea, but as a matter of fact very little of it is obtained by passengers as a general rule, because a bilgy odor pervades the cleanest ship's cabin, and when it is taken into account that in these cabins passengers confine themselves from sundown to a late breakfast next day, and that soon after breakfast the decks, having been washed, are still wet, making it near noon before it is safe for ladies, with their thin shoes, to promenade; it is evident that a very few hours of the most pleasant days are devoted to the breathing of the pure salt sea air, and when it is remembered too, how few days at sea have an entire exemption from rain and raw winds, it is evident the much lauded good effects of sea voyages, especially to invalids, is more a myth than a reality The truth is, to obtain the very highest healthful advantages of pure air, nothing approaches moderate, leisure working in the garden or the orchard.

### Correspondence.

The Editors are not responsible for the opinions expressed by their con respondents.

### **Experiments** with Boiler Foam Pipes.

MESSRS. EDITORS :- On page 324, No. 21, current volume SCIENTIFIC AMERICAN, I noticed an article entitled "The Effect of Variable Calibers in Foam Pipes." I have seen and used on several occasions the "foam pipe" there spoken of, but in two only did I notice the curious fact that your correspondent speaks of, and in both cases they were attached to tubular boilers which were used to supply steam to stationary engines. In one case I experimented pretty thoroughly and attached a glass gage to the foam pipe as well as to the boiler. The pipe was three-quarter-inch, and was screwed or tapped into the top of the boiler and led from the steam space above to the water space below, near the bottom of the boiler, and was between four and five feet long and was tapped into the bottom the same as at the top, so the differ ence in diameter could have been but little, if any,

When getting up steam the water always stood highest in the boiler which I attributed to the increased bulk of the water by heat, while that in the pipe was yet cold and weighed more than that in the boiler, bulk for bulk. But when I opened a cock at the bottom of the pipe and let out the cold water while the hot filled up the pipe again, it would rise to the same level as that in the boiler ; the difference was not great, still I think it acts on the same principle when the steam is up and forty or fifty pounds pressure on, for with that pressure and with but little fire on and no steam passing from the boiler, the water would be the same in both gages, but when I started the engine and before the work was put on the water in the foam pipe would settle but little and as soon as the load was put on the engine, it would set tle still more.

I discovered also that when the fire was out (providing, however, that it had not been out too long), and fifty or sixty pounds of steam on, and I raised the safety valve so as to let the steam escape freely, the water would settle as before, or if the steam was low and I increased the fire, and there being a heavy load on the engine at the same time, the same effect as before, only the depression of the water was more marked

From this it will be seen that the water rose or lowered in the pipe just according to the amount of heat and quantity of steam used. I judged from this that while the water was in a state of ebullition and full of minute globules of steam passing upward to the surface, which would increase its bulk. (while it is obvious that the water in the pipe is perfectly quiet,) it could not receive heat enough from those two three-quarter-inch holes to cause it to boil, although at the same time it might be nearly as hot as that in the boiler. The cause of its settling when the safety valve was raised (the fire having been put out previously), I attributed to the decreasing pressure causing the water to boil, on the same principle that hot and nearly boiling water placed under the receiver of an air pump will boil. My theory may be wrong. but I shall feel justified in holding to it till I hear a more plausible one. D. A. MADDOCK,

method of meeting sea-sickness is to avoid all preventives, sustaining water at the same hight is in proportion to their areas.

> 2d, The pressure upon the same valve at different hights is in proportion to the hights.

> 3d, The pressure on valves generally must be in proportion to the products of their areas into the hights at which the water is sustained or raised. With a given power at the pump handle, therefore, it is plain that as the hight of the water increases, the area of the valve (or cross section of the pump barrel) must decrease.

Again, the smaller the tube through which it is drawn the greater the amount of the friction of the water against its sides in delivering the same quantity of water ; and the larger the pump the greater the quantity of water required in the same time, which would also increase the friction, consequently by increasing the size of the pump and diminishing the size of the tube, a limit would always be found beyond which, because of friction alone, the water would refuse to obey the action of the pump.

In conclusion it may be remarked that inasmuch as the increased size of the draft tube will not in the least effect the amount of pressure on the piston at vent, it will in all cases be found advantageous to the easy and free delivery of the water to use large tubes rather than small ones, especially where they must be of great length. M. N. HORTON. Oneida, N.Y.

### Electricity.

MESSRS. EDITORS :- Electricity is defined to be the name given to an imponderable agent which pervades the material world, and which is visible only in its effects. It is exceedingly elastic, susceptible of high degrees of intensity, with a tendency to equilibrium unlike that of any other known agent. Whether it resides only on the surface, or penetrates into the interior of a conducting body, appears to be a matter of dispute among electricians, at least in regard to dynamical electricity, though it is difficult to imagine why there should be any difference in this respect between the statical and dynamical. If electricity be material, it must possess gravity, and attract and be attracted as other bodies. All bodies would be surrounded by an atmosphere of electricity, each in proportion to its mass, or what would be the same in effect, the the electricity (from its exceedingly elastic nature penetrating all space) would be more or less dense in proximity to other attracting bodies. If the mass of a given body should be by any cause reduced, it is evident that there would be a corresponding want of capacity to attract or retain electricity, and the equilibrium would be restored by the excess passing to some other body. A current would be formed by reducing the mass of friction (as in the electrical machine), or by oxidation (as in the galvanic battery), in consequence of one body attracting electricity from another constantly diminishing body. The attraction of gravitation would seem to be the immediate, and the reduction of the mass of a body, the primary cause of a current of electricity. A telegraph wire having its own atmosphere of electricity, a wave communi cated to one end would be propagated through its entire length. In an electromagnet the atmosphere of electricity being put in motion by the current of the surrounding coil. would form an electric screw, which at one end (pole) would screw into and attract, and at the other end (pole) would un screw and repel the electric nut of another magnet. Having been engaged for some years in perfecting a machine for developing the motive power of electro-magnetism, these hints are offered more for the purpose of obtaining information than of imparting it. FRANKLIN. Cairo, W. Va.

### Some Questions on the Day Line Matter.

MESSRS. EDITORS :-- Please give the following questions a place in your paper for the consideration of its readers : Suppose a man start from New York on Monday noon, go

west, keeping pace with the sun, in his journey around the globe, where would he pass from Monday to Tuesday?

When it is Monday noon at New York it is 48 minutes past midnight at Pekin, in China; is it Monday or Tuesday at Pekin when it is Monday noon at New York?

When it is Monday noon at New York, how far is it Mon day east and west from New York on the globe?

Is there a certain point of time in the revolution of the globe when it is Monday, for example, on the entire globe and twelve hours from that time, Monday on one half and Tuesday on the other?

Is there a certain point on the globe where the days of the veek begin and end; if so, where is it, and what cause had

Lenoxville, C. E.

### Relative Size of Pump Barrels and Tubes.

MESSRS. EDITORS .-- J. P. B., on page 359 current volume of the "SCIENTIFIC" notes difficulty in raising water 25 feet through 56 feet of pipe, with a pump of  $2\frac{1}{2}$  inch barrel. I think that a smaller sized pump barrel should be used, also that the draft pipe should be large. In a similar case I found that a large pump, though it would raise the water, worked so hard that its use was impracticable, while a much smaller one works easily and delivers the water freely. Scientifical-

fixed that point?

These are no visionary questions, and can be readily and definitely answered. LYMAN THAYER. Burlington, Vt.

### Musical Vibrations.

MESSRS. EDITORS :- The above subject being before the readers of the SCIENTIFIC AMERICAN from an article in a late number, I would inquire if the squeaking and chattering of lathe tools has been observed as a method of indicating the frequency of the vibrations. The tone being observed and the velocity of the moving surface known the chatters on a given space may be counted with apparently a correct result. A side tool with large work, not too firm, affords eligible conditions for the experiment. H. W. C. Newark, N. J.

The Paris Exposition gives 16,000 medals. As each wi bear the name of the recipient, they will not all be ready before next March.

### Improvement in Hoops for Children,

The engraving represents a hoop with its handle, the design and operation of which is perfectly clear without a detailed description. Attached to the hoop is a split or slotted and outside of the hoop and allowing it to turn with the | and received there the highest premium.

greatest ease. The young operator grasps the handle, inclines forward, and and starts on the run, when the hoop obeys the impulse and the flag streams out inviting him to follow. As the hoop cannot escape the direction in which it is guided, the child is not compelled to retrieve his toy from the mud of the streets nor risk his safety by getting in the way of This passing carriages. device makes hoop rolling practicable for very young children who have not acquired sufficient skill to govern the course of a hoop by the ordinary stick.

It was patented July 16, 1867, by James Faye, who may be addressed for rights or further particulars at

No. 476 Pennsylvania Ave., Washington, D. C.

### Device for Stretching and Laying Carpets and Drawing Tacks.

One of the most unwelcome and tiresome jobs of housecleaning and household removal is the annoyance of taking up and putting down carpets. There are aching backs, sore knees, and pounded fingers, to be expected as inevitable. These are wholly avoided by the carpet stretcher and tack driver shown at A, in the illustration. This tack driver and stretcher consists of a wooden handle of convenient length for stretching a carpet without compelling a stooping position for the operator, while at the same time allowing the weight of the body to act at the greatest possible advantage. At the bottom of the foot of the upright, C, and placed at the proper angle, is the stretcher, so constructed with two rows of serrated teeth that the hold taken upon the edge of a carpet is such that no damage can happen to either the most expensive or the thinnest carpet, as frequently happens by the usual stretchers, while the carpet is stretched stronger

than by any other method. Recessed on the upper side of the handle is a small brass tube, which leads into the base of the upright, C. Into the upper and open end of this tube, near the tack box, the tacks are fed one by one, either leathered or of the ordinary style, and of any size, as fast as wanted, which instantly descend by their own gravity under a hammer inclosed in C, which is raised by the cord and handle. E. against the tension of a strong spiral spring, which upon releasing the cord, is thrown with great force upon the head of the tack. driving it, at one blow, home. When the tack first falls into the base of the upright, C, the point drops into an inverted hollow cone, having a small aperture at the apex, and split longitudinally into three equal parts, held together

reason of its length and projection, F, which acts as a fulcrum, extracts tacks as quickly and easily as the driver puts them in, without stooping or exertion.

These devices attracted great attention at the American Inhandle having four rollers bearing alternately on the inside stitute Fair, held in this city last September and October,




### FAYE'S PILOT HOOP.

They are patented in this country under two patents granted Wm. Brown, of Springfield, Mass., dated Feb. 5, and July 30, 1867; and are also patented in Great Britain, France, etc. Wm. M. Evans & Co., 55 Beekman street, are sole manufacturers for the United States and Canadas. G. E. Harding, General Agent for New York city and New England States. 726 Broadway, New York. By reference to the advertising columns it will be seen that agents are desired immediately for its sale.

### Modified Collodio-Chloride Process

It is often a matter of considerable value in photography to take up an old process, or an old idea, and view it in the light which the experience of years is capable of shedding around it. Much good might result to photography if all working at the art would occasionally look back on the days gone by, and seek out the good and useful of the past for the purpose of molding it to the requirements of the present or the prospects of the future. An old idea revived, but clad in a new dress, now and then makes its appearance, often at an and more evenly with a much less expenditure of strength opportune moment. This remark is specially illustrated by



## BROWN'S COMBINED CARPET STRETCHER AND TACK DRIVER.

by a simple rubber spring. While the point and body of some photographs lying beside us as we write, and which, for the tack drop through the opening, the tack is prevented delicacy and beauty, could scarcely be surpassed. The mode by the head from passing through until the blow of the ham- in which these were produced we shall now briefly describe A good sample of collodion is obtained-one which will yield a rather tough but not too contractile film answers better than any other-and to the sample a soluble chloride, such as chloride of calcium, is added in the proportion of four of driving the tack entirely home. grains or five to each ounce. Of course the salt should not It is evident, at a glance, when working upon a new or too be added directly to the collodion, but a solution made as follows :-- Chloride of calcium, 16 grains; alcohol, 1 ounce. Two fluid drachms of this solution are added to six drachms of the collodion, and the proper strength thus ensured. A thin specimen of enameled paper is now selected and Since the teeth of the stretcher do not project through coated with the collodion, just as an ordinary plate is covered with the film. The paper now resembles ordinary albumenized paper, and is submitted to similar treatment in the successive steps of the process. It is floated on the ordi-The adaptability of this labor-saving implement for drivnary nitrate of silver solution, and, when dry, exposed under a negative. The printing is quickly effected, and on removal from the frame, the proof is washed in water and toned. In the case of the prints before us the ordinary alkaline gold toning bath was used with excellent effect. The fixation and washing are conducted in the usual way.

requiring the rendering of the most minute detail, as the cartes before us will bear close examination with a powerful magnifier, and when thus scrutinized, not only bear ample testimony to the capabilities of the process, but also to the quality of the negatives from which the proofs were obtained. There is another element of some importance in these prints. which is not to be neglected, now that we have had such good reason to discuss the probabilities of the permanence or otherwise of our prints. We refer to the fact that as the increased delicacy in the rendering of detail is ensured by keeping the sensitive material on the surface of the paper, so is the integrity of the particles of metal constituting the finished print ensured by their envelopment in so indifferent a body as collodion is generally believed to be.-British Journal of Photography.

### A Good Old English Patent.

Specification of the Patent granted to Henry William Vander Kleft, of No. 253 High Holborn, in the County of Middlesex, Gentleman; for a method of constructing a Walking Staff, to contain a Pistol, Powder, Ball, and Screw Telescope, Pen, Ink, Paper, Pencil, Knife, and Drawing Utensils. Dated August 17, 1813.

To all to whom these presents shall come, etc, Now KNOW YE, that in compliance with the said proviso, I, the said Henry William Vander Kleft do hereby declare that the nature of my said invention, and the manner in which the same is to be performed, is described and ascertained in the following explanation thereof; that is to say: The staff is about the usual length of a common walking cane, and is made of brass, and may be covered or veneered with prepared whalebone, leather, or any other substance, and the shape is round and rather conical, tapering from the head to the point. It is divided into nine parts, principally tubes (exclusive of the cap or head, and the top or lid of the inkstand), which are all screwed together, except that part containing the pistol, which is fastened by means of two spring catches fixed opposite each other. The first or uppermost part or division is an inkstand, with a metal lid screwed thereon, and a small hole in the center of such lid for a pen to pass through, and a metal knob or button to screw into the hole as a stopper, when the stand is not in use. The cap or head of the staff screws on the inkstand, and may be made of silver or any other metal. The second part serves for the handle of the pistol (which is made of iron), and fixed in the lower end thereof, the barrel being about five inches in length, and about half an inch in diameter; the trigger shuts in underneath the barrel, and is projected by the act of cocking the pistol; and the pistol is kept at half-cock, as well as the pan fastened down, when not in use, by a small bolt, affixed to the upper side of the barrel, the removal of which disengages the pan, enables the pistol to be brought to the full cock and discharged. In the upper end of the second part is placed a piece of wood, with three small holes, to receive a penknife, pen, and blacklead pencil, and the wood is covered with a brass or silver plate, with correspondent holes; the distance of the plate from the opening is about an inch; and on each side of the second part, near the middle, is fixed two small silver loops, through which pass a leather strap and tassel, to put round the wrist of the person carrying the staff. The third part is a hollow tube or case, for the reception of the pistol, with a narrower circular space at the bottom, to fit the muzzle, and keep it steady in the case ; and immediately underneath which space is a distended worm spring made of steel, with a small circular brass plate, upon which the muzzle of the pistol rests or presses; the use of which spring is to throw off the pistol case and the lower part of the staff from the pistol immediately on pressing the spring catches. The fourth part is about eight inches in length, and forms a telescope, with two or more brass sliding tubes. The fifth part of the staff is a hollow tube, or case, for carrying writing or drawing paper in. The sixth part is a hollow tube or case, for carrying a piece of India ink, and several hair pencils. The seventh part contains a turnscrew, for taking off the fore part of the pistol barrel when it is to be loaded or cleaned. The eighth part is a small case for containing gunpowder. And the ninth part is a case containing the pistol balls. The eighth and ninth parts are made of brass, and form together the ferrule of the staff.

### To Preserve the Health of Gold Fish.

The following rules for keeping gold fish in a healthy condition have been furnished by a correspondent :

"For each quart of water only one fish, as gold fish cannot thrive if crowded. Do not change the source of water

mer overcomes the slight tension of the rubber spring, and at the same time instantly drives the tack into the carpet. Having ourself tested this useful implement in putting down two carpets, we have not known it to fail in a single instance

small a carpet, where it has heretofore taken two personsone to stretch while another drives the tacks-that this saves the labor of one person entirely; while the tack can be driven nearer the base or mop boards than by any other method.

more than one thickness of a carpet, the facility with which a carpet can be doubled under (or what amounts to the same thing, over) as it is laid, is not one of its least advantages.

ing tacks in the most inconvenient nooks or corners can be readily appreciated by our American wives and housekeepers. as calculated to lighten their cares and labors. The tack box, D, is adjustable at any angle, to provide against spilling the tacks while moving the instrument. The tack drawer shown at B, represents a long-handled and peculiar claw, which, by

The process is very simple and useful for many subjects Family Fund, in Massachusetts, is eighty thousand dollars

whether from well or hydrant. In summer renew it daily; in winter only every second or third day.

"Shallow glass dishes should not be used. They should be deep and kept in the shade, strong light and a heated room being detrimental to the fish. The bottom of the globe should be covered with smooth gravel to absorb the excrements and keep the water clean.

In changing the water for cleaning the globe you should take the fish out with a fine net, but never with the hand. Do not feed them with bread or cake or any food containing tannin; but give them wafers, ant eggs, flies, yolk of eggs, water cress, etc., but only once in three or four days and then sparingly.

"In the months of November, December, January, and February the fish should not be fed at all, as this is their hybernating season and food in this season is unnatural. In March, April and May they should be fed scantily.

"If these rules are followed the aquarian ornaments of your homes will live and thrive for many years."

THE amount thus far subscribed for the Governor Andrew

### The Great Trans-Continental Railway Line.

We have published several articles describing the object and mode of construction of the great railway line from Omaha, Nebraska, on the Miscouri River, to Sacramento, California. The line has, however, been generally mentioned under the title of what may be considered its eastern division, the Union Pacific Railroad, while in fact there are two companies, the one at the western end being known as the Union Pacific; and this company is building the road trom Sacramento east to Salt Lake.

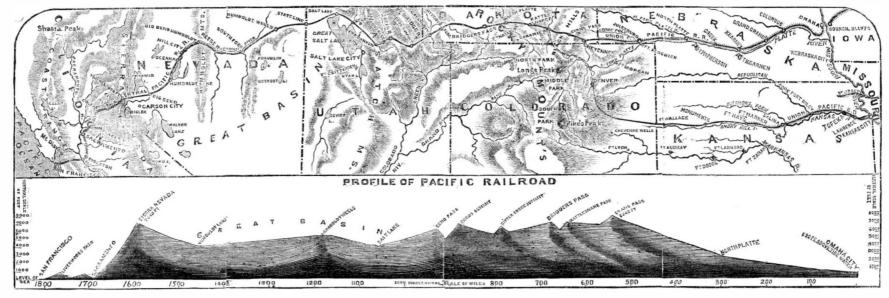
By the map which accompanies this article, it will be seen that this company has completed over 160 miles of the road, having reached the summit of the Sierra Nevada. The serrated lines show the roads as built, and the smooth lines the route and length of the unfinished portion ; except that the former do not extend quite far enough to show the amount

stone vaults, increasing every day in value, and destined some time to tickle the palate of the epicure. Here is also to be seen a fine fragment of an old Roman amphitheater, built in the days of the Emperor Gallienus, and capable of holding 15,000 people. Its solid walls and massive arches attest the substantial character of Roman architecture, and seem likely to stand, while more modern structures crumble and fall to dust.

For a distance of sixty miles beyond Bordeaux the railway passes over a wide desolate plain of shifting sands, whose soil, cold, wet, and barren, barely supports a thick growth of briary shrubs, and some dwarf pitch pines, which supply the government with resin and turpentine. Upon the open treeless portion of these plains sheep are pastured to a considerable extent, tended by shepherds who walk upon stilts, and from this perched-up position they can overlook

since. The inhabitants are delighted to show the house where their Majesties passed the bridal night, previous to setting out for Paris.

Returning to Bayonne, the birthplace of the bayonet a strongly fortified city, the key to the passes of the Pyrenees on the west, we took a carriage and rode over to Bairritz, a distance of six miles, the imperial salt watering place, where the Empress Eugénie and her husband Louis have a fine villa close to the seashore. The Empress has also erected a little chapel within the enclosure of the surrounding grounds, and is very justly regarded by the people as a kind-hearted and pious lady The splendid and well shaded roadway was thronged with mules and donkeys, with immense panniers thrown across their backs, and it was no uncommon sight to see a female seated upon these venerable animals, with her feet hanging astride the neck. A donkey, when thoroughly loaded as I



### THE CONTINENTAL RAILROAD-MAP AND PROFILE MAP OF THE LINE FROM OMAHA TO SAN FRANCISCO.

completed at the time of publication of this issue of the SCI- their flocks, and prevent them from straying. ENTIFIC AMERICAN. The Union Pacific Road is expected to be completed to Evans Pass, a distance of 555 miles from Omaha, by January 1st, 1867.

This point is the highest elevation on the route, as may be seen by the profile of the road.

The preliminary organization of the Union Pacific Railroad Company was made in October, 1863. The first contract for construction was made in August, 1864; but various conflicting interests, connected with the location of the line, delayed its progress, and the first forty miles were not laid until January, 1866. At that time all obstacles were removed, and the road has been built more rapidly than any other similar work in the world. There were 305 miles completed on the 1st of January, 1867, and contracts have been made for rock cuttings, to be done during the winter. The work on the California end of the route is being pushed forward with great energy toward the east, and it is expected that the whole grand line to the Pacific will be open for business in 1870. The present outfit of the company comprises ample depots, stations, car and repair shops, and all the equipments of a first-class road. It has now in use fiftythree locomotives, twenty passenger and mail cars, and seven hundred and ninety-three freight cars. The financial condition of the company is fully exhibited in an advertisement in another column.

### EDITORIAL CORRESPONDENCE.

### From Paris to Madrid-The Character of the Country-Bon deaux and its Wine-Pau and its Climate-The Spanish People-Agriculture, Manners, Customs, Towns, and Cities –A Spanish Railway.

MADRID, November 18, 1867.

The troubles in Italy have turned the tide of continental travel toward Spain, and although this old dominion is familiar to most American readers by the writings of Prescott, Irving, and Ticknor, yet few comparatively of our countrymen ever visit it. A railway is now complete from Paris to Madrid, and thence to Cadiz, at the utmost southern verge of the Peninsula, with connecting links to Barcelona, Alcante, Carthagena, and Malaga, on the Mediterranean, to Lisbon, in Portugal, and to Bilboa, Santander, and St. Sebastian, on the north. The express train runs from Paris to Madrid in forty hours, but those who wish to perform the journey in an easy and comfortable manner will not omit to stop for a short time at the interesting old city of Tours, and thence on to Poitiers-both of which are filled with thrilling incidents connected with the life and times of Louis XI., Catharine de Medicis, and other great characters who have so swaved for good and evil the history and destiny of France. A day spent in Bordeaux will well repay the time. It is a large thriving city, and stands literally above vast catacombs of wine and brandy barrels Its noble river, the Garonne, throngs with vessels from all parts of the commercial world, and is spanned by a massive stone bridge of 1,596 feet in length, supported upon heavy piers, the finest structure of the kind in France; the quay extends along the banks of the river for a distance of three miles, and presents a busy scene of rumbling wine carts, and a strange mixture of peoples and tongues. We visited the wine cellars of one of the largest firms in the trade, and were conducted through cellars and passages lined with hogsheads and stacks of bottles filled with the choicest vintages of the country. We noticed tier upon tier of boitles covered by the accumulated mold of

In appearance, one of these peasant shepherds resembles a tall man upon two wooden legs; and so expert are they, that by the aid of a long pole, they can clear the country with the rapidity of a horse at full trot. They suffer great privations, and are short-lived ; but they are Frenchmen, and prefer this nomadic life rather than emigrate to a land of plenty. Statistics show that in 1864 less than two thousand Frenchmen permanently emigrated from their much-beloved country.

From the old town of Dax-so famous for its dry bracing air -a branch road runs to Pau. The country all along this route is very beautiful and generally fertile. A most charming feature of the landscape is the well-fenced farms with noble farmhouses and outbuildings located thereon, the same as in our own country. It was pleasant also to see roses blooming in the gardens, and the farmers with their carefully blanketed oxen engaged in plowing, sowing, and other agri cultural labors. I enquired the reason why working cattle when at work were kept covered with blankets, but no good reason could be assigned beyond the fact that the custom was immemorial-descending from father to son. As in other European countries the yoke is fastened to the heads of the oxen by means of straps wound around the horns, which seems to me a system of cruel torture, but it is old. and as custom among farmers in Europe appears to be arbitrary t would be useless to reason with them that the yoke upon the shoulders is far better than the one which they have inherited. Be it said however to the praise of the inhabitants of the Basse Pyrenees, the men instead of the women perform the labors of the field. Why is this? Simply because they have a better and more advanced civilization, for which they are mainly indebted to King Henry of Navarre, and to Margaret of Valois, who were not too bigoted even in those rude times, to listen to those who led the vanguard of freedom from ecclesiastical tyranny and oppression, a work that is now rapidly advancing throughout all Europe, and will continue to advance proportionately as the minds of men begin to think and act upon intelligent and independent convictions.

Pau has a fine old castle, where good King Henry IV. was born, Dec. 13, 1553. The apartments are grand, and, strange to say, cheerful-a comfort which is usually wanting in all other kingly palaces that I have visited. The royal bed, and the tortoise shell cradle wherein His Highness was rocked, the high tower where Margaret of Valois gave asylum to John Calvin, and listened to his stern preaching, a grand view is had of the Pyrenees and surrounding country. An other old tower was used alternately to imprison Romanists and Reformers, but history does not inform us that " pure religion and undefiled" was ever advanced by prisons and persecutions. Pau, which ranks as one of the healthiest spots in Europe, is a place of great resort for consumptives. Their wasted, tottering frames are seen moving about the streets. receiving temporary inspiration from the bracing air, but only to add, it may be, a few more days to their lives. The constant presence of so many "sick, lame, halt, and blind," in this beautiful and healthful spot, of course detracts from its pleasures to those who, more happily circumstanced, might desire to remain and erjoy the fine scenery and the charming excursions through the neighboring mountains. A few miles beyond Bayonne we stopped at the old town of St. Jean de Luz, where Louis XIV. married Maria Therese, the Infanta of Spain, daughter of Philip IV., in 1660. In honor of this event, the authorities of the town closed the door through a quarter of a century, quietly reposing in iron frames or which the royal pair entered, and it has remained shut ever

have frequently seen them, affords a most grotesque sight, as often under a pile of bags or brush, nothing of his corporeal frame is visible except the ears, nose and feet.

At the poor, miserable town of Irum, we reached the Spanish frontier, where baggage is searched and cars are changed. The gage of the Spanish railway is a few inches broader than the French, so constructed in order to prevent the running of cars across the border in time of war. The examination of the Spanish officials is very strict, and an armed guard is maintained at all the stations, who search the trains, and lynx-eye all the passengers to discover concealed weapons, and, if possible, to detect revolutionary design. After a delay of an hour and a half, we set out on our journey toward the interior, thankful that we had escared with so little annoyance. We were permitted to enjoy the complaisance, however, but for a brief period, for on reaching Miranda, a station some six hours journey from Irum, our baggage was again thrown out of the car, and underwent another examination, and one of the guards entered our car and commenced searching under the seats and carpets, and ended his investigation by pounding vigorously upon the cushions and upholstery. Nothing of a warlike character being discovered, we were permitted to pursue our journey in peace until we halted for the night. The recent attempt at revolution in Spain has excited the authorities to an excessive vigilance, and strangers are looked upon with suspicion. The night of our arrival at Burgos, the train bound for Paris was attacked by a band of brigands, who expected to plunder a large amount of bullion belonging to the government, but they missed the prize. The engineer, however, was killed, and some depredations were committed upon the passengers. We saw one of the brigands being marched through the streets of Burgos the next day, on his way to prison, escorted by two armed guards.

Our first night's experience in Spain was had at Vitoria, an old, wind-blown, weather-beaten city, containing about seventeen thousand inhabitants. Vitoria is historically celebrated as the spot where the Duke of Wellington, in 1813, encountered the forces under Joseph Bonaparte, who was the acting king of Spain. Joseph was badly whipped and ran off, leaving an enormous amount of plunder in the hands of the Iron Duke. This victory resulted in the final expulsion of the French from Spain. The town has the usual Spanish Plaza, with very narrow streets, which emit the foulest odors, are still preserved among the curiosities of the castle. From through open gratings of cesspools that receive all the sew erage of the houses, without the necessary draining. No carriages or vehicles of any sort are seen upon the streets, except a few ox-carts, having solid wooden wheels bound by a thick iron tire, and a few iron straps on the sides. In some cases a thick wooden rim, or double felly, secured by pins, is used in place of iron. The water necessary for domestic purposes is collected at the public fountain in the Plaza, in large water jugs, such as the woman of Samaria brought to the well, and these are carried either upon the heads of women or the backs of donkeys. The priests are numerous, and are are really the only fine looking men I have yet seen in Spain. They have usually pleasant, intelligent faces, and walk about the streets with great dignity, clothed in their flowing black cassocks and broad-brimmed, turned-up hats. They enjoy the cigarette, and in one instance we noticed a group of them descending the steps of San Miguel after morning mass, puffing the smoke of these little paper rolls. The moment the Spanish territory is entered, the observing traveller notices a complete change, not only of language but also in the appearance of the people, manners and customs, as well as in the character of the country itself. The French are gay, light-hearted and cheerful and fond of amusement, and particularly polite and attentive to strangers. The Spaniard, muffled within the folds of a huge cloak, appears dull and taciturn, and being naturally suspicious, he seems reserved and manifests no interest in what is going on around him.

The towns are a fitting type of the Spanish character, and many of them have stood unchanged for centuries, apparently unconscious of the stirring activities in the world beyond, but steam and electricity have at last crossed the Pyrenees, and entered these abodes of mournful desolation, and sooner or later a newer and better civilization will reanimate them into a new existence.

The people pride themselves upon their ancestral renown and in the Basque Provinces they claim to be the descendants of Noah and Tubal. Their antiquity is well attested by the rudeness of their agriculture and the few, uncouth implements which they employ. The plow is made of the trunk of a crooked tree with a lower branch sharpened and faced with a thin sheet of iron. The trunk forms the beam, and lies obliquely between the heads of the mules or oxen, no chains on traces being used. Heavy, ugly-looking stuffed collars are placed upon the necks of the mules, in front of which there is also a strong wooden yoke, similar to an ox yoke, but instead of bows it is provided with two long wooden pins at each end, to prevent it from slipping off the neck. This yoke is then fastened to the plow beam, or to a cart tongue, by means of a long rope twisted several times around both and then passed under the fore legs of the animals; and thus equiped the plowman holds in his right hand the upturned end, which forms a handle, and with whip in the other, the soil is thinly skimmed over, and after the corn is planted, I should judge from its sickly appearance and the thick covering of grass upon the ground that it was left to take care of itself. In some portions of Spain the plow is not used to open the green sward. It is not sufficiently heavy for that purpose, but the labor is done by men working in gangs, who use a heavy long-tined fork or spade, which is raised above the head and forced down into the turf. They all raise the implement at the same moment, and throw it violently into the ground. Women usually follow with hoes, to break the clods-truly a curious sight, and an evidence that their claim to relation ship with Noah is tolerably well founded.

The topographical character of northern Spain is somewhat peculiar. It is interspersed with bare, desolate-looking moun tains, scattered about in promiseuous disorder; timberless fenceless plains, and some apparently fertile valleys; poor villages of low stone houses or huts, covered with red tilewindows often without glass; a huge church of rough stone wholly destitute of architectural symetry and effect; peasants dressed in fancy costume; men, women, priests, donkeys, dogs, and hogs make up the picture of a country nowhere better portrayed than by their own author of Don Quixote and Gil Blas. The domestic architecture of Spain belongs to a ruder age, but the country is especially distinguished for the grandeur and magnificence of its ecclesiastical edifices as also for its many interesting remnants of walls, towers, and fortifications of the Roman, Moorish, Gothic, and Castilian periods. For example, in the dull, decayed old city of Burgos, a place of less than twenty thousand inhabitants, there is an old cathedral erected by King St. Ferdinand in the thirteerth century, which is one of the most sublime Gothic structures to be found in Europe, and strikes the mind of every beholder with wonder and astonishment. The exterior effect of this noble building is much injured by its unfavorable location and the mean buildings which have been erected close to its side walls. Nevertheless the principal front is exceedingly fine and the spires and pinnacles rise most beautifully in richly carved open work, so that on a clear night the stars may be seen glittering through them. The interior is in the form of a Latin cross, 300 feet long, 213 feet wide, and 193 feet high. Independent of the magnificent central nave with its elaborate ornamentation and fine retalbo, or high altar, there are two lateral naves and fifteen distinct chapels, some of which are as large as an ordinary church; besides these there are also extensive cloisters, and other church appurtenances, the whole containing fine tombs, sculptures, and paintings of ancient date.

At the time of our visit morning mass was being celebrated in all the chapels and also at the high altar by upward of twenty priests and groups of worshippers, chiefly women veiled in black, were kneeling upon the cold marble pavements, and so far as the outward eye could descern they were offering up devout prayer either at the shrine of the Virgin or before a carved embodiment of a suffering God.

very curious relics in this cathedral several which are held in high veneration by the inhabitants of Burgos. For instance they have the Christo de Burgos, a wocden image of Christ which was, according to their traditions, carved by Nicodemus, a ruler of the Jews, shortly after he and Joseph of Arimathea had buried our Lord. It was rescued from a box found floating in the sea. The hair, beard, evelashes and thorns are real, and the image is said to sweat on Fridays, and even to bleed on certain occasions. The image is dressed up in an embroidered petticoat after the modern fashion. There is also an image of St. Cecelia, a recumbent figure, to which is ascribed the special virtue of curing aches and pains about the head. The devotees of this saint bring their tresses to the shrine under the belief that by so doing they will be cared of the headache. This faith in the virtues of a wooden saint is much more sensible than the more common one that resorts to the advertised nostrums of quacks, which flourishes no where so extensively as in our own country. Here is also to be seen the famous old trunk of Mic Cid, the legendary hero and poet of Spain, who being short of money to prosecute his campaign against Valencia resorted to the sharp financial dodge of filling the box with sand and

pledging it as so much gold to the Jews for a liberal loan of hard cash. The bones of the Cid and of his faithful heroic wife Jimena are carefully preserved in a walnut case. The dust is corked up in a beer bottle and is shown to strangers in a room fitted up as a chapel in the old town hall. In this same building is also preserved the first throne of the kings of Castile, a very common old wooden arm chair. Burgos has several very extensive monasteries and convents which are no longer permitted to flourish in Spain as in former times.

At Valladolid, formerly the capitol of Castile, once an imperial city, now much reduced in circumstances, we visited the old house where Christopher Columbus died May 20, 1506. It is a plain two-story building, stucco front the lower story striped to imitate stone, the upper painted to imitate columns with scroll work capitals. On the outside just above the door a carefully sculptured medallion has been inserted which represents the head of Columbus, a globe, anchor, seroll, and a horn of plenty. Underneath are the words "Aqui Murio Colon," "Here died Columbus." A large old building called the Audiencia, now used as a court house, contains the room where Ferdinand and Isabella were married Oct. 18, 1469. It is a very plain apartment with an altar at one end before which it is supposed that the royal couple pledged their marriage vows. Phillip the II., of Spain, was also born here in an old brick palace now deserted and opposite to this is the house once owned and occupied by the learned Gondomar, who was ambassador of Philip IV. to the Court of James I. King of England. The poor old dwelling of Cervantes, author of Don Quixote, is one of the lions of the place and bears his sculptured head. Valladolid is an interesting spot to all Americans, but very few even of those who travel in Spain ever take the trouble to visit it. Like many other Spanish cities its ancient glory has departed, and it appears to have retired from active business

The railway between Irun and Madrid is a stupendous piece of engineering, and but for the enterprise, skill, and capital of a French company, Spain would have remained isolated, a sort of political fossil whose glory reverts to the buried centuries of the past.

There are upward of seventy tunnels on the line, of which one that pierces the Guardarama mountains is three thousand feet in length, cut through granite mixed with gneiss and other crystaline schists. The cars are comfortable and good order and regularity are as well maintained as upon European lines, in spite of the grumbling tourists and letter writers of England, who, according to John Murray, do more growling than any other traveller. S. H. W.

### The Patent Office.

With the additional force of newly-appointed examiners, and the extra hours of duty performed by all the examiners, the accumulated work of the Patent Office has been nearly brought up. There are now but few classes that are more than a few weeks behind in examination, while most of the rooms are entirely cleared of back cases.

As an indication of the enterprise of the Patent Office, see the long list of patents reported in these columns every week. We received from Washington by a single mail last week official circulars of allowance of FIFTY-ONE patents, all solicited through this office.

### MANUFACTURING, MINING, AND BAILROAD ITEMS.

The percentage of female operatives to males, in all the mechanical operations carried on in this city, is 37:18; in Philadelphia, 44:81.

It is stated that Mr. Winans of this country has proposed to buy the Mos cow railroad, so long in the market and recently offered to the Russo-French company by the Government. He is willing to pay 25,000,000 roubles (\$19,700, 000) within a year, besides undertaking to amortize a former loan.

The Turkish government is trying to turn to account its forests and mines but the want of means of communication in the interior is an almost insur mountable barrier. So in spite of the great mineral wealth of the country no one will take the mines. One forrest district in Bosnia has been however sold, and is expected to yield \$100,000,

Operations on the railroad which is being built to the summit of Mount Washington have ceased for the season. A new company have been organized fixing the capital at \$200,000. A little over a mile of the road has been constructed and it is expected that the balance will be finished next year.

Creusotemploys 9,950 workpeople. The blast furnaces thereturn out 130, 000 tuns of pig iron annually, while the forges produce 100,000 tuns of wrought iron in the same period.

In the ordinary method of manufacturing alloys of copper and zine, the copper is first melted and into the molton mass the zine is introduced in a solid state. By a late English patent it is proposed to melt both metals, pour the melted zine into a ladle situated near the melting furnace, and afterwads pour the melted copper into the same vessel, the mixture is then stirred, and the combination takes place, the heat which is evolved in the act, raising the sensible temperature of the alloy and preventing the undue cooling which would result but for the said evolution.

Therapid growth of the town of St. James, in Missouri, shows what railroads are now doing in developing the country. St. James, on the line of the SouthwestPacific Railroad, was laid out in 1300, but owing to the war but few buildings were erected for several years. In 1866 the population amounted to about 1,500. Within a year past there have been erected, or put under contract, as many new buildings as the town contained last year.

About 25 miles from Santa Fe, New Mexico, is an extensive bed of coal which has been pronounced by experts true anthracite, and is so far as yet discovered the only anthracite deposits west of the Alleghauy mountains.

Not less than thirty thousand French Artizans are employed in the manufacture of artificial flowers, and the trade in this line amounts in value to \$3,000,000 every year. America is the best customer of France in the articles, demanding in the same time \$1,000,000 while \$800,000 worth finds a market in Prussia. England consumes \$600,000 worth, Germany is a customer to the extent of \$400,000, and Italy for some what less.

## Becent American and Foreign Latents.

Under this heading we shall publish weekly notes of some of the more prominent home and foreign patents.

LEACHING TAN BARK.—Charles Korn, Wurtsborough, N. Y.—This invention relates to a new apparatus for leaching tan bark and consists in the use of a vat which is provided with various compartments which are connected insuch amanner that the tanning liquid will continually circulate through the same in any required order or succession.

STEAM VALVE.-R.A. Filkins, North Adams, Mass.-This invention relates to a conical valve which has a perfectly smooth lower base or face and which rests on a seat in which the channels for the steam passage are arranged. A passage is provided in the valve which when brought in line with the steam pipe connects the two parts of the same while other wise it can be so set that the passage will becompletely or partly interrupted as may be desired.

WATER INDICATOR FOR STEAM BOILERS.-R. A. Filkins, North Adams Mass.-This invention relates to a device by which the hight of the water in a steam boiler can be instantly ascertained without the use of faucets or taps and which, when the water in the boiler descends below a certain line, will blow an alarm whistle and notify the attendants of the fact

PLUMBERS' AND PAINTERS' LAMP.—George Wanier, New York city.— This invention relates to a new lamp for creating a powerful flame similar to that produced by means of the ordinary blow pipe. Its object is to have a self-acting blow pipe and to produce a flame which can be used by painters for burning old paint on doors, etc., prior to applying the fresh paint.

DISTILLING APPARATUS.—Theodore Gründmann, Cleveland, Ohio.—This invention relates to a new and simple device for distilling, condensing and cooling mash, beer, cider or other suitable liquid adaptable more particularly for distilling on a small scale. The invention consists in arranging above the retort a small vessel into which the vapors pass and whence they are conducted to the cooler.

SCAFFOLD.—Clark Robinson, Rochester, Minn.—This invention relates to a portable scaffold which is to be used by painters, carpenters and masons, and which can be raised or lowered at will to any desired hight by the parties standing upon the platform of the scaffold.

CARRIAGE.—Ephraim Soper, New York city.—This invention relates to a new construction of the front support of carriages and its object is to allow the application of C-springs to the front part of carriages and also the strengthening of the top bed and upper transome plate. The invention consists chiefly in the use of a front perch which is secured or swivelled to the back bar and extends to the under side of the carriage to which it is pivoted, thus doing away with the through perch and still permitting the use of Csprings which are fastened to the back bar and top bed and from which the front end of the carriage body is suspended.

DOOB SPRING.—Josiah J. Mackey, South Brooklyn, N.Y.—This invention relates to a new and improved application of a spring to doors for the purpose of preventing the slamming of the same as they close.

MACHINE FOR STACKING HAY.—William Louden. Fairfield, Iowa.—This invention relates to a new and improved device for stacking hay whereby several important advantages are obtained over other devices hitherto devised for the purpose and a great saving in labor effected.

SPINDLE BOLSTER.—Francis A. Sterry, Canton, Mass.—This invention consists in forming an annular recess in the top part of the bolster in which is placed an absorbent for the oil and also in cutting slits through the central portion of the bolster through which the lubricating oil passes to the spindle.

HOLDER FOR HORSES.—John P. Reynolds, Mirabile, Mo.—The present invention relates to a holder for horses while being shod which holder is constructed in such a manner and so applied to the horse as to occasion no injury to him and without the least danger of accident or injury to the person operating upon or shoeing the horse.

TAG.—Frederick G. Sargent and Norman H. Bruce, Graniteville, Mass.— This invention consists in so preparing such surfaces of the said metal wire as are in contact and held by the folded over paper with a coating or covering of paint or fibrous or other material suitable to allow the said wire and card paper to become firmly united and joined together with the use of glue or gluten or other proper (adhesive material, and also to enable the string around such wire or metal to be similarly fastened thereto.

LIFE PRESERVER.—D. H. Heyen, New York city,—This invention consists in combining an elastic air-tight tube with a broad substantial belt thereby effectually protecting the air tube from injury and rendering its application to the purpose intended much more easy than where air tubes or vessels are attached directly to the body of life preservers witkout such support.

COMEINATION OF AN ALARM AND LOCK.—Ezekiel Tracy, Kanzas City, Mo.—The present invention consists in so combining an alarm with a lock and arranging it in connection therewith that in unlocking the lock an alarm will be set free and sounded and thus the approach or entrance of burglars or other parties indicated to the occupants of the premises or room where the lock is applied.

PESSARY OF SUPPORT FOR THE UTERUS.—Mrs. Emiline T. Brigham, Philadelphia, Pa.—This invention consists in combining with a pessary which may be made of india-rubber or any other suitable material of the proper shape a colled, spiral or other suitable-shaped spring support of a longth sufficient to pass through and out of of the mouth of the vaging where at its outer cndit is secured to the person by straps or other suitable fastening or holding means or devices. 'Theobject of the spring support is to hold the pessary against and about the mouth and neck of the uterus and thus to support the same,

A Mr. Sibert of Staunton, Ve., has, it is stated discovered a process for converting iron ore directly into cast steel by a single operation in an ordinary furnace. This gentleman is now laying a number of steel rails made by this process on the track at Staunton and we may hear more from them hereafter.

Since the closing of the war the gold field of Georgia is again engaging attention. In former years the yield of gold was so large that Government es tablished a mint at Dahlouega, Lumpkin county, in the western part of the State. Orders have been recently given to have this mint which was necessarily closed during the war, opened again. Three large ingots of gold from the Levis gold mine valued at \$4,500 the product of one week's work at the cost of \$1,100 were recently exhibited in Washington.

The process of galvanizing iron, as practiced in one of the leading establishments of Philadelphia is as follows:—Selected sheets of iron after being trimmed to requisite size and cleaned by a weak acid solution, are rolled smooth, then dried in an oven and each sheet placed in contact with zinc. Both metals are raised to unequal heat and thus fusion is effected. The regulation of the heat nec:ssary to metallic combination is a point of nicety and care.

The highest elevation ever reached by the railroad is a point on the Pacific road, 8.240 feet above the ocean level or more than four thousand icet higher than the summit of Mount Cenis.

Twelve hundred tuns of steel rails have been substituted for iron ones on the Boston and Providence railroad. At Roxbury they have been in use for upwards of a year, at a point when one hundred and twenty trains or locomotives pass over them daily but there is as yet no perceptible wearing away. Iron rails had to be relaid seventeen times a year at the same place.

and about the mouth and neck of the uterus and thus to support the same, the spring shape causing it to produce an elastic support thereto and one most comfortable and easy to the wearer.

DOUGH KNEADING MACHINE.-Samuel Emmore, Stouchburgh, Pa.-Thi invention relates to a new machine for mixing and working dough, and consists in the use of an axle provided with stirrers; a screw thread is formed near one end of the axle, at one bearing, so that when it is revolved it will receive a combined intermittant, rotary and reciprocating motion.

HITCHING STRAP.—Thomas B. Chambers, Newtown, Pa.—This invention relates to a new manner of arranging the strap for hitching horses to posts, or other stationary devices, and consists in the use of a chain or strap, secured with its ends to the rings o' the bridle. The hitching strap, which is fastened to the halter, is passed through this chain or strap, and is tied to the post.

TRANSMITTING AND CONVERTING MOTION.—Nathaniel Thompson, Farmington, Mich.—This invention relates to a new and improved means for transmitting and converting motion, a reciprocating motion being converted into a rotary one, and viceversa. The invention is an improvement on the double rack and pinion, which is an old and well known means for imperfectly effecting the result specified, but which by this improvement is made to operate in a satisfactory manner.

SCREEN-GUARD ATTACHMENT FOR CULTIVATOR PLOWS.—G. Brain, Springfield, Ohio.—This invention relates to a new and improved screen-guard at tachment for cultivator plows, whereby clods of earth are prevented trom being thrown upon the plants, and a greater or less quantity of fine earth thrown upon or around them, as may be required.

TRUCK .- Wm. P. F. Beggs, Philadelphia, Pa.- This invention relates to a new truck, which is so arranged that its front running gear can be turned short, although its nistform is quite low. The invention consists in dividing the truck platform into two parts, of which one forms the main platform resting upon the rear axle, while the other part is secured upon the fifth wheel, and holds the king-bolt, in the ordinary manner.

THILL COUPLING.-James P. Collins, Troy, N. Y.-This invention relates to a new and improved mode of securing thills to axles, whereby a very strong and durable connection is obtained, and one which will admit of the thills being very readily attached to aud detached from the axle, all play and rattle and casual detachment of the thills avoided.

BALING PRESS.-Jackson Gorham, Bairdstown, Ga.-This invention related to a new and improved baling press, of that class in which the platin is op erated by means of levers arranged on the toggle principle. The invention consists in a modification of the construction of the arms of the levers, and also in a novel manner of attaching the rope of the levers to the operating or driving shaft.

MILL Pick.-Uzziel Stewart, Berlin, Wis.-This invention relates to a new and improved mill pick, of that class which are provided with an adjustable cutter. The invention consists in a novel construction of the pick and the manner of securing the cutter in the stock thereof, whereby the cutter may with the greatest facility, be adjusted to compensate for wear.

LAMP CHIMNEY.-E. B. Requa, Jersey City, N. J.-This invention consist in a new and improved shape or form of the chimney, whereby the same is kept at an equal distance from the flame all around, and the usual contract tion of the chimney above the flame avoided, whereby the chimney is sub jected to a uniform degree of heat all around, and the liability to breakage greatly reduced.

CLOTHES WASHING MACHINE.-Eli Hunt, Shelburn, Ind.-This invention relates to a new and improved clothes washing machine, of that class which are provided with a rotary clothes receptacle. The invention consists in placing a rotary clothes receptacle, having a periphery composed of slats and provided internally with lifters; the clothes receptacle being placed within a suitable suds box and arranged in such a manner that the clothes, as the receptacle is rotated, will be passed through the suds, raised or lifted out therefrom, and allowed to drop from the top of the receptacle into the suds to be again passed through it, which operation effectually cleanses the clothes.

CULTIVATOR.-Jared W. Sanford, Byron, Ill.-This invention relates to a new and improved cultivator, designed for general purposes, so as to be capable of perfoming all the various kinds of work now done by cultivators. The invention consists in a peculiar construction and arrangement of parts, wherby the end above specified, with a strong, ecomical and durable imple ment. is obtained.

MEDICATED BALSAM COMPOSITION.-L. F. Griffin, New York city.-This in vention relates to a new and useful medical composition for curing sprains bruises, swellings, sore throats, pains in the side and limbs, weakness of the back, ague in the face and breast, rheumatism, gout, neuralgia, and other affections

GRADING AND EXCAVATING.-T. C. Hammond, Nicolaus, Cal.-This inven tion relates to an improved grading and excavating machine, and is intended for the grading of road beds for wagons and railroads, and for embankments to be used as dykes or levees for the reclamation of overflowed lands. It is also adapted to the excavation of open cuts for road beds, and to the excava tion of canals and disches for drainage, irrigation, and navigation purposes

HOISTING DEVICE FOR TRUCKS .- Nathan Albertson, Plainfield, Ind -This invention relates to a new and useful improvement in a device for raising logs, rocks, or other heavy objects, to be moved on a truck.

ATTACHMENT TO CARELAGES .- Jackson Gorham, Bairdstown, Ga.-Th present invention relates to an attachment to carriages, or more especially buggies, the object of which is to simplify the fastening of the traces and hold-back strap thereto, and the unfastening of the same therefrom, which result is satisfactorily accomplished.

PILL AND OTHER BOXES.-George H. Hawkins, New York city.-This in vention has for its object to furnish an improved box for containing pills and other things, which shall be simple in construction, more reliable in use, and manufactured at less expense than the ordinary paper boxes now in use for such purposes.

FLOUBING MACHINERY.-Martin Cosgro, Peoria, 111,-This invention has for its object to improve the construction of flouring machinery so as to take out the fine bran and red particles from the flour while passing through the bolt.

PORTABLE DERBICK.-Chatham B. Wright, Belmont, Ohio.-This invention is designed to improve the construction of portable derricks, intended more particularly for stacking hay, so that they may be more convenient and efflective in operation, the derrick revolving automatically to carry the hay over the stack and to return the empty fork to its former position.

ROTARY PUMP.-John Poppe, Greenpoint, N. Y.-This invention has for its object to furnish an improved rotary pump, designed especially for use on shipboard, but equally applicable for use in other places, and which shall be simple in construction, effective in operation, and not liable to get out of order.

SPRING BED BOTTOM.-D. G. Chapin, Galena, Ill.-This invention relates to a spring bed bottom, and consists in the means adopted for fastening the coil to the slats.

LOG WAGONS, CARTS, AND SLEDS.-G. S. Pigott, Central Station, West V -This invention relates to an improved log wagon, cart, or sled, and consists in an upright frame arranged on the axletree or roller of a common log wagon or cart or on the cross piece of a sled.

CRANE.-A. L. Batten, Topsham, Vt.-This invention relates to an improved crane specially designed for the purpose of taking sugar pans from the arch It consists of a gallows crane set in a convenient position in the sugar facto ry, so that its arm may extend over the pans on the arch, and capable of be ing swung round to any position desired.

WHEEL.-Julius M. Bailey, Indianapolis, Ind.-This invention relates to an improvement in wheels, and consists in the employment of a wedge-shaped piece of metal keying between the felleys and secured to the tire by a screw bolt, by screwing on which the tire can be tightened on the rim of the wheel also of a bed or socket wherein the end of the spoke can be stepped and wedge driven home to tighten the spoke as it gets loose.

TEA KETTLE WITH A SWINGING LID.-C. C. & S. J. Hare, Louisville, Ky.-This invention relates to a new and useful device for attaching a swinging lid J. I., of N. Y., asks what will remove nitric acid stains from

WATER ELEVATOR .- H. Norris, Spencer, N. Y .- The water elevator embraced in the present invention consists of a reservoir placed at the bottom of a well or cistern, but with a space below sufficient for the water to pass into it, connecting with which reservoir is a tube extending up to the top of the well, where it is provided with a suitable discharge nozzle or spout. This reservoir is provided with a loose and movable bottom having in its enter a valve plug of sufficient weight to fall through the bottom, which valve plug is provided with a rod or stem extending up through the center tube to its upper end, where through a chain or other line hung to it and passing around a pulley, turning in suitable supports, it is connected to and with a treadle lever.

MUSKETO NETS FOR WINDOW BLINDS .- George W. Miles, Philadelphia Pa.-I'his invention relates to an improvement in the arrange ent of a mus keto net or gauze in connection with a window blind for the purpose of excluding musketoes, flies, and bugs without interfering with ventilation.

MACHINE FOR IRONING OR SMOOTHING CLOTHES, TEXTILE FABRICS, ETC.-C. R. Hoyt, East New York .- In the machine embraced by the present in vention the clothes or fabrics to be ironed or smoothed are properly laid upon an endless traveling apron or belt, and by it carried to the ironing roller employed for smoothing the same, which roller is heated in any suit able manner, the frame in which the endless travelling apron is arranged and moves, being so hung that when desired in consequence of the seams in the garments or for any other reason, it can be depressed sufficiently to re lieve such portions of the garments from the pressure of the ironing roller, without interfering, with the travel of the endless apron.

WOOL CARDING MACHINE.-S. C. Philbrick, Rockville, Conn.-This inven tion relates to improvements in the construction of card machinery and consists in applying additional rolls in connection with the first breaker cards and changing the position and run of the clothing in one of the feed rolls, whereby the machinery is rendered much more effective in operation

ANIMAL EXTERMINATOR.-M. V. Nobles, Elmyra, N. Y.-This invention relates to a new and improved method of exterminating the animals or vermin which infest dwellings or buildings, or which pray upon vegetation, or which are in any manner a source of damage or annoyance to nousekeepers, farmers, horticulturists, or others.

SASH SUPPORTER AND FASTENER.-James R. Hall, Georgetown, Ill.-The present invention consists in a simple and novel attachment to sash or window frames for the support and fastening of the sash thereon, at any desir ed point in its play or movement.

MARINE CLOCK.-A. J. Goodrich, Waterbury, Conn.-The present invention relates to the movement regulator of marine clocks, and it consists in making the same of one piece in lieu of three, as heretofore, the advantages of which are that it is more simple and more durable than the three part regulator; cannot get out of repair unless broken; is easily made there being no holes to drill, no wire to be straightened and cut, or weld ing to be done.

EXHAUST FOR MILL STONES .- David Baird, Bloody Run, Pa.- In this invention the hot air, etc., is exhausted from around the mill stones, through a pipe in which a current of air is established by a fan.

MILL STONE DRESS.-A. N. Garland, West Charleston, Vt.-In this invention the furrows are made wide, shallow, and smooth, one edge being cut clear and sharp. Between the furrows, the surface near the center of the stone is smooth and at other parts of the stone is cut like the face of a file. A new method of bosoming the stone is also used.

SNOW PLOW AND TRACK CLEABER .- Michael J. Cogin, and M. E. Russell, Mobile, Ala.—The object of this invention is to furnish a cheap and effective arrangement for clearing the track of snow and other similar obstructions. which can be attached to any car and adjusted, regulated, and operated by persons on the car.

CHIMNEY.-E. S. Phelps, Jr., Wyanet, Ill.-This invention relates to chimnevs used in connection with stoves or furnaces, and consists in providing a ew support and means of cleaning such chimneys.

CASTING METALLIC PIPES .- Benj. S. Benson, Baltimore, Md .- This invention consists in the use of an anchor of improved form and construction, which does not scratch or wear the mold.

YARD MEASHEE.-Joseph Douglass, McConnellstown, Pa.-This yard stick has a handle at one end, and two projecting flanges, which mark the terminations of the measure, which may be a yard, a foot, or other distance, within the reach of the expanded arms.

PLOW.-S. T. Denise, Red Bank, N. J.-In this invention an inverted conial roller, in front of the mold board, and above the plow point, is rotated on its vertical axis by means of a small roller gearing with it, under the plow.

COMPOSITION FOR COVERING WOODEN BUILDINGS, BRIDGES, ETC .- JO seph Heckel, Decatur, Ill.—The composition which is the subject of this invention is designed to render wooden structures fire proof, and to protect them from the action of water and of the weather. It is also designed to be used as a paint, instead of white lead paint.

MILL SET.-T. C. Ball, Bellow Falls, Vt.-In this invention, which is designed for circular saw mills, a table slides back and forth under the head block, having a rail attached to its upper surface, which slides between two pins, projecting downward from the knee. The rail, being inclined at an angle of thirty or forty degrees from the perpendicular to the head block, ses the knees to advance or recede as the table moves in one direction of the other. Several of these tables are connected by a rod, which is operated by a novel reversing arrangment.

### Answers to Correspondents.

CORRESPONDENTS who expect to receive answers to their letters must, in all cases, sign their names. We have a right to know those who seek in-formation from us; besides, as sometimes happens, we may prefer to ad-dress the correspondent by mail.

SPECIAL NOTE. This column is designed for the general interest and instruction of our readers, not for gratuits us replies to questions of a purely business or personal nature. We will publik such inquiries, however, when paid for as advertisements at 50 cents a line, under the head of "Business and Personal."

F All reference to back numbers should be by polyme and page.

D. W. S., of Robesonia Furnace, says .- " Our hot oven contains 50 pipes through which the blast is forced into the stack. The oven is heated to 600° and the blast is supposed, after passing through the 50 pipes, to leave the oven at the same temperature. Now will doubling the number of pipes without increasing the temperature of the oven increase the heat of the blast after passing through the oven?" If your blast, after passing through the 50 pipes of your oven is heated to 600°, which is also the temperature of the oven, no further elevation of temperature of the air is possible except by increasing that of the oven ; hence, if you increase the number of pipes nothing is gained. But we do not think the blast is as hot as the oven; its temperature may be raised by increasing the heating area over which it must pass before entering the furnace.

J. P. J., of Mass.—"Blow holes" in iron castings can be filled with a mixture of lead, 9; antimony, 2; and bismuth, 1. This resembles cast iron in color and expands in cooling

H S., of Ohio, asks how mill or other saws can be repaired and asks if silver solder will do. We have seen a large muley saw which was broken soldered with the following composition: Silver, 19 pennyweights; copper, 1; soft brass, 2, melted under a coat of charcoal dust.

O. A. F., of N. Y.- "Will 120 degrees fire test petroleum burn longer than that of 110°? Will an alcohol lamp placed in an air-tight vessel continue to burn until it burns out all the oxygen? How far will a common wooden pump draw water and have the water follow up the sucker (movable valve box), as fast as the lever was forced down measuring from the sucker to the surface of the water?" Oil of a high fire test is heavier than one of a lower grade and will burn longer in a lamp. . . An alcohol lamp burning in a close receiver will be extinguished before it exhausts all the oxygen. . . The pressure of the atmosphere at the sea level will raise a column of water about 33 feet; the kind of material in which the column is contained not affecting the result.

J. C. D., of N. H.—"How can I soften ivory to color and press it into molds ?" In three ounces of nitric acid mixed with fifteen ounces of water put the ivory to soak. In three or four days the ivory will be soft.

W. S. P., of N. Y.—" Can you give me a recipe for coloring gut strings (as those used on a harp) black or red?' We know of no way of dyeing them without injury to the material. Probably a varnish or paint ould serve the purpose.

J. H., of Mass., asks how he can deposit gold and procure a rich color without the brassy appearance which he at present obtains. If the plating is on silver and not very thick it will have a light color, as gold when thin is more or less transparent. A deposit of copper before the gold is deposited will give a deeper color: but probably if the gold deposit is thick enough there will be no trouble in producing the proper color without the copper.

C. S., of Minn., asks how he can tin a copper kettle from which the tin has been worn by use. He is so remote from any latge place that he cannot get it done. Butt's "Tinman's Manual" says, " boil the copper vessel with a solution of stannate of potassa mixed with tin borings, or boil with tin filings and caustic alkali or cream of tartar. In a few minutes a layer of pure tin will be firmly attached."

I. V. J., of N. Y.—" Can you give me some idea of the method of generating carbonic acid gas such as is used for so-called soda water, with the proportions of material used and gas obtained ?" Carbonic acid for soda water is commonly generated by mixing marble dust with an equal weight of sulphuric acid. Marble contains over 40 per cent of carbonic acid. A cubic foot of carbonic acid weighs two ounces.

### Business and Personal.

.

The charge for insertion under this head is 50 cents a line.

Pattern Letters and Figures for inventors, etc., to put on patterns for castings, are made by Knight Brothers, Seneca Falls, N. Y.

Allen & Needles, 41 South Water street, Philadelphia, Manufacturers of Allen's Patent Lamina, for removing and preventing Scale in steam boilers.

For the Best Shingle Machine in use-will average 70 thousand in 11 hours, with one saw, or 140 thousand with two saws. Address Geo. Challoner, Omro, Wis.

Manufacturers of Auger-twisting Machines will please send circulars to Thos. P. Conard, West Grove, Pa.

All Parties having any article to sell through an agent, address, with circular, etc., Box 499 Oil City, Pa.

Toy Manufacturers will please send their address to Edward Fitzki, Quartermaster General's Office, Washington, D. C.

The Patentee of a new rule wishes to make arrangements for its manufacture. Rule and Scale Manufacturers will address Thomas Carter, 81 Third street, Louisville, Ky.

S. W. Gardiner, Newark, N. J., practical machinist, having a shop of good tools, desires to correspond with those who wish work in his line.

To Iron-pipe makers and Gas Fitters-send price lists of cast-iron socket pipes, dry and wet meters, service pipe, etc., to E. Moody, C. E., Omaha, Nebraska. Quantity required large

Important to Manufacturers-see advertisement on inside page, of Broughton & Moore's valuable patents and tools for sale. Mr. Broughton has patented all his inventions through this office, therefore we know what his inventions are, and can recommend them as practical.-EDs.

Manufacturers of Circular Saws and Turbine Wheels please send circulars and price lists to Abner Hart. Guysboro', Nova Scotia.

A Young Man desires employment in some situation where a good Scientific and Mathematical education, with a knowledge of drafting, of the principles of mechanism, etc., would be of service. Address

to a tea kettle, and consists in connecting the lid to the kettle by a pivot on	the hands. Soap and Indian meal bran or pumice stone with rubbing.	A. R., Webster, Me.
one side with a curved slot in the lid fitted on the ear of the kettle, so that it	J. H., of Mass., replies to the question of S. A. G., of Ind., in	
shall be held in place by the bail and turn either way horizontally, for the purpose of opening and closing the kettle.	No. 22, current volume, how to procure a bright deposit in electro-plating,	subject of Incrustations, proposes to save 10 to 30 per cent of fuel and all
	"A.French authority says: Add to the silver bath sulphuret of carbon or an alkaline sulphuret which will cause the silver deposit to be as brilliant	the expense of cleaning boilers, by using his Boiler Powder, which removes
BLEACHING VEGETABLE OILS.—Theodore Leonhard, Paterson, N. J.—This invention relates to a new and improved method of treating linseed and	as an anxiance surpriver which which cause the silver deposit to be as brinant as if carefully burnished."	any sized Scale, and prevents new formations. 12 years' use proves it no humbug.
other vegetable oils in the process of bleaching and preparing the same for	J. M. S., of Ky.—" What is the best recipe for painting a	
paint and other purposes.	blackboard on a plastered wall?" Lampblack from which the grease has	Inventors and mechanics interested in the wonderful process
SAFETY POCKET AND CLASPJoseph Colton, New Orleans, La,-This in-	been burned mixed with benzine or turpentine will serve the purpose. Oil	of reproducing oil paintings by mechanical means should order our "Journal
vention relates to a new and useful device for protecting money, watches,	or Japan in the paint will give a gloss and make the board too smooth,	for Popular Art," the first number of which will be mailed free. Address L. Prang & Co., Boston, Publishers cf" Prang's American Chromos."
and other articles of value from the depredations of pickpockets.	neither of which is wanted. A blackboard should be of a dull lusterless	D. I fang & Co., Doston, I ublishers Ci I fang s American Chromos.
PORTFOLIO FOR NEWSPAPERS, PERIODICALS, MUSIC, ETCJohn C. Clarke,	black.	
Jersey City, N. JThis invention has for its object to furnish an improved	S. F. G., of Conn.—"What is the average indicated horse-	EXTENSION NOTICES.
portfolio, so constructed and arranged that the periodicals, etc., may be	power of the best locomotives, such as are employed on passenger trains;	
easily attached, securely held, and readily removed when desired.	what do they weigh and what amount of water is evaporated per hour ?'. Passenger engines of abont 33 tuns weight of good design and in good	A. M. Sawyer, of Athol, Mass., having petitioned for the extension of a patent granted to him the 7th day of March, 1854, for an improvement in
LACING FOR BELTS David P. Davis, New York city The present inven-	order have run off from 750 to 800 I. H. P., and will boil off or evaporate	
tion relates to an improved lacing, more especially intended for machine belts and bands, and the lacing is composed of two parts of similar construc	about 8,000 lbs of water per hour.	patent, which takes place on the 7th day of March, 1868, it is ordered that the
tion, with each part formed of a cross bar having a series of arms made of a	W. W. McM., of Ala., says :- "I want some information in	said petition be heard at the Patent Office on Monday, the 17th day of Feb-
hook shape at their outer ends, so that the parts can be interlocked together,	regard to the link motion. What is the rule, if any, to find the throw o	luary next.
the hooks of one part with the cross bar of the other, and thus if by their	the eccentric, the lap of valve over the ports, and the required travel of	Warren Gale, of Peekskill, N. Y., having petitioned for the extension of
arms they are passed through suitable slits or openings made at the proper	valve to cut off at any point in the stroke to as short as six inches?" The	
points in the belt at or near its ends, the two ends of the belt will thereby be	best plan in order to become practically acquainted with the properties	the gage of straw cutters, for seven years from the expiration of said patent which takes place on the 7th day of March, 1868, 1t is ordered that the said
secured or fastened together, and in such a manner as to bring the strain upon the lacing through the thickness of the belt, in lieu of in the direction	and peculiarities of the link motion is to lay it down, valve and all, tull size, on a drawing board. Or, better still, to make pasteboard or wooden	petition be heard at the Patent Office on Monday, the 17th day February
of its length and that of the slits through which the arms to the fastener pass	models from which may be obtained any measurement desired.	next.
the rest of the state of the st		
	• • • • • •	

# Scientific American.

### Device for Lathe Carriages.

Various devices have been adopted for the purpose of adjusting the tool of a slide lathe, but they have been all more or less defective, and their use has been in most cases abandoned.

The most popular form still in existence is the weighted rest, but the principle is in this erroneous, as steadiness and stiffness must be sacrificed; for weight is all that can be relied upon for keeping the carriage snugly in position on the bed, and in cases where interstices or irregularities occur in turning, the result is anything but satisfactory. Another point which can be urged against this arrangement is the inordinate wear of the bed occasioned by the necessarily augmented weight. This would not be productive of so much

evil were it to extend the full length of the bed, but in tools where short work has been done for even a lim. ited time, a very material hollow is perceivable between the sliding points of the carriage, which is ruinous to the accuracy of the machine. These disadvantages have proved themselves so well founded, that numerous leading manufacturers have entirely re linquished the use of a weighted carriage, and now use merely annular wedges, which certainly cannot be charged with the leading defects of the method just commented upon ; but what they gain in this respect they lose in awkwardness of their manipulation, and it is only by a series of trials involving time that the desired adjustment can be attained at all.

Now, the device which our engravings represent, seems to preëminently combine all the most desired features; its solidity is not in the least degree impaired by complete control and fine

adjustment of the tool point, even when in operation, and | table, I can get a beautiful spectrum from a reheating furnace it possesses in itself a novelty, in its adaptedness to cutting screws, of so much merit that this alone is sufficient to recommend it. When cutting screws by means of the ordinary rest, the operator is obliged to draw back the rest when the lathe is reversed, in order that the thread or tool may not be injured. Each time the cut is recommenced the same formula must be observed, which, aside from being inconvenient, is disadvantageous, as the accuracy of the feed is interfered with by the alternating movement of the tool to and from the work. The "Improved Rest" is adjusted to the

in which is fitted the wedge, E, and block, C, wherein the tool post, D, is inserted. C swings at the point, H, and rests upon the wedge, E, which is in turn controlled by the screw, F. G is a guard to keep the dirt from getting under the wedge. Now, it will be seen that when the elevation of the point of the tool, I, is necessary, a turn of the screw, F, pushes the wedge under, C, and produces the required effect; when depression of the tool point is desired, a withdrawal of the wedge by the same means accomplishes it. When it becomes necessary to reverse the lathe, as in cutting screws, it is obvious that the tool will ride on the work quite lightly, swinging on the pin, H (or it may be relieved by hand to the same end), but immediately on recommencing cutting, the tool will engage solidly, and thus only one movement of the feed is requisite, and that always toward the work between the centers.

This invention was patented by Jonathan E. Burdge, August 13, 1867, and the sole right has been purchased by the Niles Tool Works, of Cincinnati, O., who are prepared to furnish the rests, or furnish tools of their own manufacture, with the patent rest attached.

### Improved Spectroscope.

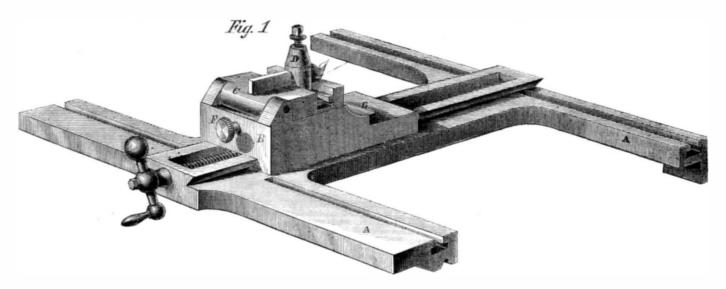
Professor Osborn, of Lafayette College, Easton, Pa., has made improvements in the spectroscope, by which it may be readily applied to a variety of practical purposes, especially in metallurgical operations. In a recent letter to us he says:

nace on the Lehigh, at the wire works of Stuart & Co. The workmen held partly out a bar of intensely heated iron on the hearth of the furnace, when, at rapid intervals, the dark lines which are seen in the solar spectrum appeared faintly, but certainly, flitting over the spectrum of the fierce flame by which the intensely heated iron was enveloped.

"An instrument, of a circular form, is in course of construction, under my direction, for the easy examination of these flames, and which may be used at any time and at considerable distances, and I am hoping that such shall be its sensitiveness that the furnace master may sit in his room and know much of the efficiency and value of the operations proceeding at the furnace, by its use. I am situated on a hill, and by means of my instrument, placed upon my dinner close monopolies.

### The National, Anti-Monopoly, Cheap Freight Railway League.

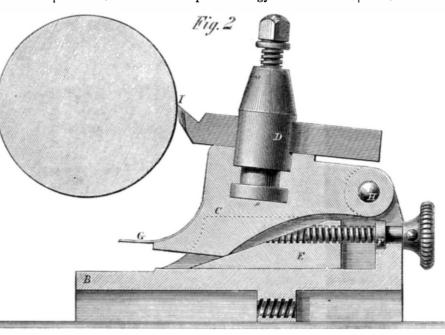
This is the somewhat pretentious title of an association the object of which is to construct railroads for the use and benefit of the public, with a view to the ultimate adoption of the system on all roads. The idea is, that our railroads, as at present conducted, are doing but a tithe of the work they are calculated for; that the cheap transportation of freight from point of production to point of consumption is a desideratum to all classes; that the proper development of our immense agricultural, mineral, and manufacturing resources demands cheap and rapid means of intercommunication, and that open competition and equal advantages are better than



### THE BURDGE PATENT IMPROVED TOOL REST.

situated not much less than a half mile from my instrument, and am able to detect the sodium in the coal, or from the decomposed fire brick, and also any lime, potash, etc., which proceeds from the furnace mouth. I have no doubt that some exceedingly important uses may be made of this discovery of the spectroscope in the line of metallurgical operations.'

On the Pressure of Steam at High' Temperatures. Prof. Klingenfeld has lately succeeded in finding a formula



as the same is quite simple and short, and the differences be- | ly deficiency of production of more than one hundred miltween the results obtained by it and the best known experi- lions as compared with some other States, and that Ohio and ments are quite insignificant, we hope its publication will will not be out of place. It is the following:

 $t = 180 \log((4+6a)+32)$ .

t expresses the temperature, a the number of atmospheres, and log. Brigg's logarithms. In the following table we have placed the calculation by

The intention of the association is to construct several new lines of railroads connecting the South and West with the East, making, in the aggregate, about 4,000 miles of road, exclusive of branches. On these roads trains for freight are to be run-by any individuals or companies who may wish to avail themselves of the privilege by paying a certain toll -at a certain rate of speed, thus keeping the road in continual use. Once established on one independent line, its advantages and benefits would probably insure its adoption on every road in the country.

We have repeatedly referred to this project in favorable carriage, A, in the ordinary way, B, is of box form with- for the calculation of the expansive energy of heated water: terms, but we deem it of too great importance to be allowed

to rest. The whole country is interested in this matter. Not unfrequently the cost of transporting articles of prime necessity from their locality of production to the place of consumption is greater than the first value. Every means that can cheapen the price of food, fuel, etc., is eminently worthy attention, and no means is more direct than the diminution in the cost of transportation.

We agree with the American Railroad Journal, which says :-

"Few persons, at sight, comprehend the immense effect of an improved system for the rapid and cheap handling of the agriagricultural, mining, and manufacturing resources of the country. It was stated by an intelligent farmer of the West, a few days since, that the 'Cheap Freight Railway System,' if accomplished, would add three-fourths to the average net profits of agriculture, after deducting the cost of production, to the whole country west of Utica. It has been clearly pointed out that Pennsylvania, in consequence of expensive freights, is suffering under a year-

the West generally, stand in nearly the same category, while the Southern States exhibit a still more meager production. It was well remarked by an experienced railway financier of England, lately, in this country, that 'the great West is strangled by illiberal railway policy, while the South is starved,' and he concludes that ' cheap freights and very nu-

"The instrument complete is so arranged that the ob- this formula side by side with the results of M. Regnault's server reads the degree on the scale by the actual light which | experiments, quoted from the excellent Principles of Physics he is analyzing. The very light which comprises, in its of Prof. Benjamin Silliman. flame. the vaporized metal as lime, iron, chromium, titanium, sodium, etc., discloses to the observer in the spectral form its own nature, not only, but often to a great degree, the approximate quantities found in the original ore or even in the coal used, or from the wasting brick of the furnace. Nothing can exceed the beauty of the spectral forms which suddenly appear and disappear in the otherwise darkened tube, as the observer stands at the 'tunnel head' of the furnace, watching as it were, the spectral secrets of that terrible flame which pours forth from the stack, especially when, after the 'cast' and consequent cessation of the blast, that blast is again turned on.

"The bright yellow bar of sodium is almost always present during examination of all flames resulting from the use of any and all forms of anthracite in the furnace and forge, or from decomposing soda feldspars.

"But one of the most striking facts in my examinations occurred at our last analysis of a flame from a reheating fur-

	willing with	man,		
PRESSURE. Atmospheres.	FAB	PERATURE . OBSERVED. Degrees.	TEMPERATURE. FAH. CALCULATED. Degrees.	DIFFERENCE. Degrees.
1 -		212	212	Degrees
2 -		249.5	248.7	+0.8
3 -		273.3	273·6	-0.3
4 -	<b>.</b> -	291.2	292.4	-1.5
$5 \cdot 10^{-10}$		306.	307.5	-1.2
6 -	<b>-</b> -	$318^{.}2$	320.3	-2.1
7 -		329.6	332.1	-2.2
8 -		339·5	$348^{\circ}8$	-1.3
9 -	• •	348.4	349.3	-0·9
10 -		356.6	357	-0.4
17	D	41. · · · · · · ·		

*Example*—Required, the temperature to produce a pressure of 67 pounds per square inch (the atmosphere taken at 15 lbs.)

$$t=180 \log.(\frac{154}{5})+32 \text{ (log. } (4+\frac{6\times67}{15})\text{, being equal to log.}$$
  
$$\frac{154}{5}\text{).}$$
  
$$\log.\frac{154}{5}=1.4885.$$
  
$$t=(180\times1.4885)+32=299.93^\circ \text{ the temperature required}$$

merous trains are the remedy.' "

As to the feasibility of the plan we have no doubts; the great difficulty will be in convincing railroad corporations and their stockholders that equal rights without monopoly will be in the end more profitable than the present system. Their prejudices, however, would rapidly disappear with the first successful development of the new plan.

FEAT OF A FILE MAKER .- A workman in one of the Shef-

field Works has cut a file 19 inches long, 8 inches wide, and 1 inch thick. The file is rough on one side and bastard-cut on the other. The chisel used in cutting it was 12 inches in length so that instead of being over-cut and up-cut in rows one row sufficed for both cuts.

M. PAUL MORIN, the chemist in charge of the Aluminum Bronze Works near Paris, asserts that the melted alloy when poured into the mold is transparent. Mr. T. Sterry Hunt hearing of the assertion witnessed the operation and states that the appearance of the molten stream seemed to corroborate the statement.



**MUNN & COMPANY, Editors and Proprietors.** 

PUBLISHED WEEKLY AT AO. 37 PARK ROW (PARK BUILDING), NEW YORK.

O. D. MUNN. S. H. WALES. A. E. BEACH.

"The American News Company," Agents, 121 Nassau street, New York IF" "The New York News Company,"8 Spruce street

137 Messrs, Sampson Low, Son & Co., Booksellers, 47 Ludgate Hill, London Ingland, are the Agents to receive European subscriptions or advertisements or the SCIENTIFIC AMERICAN. Orders sent to them will be promptly attend Engla for the ed to.

127 Messrs. Trubner & Co., 60 Paternoster Row London, are also Agent for the SCIENTIFIC AMERICAN.

VOL. XVII., No. 25.... [New Series.].... Twenty-first Year

NEW YORK, SATURDAY, DECEMBER 21, 1867.

### **Contents:**

(Illustrated articles are marked with an asterisk.)

### CLOSING OF THE VOLUME---INDEX AND TITLE PAGE.

We had at one time the impression that only a portion of our readers desired the index and frontispiece which are published at the close of each volume of the SCIENTIFIC AMERI-CAN. Acting on this idea, at the close of Vol. XVI., we notified our readers that the index and title page would be sent only when applied for. The applications were so numerous and general that we have concluded to print as a part of the next or closing number of Vol. XVII., the full index and title page. We were gratiffed to learn by the immense number of applications for the index after the close of last poss bilities of the steam engine by his inventions. volume, that so large a proportion of our subscribers preserved their numbers for binding.

### THE "SCIENTIFIC AMERICAN."---COMMENCEMENT OF A NEW VOLUME.

With the issue of the next number, Volume XVII. of the SCIENTIFIC AMERICAN-New Series-will close. One year ago we enlarged the paper-nearly doubling its size-at a heavy expense, but without raising the price of subscription, confident that our endeavors to improve and beautify the paper, and benefit our readers, would be appreciated by them and result in a corresponding increase of the number of our subscribers. We were not mistaken, and the SCIENTIFIC AMERICAN continues to be, as for nearly a quarter of a century it has been, the best and most highly valued journal de voted to Science and Mechanics in the country. Its editorials are widely copied, both here and abroad; its published correspondence brings practical men, throughout the country and world en rapport with each other: its illustrations and descriptions of new inventions make the mechanic acquaint ed with the improvements of others, and serve as valuable guides to the inventor; its replies to correspondents contains weekly a vast fund of valuable information on almost every practical subject, and its department for the young conveys knowledge which is of present interest, and may be of future benefit. In additition to these departments, our Editorial Summary gives notices of mechanical novelties and recent scientific discoveries, culled with great care from various sources, not only from our domestic and English exchanges, but translated from French and German periodicals expressly

# Scientific American.

### IMPROVEMENTS IN STEAM ENGINES SINCE THE TIME OF WATT.

So long as steam remains a mechanical power adapted to the uses of man, so long will the fame of James Watt endure as the grand improver of the mechanism through which that agent works. Still, it may be doubted whether the practice of ascribing all the benefits of the steam engine, as at present used, to the genius of Watt, and thus robbing later inventors of the credit due them, is borne out by the facts. The steam engine of the present day is a much greater advance on the best, constructed under Watt's supervision and from his plans, than his was on the crude attempts of Savary. Within the memory of living mechanics, the steam engine has undergone such a complete transforma tion, not only in outward form, but internal construction, as to be an almost entirely different machine. A stationary engine of thirty years ago would be a curiosity to our young engineers. The length of stroke as compared with diameter of the cylinder was enormous; the fly wheel was only a fly wheel, never a pulley; the valves were unbalanced few engines "cut off" or used steam expansively, and the governor merely checked the inlet of steam to the chest, but did not govern the valves. All these important points have been the subject of comparatively recent improvements.

On the best engines now built the steam is used expan sively, in one cylinder, by means of cut-off valves, and the action of the valves is governed directly and absolutely by the regulator or governor; so that the amount of steam admitted to act upon the cylinder piston is adjusted exactly or nearly so, to the work required of the engine-a most important, if not a radical, improvement. The immense pressure sustained by the old-fashioned valves, which had to be moved by purely mechanical force under a load denoted by the pressure of steam per square inch multiplied by the area of the valve, and against the immense friction of the surfaces of the valve face and seat, is now almost wholly annihilated by improvements in this part of the machine. The improved packings for piston and stuffing boxes, while diminishing friction in these parts, have added immensely to their efficiency, and in connection with the use of live steam cylinder jackets, have insured a great saving of steam, and, conse quently, fuel. The condenser for low-pressure engines has been as much improved by comparatively modern inventions as any other part.

It is evident that Watt had an idea of these possibilities For instance, he conceived the project of using steam expansively in one cylinder, but it was left to later inventors to perfect it. It would be unjust to those mechanics who have for the past twenty-five years made steam and the steam engine their study, to deprive them of the credit due them for increasing the efficiency of this great mechanical motor. James Watt was a great inventor, but he did not exhaust the

### PETROLEUM FOR STEAMSHIP BOILERS ... THE RPEORT OF THE NAVY DEPARTMENT.

We have frequently alluded to the project of substituting petroleum for coal as a fuel for generating steam, and on pages 137 and 153, current volume, we considered the matter in two articles in which we treated on the comparative heat ing powers of petroleum and coal; their relative values as heat producers; relative cost; relative space occupied on board ship, and the dangers, real or supposed, of storing petroleum on board vessels. In subsequent articles we also considered the life of the petroleum apparatus as compared with the coal furnace, and the difference in the cost of labor. From these facts, fortified by figures which were eminently reliable, but which were as favorable as possible to petroleum, we deduced the conclusion that this substance could not safely and economically usurp the place of coal. This conclusion is fully sustained by the report of the Secretary of the Navy who says :

The act approved April 17, 1866, appropriated five thousand dollars for testing the use of petroleum as a fuel for marine boilers. An elaborate series of experiments has been made at the New York and Boston Navy Yards. The conclusion arrived at is that convenience, comfort, health, and safety are against the use of petroleum in steam vessels, and that the only advantage thus far shown is a not very important reduction in bulk and weight of fuel carried.

It would seem that this declaration is sufficiently explicit to satisfy the most sanguine advocates of petroleum as a substitute for coal. We have had no personal nor pecuniary interest in this question, our only desire being to present the plain facts without wishing to do an injury to any experi menters. It may be that some cheaper material than coal, less bulky, and more easily managed, may in the future be discovered, but we have yet to see the proofs that petroleum is the substance destined to supersede coal.

year. The whole number of applications was 16,547. Of these, 12,879 were allowed, and 11,655 have been issued-an increase of about 3,000 over last year's issue. During the same time, 3,486 caveats were filed, 96 applications for extensions were received, and 82 extensions were granted

The Patent Office receipts for the year were \$611,910.61, the expenditures \$553,599.98, leaving a balance of 53,310.63, which, added to the balance on hand, makes the amount now in the treasury to the credit of the Patent Fund, \$286,607.89.

### ----WOOD ENGRAVINGS ... HOW THEY ARE MADE.

The art of engraving is one of the oldest, and its origin is lost in the mists of antiquity. Probably it was cotemporaneous with the origin of written language, and may have preceded it in point of time. A variety of substances are employed to receive the work of the engraver, but wood is now more extensively used than any other; and wood engraving has been brought to such perfection as to rival in delicacy of finish and richness of effect the best efforts of engravers on metals. Wood engraving is used entirely for the illustrations in periodicals and mainly for those in books, although occasionally specimens of steel plate engraving are inserted in very elegant and costly volumes. The woods employed are box, pear, apple, beach, maple, mahogany, and pine, of which box is infinitely the best. The large illuminated posters used by exhibitions are coarse engravings on pine or some other common wood, cut with the grain. Of course, no attempt at finish or elegance can be very successful with such material, yet the effect, when combined with judgment in the printing, is frequently quite imposing.

Box wood, on which the best engravings are cut, is the product of a shrubby evergreen, a dwarf variety of which is in common use here as borders to flower beds and gravel walks. The tree variety seldom passes in this country beyond the size to which the term shrub rather than tree could be properly applied, although we have seen one specimen at least fifteen feet high, the stem or trunk of which was over seven inches in diameter. In southern Europe, however, this size and even larger is quite common. The name box-Latin buxus-is from a Greek word which means also cup or vase, denoting its use in former times for the construction of drinking vessels. It is still largely employed for the manufacture of ornamental boxes and other specimens of the turner's art. But its principal value is its adaptability for engraving.

Large quantities are sent from Spain, the Levant, and the island of Majorca. A considerable quantity is brought also from Turkey. The wood is yellow in color, hard, heavy, very close and even grained, and susceptible of a high polish. Its specific gravity varies from 0.971 to 1.328. If the latter is taken as a standard, the specific gravity of box wood exceeds that of any other wood known to the arts, as ebony has a specific gravity of only 1.259, and guaiac of 1.302. The wood is prepared for use by steeping large blocks in water for 24 hours, after which it is boiled in water and then dried iu sand or ashes.

It is brought to this country in logs or blocks, denuded of its bark, and for engraving purposes is sawed across the grain, squared, and planed to a true surface on each face. It is seldom obtained in pieces six inches square, although we have seen one specimen perfectly sound, and of excellent quality. which squared to seven-and-one-eighth inches. Most blocks, however, of such dimensions on which engravings are cut, are composed of from three to eight pieces, joined and secured in the most exact manner. The engravings prepared for the SCIENTIFIC AMERICAN are invariably cut on box wood, and not nfrequently one of the blocks contains eight or ten pieces.

The blocks when ready for the designer or artist are exactly the thickness or hight of the ordinary type-a shade less than fifteen-sixteenths of an inch, or, more correctly, twentynine thirty-seconds of an inch. The upper surface, which receives the design, is finished very smoothly, and preparatory to receiving the drawing is coated with flake whitethat scraped from the faces of enameled cards being generally used. The artist transfers the outline of the design to the face of the block by means of a transparent paper on which the design is drawn. The drawing and shading is made by lead pencils of different qualities and a camel's hair pencil charged with sepia or India ink. When done by an artistic hand the drawings are very beautiful, presenting an elegance of appearance very difficult to reproduce on paper from the engraved block.

Although the engraver must follow the lines and shadings of the designer, the former, to be successful, must possess great skill, acquired only by practice, and use considerable judgment in carrying out the artist's ideas. The excellence of the engravings published in this journal testify to the talent of our principal artist, Mr. F. Louis Seitz, and our engraver. Mr. Richard Ten Evck.

for our columns. Our Mining, Manufacturing and Railway Items present from week to week a brief but comprehensive resumé of the events and discoveries in these departments. The list of foreign patents taken out by Americans, which is prepared for our columns weekly, and the complete official list of United States patents are of great value to the inventor, manufacturer and mechanic.

What the SCIENTIFIC AMERICAN has been the past year it will be hereafter, except that no efforts will be spared to improve in every department as opportunity offers and the progress of the times demands. Our aim is to encourage honest and persistent endeavor, to give counsel and advice where needed, to state our sincere opinion when requested, to defend the mechanic from unprincipled charlatans by exposing the fallacy of their pretensions, and to contribute, as much as lies in our power, to the assistance of inventors. The opinions of correspondents are respectfully considered, and their productions published when they possess such merit as makes them valuable to others. We shall not hesitate to expose the humbugs of pretenders, while we shall be no less earnest in the encouragement of honest seekers after truth.

### PATENTS.

The rapid increase during late years in the number of patents annually granted for new inventions, is something astonishing. Statistics in an old Patent Office Report at chine.

hand show that, during the first fifty years after the establishment of the Office, the number of patents issued for that entire period fell far below every annual issue for some years past, and a comparison of the list of claims published in the earlier numbers of the SCIENTIFIC AMERICAN, with the lengthy record which, week after week, now appear in our columns, is proof conclusive of the growth of business in this department.

The report of Secretary Browning for the year ending October 1st shows that 2,500 more applications were made this adopted and the figures or letters are sunk into the wood and year than last, and over 5,000 more than on any previous the ground is left, producing a black ground with white

The engraving is done in the same manner and with tools similar to those employed in engraving on metals. Most of it is done entirely by hand, although sectional views and

those portions which consist only of unshaded parallel lines are engraved by a simple machine called a "ruling ma-

During the progress of the work of designing and engraving, the blocks must be defended from damp atmosphere and the sun's rays. If the design is to be reproduced indefinitely it is usually considered best to make from the block one or more electrotypes, which, being of type metal coated with copper and mounted on wood, will last for years. In wood engraving the "whites" are cut away from the surface, leaving those parts which are to receive the ink and produce the impression, in relief. But occasionally the reverse course is

figures. This is a method employed for producing outline sketches at but little cost. When used in the pages of a book or newspaper the engraved blocks are placed in the form and locked with the type. Considerable experience is re quired in printing these illustrated pages. After a form, the pages of which consist wholly of type, is once secured on the bed of a press it is ready to give its impression to the paper but where the pages contain engravings they must be "worked up" with "underlays" or "overlays" until the proper effect is produced. Underlays are films of paper pasted to the bottom of the block to raise one portion of the en graving relatively higher than the others, and "overlays" are similar devices placed on the "blanket" between which and the form the sheet to be printed is passed. Although the engraver may have exercised the utmost skill, yet the proper effect of his work is brought out by the pressman. The adjustment of the illustrated forms of the SCIENTIFIC AMERICAN sometimes requires the careful and judicious labor of the pressman four or five hours.

From the foregoing it will be seen that Xylography or Wood Engraving is an art requiring talent, skill, and excellent judgment for its successful prosecution. It has attained a high degree of perfection in this country, and until some cheaper and superior method of reproducing designs is introduced, will remain an efficient means of intellectual education and amusement.

OFFICIAL REPORT OF. PATENTS AND **ULAINS** 

Issued by the United States Patent Office,

FOR THE WEEK ENDING DECEMBER 3, 1867. Reported Officially for the Scientific American

PATEN1'S ARE GRANTED FOR SEVENTEEN YEARS the following being a schedule of fees:-

On filing each Caveat..... On filing each application for a Patent, except for a design..... On issuing each original Patent.....

On	appeal to Commissioner of Patents
On	application for Reissne
On	application for Extension of Patent
	manufactor attack the second second

394

of Canada and Nova Scotia pay \$500 on application.

Pamphlets containing the Patent Laws and full particulars of the mod of applying for Letters Patent, specifying size of model required, and much other information useful to Inventors, may be had gratis by addressing MUNN & CO., Publishers of the Scientific American, New York.

••••••

\$.

-LAMP.-J. B. Alexander, Washington, D. C. 71.566.

71,566.—LAMP.—J. B. Alexander, Washington, D. C. Iclaim the single plate, A, with the turned edegs Cand C', and the bent stop plece, D, in combination with the wick tube, B, the notches, E and E', the bevelled friction collars, G and G', the axle, F, the spring, S and S', and the burner, 1, substantially as described and for the purpose set forth. Also the notches, E and E', in the edges of the wick tube, B, substantially as described and for the purpose set forth. Also the bevelled friction collars, G and G', in combination with the axle, F, the pieted and to rule purpose set torth. Also the bevelled friction collars, G and G', in combination with the axle, F, the piete, A, the wick tube, B, the spring, S and S', the notches, E and E', and the slots, K and K', when arranged together and with regard to the adjustment of wicks in ol-burning lamps.
71,567.—DIE FOR SWAGING AND FORMING BUNTER SHAPES.

-A. E. Barnard, Akron, Ohio. Iclaim the herein "escribed swages for forging bunting irons or shapes when the same are operated by a tilting or power hammer, in the manner ubstantially as set forth. substantially as set forth. 71,568.—MACHINE FOR CARVING WOOD.—August Basse

(1,005.—MACHINE FOR UARVING WOOD.—August Basse, Quincy, III. I claim conveying the motion from the tracer to the cutter by means of the slotted levers, Q3 and RI. and link, R, which may be adjusted to cut the figure carved the same hight of the pattern, or either higher or lower than the pat-tern.

tern. Also constructing the coupling, P2, with a spring to press the cutter shaft against the traverse rod, substantially as described for the purposes set forth. Also constructing the couplings, Q1 and S2, with clamping nuts, as de-scribed, so that when the tracer and cutter are set or adjusted the nuts may be clamped upon the screws to preven them from turning. 71,569.—STEAM BLOWER.—John A. Bassett and Oliver C.

71,569.—STEAM BLOWER.—John A. Bassett and Oliver C. Smith. Salem, Mass.
We claim the arrangement of the several parts herein shown and described, or their equivalents, whereby is produced a blast of commingled sir and steam, the air being previously compressed by the fans, C, and injected by the steam jets, D, the whole operating together in the manner and for the purpose as herein described and set forth.
71,570.—WASHING MACHINE.—Mikel Beck, Lake View, III. claim the gran; consisting of the grooved plate, A, pin or shat, B, provided with plate, b, aud rollers, d d, in combination with the lid or cover, F, of the box, the whole arranged and operating substantially as herein set forth.
71,571.—Oven South Distribution with the above-described gear, substantially as set forth.
71,571.—Oven For Cooling Window GLASS.—Desire Bievez, Haine St. Pierre, Belgium.

Haine St. Pierre, Belgium. I claim t e lifting frames, constructed, arranged and operating substan-tially as and for the purpose herein specified. Also the movable longitudinal bars for moving the glass sheets or plates along, substantially as herein set forth in combination with the lifting frames. Also the grooved oven bed for the reception of the transverse bars of the lifting frame and the longitudinal moving bars, substantially as herein specified. ng

specified. 71,572.—CORN PLANTER.—Orson Billings Lagrange, Ohio, assignor to himself, Russell H. Pentield and Homer Penfield. I claim the blade, A, with its flanges, a, in combination with the blade, B, having flanges, f, and spring, D, substantially as described and set forth. 71,573.—WIRE FIGURE.—Wannibald R. Boerner, Chicago,

8th. Forming the side braces, m m' or H' H', with a hook or shoulder at ither or both ends, substantially as shown in Figs. 467, Plate II, for the pur-71,577.—HAY RAKER OR LOADER.—William F. Brown

71,074.—HAY KAKER OR LOADEK.— william r. Drown, Washington, D.C., and J. Nottinzham Smith, Jersey City, N. J. We claim the conveying passage inclosed between the slats, L and II, and narrowing in the upper portion thereof in combination with the gather-ing rake teeth, G G, and the clevating teeth, H H, revolving with the driving wheels whether the under slats, I I, are fixed or revolve in that portion en-circling the axls, substantially as and for the purpose herein specified. 71,578.—GLASS MAKER'S POT.—W. H. Capewell, Westville, N. J.

N.J. Iclaim inclosing the waist, a, and bottom of the pot, A, within a cup, B, then constructed and arranged as and for the purpose herein specified and escribed.

71,579.-HORSE RAKE-Samuel Carpenter, Brookfield, Ill Isanz - Januar - Januar Ostinuer Ostpenter, Brookfield, I claim the combination of the bars. A B, uprights, a, teeth, F, arms, C and connecting bars, D D, provided with a series of holes, e, all arrang and operating substantially in the manner and for the parposes specified a set forth. ified an set forth. 71,580.—BUFFER AND DRAW BAR FOR RAILROAD CARS.-

(1,380.— DUFFER AND DRAW DAW FOR For A summer Edward L. Camp, Patterson, Pa. I claim the combination of the yielding bumpers, D.D. with the sliding rods, A.A., when said rods are connected by the plates, C.C. and employed in connection with the plates, F.F., and bols or draw bars, B.E., and adjusted within the car frame, and arranged to operate substantially as and for the 71,581.—CULTIVATOR TEETH.—Norman Chappell (assignor

(1,581.—CULTIVATOR 'IEETH.—NOTMAN Chappell (assignor to Henry E. Chappell). Lima, N.Y.
 I claim, 1st. The arrangement in cultivator teeth of the plate, P, and shares, w. substantially in the manner and for the purposes herein shown and described.
 2d. The combination of the shares, w. and separatars, s, substantially in the manner herein described and for the purposes set forth...
 71,582.—Cow-MILKING MACHINE.—Isaac Cook, Phi adelphia, Pa.

71,032.—UOW MILLKING INACHINE.—ISBUE COOL, I in Marry Pa. Fa. I claim, jst. An air pump so combined with a milking machine that the milk will be drawn into the receiver or bucket without passing into or through the said pump. 2d. Giving a raising and lowering motion to the teat cups while milking, substantially for the purpose shown. 3d. A stop cock so combined with a cow milker and so arranged relative to the teat cups that the operation of milking may be discontinued on all the teats at one and the same time. 4th, Berelling or thinning the upper ends of the teat cups either inside or outside, as shown and described. 71,583.—ROOF TILE.—William Cranage, Cleveland, Ohio. I claim tiles constructed with offsets, B C, at the sides and ends forming

I claim tiles constructed with offsets, B C, at the sides and ends forming rabbeting joints in laying said tile as specified, being a new article of manu facture.

Iacture. 71,584.—EYE GLASS.—J. mes J. Crispin, Providence, R. I. I claim the combination of a clasp, C, spring, A, and frame, B, substan-tially as described. 2d. Also the combination of the spring, A, spiral spring, E, and frame, B, substantially as described.

21. Also use contoination of the sping, it opting, it opting, it is a described.
71,585.—PAINT.—Hiram Curtis, New York city, assignor to Edward P. Curtis and Stephen D. Law.
I claim, 1st, Subjecting marble dust or finely pulverized marble, when used in the composition or manufacture of paint and for similar purposes to the action of water, substantially as and for the purposes set forth.
24, The use of marble dust when so treated or prepared in the manufacture of kalsomine or covering for walls, cellings, etc.
71,586.—DEVICE FOR GRINDING CUTLERY.—Jonas P. Curtiss, New York City, and the set of the purpose in the manufacture of the purpose.

New Britain, Conn. I claim a device for forming and finishing the edges of knives, etc., sub-I Claim a device for fo stantially as described.

stantially as described. 71,587.—BUILDING.—William Damerel, Brooklyn, N. Y. Iclaim, 1st, The combination in a face wall, of a lap joint, with bevelled articulations, substantially as described. 2d, In a face wall the combination with the bevelled joint at the top of flange, c, of the rounded joint on the outer side of the wall, substantially as shown.

shown. 3d, The combination with the bevelled joint on the top of flange, c. of the square outer joint shown on the upper block in Fig. 2, substantially as de-

scribed. 71.588.—Scales.—John C. Dell, Philadelphia, Pa.

71,588.—SCALES.—John C. Dell. Philadelphia, Pa. I claim a graduated beam. B. connected to levers supporting a platform. L, in combination with a lever, F, which supports a "scoop," N, and which is connected to the beam, B, the whole being constructed and operating sub-stantially as and for the purpose desorbed.
71,589.—ROTATING-TOOTH CULTIVATOR.—Jay Densmore, Holley, N. Y. assignor to L. A. Densmore and Hiram Curtis. I claim, ist. A rotating cultivator tooth consisting of any number of teeth attached to a hub or common center around which they are free to revolve and set at an angle to the draft, substantially as described.
2d, The combination and arrangement with a rotating-cultivator tooth of the standard, S, the one, P, the bush, o, the washer, i, and the keys, I and n. Substantially as set forth and described.
3d. The combination and arrangement with a rotating-cooth cultivator to the frame, B, the shaft, G, the cranks, P, the wheels, A A, the lever, L, the pin. 3, the cross bar, N, and the holes, 44 44 44, substantially as set forth and described.
4th, The combination and arrangement with a rotating-tooth cultivator of the frame, M, the guides, K and L, the pin. the holes. 22 22 2. the driverof the population.

and described. 4th, The combination and arrangement with a rotating-tooth cultivator of the pole, M, the guides, K and I, the pin, t, the holes, 22222, the driver's seat, C, and the spring, F, substantially as set forth and described. 71,590.—COMDUCIOR'S TICKET BOOK.—Rudolph de Roode,

(1)300.—CONDUCTORS FIGHT.
Lexington, Ky.
I claim, 1st, A conductor's ticket book provided with two series of leaves and corresponding indexes for the places of departure and destination respectively, substantially as set forth.
20, A passenger's ticket having a place of money so secured within it as to be removable only by the destruction of the ticket, substantially as and for the purpose set forth.

the purpose set forth. 71,591.—CAR BRAKE.—William H. Dunham and James Wid-

71.592.—LOADING ORDNANCE.—James B. Eads, St. Louis, Mo. Iclaim, ist, The combination of a 'gun carriage, A C, with a shot lifter, composed of one or more steam cylinders, and a shot platform, E, the whole to be operated and employed in the manner shown and described. 24, Also the shot platform when composed of a fixed bed pleece, E, and a hinged or tipping piece, EI, for the purpose of disengaging the shot from the platform, in the manner shown and described. 71,593.—MELODEON.—Kaspar Ebermeyr, Ellwangen, Ger-many, assignor to Max Riederer, New York city. Iclaim so combining the keys, the bellows, and reeds or pipes of a musical wind instrument that by the a ct of depressing the keys the appropriate bel-lows are put in operation and the required wind is created to produce the sound of the appropriate reeds or pipes. substantially as shown and de-scribed.

71,594.—Mode of Attaching Handles to Cross-cut Saws.

- 1,00 z. — MODE OF ATTACHING HANDLES TO CROSS-CUT SAWS. — J. E. Emerson, Trenton, N. J. I claim the use of a wedge-shaped'or wedging bolt for securing a removable and replaceable handle to a sawso that it will not only hold laterally but force the saw endwise a gainst abearing to give it an end support, substan-tially as described. 71,595.—DRAFTING INSTRUMENT.—Thomas Evans, Newark,

N. J. I claim, 1st. The combination of the scale rules, b and g ith the square, a, made adjustable thereon, substantially as set forth. 2d, The arm, c. in combination with the slotted straight edge, b, each being provided with a point, di, and made adjustable with relation to each other, substantially as and for the purpose set forth.

71,603.—SASH STOP.—Joel G. Garretson and Franklin D. Clark, Buffalo, N.Y. We claim the eccentric segments, D E, geared together, and self-operating, by means of the weighted portion, e, and lever, F, arranged and operating substantially as and for the purpose set forth. 71,604.—FEED WATER HEATERS FOR LOCOMOTIVES.—Benj.

Garvin and R.J. Petitlone, Oshkosh, Wis. Barvin the combination of the pipes, ED and F F F, etc., steam cham-bers. B C, arranged inside of a smoke stack and over the collar, H, substan-ially as and for the purpose herein specified.

ially as and for the purpose herein specified. 71,605.—Appara'rus for Forming Threads on Sheet Met-

71,605.—APPARATUS FOR FORMING THREADS ON SHEET MET-AL CAPE.-William T. Gillinder (assignor to himself and Edwin Bennett), Philadelphia, Pa. 1 claim the apparatus herein described for swaging screw threads on sheet metal cape, substantially as set forth. 71,606.—GRINDING MILL.—Thomas Gray (assignor to himself and Henry Lapp). Clarence, N.Y. I claim the corrugated plate, C, attached to the sliding journal bearings, cl., and adjusted by means of the set screws, d d' and F, for the purpose and substantially as herein described. PLOW.—Samuel G. Hadley, Cape Vincent, N.Y., assignor to himself, James C. Owen and A. D. Shaw.

71,007.—RALROAD SNOW PLOW.—Samuel G. Hadley, Cape Vincent, N. Y., assignor to himself, James C. Owen and A. D. Shaw.
I claim, 1st, A snow plow, having the two spirally inclined chutes. C, the spirally inclined division, E, and sides, D, when constructed and arranged for joint operation, as herein described.
2d, The construction and arrangement of the plow proper upon a secondarry frame, in such a manner that the plow may be adjusted at varying inclinations, substantially as shown and described.
71,608.—GRU ING MACHINE.—Daniel I. Hall, Dowagiac, Mich

Mich. I claim the frame, A, the uprights, B B, the cross-piece, C, and the shaft, I, with its spool and lever handle, with the chains, F and G, arranged and used as and for the purpose set forth. 71,609.—MACHINE FOR DRESSING THE FRAMES OF SLATES.—

71,609.—MACHINE FOR DRESSING THE FRAMES OF SLATES.— Henry W.Harper, Berlinsville, Pa. I claim the combination of the planing wheel, F, cutter wheel, G, finishing wheel, H, and guide plate, K, the whele being constructed and arranged for joint action on the slate frame, substantially as set forth. 71,610.—DEVICE FOR ARRANGING TYPE IN ROWS.—John M.

Harper (assignor to himself and A. Corey), Philadelphia, Pa. I claim the within described grooves for receiving the type, and the sliding blocks, y. in combination with the eccentric roller, D, and the spouts, E, or their equivalents, the whole being arranged and operating substantially as and for the purpose herein set forth. 71,611.—FOLDING STEPS.—Benj. J. Harrison and Jas. Con-dia New York city

die, New York city. We claim the folding steps constructed in the manner and for the purposes 71,612.—MACHINE FOR MIXING AND FEEDING WHITE LEAD.

(1,612.—MACHINE FOR MIXING AND FEEDING WHITE LEAD. John Haslet, Jr., Alleghany City, Pa., assignor to himself, George W. Fahnestock and J. L. Schwartz.
I claim, ist, The mixer, consisting of the tank, C, the water pipe, K, the discharge oppe, V, with its gaged cock, L: the revolving arms, G G, having the perpendicular blades, H H H H H, etc., and the shaft, E, all construct ed substantially as and for the purpose set forth.
2d, Combining with the mixer the feeder, having the revolving arms, P P, and blades, R R, shaft, S, the stationary blades, O O O, and the gage-cock, L', constructed and operated substantially as and for the purpose set forth.
71,613.—ELASTIC CARRIAGE CURTAIN KNOB.—William H. Hawkins, Cheveland, O.

Hawkins, Cleveland, O. Hawkins, Cleveland, O. I claim the adjustable plates A B, and rubber springs, C, or their equiva-ents as arranged in combination with the curtain, G, for the purpose and in

the manner set forth. 71,914.—HEAD BLOCKS FOR SAW MILLS.—Jonathan P. Havnes. 71,914.—HEAD BLOCKS FOR SAW MILLS.—Jonathan P.Haynes, Bedford, assignor to himself and Samuel C. Forsaith, Manchester, N. H. I claim, ist, The arrangement of the ratchet bar, P. and finger, k, in con-nection with and for operating the knee, D, all constructed and operating substantially as described and specified.
2d, The arrangement of the tape measure, 'm, index finger, o, and spring, n mounted on the shafts, O and N. for registering the set of the log, all con-structed and operating substantially as described and specified.
3d, The arrangement of the eccentric handle, d, arm, b, shaft c, and the pawls, i and k, for disconnecting the traversing gear, so that the knees, D, are free to be moved in either direction, all constructed and operating sub-stantially as described and specified.
71,615.—AUTOMATIC CLEATE FOR SAIL BOATS.—Lysander Hill, lexandria, Va.

71,615.—AUTOMATIC CLEATS FOR SAIL BOATS.—Lysander Hill, Alexandria, Va.
I clain the combination of the pendulum, P, sliding gage. R, chains, I I, or their equivalents, levers, L L or their equivalents, spring stops, S S, and cleats, C (c, snbstantially as and for the purp sees set forth.
71,616.—DOOR SPRING.—LOUIS Hillebrand (assignor to him-seth, C Liebrich and D. Wolf), Philadelphia, Pa.
I claim the wire spring, H, colled round a rod secured to the frame of the door, and terminating in the arm, i, bearing sgainst the door, when the cen-ter of the coll is in line with the hinzes, all slubtantially as set forth.
71,617.—GAS AND OTHER RETORTS.—James John Holden and Sealy James Best, London, Eng.
We claim the employment of a chamber at the mouth of retorts, so dis-posed as to establish communication between two, three, or more retorta-such chamber having a door, by opening which access is afforded to such two, three, or more retorts at the same time, substantially as described.
71,618.—STRAM SLIDE VALVE.—Brice W. Hudson, Allen-town, Pa.

AND A CONTRACT OF A REATING PETROLEUM TO REMOVE THE MORE VOLATLE PORTIONS.—Fleury Huot (assignor to himself and John Rogers). New York city. I claim subjecting petroleum and other oils to the action of air, whilesuch oil is in a finely comminuted or atomic condition, as and for the purposes set. byth.

71,620.—Mode of Converting Articles of iron Into

71,620.—MODE OF CONVERTING ARTICLES OF INON INTO STEEL.-Richard A. Jackson, La renceville, PA. I claim the use of the ingredients herein named, when compounded and used in the manner and in about the proportions herein described, and for the purpose set forth. 71,621.—CHAIK HOLDERS FOR BILLIARD CUES.—James Jen-kinson (assignor to Daniel D. Winanth. Brooklyn, N. Y. I claim, ist, A chalk holder formed substantially as set forth, for chalking billard cues and similar articles, when pressed against the chalk in said holder, assignor to the substantially as set forth, for chalking billard cues and similar articles.

billiard cues and similar articles, when prosets a section of the holder, as specified. 2d, The rod, d. and spiral, in combination with the chalk holder, for the purposes set forth. Sd, Forming the chalk holder, b, with a screw ring, c, to secure the chalk set forth.

34, Forming the chalk holder, b, with a screw ring, c, to secure the chalk and guide the cue, as set forth. 71,622. — FAUCERT ATTACHMENT.—Geo. Johnson and Wm. H. Milliken, San Francisco, Cal. We claim the fau cet. A. in combination with the supplemental pipe, B, the plates, b, and washer, D, all connected and arranged substantially as de-scribed and for the purpose set forth. 71,623. — CULTIVATOR.—J. P. Johnson, Macon, Ill. I claim, 1st, The attachment of the forked plow beams, F F, to pendants, b, by means of loose joints, c, and the employment in combination there-with of the standards, G G, and diagonal braces, G'G', steps, g, g, and driv-c's seat, D, arranged and operating substantially as described. 2d, In combination with plow beams, F, which are attached by loose con-nections at their for ward ends, and sustained in position by diagonal braces, G'G', and standards, G, G, the employment of suspending chains and stir-rues for enabling the driver to raise and lowers the plows, substantially as described.

71,624.—ELECTRIC CLOCK—Samuel A. Kennedy, Attleboro',

l claim the blade, A, with its flanges, a, in combination with the blade, B,	2d. The arm, c, in combination with the slotted straight edge, b, each	71,624.—ELECTRIC CLOCK—Samuel A. Kennedy, Attleboro',
having flanges, f, and spring, D, substantially as described and set forth.	being provided with a point, d i, and made adj usable with reletion to each	and S. W. Holt and Joseph Gerlach, Philadelphia, Pa.
71.573WIRE FIGUREWannibald R. Boerner, Chicago,	other, substantially as and for the purpose set forth.	We claim, 1st, The combination and arrangement of two or more galvano-
Ill., assignor to himself and Carl R. Boerner.	71,596.—CAR REPLACER.—B. W. Felton, Roxbury, Mass.	meters, with two or more polarize d steel bars, combined with the pendulum, and arranged either above or below the center of motion, substantially as
I claim, 1st, A wire figure composed of the removable waist and lower	I claim my improvement or duplex car replacer, that is, as made with the	described and for the purpose set forth.
part without a central support or pedestal, substantially as and for the pur- pose set forth.	two triangular projections, A B, and channels, a a, arranged on opposite	2d, Producing a double automatic circuit, by means of the combination of
<sup>2</sup> 2d. The removable waist, D, provided with the wire, A, in combination	sides of the plate and with respect to one another, substantially as set forth.	the pendulum, H, with the sliding bar, L, arranged and operating in relation
with the lower part, F, provided with the strong metallic hoops, B and E,		to the electric wires, p and p1, which project to the surface of the projec- tions, o, and 01, of the bridge, K, substantially as described and for the pur
as and for the purposes specified.	Ohio. I claim the roofing compound consisting of the above-named ingredients,	pose specified.
71,574.—CARRIAGE SPRING.—Priseus E. Bomboy, Espy, Pa.	substantially as described.	3d, The combination and arrangement of the electric wires with the bat-
I claim, in the construction of springs for carriages and other like purposes, the combination of the spiral springs, B, with the flat springs, C, one end of the	71,598.—RAILROAD JACK.—Alfred D. Fox, Oil City, Pa.	teries, the galvanometers, S and S1, the sliding bar or circuit changer. L, and the bridge, K, so as to produce a double-acting circuit by means of the mo
latter being connected to the axle tree, the other to the shatt, substantially	I claim the combination with the lifting sc w carrying the swivelling	tions of the pendulum, substantially as described.
as and for the purpose described.	hook which grasps the rail from beneath, of the sut or box mounted on the	4th, The combination of the ratchet wheel, E, with the pendulum, H, by
71,575.—Horse HAY FORK.—Lester L. Bond, Chicago, Ill.	independent legs, when the several parts are constructed and arranged for	means of the lever, F, forked bar, G, and pawl, I, arranged and operating in
I claim the prongs, E, pivoted to the bar, B, and connected by links, K, to	joint operation as and for the purpose described. 71,599.—DEVICE FOR SMOOTHING CLOTH.—Christopher L.	relation to each other, substantially as described, and for the purpose speci- fied.
the bar. A, in combination with the lever, D, pivoted to the bar, A, connected by link, c, to the bar, B, when said parts are arranged for joint operation.		5th, The combination of the ratchet wheel shaft, c, with the shaft, a, by
substantially as herein described.	ville. Conn.	means of the wheels, C and D, and pinions, v and v1, substantially as repre
71.576.—RUNNER FOR WHEELED VEHICLES.—Ferdinand T.	I claim the movable bearing bars, o, for the roller, p, applied substantially	6th The combination of the set screw, j, with the forked bar, G, and paw
L. Boyle, New York city.	as specified, in combination with the main cylinder, b, and heated cylinder,	I. substantially as and for the purpose set forth.
I claim, 1st, Connecting a runner to the wheel of any vehicle by means of	e, as and for the purposes set forth. 71,600.—INSTRUMENT FOR CUTTING THE TIP FROM CIGARS	71,625.—SAW.—John L. Krauser, Tylersburg, Pa, assignor
a central clamp or fastening embracing the bottom of the wheel and per- pendicular under the center of the wheel or its axle and of a front and rear		to J. E.E merson. Trenton. N. J.
brace located substantially as described extending from the runner to the		I claim, 1st, Making the tongued and grooved teeth thicker than the saw
wheel and inclined inward toward the axle, substantially as and for the pur-	structed substantially as described, one or more conical openings, f and g,	plate, as and for the purpose described. 2d, The devices, or their substantial equivalents, for holding the teeth
poses set forth.	knife, B, and operating lever, D, all being arranged and operating substan- i tially as set forth.	against their in ward thrust, constructed substantially as described.
2d. In combination with such a runner so constructed the arrangement of the flexible chain, d, and tightening screw, f, and of the movable braces, g g,	2d. The combination of the above with the receiver, h.	3d, The tongues and grooves on and in the edges of the teeth and saw plate,
and brace rod, o, either separately or in combination for binding and holding		when the grooves are made smaller than the tongues, by hammering, press-
the wheel securely to the runner, for the purposes set forth.	land Obio	ing, or otherwise, so that the sides of the grooves form a spring to clasp or gripe the tongue sufficiently tight to firmly hold the teeth in the saw when
3d, In combination with such runner the construction and arrangement of the binged brace, g, and brace rod, j', and chain clamps, as shown in Figs. 18	I claim, 1st, Indicating automatically the arrival and departure of railroad	in motion, without the aid of any other fastening, substantially as de-
and 19. substantially as and for the purposes set forth.	trains, steamships, stages, etc., over or along the line or direction of said	scribed.
4th, in combination with such a runner the arrangement of the fixed	carriers, mapped out, showing the position of stations on the route, for the purpose substantially as set forth.	71,626.—GAME.—Geo. Krotzinger, New York city.
clamps and braces, B B1 B2, Plate II, and the cross pieces, E, for securing the wheel and runner together.	<sup>2</sup> 2d, The indicators, K J, provided with curved arms, M, in combination	I claim the above described construction and arrangement of parts, con-
5th. In combination with such runner the arrangement of the adjustable	with the endless cord, G, in the manner as and for the purpose specified.	stituting a new game for players, substantially as and for the purpose set forth.
bed plate or bolster. D. or its equivalent, to adapt the length of the front	3d, The application of the mechanical movements, when so arranged, in combination with the indicator. J', and operated by the same, as to signal by	71.627.—Door Gong.—Daniel Liebrich, Philadelphia, Pa.
and rear braces to wheels of different diameters, for the purposes set forth.	bells the arrival or departure of railroad trains, in the manner substantially	I claim, 1st, The angular plate, C, hammer, D, trip lever, E, spiral spring
6th, The construction of the bed plate, K, for taking the wheel, having a surface formed of a single concave or by the intersection of two concaves as	as set forth.	F, and the stud. c, when combined and arranged as shown and described.
described so as to secure two or more distinct and independent points of	71,602.—STOVEPIPE THIMBLE.—JOS. P. Gallagher, St. Louis,	2d, The hammer, D, trip lever, E, and the pin, g, as shown and described.
bearing or contact for the wheels, for the purposes set forth.	Mo.	3d, The hammer, D, trip lever, E, pin, g, and the spiral spring, F, as shown and described.
7th, In combination with such a runner the use and arrangement of the races, 1 m m', for connecting the runner and axle to protect the runner	I claim the thimble plate, B, provided with registers, b, in combination with theself acting stopper plate, B' L, when the latter is arranged so as to	71.623.—DEVICE FOR HOISTING HOGS IN SLAUGHTER HOUSES.
against side thrust or strain.	be operated substantially in the manner as herein shown and described.	James K. Martin, Chicago, Ill.

I claim the concave-shaped clutch, E, as described, suspended on chains or bars, as epecified, in combination with bar, A, and its appendages (roller, handle and eyeiet), the whole constructed and operating substantially as herein described and specified. 71,629.—BURNING FLUID.—Thomas Martin and J. G. Evans,

<sup>4</sup>Muscatine, Iowa. We claim a burning fluid composed of the ingredients and combined in the roportions herein specified. 61,630.-VENTILATING COWL.-Benj F. Miller, New York

city. I claim. 1st, The curred airpassage, c, extending from the trunk, b, to the mouth of the ventilator, as and for the purposes set forth. 2d, The inclined plate, t, and plate, g, in combination with the openings, 2 and 3, for receiving and discusring water that may enter the ventilator, as set forth. 3d, The opening, 4, at the lower end of the curved plate, e, for the purposes Sd, The opening, 4, at the lower end of the curved plate, e, for the purpose and asset forth.

and asset forth. 4th, The finance plates, 5, upon the plates, d, extending from the plate, f, to direct moist ure out through the opening, 4, as specified. 5th, The perforated doors, h, in combination with ventilator, formed with the curved air passage, c, and flaring mouth, as and for the purposes set forth. 71,631.—CLOCK CASE.—Deitz Monnin, Paris, France.

L'élaim a cast metal clock case, having its front, sides, base, top and dial ast in one piece, as set forth. 1,632.— CONSTRUCTION OF CORRUGATED SHEET METAL cast in or 71,632.-

71,632.— CONSTRUCTION OF CORRUGATED SHEET METAL <sup>B</sup>OILERS.—Geo. R. Moore, Lyons, Lowa.
I claim the lougitudinal braces, B B B B, or their mechanical equivalent, in the form of longitudinal bolts or bars, substantially in the manner and for the purposes herein set forth.
71,633.—CARTHIDGE BOX.—Albert Newcomb and Benj. Lyon (assignors to themselves and Samuel W. Porter). Springfield, Mass. We claim a cartridge box, having an elastic bed or support in the bottom of the chamber, b, upon which the cartridge may rest while in place, substan-tially as herein described and for the purposes specified.
Y1,634.—SPRING BED BOTTOM.—Bartolomeus J. Oleff, Mil-munute Wis

1,003.—NFINITY LEW Location walke, Wis, lelaim a bed bottom made crowning, with slats, C and D, springs B, and ooks, E, in combination, substantially as and for the purpose described. Also, hooks, E, with its nut, G, in combination with the spring, B, and slat, , connected thereto for the purpose of tightening the slat and spring, as de-

Also, how, i.e., the purpose of tightening are service. C, connected thereto for the purpose of tightening are service. Also, the arrangement of the inside longitudinal slats, C, in pairs, connected to springs, B, with the two outside slats single, with their connections, as described. BARRED CLIP — John H. Parsons, Quincy, Mich.

I claim, ist, The plate, C, provided with the slots, K did Constructed as de-scribed, in combination with the clip, A, having the holes, h h, all arranged substantially as described, and for the purposes set forth. 2d, The combination of the clasps, T or H, plate, C, clip, A, and guides, y y, substantially as also and escribed.

71.636.

11,636.—FASTENING FOR GATES AND BARN DOORS.—Ezekiel Pea, Mechanicsburg, III. I claim this combination of latch, B, spring, C, and lever, A, applied to gate and door fastenings, as described.

-BURGLAR ALARM AND LOCK APPARATUS.-Charles 71.637

Fate and door rastenings, as described.
71,637.—BURGLAR ALARM AND LOCK APPARATUS.—Charles E. Pierce, New York city.
I claim, 1st, The combination of the bolts shown in figs. 5 and 6, with the parts 5a, 5b and 6a, operating to lock a window, in the manner shown.
2d, The parts represented on figs. 14, 14b and 14c, or their equivalent, operating as described and for the purposes set forth.
3d, Inc ombination with the elements of the preceding claim, I claim the lever, 0, operating as described.
4th, In combination with the alarm mechanism, I claim the levers for increasing the length of movement, and the rollers, all combined as and for the purposes set forth.
5th, The center wheel, M, on figs. 1 and 2, made up of parts, MI and M2, for purposes set forth.
5th, The center wheel, M, on figs. 1 and 2, made up of parts, MI and M2, for or gate, at the same time that it operates the alarm mechanism, as described and for purposes set forth.
7th, In combination with the elements of the claim preceding, I claim the plates, J and H, as and for the purposes set forth.
7th, In combination with the parts claimed in the second and third claims, I claim the dial plate with openings, as and for the purposes set forth.
7th, In combination with the parts claimed in the second and third claims, I claim the dial plate with openings, as and for the purposes set forth.
7th, 638.—MECHANISM FOR FEEDING SCREW BLANKS.—Elijahr
8. Pierce, Hartford, Conn.

71,638.—MECHANISM FOR FEEDING SCREW BLANKS.—Elijah S. Pierce, Hartford, Conn.
Iclaim, ist, The combination of the cams, M and N, the levers, B C D and G, the rocking shafts, E and R, the connecting rod, F, the spindle, H, the conveying arm, J, the rod, P, the arm, Q, the rocking piece, L, the feeding irough, O, or their mechanical equivalents, the whole constituting a feeding and conveying mechanism, substantially as herein set forth.
2d, The combination of the conveying arm, J, the rod, P, the arm, Q, and the feeding trouch, O, operating substantially as herein described and for the parpose specified.
3d, The conveying arm, J, the rod, P, and the arm, Q, constructed and op-erating substantially as described.
71,639.—ADJUSTABLE TUMBLERS FOR PERMUTATION LOCKS. —Oliver E. Pillard (assignut to Errederic H, North) New Britan (conv (converted) (assignut to Errederic H, North) New Britan (conv

Series and State of the series of the series

I claim the circular tumbler, d e, formed of two parts hinged together, in oublination with the disk, b, and with mechanism substantially as specified, or drawing the parts of the tumbler together and clamping said disk, as set

71,641.-BUTTON.-H. Prouhet, St. Louis, Mo.

71,641.—BUTTON.—H. Prouhet, St. Louis, Mo. I claim the disk, A', and the locking plate, a2, when combined and arranged substantially as described and set forth.
71,642.—Snow PLOW.—Samuel Richards, Philadelphia, Pa. I claim, 1st, Combining with an ordinary eightwheel flat car or car bot-tom, the removable front plane, F, and the removable inclined top place, F', 2d. Combining with an ordinary eightwheel flat car or car botom, the re-movable front plane, F, the removable inclined top place, F', and the upper wedge block, G, or their equivalents.
71,643.—SALT BOTTLE OR CASTER.—George B. Richardson, Boston, Mass., assignor to Thos. T. Sanborn and Wm. M. Cobb.
I claim, the movable puiverizer, B, provided with points or projections, in combination with a receptacle, A. constructed and operating substantially in the manner and for the purpose set forth. Also, in combination with the above, the piece, e, of cork, or its equiva-lent, placed at the bottom of the buttle, A, for the purpose described.
71,644.—JA ws FOR STEEL TRAP.—William Richter (assignor

71,644.-JAWS FOR STEEL TRAP.-William Richter (assignor

to S. D. Newbro), Lansing, Mich. I claim the employment of the clutches, of the particular form and shape specified, constructed and attached to or near the external edges of the jaw of steel trups, substantially as above described and for the purpose set forth 71,645.—CHURN.—F. W. Robbins, Salem, Ohio. I claim a churn dasher when constructed with a spiral beater, p, continu-ous or in sections, in the manner substantially as set forth.

ous or in sections, in the manner substantially as set forth. 71,646.—LASTING SHOES.—Christopher Robinson and Wm. H. Lovejoy, Lynn, Mass. We claim the improved mode of connecting the upper to the insole, viz., by the two ranges of sewing, one of which is carried through the other and the upper, and the other turough the insole alone, as set forth. 71,647.—MACHINE FOR STRETCHING CLOTH.—Henry P.Roche,

(1), 647. — MACHINE FOR STRETCHING CLOTH. — Henry P. NOCHE, Uttea, N. Y.
I claim, 1st, The combination of the roller, F4, with the supporting sockets, F5 and F5, and eccenric sleeve for disconnecting the socket from its driving mechanism, as and for the purposes described.
2d, In combination with the above, the spreading roller, H, constructed and operating as and for the purposes set forth.
3d, The combination of roller, F4, sockets, F3 and F5, and roller, H, con-structed as described, with friction bars, B B, substantially as and for the purposes set forth.
4th, In combination with the above the bath, A, as and for the purposes set forth.

71,654.—BED BOTTOM.—Charles E. Simmons and Homer

Cook, Waukegan, III, We claim the combination of braces, D D D'D' and F F, hinged to the up-der frame, B, and to the plates, f f, with the pivoting plates, C C, arranged and operating as described. 71,655. — Twink HOLDER.—R. L. Smith, Wolcottville, Conn. I claim the loop or ring with the upper part of the twine holder, for the purposes and as specified. 71.656. — WASHING MACHINE.—Thomas Smith, N. Y. city.

11,000. — WASHING MACHINE. — Thomas Smith, N. Y. city. I claim the circular flexible and spinning washboard, in combination with a series of rotat ng or vibrating extensible arms and clamps, or their equiva-lents, carrying the fabrics to be washed, all operating substantially in the manner and to the effects described. 71,657. — APPARATUS FOR GENERATING OXYGEN GAS.—Benj. R. Smithson, New York city, assignor to himself and Samuel West, Bos-ton Mass. 1 claim the within described apparatus for generative was

ton Mass. 1 claim the within described apparatus for generating oxygen gas, con-structed and operating substantially as set forth. 71,658.—SHOEMAKER'S LAMP.—John M. Sporer, Philadel-

Bit noted and operating substantiative as set forta.
M. Sporer, Philadel-phia, Pa.
Claim the combination and arrangement of the cylinder, B, trough, D, curved arms, E E', and the steady rests, b b', as shown and desortbed.
71,659.—GRATE FOR STOVES AND OTHER HEATERS.—Samuel B. Stewart, Brush Valley, Pa.
I claim, 1st, A gate swinging horizontally and communicating successively with two or more separate fluces, substantially in the manner described, for the purpose of warming different rooms in succession by a single fire.
2d, A revolving grate divided into compartments, each communicating successively min two or more separate fluces in the manner described.
3d, The combination, substantially in the manner described, of a revolving grate, divided into compartments, each communicating stread with an independent flue, substantially in the manner described.
3d, The combination, substantially in the manner described, of a revolving grate, divided into compartments by vertical radial partitions, and revolving grate, divided into compartments compartments, each communicating stread with an independent flue, substantially in the manner described, of a revolving grate, divided into compartments by enditions, and revolving grate, divided into compartments, each communications, and revolving grate, divided into compartments, each communication, and the asset stread, of a revolving grate, divided into compartments, each communication, and the asset seach communication, substantially in the manner described, of a revolving grate, divided into compartments by each communication, and the combination, substantially in the manner described, of a revolving with a fine having provide of a polying the hat a successively to each, or simultaneously to all, as set forth.
3th, the combination, substantially in the manner described, with a revolving with the intermetion of the purpose of applying the hate successively to each, or simultaneously to all, as se

71,660.—GRAIN BINDER.—Ole O, Storle, Norway, Wis, assignor to himself and Isaac N. Mason, Milwaukee, Wis.
Iclaur, Ist, Rake, B, endless Chain, C. spur wheels, D and D', connecting rod, E, loose wheel, F, socket, G, and silding way, H, in combination substantially as described.
2d, Compresser, c, binding cord, l, crank, d, and wheel, S, in combination, when operated substantially as an for the purpose described.
3d, Wabbling wheel, U, pulleys, V, and nippers, X, in combination, operate gubtantially as and for the purpose described.
4th, Chutch, M, spring, P, lever, Q, and wheel, S, in combination substantially as described.
5th, Clutch, M, pinion, R, wheel, S, wheel, T, and cylinder, W, operating in combination, substantially as described.
6th, Slotted wheel, Y. in combina ion with compresser, c, and nippers, X, substantially as and for the purpose described.
7th, Slotted wheel, Y, knife, Z, and spring, a, in combination substantially as described.

-HORSE HAY FORK.-H. C. Stouffer, John Heaton 71.661.-

it can be opened and closed at pleasure, in the manner and for the purpose specified. 71,685.—TRUCK.—Wm. P. F. Beggs, Philadelph a, Pa. I claim, Ist, Connecting the front end of a truck platform. A, with the plat-form, H, of the front running gear, by means of two or more crane-neck bars, I, substantially as herein shown and described. 24, The front axle, D, fifth-wheel, F, kingbolt, G, and front platform, H, in combination with the crane-neck bars, I, main truck platform, A, and described. 3d, The crane-neck bars, I, when arranged as de cribed, to connect the main truck platform, A, with the platform, H, of the front run ing gear, and when provided with flanges a and b, by means of which it can be firmly secured to the respective platform, B, as forth. 71,686.—INK WELL.—Thomas Bell, New York city. I claim the arrangement of a projection or ridge either on the under sur-face of a sliding ink well cover or on that part of the ink well table of desk over which the cover passes when being opened, substantially as and for the purpose described.

as described.
71,661.—HORSE HAY FORK.—H. C. Stouffer, John Heaton, and Alpheus A. Bushing, Columbiana, Ohio.
We claim the curved lever, E, check rod, F, and spring, H, as arranged, in combination with the ink, D, and feet, C, in the manner as and for the purpose described.
71,662.—HAT IRONING MACHINE.—George W. Stout and John C. Richardson, Newark, N. J., assignors to themselves, James Davis, Jr., and Samuel R. Hawley.
We claim, ist. A pair of irons operating in conjunction to iron simultaneously both sides of the brim, substantially as described.
3d, The combination in the same machine of revolving irons for finishing the brim, and also upon the sides of the crown.
3d, Finishing irons operating simultaneously upon the top of the crown, both sides of the brim, and also upon the sides of the crown.
3th, The combination of the brim irons with their connecting spring, rod, and crank, substantially as and for the irons with their oriving mechanism, so that the relative positions of the irons with their oriving mechanism, so that the relative positions of the irons with their oriving mechanism, so that the relative positions of the irons may be changed, for the purpose set forth.
3th, The combination of the brim irons and the top iron with their driving mechanism, so that the relative positions of the irons may be changed, for the purpose set forth.
3th, The combination of a swinging arm which carries the side irons, with a pivoted head stock, as and for the parpose described.
3th, The combination of a swinging arm which carries the hat block, with a swinging arm which carries a mising iron.
71,663.—SIZING FOR BANK NOTE PAPER.—John M. Sturgeon, New York city.

New York ety. New York ety. I claim a sizing made from the within formula, substantially as described and combined for the purposes set forth.

71,664.—STUFFING BOK PACKING.—Charles M. Templeton

71,004.—DTUFFING DOK I ACKING.—Onaries In. Temploon, Concord, N. H. I claim the packing ring consisting of the outer parts, R R R, and the inner parts. r r, the same being arranged to break joints with each other, in common with the follower, F, all operating as and for the purpose described. 71,665.—CARBURETING APPARATUS.—Wm. Thompson and

71,665.—CARBURETING APPARATUS.—Wm. Thompson and J. E. Hall, Cleveland. Ohio.
We claim, ist, The agitator, J, constructed with an annular chamber, L, winers, M and N, and tubular arms, O, in the manner and for the purpose substantially as set forth.
2d. Perforated lining, B, top, Q, spouts or sleeves, C, and cotton, D, or its equivalent, as a rranged in combination with the float, E, and agitator, J, in the manner and for the purpose substantially as described.
3d, The float, E, agitator, J, constructed as desor bed, in combination with a carbureter, in the manner and for the purpose substantially as described.
3d, The herein described apparatus provided with a float and a revolving agitator, constructed as desor brod apparatus provided with a float and a revolving agitator, constructed as described, whereby the carbureting fluid is agitated for the purpose set torth.
71,665.—REGULATING WATCHES.—Hiram Todd, Columbus, O. Iclaim, 1st, The combination of the screw, E, sliding nut, B, link, C, and State and Stat

Jasamiro and purposes of others.—Hiram Todd, Columbus, O. 171,665.—REGULATING WATCHES.—Hiram Todd, Columbus, O. 1 claim, 1st, The combination of the screw, E, sliding nut, B, link, C, and the regulator bar, H, as shown and described ior the purpose specified.
2d, The employment of the expansion and contraction of the link, C, in combination with nut, B, and regulator bar, H, constructed to act upon the hair spring of the watch and more perfectly regulate the same, as set forth.
71,667.—COMPOSITION FOR ROOFING.—Reuben Tyler and Peter Campbell, Jr., Diana N. Y.
We claim the composition of coal or gas tar with marl and a small quantity of pulverized marble, which will harden and nake a good water-proof or fireproof roof for building purposes.
71,668.—MACHINE FOR CUTTING AND MITERING PRINTERS' RULES.—Richard Walker (assignor to himself and Joseph B. Bancroft), Ailford, Mass.
I claim, 1st, The cutter, n, attached to the adjustable head, m, in combination with the cutter, d, as described.
2d, The combination of the C:tter-holding arm, b, the connecting par, e, the:cam, h, and the spring rod, k's, substantially as and for the purpose described.

Action of the spring rod, K K, substantian, and the spring rod, K K, substantian, and the spring rod, K K, substantian, and scribed. Ath, The graduated bar, r, and gage, s, in combination with the platform. I as and for the purpose described. Bit curves — Peleg Werni and Reuben B 71.669.

as and for the purpose described. 71,669.—SAWING MACHINE.—Peleg Werni and Reuben B. De Bare (assg pors to Reuben B. De Bare), Chicago, Ill. We claim suspending the saw upon the rod, R. passing through a slid, T. which has a vertical movement upon rods, a a, attached to the vertical frame, said slide being provided with a cord, b, passing over a pulley, c, all consurated and operating in the manner as and for the purposes specified. 71,670.-CUTTER HEAD FOR MOLDINGS.-John Whitworth

395

the two exhast pipes, e c, and drawing the air through each of them, sub-stantially in the manner and for the purposes indicated. 71,678.—HEAD BLOCK FOR SAW MILLS.—Thomas C. Ball (as-signor to himself, Abijah S. Clark, and Sunner Chapman), Bellows Falls, VI. I claim, let, The combination of the knees, C C, tables, T, and rod, R, sub-

a stantially as and for the purpose described. 2d, The combination of reversing lever, L, having the pin, 1, arm. a', and weighted lever, M, with the grooved wheel, S', attached to the shaft, S, all being constructed and arranged substantially as and for the purpose speci-

71,679.—CURTAIN FIXTURES. — Ashbel P. Barlow, Clare-1,019.—CORTAIN FIATORIAL TEACORE IN TRACE AND A STREAM AN

<sup>7</sup>Philadelphia, Pa. I claim, ist, The mode of manufacturing cans, substantially as herein de-

2d, The roll, C, with bevelled edge, f, and roll, B, with flange edge, g, oper-ading together, substantially as described for the purpose specified. 3d, The swage or die, J, having bev-1 periphery, q, and swage or die, K, with its periphery, rs, bevelled and shouldered, operating together substan-tially as described for the purpose specified. 71,681.—MACHINE FOR STAINING PAPER.—Chas. Bartholo-

71,681. — MACHINE FOR STAINING PAPER.—Chas. Bartholomew, New York cit
I claim, ist, In machines for staining or coloring wall or other paper, the application and use of the supplementary table, J, or equivalent device, between the paper and travelling apron, at the point or points where the coloring matters are applied, substantially as and for the purpose described.
2d, The division of the color box into front and rear compartments by a a partition, F, so that one set or series of colors shall be discharged in advance of another set or series, substantially as described.
3d, The arrangement of the front compartments shall be opposite the solid interspaces of the rear compartment, substantially as ilescribed.
4th, Two or more openings in the same straight line in the bottom of a color box, or the bottom of a compartment, substantially as ilescribed.
5d, The combination with a cliestern, L for the supply of color, of a strainer, do not constructed and arranged substantially as described.
5d, The arrangement, in the supply citestern, of a strainer, do not construct and described.
7d, constructed and arranged substantially as described.
7d, constructed and described.
7d, Sta. — CRANE.—A. S. Batten, Topsham, Vt.

71,683.—MACHINE FOR BORING BOBBINS.—Vertot D. Beach, Battle Creek, Mich.
I claim, ist, The use of the oil cup, C, with the brush, as described, for the purpose of olling the reciprocating boring bits.
2d, The revolving bit holder, D, constructed and arranged to operate sub-stantially as and for the purpose specified.
3d. The arrangement of the dog, H, the semi-elliptic springs, L L, the lev-ers, R R, the rods, M N, the hooks, w and 6, the leaf springs, P, arranged and operating substantially as and for the purposes specified.
71,684.—MODE OF PACKING SMOKING TOBACCO.—F. W. Beck and E, w. Siebert, Baltimore, Md. We claim, as a new article of manufacture, a package of cut smoking to-bacco, the envelope of which is a cloth bag, constructed, as described, so that it can be opened and closed at pleasure, in the manner and for the purpose specified.
71,685.—The MC, WW, D, E, Doorse, Dhiladolab, a. Da

purpose described. 71,687.—CASTING METAL PIPE.—Benjamin S. Benson, Balti-

I claim the anchor or stav, above described, consisting of the wire hoop, a.
I claim the anchor or stav, above described, consisting of the wire hoop, a.
I claim the anchor or stav, above described, consisting of the wire hoop, a.
I claim the anchor or stav, above described, consisting of the wire hoop, a.
I claim the anchor or stav, above described For TELEGRAPH AND CIR-ourt WIRES.—Samuel C. Bishop (assignor to Bishop Gutta-Perch Co.), New York city.
I claim ingulating telegraph and electric wires or conductors by means of valata or baiata, substantially as specified.
71,689.—FERTILIZER.—Joseph W. Bitner, Downsville, Md.
I claim, 1st, The above described process of damp-rotting manure, and then pulverizing the same, substantially in the manner and for the purposes set forth...

forth. 2d, Also, the new fertilizer, prepared by rotting, drying, and then pulveriz-ing manure, substantially as described. 71,690.—MODE OF PREVENTING HEATING MILL, BURRS. —Mentor Bradley, Peru, Ind. I claim the narrow hoop, A A, and `cauvas or other similar light material, adjustable to any desired hight around the burrs. 71,691.—SCREEN-GUARD ATTACHMENT.—G. Brain, Spring-field, Ohio.

field, Ohio. I claim the screen, A, in combination with the adjustable hinged plate, B, splied to a cultivator plow, to operate in the manner substantially as and or the purpose set forth. -Pessary.—Emeline T. Brigham, of Philadelphia, Pa.

1,092.—rESSARY.—Emeline T. Brigham,of Philadelphia,Pa. I claim the pessary, A. conical spiral spring, B. with wire, C. having ring, D. constructed and arranged to operate as and for the purpose specified. 71,693.—ANIMAL TRAP.—Geo. W. Brown, Sacramento, Cal. I claim the arrangement of the tipping plates, as described, and for the pur-pose set forth.

71,094.—GATE FASTENING.—Jas. Buil, GaleSourg, III. I claim, Igt, The catch, D. constructed in the manner herein represented, being bevelled off to an edge at each end, provided with a dovetailed genove at the center of its upper side, and balanced so as to vibrate upon its pivot, a substantially as and for the purpose specified. 2d. The stop or latch, S, so formed as to act in connection with the catch, D when constructed in the manner and for the purpose specified.

when constructed in the manner and for the purpose specified. 71,695.—DEVICE FOR OPERATING PUMP ON RAILROAD STA-

71,695.—DEVICE FOR OPERATING PUMP ON RAILROAD STATIONS.—Hiram H. Call, Roherstown, Pa.
I claim the rockers, R, combined by a horizontal shaft, H S, actuating a vertical rocking shaft, S, arranged and operated substantially in the manner and for the purpose specified.
In combination with the rocker, R S, I also claim the two pawls, W, for clutching alternately the two twin spur wheels, A, arranged substantially in the manner and 70.696.—EGG BLATER.—Geo, G. Carver, ROXDury, Mass.
I claim the combination of the two handles with the glass tube and the head of stoppers and the stirrer, arranged within such tube, substantially as herein herein specified.
Also, The combination of each stirrer as composed of the annulus, the sele or stopper to fit into the glass tube, as specified.
71.697.—DORTA BLE FENCE.—Ziba Castaline Baconshurg O

71.694.—GATE FASTENING.—Jas. Bull. Galesburg. Ill.

71.692

and operating as and for the purpose set forth.	frame, said slide being provided with a cord, b, passing over a pulley, c, all constructed and operating in the manner as and for the purposes specified.	head or stopper to fit into the glass tube, as specified.
3d, The combination of roller, F4, sockets, F3 and F5, and roller, H, con- structed as described, with friction bars, B B, substantially as and for the		71,697.—PORTABLE FENCE.—Ziba Castaline, Baconsburg, O.
purposes set forth.	71,670.—CUTTER HEAD FOR MOLDINGS.—John Whitworth	I claim the herein described fence, when constructed and arranged in the
4th, in combination with the above the bath, A, as and for the purposes set	(assignor to himself and W. H. Hawkins), Cleveland, Ohio.	manner substantially as set forth.
forth.	I claim the herein describe chilled cast from cutter, made in the manner as and for the purpose substantially set forth, as a new article of manu-	71,698—FIREPLACE.—A. E. Chamberlain and J. B. Crowley
71,648.—SAFETY TRAP FOR BRIDLE.—Henry H. Rockwell	facture.	(assignors to Chamberlain & Co.), Cincinnati, Ohio,
(assignor to himself, Henry L. Bacon, and John H. Latham), New Lon-	71,671.—PORTABLE HOSE BRIDGE.—Algernon L. Wilkinson.	I claim, 1st. An open-front stove or fireplace arranged substantially as here-
don, Conn. I claim the arrangement and combination of the disks with the strap or	Huntsville, Ala., and Elias Y. Beggs, Nashville, Tenn., assignors to Alger-	in described, to take the air to support combustion from above and down- ward through the fuel.
straps and the rein rings thereof, the said disks being for the purpose and to	non L. Wilkinson.	2d. In an open stove or firenlace constructed as above specified we further
operate as specified.	I claim the arches, B B, when constructed of single pieces of angle or chan-	2d. In an open stove or fireplace, constructed as above specified, we further claim the extended grate, J. substantially as and for the purposes set forth.
71,649.—HARVESTER RAKE.—John L. Rohrer, Upper Lea-	neliron, and provided with lugs, c c, to hold them to a railroad track, in combination with the cross bars, o o, constructed with a swivel link, v, and	3d. In an open stove or fireplace, constituted as above specified in the first
cock Townshin, Pa.	a goose neck, u, substantially as and for the purpose indicated.	clause, we claim the interior plates, C C', for the purpose of forming the de-
I claim the combination and arrangement of the reel arms. J. with the	71,672.—SCROLL SAW MILL.—Benj. F. Williamson, Franklin	descending flues, F F', substantially as herein explained. 4th, in combination with the elements of the first clause, we further claim
spider, G G G, and pinion. F, in combination with the pinion, E, operating	County, Ohio,	the flue strips, K k k', as and for the object stated.
obliquely, both on the same shaft, and operated with the raking attachment, in the manner and for the purpose specified.	I claim the inclined and adjustable revolving platform or table. D. con-	
Also the arrangement of the clutch, B, in its flange, pivot, b, on the cap,	structed to operate substantially as described and for the purpose set forth	71,699.—HITCHING STRAP. — Thomas P. Chambers, New-
A, operated by a spring rod, N, to connect and disconnect the cap with the	Also, in combination with the post, A, the plate or heading, I, constructed to operate substantially as and for the purpose set forth.	I claim a self checking hitching device, consisting of the chain or strap, D,
driving wheel, O, which actuate the rake and reel, in the manner and for the	71,673.—CAR COUPLING.—M. K. Adams, Mountain Eagle, Pa.	Isstened by means of snap hooks or otherwise to the ends of the bridle bit
purpose set forth. Also the bent or shouldered plates, Q, provided with a straight and a	I claim a car coupling consisting of the double-headed bolt, E. in combina-	and combined with the hitching stran, substantially in the manner and for
curved slot, when employed for connecting and adjusting the rake arm, I, or		the purpose herein shown and described.
reel arms, J, with he arms, G and H, in the manner and for the purpose spe-	having the loop, c. attached, when the whole is arranged to operate substan-	71,700.—BED BOTTOM.—D. G. Chapin, Galena, Ill.
cified,	tially as described.	I claim fastening the coiled springs of heds to the slats by means of a
71,650.— WASHING MACHINE.— W. C. T. Runnells, Searsport,	71,674.—HOISTING DEVICE FOR TRUCKS.—Nathan Albertson,	broad-headed nail passed through the apex of said spring, as herein shown
Me,	Plainfield, Ind.	and described.
I claim the combination of the corrugated and hinged bottom, g, with the rollers, j, table, e, weight boxes, f, shaft, d, crank, b, cord, k, and tub, a, sub-	I claim the vertical rack, E. operated by the lever, F. in combination with the spring dog, b, when attached to a trnck constructed, arranged, and oper-	71,701.—ELECTRO AUTOMATIC SIGNAL BOXES.—C. T. Chester,
stantially as and for the purpose specified.	ating as and for the purpose described.	New York city. I claim, 1st, The combination of a train of wheels controlled by escapement
71,651.—LAMP CHIMNEY.—E. O. Schartau, Philadelphia, Pa.	71,675GATEWm. J. Alexander, Rolling Prairie, Ind.	and driving an electric circuit wheel with a sliding actuator, which is engaged
1 claim the glass chimney with the flared top, whetherscalloped or plain on	I claim the gate. A, the braces, C and E, the chain, F, with the weight, G.	With the winding lever of the train, or is disengaged from it at pleasure sub-
the edge, as herein described.	I claim the gate, A, the braces, C and E, the chain, F, with the weight, G, and pin, I, as substantially arranged and set for thin the foregoing.	stantially as described.
Also the glass chimney having a shoulder formed at the top, for the pur-	71,676.—WHEEL.—Julius M. Bailey, Indianapolis, Ind.	2d, The combination of this sliding actuator with the box cover, so that dust and other matters are excluded from the interior, substantially as de-
pose of permanently attaching a glass or metallic toy, as herein described	I claim, 1st, The socket, b, when provided with grooves upon one side, in	scribed.
and for the purposes set forth.	which the tenons of the felleys fit, and with grooves upon their inner sides to	3d. The combination of a train of wheels, controlled by escapement and
71,652.—CHURN.—Arba M. Seymour, Jr., Madison Wis.	receive the tenons formed upon the wedge, C, said wedge adjusted by means of the bolt, d, whose head is countersunk in the tire, A, and the nut, D, all	driving an electric circuit wheel, with a stopping lever which is moved by
I claim the construction, arrangement, and operation of the dashers, as	constructed as described for the purpose specified.	the actuator, and which engages with the stopping pin of the circuit wheel, substantially as described.
and for the purpose specified.	2d, Having the spoke, E, stepped into the slotted bed or socket, F, in com-	• • • •
71,653.—HARNESS PAD BLOCK.—Palmer Shaw, Syracuse, N.Y.	bination with the wedge, G, all substantially as set forth and described.	71,702.—LINE HOLDER.—S. J. Clark, Detroit, Mich.
I claim, 1st, A harness pad block when so constructed that the portion in	71,677.—EXHAUST FOR MILLSTONES.—David Baird, Bloody	I claim the eccentric wheel, A, stop, B, plate, D, and the cap, C, or substan- tially the same, for the purpose designed.
which the nails are driven is made separate and detachable from the main	Run, Pa	
portion of the block, substantially as and for the purpose set forth.	I claim the combination and arrangement of the box, B, having the dis-	71,703.—TEMPORARY BINDERS FOR MUSIC, ETC.—John C.
and combined substantially as herein shown and for the purpose described.	charge port, D, and inclosing the milistones, with the exhaust pipe, E, cham ber, C, having two outlets, c c, and the fan, F, the latter arranged between	Clarke, Jersey City, N. J.
and operations a proposition of a nerolin stown and for and burbose described.	I DOLI O'HOATHE . HO OR MORE, O O' OR O HIG 1911, L' PRC 180001, SLISUEGO DELMOGU	I claim, 1st, The combination of the rigid metallic back, C, having cross

**39**6

- <sup>8</sup> tlots, c', formed in it, and the hinged side plates, D, with each other, substantially as herein shown and described and for the purpose set forth.
  <sup>20</sup> The combination of the cord or cords, E, with the slotted back plate, C, substantially as herein shown and described and for the purpose set forth.
  <sup>30</sup> The combination of the slotted back plate, C, and hinged side plates, D, with the slotted back and for the purpose set forth.
  <sup>31</sup> The combination of the slotted back plate, C, and hinged side plates, D, with the slotted back and for the purpose set forth.
  <sup>31</sup> The combination of the slotted back plate, C, and hinged side plates, D, with the slotted back plate, C, and hinged side blates, D, with the slotted back plate, L, and hinged side blates, D,
- 71,704.— TRACK CLEARER.— M. E. Cogan and M. K. Kussell, Mobile, Ala. We claim, ist, The scrapers, G G', having the gain, e, and the transverse slots, i, substantially as and for the purpose desired. Sd, The combination of the scrapers, G G', with the standards, C C, handles or levers. D), and springs, F H?, when constructed and operating substan-ially in the manner and for the purpose specified. 71,705.— THILL COUPLING.— James P. Collins, Troy, N. Y. Iclaim, 1st, The connecting of the thills of a vehicle to the sxie thereof by means of any suitable flexible material, substantially as and for the purpose specified.
- meetined. 2d, The socket, A. provided with the two internal parts or compartments a b, in connection with the key or wedge, F, and the looped end of the flexi ble material, Cx, provided with the metal plate, E, and secured to the under side of the thill, C, all arranged substantially as and for the purpose security.
- forth. 71,706.—SAFETY POCKET.—Joseph Colton, New Orleans, La. I claim the combination of the jaws, A B, piece, C, slides, a, spring sides, b d, springs, e ig, pin, h, and the pocket, as herein described, for the purpose
- Specified. 71.707.—DENTAL SUBSTITUTE.—George W. Cool, Portland,
- Oregon. I claim the mode of fastening the thin plate or lining to the vulcanite or other dental plate heretofore in use, in the manner above described, 71,708.—FIRE FRAME FOR CHIMNEYS.—John Correja, Brook-
- Ivn, N. Y. Ivn, N. Y. Iclaim the metallic jambs for kitchen chimneys, formed in the manner and for the purposes set forth; and in combination therewith the metallic lintel, throat piece, and back plate, as and for the purposes set forth. 71,709.—FLOUR BOLT.—Martin Cosgro (assignor to himself
- 71,709.—FLOUR BOLT.—Martin Cosgro (assignor to himself and Geo. H. Reynolds), Peoria, III.
  Ielaima bolt, B. provided with broad arms, or wings, C, constructed and arranged substantially as described, for promoting and equalizing the currents of air which are made to pass through the bolt by means of the exhaust fan, K.
  71.710.—MANUFACTURE OF HORSESHOE NAILS.—Harley D. Cowles, Bridgeport, Conn., assignor to the Bridgeport Horseshoe Nail Company.
  I claim, ist, The compound cutting aparatus, consisting of the series of dies and the series of cutters, substantially as herein described, and then the provention of the processhoes, namely, by first rolling the plate to the form described and represented by figs. 1 and 2, and then cutting the nails therefrom by means of the series of dies and series of cutters, secured or formed in sectional holders, all as herein described.

- scribed. 71.'711.-DRAUGHT AND VENTILATING DEVICE FOR OPEN GRATES.ETC.-Jas. M. Crockett, Newbern, Va. Iclaim the arrangement and construction of the box, A, damper, C, lid. E, and pipe, D, when combined as herein described and for the purposes set forth.
- 71,712.—MEDICAL COMPOUND.—William Davidson (assignor
- to himself and William J. Rannie), Binghamton, N. Y. I claim the composition herein described for the purposes set forth. 71,713.—BELT-LACING DEVICE.—David P. Davis, New York
- city. I claim the two-part lacing, A, for belts, etc., each similarly constructed
- substantially as described. 71,714.—SHINGLE MACHINE.—Benj. Day, Bangor, assignor to
- (11,714.—SHINGLE MACHINE.—Ben]. Day, Bangor, assignor to himself and A. L. Smith, Orrington, Me. I claim, 1st, The shding frame, B. adjustable forming board, H. knife, K. and self-adjusting roller, L all constructed and arranged to operate in the manner and for the purpose substantially as described and shown. 2d The auxiliary bearing, o, constructed and arranged to more with the forming board a part of its descent, and to resume its position and office upon the ascent of the forming board, substantially in manner as and for the pur-poses specified. 34, in combination with knife, K, and roller, I, the hinged shield, L, sub-stantially ag described and shown.
- stantially as described and shown. 71,715.—PLOW.—Samuel T. Denise, Red Bank, N. J.
- lelaim the combination, in a plow, of the vertical roller, E, with the hori ontal roller, I, the latter rotating the former, substantially in the manne of for the purpose specified. e pur pose specifica. • WASHING MACHINE. — George M. Denison, New
- London, Conn. I claim, 1st. The rubbing surface composed of bristles arranged in rows, alternating with elastic ribs or ridges, substantially as and for the purpose
- specified. 2d The roller, C, arranged in relation with the rows of bristles, and the elastic ribs or ridges, substantially as and for the purpose specified. 3d, The rubber, constructed in the manner specified, in combination with the guides, a, in the side pieces of the corrugated board, substantially as and for the purpose herein set forth. 71,717.—CAR COUPLING.—M. Disney, San Francisco, Cal.
- I claim, lst. A car coupling, having a movable retaining lip, C clutch. b, nd the detaching lever, E, the whole constructed and operating substantial-y as and for the purpose herein described. 2d, The automatic catch, d, constructed and operating substantially as and or the purpose described.
- for the purpose described. 71,718.—HARVESTER RAKE.—J. A. Dodge and Geo. Perry,
- Auburn, N. Y., assignors to John A. Dodge, Te claim, 1st, The switch, S, constructed, arranged, and operating as de-
- We change its and switch, by continuously rotating rake, of a vertically 2d, The combination, with a continuously rotating rake, of a vertically moving latch, T, constructed, arranged, and operating as described. ) 3d, The combination, as described, of the vertically moving switch, S, with the stop, sl, for the purpose set forth. 4th, The combination, substantially as described, with the continuous cam guide of the switch arranged to play vertically to change the path of the

- Any, The combination, substantianly as rescribed, with the continuous cam guide of the switch arranged to play vertically to change the path of the rates, 5th, The combination, with a continuous cam guide, K, of an outside track, k, a switch, S, and a latch, T, when both the latter are arranged to play vertically, for the purposes set forth.
  6th, the combination of the switch, S, the crank arm, s2, the cord, s3, the spring, s4, all constructed and arranged as described, for joint operation.
  7th, The comb nation of the independently hirged rising and failing rake arms, continuously rotating round a common center, with the continuous cam guide, the vertically moving switch, and the latch, whereby either one of the arms can be used as a real or as a rake, at the pleasure of the operator.
  8th, The rake arms, having curved depending arms carrying friction rollers, and operating as described.
  9th, The arrangement of the friction rollers on the bent arms, no that they always travel outside of the continuous cam guide, K.
  10th, the combination of the continuous cam and fixed cam plate, with the independently hinged, continuously rotating, rising and failing arms, carrying friction rollers, running outside of the cam guide, and controlled by the switch, whereby the beaters are made to act as either a rake or a reel, as required.

- which, which y the obtaints are made to have branch with a continuous guide, 11th, The combination, substantially as described, with a continuous guide, a cam plate, a cam plate, a switch, and a latch, of independent continuously revolving rising and failing arms, a crown wheel carrying the arms, and a bery i wheel to rotate them. 13th, The comut nation and arrangement, substantially as described, of the drag bar, the adju skille shoe, and the incer beam, with the raking mechan-ism, whereby the rake can be mounted directly over the shoe, without inter-fering with the adju skillity of the shoe. 13th, Mounting the rake on the adjustable bar, h, as and for the purpose de-scribed. SCI
- scribed. 14th, The combination of a platform and hinged drag bar, having a stand-ard mounted on each, with raking mechanism mounted in a trame adjust-able backward and forward on the standards, substantially in the maaner and for the purpose described. 71,719. YARD MEASURE.— Joseph Douglass, McConnells-town & Androw & Markow & Marko
- 71.720. CAR BRAKE. Eugene Hippolyte Duru, Paris,
- The adjusting gear, BFN, in combination with the pincers, C, and with a railroad car, substantially as and for the purpose set forth.
- 71,721.—LOCKING KNOB LATCH.—Carl Herrman Eiffler, New

- I claim the fertilizer, composed of sea sand, sulphate of ammonia, char-coal, bones, and dried blood, substantially as herein set forth. 71,725.—FERTILIZER.—Levi S. Fales, Tarrytown, N. Y. I claim the fertilizer, formed by the combination of the several specified materials, substantially as herein set forth. 71,726.—SADDLERS' AND SHOEMAKES' TOOLS.—George V. Farr and Ephraim Hall, Brandon, Vt. We claim, 1st, The channelling tool above described, composed of the ad-justable knife, B, the stock, A, and the spring cap, C, the 'np or bottom of the cap, and the shoulder, O, of the stock, forming a gage to bring the knife at the edge of the sole to be channelled, substantially as set forth. 2d, The rounded or curved forms of the cap, C, and shoulder, O, in the di-rection of their length, substantially as and for the purpose described. 71,727.—BTT BRACE.—Samuel F. Fenn (assignor to himself and F. B. Clark), Middletown, Conn. I claim the spring stirrup, a, stached by the pivot, b, to the spindle. A, of a brace, constructed and operating substantially as and for the purpose described.

- 71,728.—DEVICE FOR FILLING AND PACKING ROTARY PAPER
- scribed.
  71,728.—DEVICE FOR FILLING AND PACKING ROTARY PAPER PULF BOILERS.—Albert Fickett, Rochester, N.Y.
  I claim. ist, The use of a screw shaft and a movable head working upon and operated by the screw shaft, substantially as above desorbed.
  "24. The said screw shaft and movable head, in combination with the use of the tight pulley. A, operated by two boils, one open, the other crossed, in conjunction with the lever, H, and the beit tighteners, b b, substantially and for the use above desorbed.
  "34. The use of two or more guide pleces fastened to the interior surface of the rorstry or cylinder in a longitudinal direction, which perform the double function of preventing the movable head from turning when the screw shaft is put in motion, and of agtisting the contents of the rotary.
  "46. The use of a perforated piston head to allow free circulation of the liquor and steam, substantially as above described.
  71,729.—LOW WATER INDICATOR.—R. A. Filkins, North Adams, Mass, assignor to timselt and W. B. Werden, Waukegan, III.
  I claim, ist, The tube, E, in combination with the tube, B, whereby the cold air is prevented from striking the tabe, B, while hot water is in the latter, substantially as described, tor the purpose specified.
  71,730.—ROTARY STEAM VALVE.—R. A. Filklins, North Adams, Mass, assignor to the arm, ho fthe globe, C, sliding rod, l, to which the float, G, is secured by the chain, n, packing tube, m, and spring, o. all arranged and operating ashere in set forth, tor the purpose specified.
  71,730.—ROTARY STEAM VALVE.—R. A. Filklins, North Adams, Mass, assignor to timelet and W. B. Werden, Waukegan III.
  I claim the construction of the hollow conleal valve, C, and its arrange-ment with the stell, E, nut, F, fange, c' partition, j, ring, f, shoulder, m, and pipe, J, all made and operating substantially as a dor the purpose herein anown and decribed.
  71,731.—ROOFING CEMENT.—R. H. Fitts, Lawrence, KanS

- I claim the composition, substantially as described, and for the purposes
- 71,732.—Toy Gun or Pistol.—F. Fuller, New York city. 1 claim the combination of the discharging-rod, C, constructed with a grooved head, b, the spring chamber, a', substantially as set forth. The wedge-shaped trigger, E, arranged to elevate and release the discharging rod, C, and the shoulder, c', will the stop, g, and depressing spring, h, all constructed by the stantially as set forth and described. 71,733.—DRESS FOR MILLSTONE.—A. N. Garland, West Char-
- 71.733.
- 71,733.—DRESS FOR MILLSTONE.—A. N. GARIAND, West Charton, Vt. I claim the millstone dress above described, consisting of the smooth surface inside, and the file surface ontside of the line, D, together with the smooth shallow channels in the bed stone, and deeper ones in the runner, the channels in both stones being constructed in the curved form above described, widening towards the rim of the stones, and having one smooth inclined surface and one perpendicular wall, c', the upper edge of the wall being sharp and smooth, and all the parts being constructed and arranged substantially in the manner and for the purposes specified. 71,734.—PLOW.—George Gibbs, Canton, Ohio. I claim, 1st, The straight beam, a, in combination with the detachable wooden brace, b, fitted into sockets, for the purposes as set forth. 33, The colter nose, e, made and used as and for the purpose specified; and the hears here in the specified; and the here here here here the data data combined to the purpose as set forth.

- and the design specified, when made and used as herein described. 71,735.— PLOW.—William Gibbs, George Gibbs, and Louis
- P. Wikidal, Canton, Ohio. P. Wikidal, Canton, Ohio. We claim the flange on cast shares, when constructed and used as herein-efore described.
- 71,736.—Fence.—Samuel Good, Greensville, Ohio.
- 1 1, 100. F. ENCE. DAMILEI GOOD, GFEENSVIIIE, Ohio. I claim the blocks, A and B, when constructed substantially as described, having a suitable base, C, and formed into a rence, as specified. 71,737. RAILROAD GATE. A. C. GOODMAN, and Henry Fess-ler, Canton, assignors to themselves and Henry Foltz, Stark County, O. We claim, jst, The gate, C, proviced with a weight, D, which causes it to assume a vertical position when not confined, as and for the purpose set forth.
- forth. 2d, The arrangement of the crank shafts, E, with their bars, F, connecting-rods, G G, and the gate, C, as and for the purpose specified. 3d, The arrangement of the spring noticed bar, H, with the crank shaft, E, and gate, C, as and for the purpose set forth.
- 71,738.—REGULATOR FOR MARINE CLOCKS.—A. I. Goodrich,
- 11,103.—Itele Obligation and the second state of the second state of the second substantially as described.
- from end to end, substantially as described. 71.739.—BAG TIE.—John J. Gordon, Flint, Mich.
- as herein set forth for the burpose specified.
  71,759.—TIRE FORGE HEATING APPARATUS.—Jos. R. Hum-• phreys Pennsville, N. J.
  l claim the casing, B, and box, A, constructed for the reception of a tire, and for application to a smith's forge, substantially as described.
  71,760.—WASHING MACHINE.—Eli Hunt, Shelburn, Ind.
  l claim an improved clothes-washing machine, consi ting of the open cylin-drical clothes-receptacle, C, provided with the litters, f, and rods, d, fitted within the cylindaical sude-box, A, the hinged doors in the hinged too of the sad escribed and eylinder, all constructed, arranged, and combined to operate sad escribed and eylinder, all constructed, arranged, and combined to operate sad escribed and eylinder, all constructed, arranged, and combined to operate sad escribed and specified.
  71,761.—STEAM ENGINE GOVERNOR.—R. K. Huntoon, (as-signor to himself and Charles S. Lynch). Boston, Mass.
  l claim the arrangement and combination of the lever, e', rod, f, and weight, h', with the shaft, B, its propeller or propellers, D, the vessel, A, the being substantially as specified.
  Also, the combination and arrangement of the oil receiver, c, its eduction hole, e, and air pipe, f, with the governor as described.
  71,762.—WINDLASS FOR BOATS.—Edgar Huson, Ithaca, N.Y. I claim 1st, Making a boat windlass by the use of the slotted plate, E, about the snaft, G supported on the vibratory standards, K and F, and having the clicks, C and D, which act in the described manner on the ratchet or cog-wheel, B, and head A, thus producing by both the forward and backward motions of the lever, one and the same motion of the rope, cable, or chain, as described.
  20, The com blned whole, made as figured and described. for the purpose of a convenient and useful windlass for boats and other similar craft as de-scribed. 11,739.—BAG TIE.—John J. Gordon, Flint, Mich. Iclaim the bar, A, hook, B, and cord, C, constructed, combined, and used, substantially as and for the purpose set forth. 71,740.—BALING PRESS.—Jackson Gorham, Bairdstown, Ga. I claim the arms, I, constructed as described, having diverging side pieces, b, the bottoms of said arms resting in grooves of the framing, d, and at-tached to the ends of the rope, J, which passes over the pulleys, e, in the end of the lever, H, to the shaft, C, all arranged and operating as herein de-scribed.
- scribed. 71,741.—SHAFT ATTACHMENT TO CARRIAGES.—Jackson Gor-ham (assignor to himself and John Armstrong), Bairdstown, Ga, I claim the attachment to carriage shafts, consisting of rods having hooks, and hung to the whifiteree and sliding hooks, substantially as and for the purpose described. purpose 71.742. -Apparatus for Making Paper Articles.—Har-

- 71,742.—APPARATUS FOR MAKING PAPER ARTICLES.—Harrison Grambo, Philadelphia, Pa.
  Iclaim, ist, Forming articles from paper pulp, complete by continuous operations, substantially as described.
  2d, The feed and agitator box, G, substantially as described, for the purpose specified.
  3d, The interlacer, E, substantially as described, for the purpose specified.
  4th, The cone, I, and flexible former, K, substantially as described, for the purpose specified.
  5th, The cords, p, and windlass, n', or equivalents, in combination with the former, K I, substantially as described, for the purpose specified.
  6th, The blocking mechanism. L M N, substantially as described.
  7th, The drying and pressing cylinder, N', in combination with the blocking
- The drying and pressing cylinder, N', in combination with the blocking mechanism, L, and blast apparatus, O, substantially as described, for the purmechanism, L, and blast apparatus, O, substantially as associated, for the purpose posspecified. 8th, The flocking device, UV, substantially as described, for the purpose
- Stip interforming derives of the variance of t
- gers, US, and turned-up suits, US, Day of the same of the purpose specified.
  71,765.—APPARATUS FOR LEACHING BARK.— Chas. Korn, Wurtsborough, N. Y.
  I claim ist, The vessel, A, when divided by means of partitions, B B, into various compartments, which are connected by means of pipes, H, with a perforated trough, G, the latter being also subdivided by means of partitions, substantially as set forth, all made and operating so that a constant circulation of the transport be established between all the compartments, as herein shown and described.
  2d. Providing the partition of the trough, G, with gates, and the pipes and holes, arranged in the bottom of the trough, G, with gates, substantially as described, so that the contents of some of the compartments intact, as set forth.
  Due to circulate, leaving those of the other compartments intact, as set forth. purpose substantially as described. 71,743.—MEDICATED BALSAM.—Lucia F. Griffin, New York city. I claim a medicated balsam composition, of the ingredients herein named, a and for the nurnoses set forth. forth. 71,766.—INKSTAND.—Rufus Lapham, New York city.
- I claim a mecleated balsam composition, of the ingredients herein hamed, as and for the purposes set forth.
  71,744. DISTILLING APPARATUS. Theodore Grundman, Cleveland, Ohio.
  I claim, ist, The vessel, B, when connected with the upper part of the retort, by means of pipes, a and B, and when provided with a dish-shaped cooling cover, substantially as and for the purpose herein shown and described.
  71,745.—SASH STOP.—James R. Hall, Georgetown, Ill.
  I claim the combination of the spring, E, ast lever catch, G, and eccentric roller, I, substantially as and for the purpose described.
  71,746.—STOPTED PAUSUENT A levander Hamar, New York
- 71,746.—STREET PAVEMENT.—Alexander Ha

71,749.—FIELD DERRICK.—Isaac J. Hattabough, Santa Clara County, Cal. I claim, 1st, The donblesheaves for the operating line, 2d, The pivots and plates at top and bottom of the pole, for the guys and pole sayivel.

DECEMBER 21, 1867.

- 2d, The pivots and plates at top and bottom of the pole, for the guys at a pole swirel.
  3d, The combination of the sheaves, H, with the pivots to plate, II, in combination with operating rope, E, pole, A, arm, B, adjuster, D, guys, J, to make a simple and complete combination for a detrick for field purposes, as described, and substantially as set forth.
  71,750.—FENCE.—C. Augustus Haviland, Davenport, Iowa. I claim ist, The arrangement and combination of boards, blocks, and posts in the manner and for the purpose herein set forth.
  2d. The construction of a tence post, with slot or aperture, C, in the manner and for the purpose herein BoxEs.—George H. Hawkins, New York etty.

- York city. I claim forming pill or other boxes of buckram, or other woven fibrous ma-terial, stiffened with starch or other glutinous material, and struck up into proper shape while moist or damp, by means of hot metal dies, substantially as herein ashown and described. 71,752.—COMPOSITION FOR COATING WOODEN STRUCTURES.

- 71,752.—COMPOSITION FOR COATING WOODEN STRUCTURES. Joseph Heckel, Decatur, III.
  Iclaim fhe composition above described, when compounded and used sub-stantially as and for the purposes specified.
  71.753.—STREBCOSOPE.—Alexander Heilbrun, Cincinnati, O. I claim, ist, The arrangement of the two shafts, G and H, endless chalus, J, fingers, L, arms, Q R, roller, O, and cauches, X, in the described combina-tion with the series of silder secured to one or more endless ribbons, T, in the manner and for the purpose set forth.
  2d, In the described combination, the fingers, L, groove, h, roller, O, arms, Q and R, and the catches, X, for the purpose set forth.
  3d, in combination with the elements of claim, ist, I claim the springs, g, for holding the sildes to the under side of the open frame, F. 4th, The guard or partition, Z, curved upward at its frontend, as and for the purpose set forth. Sth, The binged and folding foot, i, having the bracket. j, and screw, k for the purpose set forth. 71 754.—MANUFACTURE OF IRON.—David W. Hendrickson.
- the purpose set forth. 754.—MANUFACTURE OF IRON.—David W. Hendrickson, 71.754
- 71,754.—MANUFACTURE OF IRON.—DAYID W. HENDRICKSON, New York city.
  I claim the use of zinc or zinciferous ores, manganese, or the Franklinite ores, as a flux or a mixture in iron-furnaces, in combination with the com-pound blast of superheated steam and air for manufacturing iron suitable for the Bessemer process of and for manufacturing steel and other purposes, substantially in the manner and for the purpose herein set forth, and shown in the accompanying drawings.
  71,755.—LIFE PRESERVER.—D. H. Heyen, New York city. I claim the air tube, B, in combination with the belt, A, attached and ar-ranged substantially as shown and described for the purpose set iorta.
  71,756.—NOZZLE FOR FIRE ENGINES, ETC.—J. J. Hofer, New Orleans, La.

Orleans, La. I claim an air chamber, in combination with the nozzle, constructed and operating substantially as and for the purpose described. 71,757.—DRY GAS-REGULATOR.—J. B. Hoffman, Philadelphia

Pa. I claim ist, A bellows like receiver, H, applied to a gas regulator, and con-nected to the valve of the latter substantially as described, so that as the pressure of the gas varies, the receiver will expand or contract, and the open-ing for the passage of the gas will be increased or diminished in size. 2d, The chamber, I, and its tixnt detachable cap, J, arranged on the top of the regulator in respect to the weights, x, as and for the purpose set forth.

71,758.—APPARATUS FOR IRONING CLOTHES.—C. R. Hoyt,

New York city. I claim 1st, The ironing table, B, whose free end rests upon the posts, L, and spring, K, ironing roller, D2, upon shaft, S, revolving in contact with the curved fire plate, E2, fan blower, W, and driving shaft, P, all arranged as de-scribed for the purpose specified. 2d, The ironing table, B, pivoted to the frame, A, at one end, and whose outer end rests upon the posts, L, and spring, K, as and for the purpose spec-ified.

outer end rests upon the posts, L, and spring, A, as and to any particular ified. 3d, The combination of the fan blower, W, with the yielding spring ironing table, B. ironing roller, D2, and fire-pot, B2, substantially as described for the purpose specified. 4th, The arrangement upon the frame, A, of the driving shaft, P, plnion wheel, Q2, shaft, S, wheels, R T U, fan blower, W, grooved roller, N, cord, O, furnace, B2, ironing roller, D2, curved fire plate, E2, yielding ironing table, B, as herein set forth for the purpose specified. 71,759, —TIRE FORGE HEATING APPARATUS.—Jos. R. Hum-, phrevs. Pennsville, N. J.

scribed. 71,763.—HARPOON.—Zeno Kelley, New Bedford, Mass. I claim the harpoon herein described, with rubber spring, C, on the end of the shaft, spiral spring, D', on the shaft, and stop, F', on the blade, and slide, E', on the shaft, or their equivalents, constructed and operating substantial-ly as herem set for th and described.

71,764.—HAY RAKER AND LOADER.—Henry Kewley, Perry,

Ohio. I claim 1st, The raking device herein described, consisting of the series of movable and independent rake teeth, S, rake head, P. provided with aper-tures, side objeces, OO, rail, Q, journais, R R, stop pins, T, arm, T2, and pen-dent rods, T3 T4, all arranged and operating as and for the purpose herein movies.

dent roas, 73 74, all arrangeu allu operating as and the provided. 2d, The said raking device, constructed as herein described, in compination with the conveyers, 1, provided with sets of lines, K, and bands, I, as and for the purpose set forth. 3d, The pivoted apron or broad chute, U1, constructed with a series of fin-gers, U3, and turned up sides, U2, supports, U, and cords, W, arranged and operating as and for the purpose specified. 71,765.—APPARATUS FOR LEACHING BARK.— Chas. Korn, Wurtsborough, N. Y.

n an inkstand, made substantially as described. —PORTABLE FENCE.—Sebastian Leonard, Jr., Fair-

feld county. Ohio. Iclaim the combination of the posts, A B, the keys, C C', brace, D, and ross ground-sill, E, all constructed and arranged substantially as and for the

purpose described. 71,768.—BLEACHING VEGETABLE OILS.—Theo. Leonhard,

I claim an inkstand, made

Paterson, N. J.

71.767.

ramoad car, substantiany as and for the put pose set for th.	I claim the combination of the spring, E, and lever catch, G, and eccentric	_ Paterson, N. J.
71,721.—LOCKING KNOB LATCH.—Carl Herrman Eiffler, New	roller, I, substantially as and for the purpose described.	I claim the vessel, A, containing a revolving shaft, E, with wings, D, or
Wash offer		their equivalents, substantially as described, for the purpose of bleaching and
York city.	71,746.—STREET PAVEMENT.—Alexander Hamar, New York	preparing vegetable oils as set forth.
I claim, 1st, The arrangement of an adjusting screw, a. provided with a		
transverse hole to receive the set screw, b, in combination with the spindle,	I claim, 1st, The method herein described of paving streets by the employ-	71,769.—RAILROAD SWITCH.—H. C. Lewis, Miller Township,
C, and knobs, D E, constructed and operating substantially as and for the	ment of small blocks of wood glued together to form sections of about four	Pa.
purpose set forth.	feet square, which sections are arranged side by side upon a bed composed of	I claim the chains, provided with bolts, which pass into cross ties for secur-
2d, Inclosing in the knob, E, the mechanism which serves to throw said		I JUE LUC TAUS, J A, AULIANOW LUC SAME TO DE MOVED ISTERSING SS SND FOR THE
knob in and out of gear with the laten, substantially as and for the purpose set forth.	with asphalt, as hereinbefore described.	purposes set forth.
	2d, Also, the combination, as described, of the small wooden blocks glued	71,770EYE GLASSES AND SPECTACLESHenry Lomb, New
3d, The nut, c, on the spindle, C. in combination with the movable stump,	together in sections, the mortar foundation, the parallel timbers underlap-	York city.
d, tumbleis, g, knob, E, and latch, B, constructed and operating substanti-	ping the joints of the sections, and the asphalt filling between the sections,	
ally and for the purpose set forth.	for the purposes set forth.	I claim the elastic bands or straps, a, in combination with an eve glass or spectacle frame, when such bands or staps are fastened to the frame only at
4th, The safety stop, o, in combination with the knob, E, washer, F, and		or near their ends, and between such points are left free of the frame, with
latch, B, constructed and operating substantially as and for the purpose de- scribed.		an opening or space between, substantially as described for the purpose
	mond, Nicolaus, Cal.	specified.
5th, The disk, f, provided with cam slots, e e, in combination with the mov-		
able stump, d, safety stop, o, and tumblers, g, constructed and operating sub- stantially as and for the purpose set forth.		71,771HOISTING MACHINE FOR STACKING HAYWilliam
6th, The soutment, u, in combination with the keyhole and with the safety	all the connecting parts, substantially as described, for the purpose spe-	Louden, Fairfield, Iowa.
stop, o, constructed and operating substantially as and for the purpose de-	cified.	I claim 1st, In the construction of a hay-elevating device a derrick, com-
scribed.		posed of two nexible supporting frames, so arranged that they shall be even
	which are reversed and pointing and facing in opposite directions, and	tended sumclently to allow a load of hay to pass through between them or
71,722NUT LOCK AND WASHEREdward A. Ellsworth,	connected by a continuous beam and furrow bar.	Contracted so as to pass through an ordinary farm gate substantially as
Washington, D. C.	3d, The peculiar circular bevelled shape of the apron frame plate, 2, by	described.
I claim, 1st, The spring nut lock, R, and washer, A, constructed in one	means of which the apron frame is closely fitted to the under side of the	2d, Supporting an elevated bar, B, by means of two independent support-
piece. Substantially as described, for the purpose specified.	mold board of the plow.	ing frames, one of which is securely braced to it, so as to impart sufficient
2d, One or more points or downward projections or flanges, a. in combina-	4 th, the construction of a double-acting traction norse-power, working	rigidity, while the other is loosely pivoted, so that as the base of the derrick
tion with the spring nut lock and washer, substantially as described, for the	upon two wheels with separate reversed parts, the whole being so con-	is extended or contracted, the inclination of the bar, B, will be varied, for
purpose specified.	structed as to work in opposite direc ions without turning.	the purpose of preserving the proper inclination of the bar on slanting
71 799 DOUGH KNEADING MAGHINE Commel Emme	5th, The construction of the wooden extension bridge, before described, for the purpose before described.	ground, and to facilitate the labor of putting up or taking down, substantial-
71,723. — DOUGH-KNEADING MACHINE. — Samuel Emmore	6th, The different parts of said machine, when combined, as forming in	ly as shown and described.
(assignor to himself and A. Burkholder), Stouchburg, Pa.	whole a merchine of parts of said maxime, when combined, as forming in	3d, In the arrangement for conveying the hay over the stack or other place
I claim, 1st, The shaft, C, when provided with a screw thread, so as to im-	whole a machine so constructed as to work in opposite directions upon the same side of a given line or embankment without turning.	where it is to be deposited, I claim the combination of the travelling pulley
part a combined intermittent rotary and reciprocating motion for the stir-		C, provided with a frame which straddles the bar upon which it works, the
rers of a dough k neading machine, substantially as and for the purpose here-	71,748.—HANGING TEA-KETTLE LID.—C. C. Hare, and S. J.	latch, D, applied to the frame of the traveling pulley and working into a
in shown and described.	Hare. Louisville. Ky.	notch or catch on the under side of the bar, as herein shown and described.
2d, The tub, A, when consisting of two parts hinged together, in combina-	We claim, 1st, Making a tea-kettle with a swinging lid in two pieces, con-	4th, Placing the drum, G, in a frame, F, connected to the derrick by joints
tion with the sliding cover, D, all made and operating substantially as herein shown and described.	nected and operating as herein described.	or hinges, h, so that in hauling or moving the derrick it may be turned over in the center substantially as and for the purpose set forth.
		5th The pulleys, n m', or the hoisting power frame, I, the pendent hcok, s
71,724.— FERTILIZING COMPOUND.— Levi S. Fales, Tarry-	in combination with the ear, e, the bail, d, and the pin, a, of a tea kettle, ar-	on the sweep, n in combined in white the revealed arm of all or represented to an
town, N.Y.		erate in the mannersubstantially as and for the purpose set forth.
		the purpose and the purpose and the purpose and total

Scientific American.

6th, Arranging the hoisting or elevating power, H, on the runners, i i, of the supporting frames, and securing it in this position to render the derriek rigid, substantially as herein shown and described. 71,772.—SPRING FOR DOOR.—Josiah J. Makey, South Brook-

71,772.—SPRING FOR DOOR.—Josiah J. Makey, South Brooklyn, New York.
Iclaim the spring constructed as described, of the parts, A B, secured to the door frame, substantially as described and for the purpose specified.
71,773.—PRESSURE GAGE.—James W. Maloy, Boston, Mass. I claim 1st, The combination with a flexible diaphragm of the button, e, and stem, e', the lever, 1k. and spring, k', as specified.
2d, The combination of a single lever, 1 k, rack, 1, sliding cross plece, m, attached to the standard, g, and ple support, 1 k, rack, 1, sliding cross plece, m, stached to the standard, g, and ple support, 1 k, rack, 1, in connection with the operative parts of the gage so constructed and arranged as to enable them to be easury removed from the casing, b, by simply unscrewing the ring, s, substantially as set torth.
4th, The attachment of a gage to the top plate of a fire extinguisher, substantially as specified.
71,774.—WAGON WHEEL.—Jared Maris, Athens, Ohio.
1 claim 1st. The groove in the hub into which the spokes are fitted.
2d, The manner of fitting the spokes together in a solid ring by tongue and groove.

groove. 71,775.—Apparatus for Hand and Yoke Lifting.—Morris

71,775.—APPARATUS FOR HAND AND YOKE LIFTING.—Morris Matison, New York city. I claim 1st, In combination with mechanism or apparatus adapted for hand or yoke lifting, singly or together, the use and application of a platform scale, operating substantially as and for the purposes set forth. 2d, The application and arrangement, in machines or apparatus for hand and yoke lifting, of the cresent, b b, or its equivalent, with suitable handles, b'b', in combination with the standard, B, substantially as and for the purposes set forth. 3d, So connecting such crescent, b b, and its standard with any base or support, by a male and female screw, or their equivalent, that the cresent can be raised or lowered, for the purposes set forth. 4th, The construction and arrangement of the adjustable yoke, E, substantially as and for the purposes set forth. 5th, in combination with such a yoke, or its equivalent, the arrangement of the ring, F, and variable chains, G, substantially as and for the purposes set forth. 6th. In combination with syoke, E, for lifting, the arrangement of the ad-

set forth. 6th. In combination with a yoke, B, for lifting, the arrangement of the ad-instable hand rests, I i substantially as and for the purposes set forth. 7th, The combination with a platform scale, of mechanism or apparatus for hand and yoke lifting, singly or together, when constructed as described, and for the purposes set forth. 71,776.—FURNACE FOR ROASTING AND REDUCING ORES.—Ja

71,776.—FURNACE FOR ROASTING AND REDUCING ORES.—Jahez Maunton, (assignor to himself Wright Duryea, Wm. Ennis, J. H. Van Riper, A. P. Cummings, and J. Wendell Cole), New York city. I claim ist, The combination in connection with a reversible draft an intermediate fuel chamber, F, severally chargeable from above, and communicating with each other at or near the base essentially as and for the purposes herein set torth.

able 38 well as the reducing comments of the form. Sd, In combination with a reversible draft and fuel and reducing chamber or chambers, the vertical regenerators, D D, having their inlet and outlet passages connecting with the draft, arranged below substantially as de-

rribed. 4th, The connection of the reducing chambers, E E, with each other by a cov-red bassage, G, arranged to pass through an intermediate fuel chamber, es-

4th, The connection of the reducing chambers, E E, with each other of a cov-ered bassage, G, Kartanged to pass through an intermediate fuel chamber, es-sentially as herein set forth. 5th, The arrangement in connection with the reducing chambers, E E, of an air pipe or passages, J, arranged to connect said chambers at or near their top, substantially as and for the purpose specified. 71,777.—MINERAL WATER.—Chas. E. Michel, (assignor to Frederick Von Phul), St. Louis, Mo. I claim the mode of producing carbonated chalybeate water hereinabove described it being an artificial chalybeate water, containing the carbonate of the protoxide of fron.

71,778.—MUSKETO-NETS IN WINDOW BLINDS.—G. W. Miles,

71,773.—MUSKETO-NETS IN WINDOW BLINDS.—G. W. Miles, Philadelphia, Pa. I claim the compound window-blind slats, B B, in combination with the musketo netting, b b, constructed arranged, and operating substantially as and tor the purpose herein described. 71,779.—RETAINING AND RELEASING HOOK.—Geo J. Neveil, Philadelphia Pa.

71,779.—RETAINING AND RELEASING HOOK.—Geo J. Neveil, Philadelphia, Pa.
Iclaim the construction and arrangement of the hanger, A, link, e, and hook, f, substantially as and for the purpose described.
71,780.—APPARATUS FOR EXTERMINATING VERMIN.—M. V. Nobles, Elmira, assignor to himself and John C. Nobles, Rushford, N. Y. I claim lst, The fan blower, a, the furnace, F, and the vessel, G, with the parts therean to connected, arranged, combined, and operating substantially as described for the purpose specified.
2d, Forcing a current of heated gas, vapor or air, either with or without annihilating powders or other substantially as and for the purpose described.
71,781.—WATER ELEVATOR.—Alonzo Norris, Spencer. N. Y. I claim the reservoir A matter the purpose described.

(11,781.— WATER ELEVATOR.— AIONZO NOTTIS, Spencer, N. Y. Iclaim the reservoir, A. movable bottom, D, and valve plug, E, all combined and arranged together, substantially as and for the purpose described. 71,782.—CANDLESTICK.—Harrison Ogborn, Richmond, Ind. Iclaim ist, The hunged part, a, provided with the match-box, C, fitting into the body, A, of a candiestick substantially as described. 2d, The holes, i, in combination with the partition, d, of the body, A, of a candiestick, substantially as described. 3d, The combination of the hinged part, a, box, C, partition, d, holes, i, and spare end, D, with the body, A, of a candiestick, substantially as and for the purposes described. 71,783.—METHOD OF SAVING AND UTILIZING THE ALKALINE TACOM AND A Candidation Patch and Service March 2000.

spare end, D, with the body, A, of a candlestick, substantially as and for the purposed described. 71,783,—METHOD OF SAVING AND UTILIZING THE ALKALINE LIQUORS USED IN TREATING STRAW, WOOD, ETC.—Stoughton Pettebone, Niagara Falls, N. Y. I claim, Ist, The saving and utilizing of the alkali liquor, after it has been once used (employed by paper manufacturers in subduing or subjecting straw, wood, of other fibers), by transferring the same from one bolling ro-rary or vessel to another, and strengthening it by the addition of itesh alkali liquor, substantially as above stated, instead of recovering the soda ashfrom the waste liquor by a separate process well known to the trade, or wasting it abolutely, as is generally practised. 2d, The mode above indicated of transferring the said alkali liquor from one rotary to another, while hot, by forcing the same under, and by the pres-sure of steam used in boiling the material, substantially as above described. 3d, As another mode of accomplishing the same result, the use of the prin-ciple of a vacuum formed in the vessel or rotary to which the said waste al-kali liquor is to be transferred, by meansof an air pump, and thus transferring the liquor is of the waste alkali liquor by transferring the same into a 4th. The saving of the waste alkali liquor by transferring the same into a

scribed. 4th, The saving of the waste alkali liquor by transferring the same into a receiving tank or vessel, to be used over again in boiling paper stock, sub-stantially in the manner above indicated. 71,784.—WOOL CARDING MACHINE.—Stephen C. Philbrick,

Rockville, Con. Rockville, Con. 1 claim the rolls, G F, in combination with the rolls herein described, at-ached to a first breaker card, all constructed, arranged and operating as set orth.

tached to a first breaker card, all constructed, arranged and operating as set forth. 71,785.—LoG WAGON.—I. S. Pigott, Central Station, West Va. Celsim the log wargon, constructed ad scribed, having the frame, B, npon the azle, A, and provided with the dogs grasping the timber, all operating as described, whereby the depression of the tongue. D, raises the timber and the purpose specified. 71,786.—ROTARY PUMP.—John Poppe, Green Point, N. Y. Iclaim, 1st, The combination of the flanged plates, at and a2, of the case, A, interior gear wheels, B and E, and platon head, H, with each other, said parts being arranged substantially as herein shown and described, and for the piston head, H, to pass, and dropping again into place in the rest of the said piston head, H, to close the passage, G, substantially as herein shown and described.

and described. 3d, The combination of the gear wheel, V, gear wheel, T, having a projec-tion or cam, X, formed upon its side, and vertical sliding or lifting bar, P, having an inclined shoulder, p', formed upon its side for the cam to operate upon, with each other and with the drive shaft, F, and valve L, substantially as herein shown and described, and for the purpose set forth. 71.787.—Composition for Preserving Animal Intestines.

2,003.—HORSE HOE.—R. D. DUINI, BIG JOHN C. FIHIL, DEHL-gor, assignees by mesne assignments of Moses Chandler, East Corinth, Me.
We claim, 1st, The employment of two shares converging towards their rear, and made capable of adjustment to or from each otner, either at their front or rear, or both.
2d, So attaching or jointing the forward ends of these shares to their supporting rods, as that they may be turned and adjusted thereon as centers, more or less obliquely relatively to the beam.
3d, The means, substantially as described, for adjusting vertically the rear ends of the shares to vary the depth of their penerration into the earth.
4th, The combination with the shares of pivoted wings, extending rearwards therefrom.
6th, So connecting the wings to the shares as that they will partake of their vertical adjustments, and also admit of being thrown up out of action when not needed.
6th, A wing constructed with a slightly concave curvature on its under slde, to round up the earth as the furrow is covered.
7th, Supporting the shares both atfront and rear, upon such rods to admit of either end being adjusted relatively to the other.
9th, So supporting the shares both atfront and rear, upon such rods to admit of either end being adjusted relatively to the other.
9th, So supporting the shares both atfront and rear, upon such rods to admit of either end being adjusted relatively to the other.
9th, So supporting athesthers by means of rods and adjusting devices, that they may be lowered or raised, either atther throat end rear?
10th, Securing adjustably and steadying the share supporting rods to the beam by means of screw-threaded eyes or loops and nuts.
11th, The adjustable and yielding cultivator blades, adapted to be lifted and thrown out of action when desired.
12th, The means, substantially as described, for adjusting the cultivator blades and their supports to or from each other, without u ved plate, E, to secure the R. I. I claim the use of glycerin and the several commodities herein enumerated in compound, substantially as and for the purpose specified. 71,788.—HORSE HOLDER.—John P. Reynolds, Mirabile, Mo. Iclaim, Ist, The construction of the holder for horses, consisting of the wide body band, M, having the front and rear straps, N D, the upper end of the body band, M, excured to the platform having the central post, J, passing loosely through the cross bar, C, and elevated by means of the pulleys, K, rope, L, and windlass, P, all arranged and operating as herein described, tor the purposes specified. 2d, A liso the swirelled rest blocks for the horse's hoofs, arranged ingrooves or ways, substantially as described. 71,789.—LAMP CHIMNEY.—E. B. Requa, Jersey City, N. J. I claim a lamp chimney of flatform, or wider in one direction than in the other, with the flat idea made concave, and the upner part of the chimney. r, assign es by m ts of Moses Chandler, East Corinth. 71.812 .- FOLDING GLASS FOR PLANTS, HOT BEDS, ETC-71,812.—FOLDING GLASS FOR PLANTS, HOT DEDS, ETU—J. St. John, Stamford, Com. I claim, 1st. The two glasses hinged or pivoted together and in rnished with the flexible end pieces, substantially as and for the purpose specified. 2d, the combination of the glasses, B, hinged frames or asahes, A. and flexible end pieces, substantially as and for the purpose specified. 71,813.—BRICK MACHINE.—Thomas Stone, Plainfield, Ind. I claim, 1st, The rollers, I I, operated from the mudmill shaft, C, by means of the gearing, G H H, in combination with the moids, F, operated from the rollers, I 1, by the toothed rims, dx, and racks, e, all arranged substantially as and for the purpose described. 2d, The roller frames, L, carrying their molds when placed on springs, f when used in connection or combination with the rollers, I, substantially as and for the purpose set forth. I claim a lamp chimney of flatform, or wider in one direction than in the other, with the flat sides made concave, and the upper part of the chimney above the lower bulb part, made with a gradual taper, substantially as here in set forth as and for the purpose set forth. 71,814.— WOOD PLANING MACHINE.—Anton Streit and Henry -BASIN FAUCET.-Francis Roach (assignor to himself 11, 17U.—DASIN F AUCET.—FTANCIS KOACh (assignor to himself and Joseph Zane), Boston, Mass. I claim the combination and arrangement of the valve seat case or the head extersion. R, and its cap, H, with the faucet body, F, the valve, A, its opera-tive sorew, G, and spring, c. Also, the combination as well as the arrangement of the valve case, D, with the valve seat case, R, its cap, H, the faucet body, F, the valve, A, its operative screw, G, and spring, c, the whole being constructed substantially in the manner and so as to operate as specified. Streit (assignors to I. A. Fay & Co.), Cincinnati, Ohio. We claim the removable glass facing, C, of the bed of a wood-planing ma-bine, when constructed and applied substantially as and for the purposes escribed. described. 71,815.—CORN HARVESTER.—J. B. Sweetland, Pontiac, Mich. I claim, 1st, The frame, A, with axle, B, ratchets, K K, and pulleys, M M, arranged for operating the spring knives, G G, and reels, F F, in the manner and for the purposes set forth. 2d, The knives, G G, in combination with the L-shaped knives, H H, reels, F F, guides, d, and springs, b, or their equivalents, all constructed, ar-ranged and operating substantially as and for the purposes herein set forth. 71,791.—Scaffold.—Clark Robinson, Rochester, Minn. 11, 31.— OKAFFOLD.— OTATA RODINSON, RUCHESSET, MILL. I claim, is, The uprights, A, when provided with notches, as, in combina-tion with the spring bolts, F, and lever, e, for the purpose of supporting the plattorm, and for lowering the same when required. 2d, The windlass E, in combination with the frame, A, platform, D, and spring bolts, F, all made and operating substantially as and for the purpose herein shown and described. 71,792.—HAY RAKER AND LOADER.—Andrew Royse and Mat-thies K Morris Le Roy Pa 7 aged and operating substantially as and for the purposes herein set forth.
7 ,816.—HARVESTER RAKE.—J. B. Sweetland, Pontiac, Mich. Iclaim, Ist, The rake, H, and arms, G and F, used with the wheel, D, and platform, B, and operating substantially as and for the purpose set forth.
24, The guide, P, and pallet Q, arranged in combination with the arms, F and G, and platform, B, all constructed and operating as specified.
3d, The arrangement of foot plece, Y, with the bars, O and N, rod, L, lever, M, and Slevere, K, for throwing the rake in gear at the time the grain is dropped, substantially as herein represented. 1640, the provision in the bound of the purpose described. 15th, The adjustable stay rod, as and for the purpose described. 15th, The combination with the stay rods which brace the shares of the slot in the beam, and means for firmly securing the rods in variable positions, substantially as described. thias K. Morris, Le Roy, Pa. We claim, 1st, In combination with the rake teeth hinged to the main frame. I evers, E. C; the slotted and shouldered standards, G G, for guiding the Ъν

rake in its rising and fal ng motions, and sustaining it from going too low, substantially as described. 2d, In combination with a rake for gathering the hay, a conveyor for tak-ing and carrying up the hay, when used with teeth that are thrown out of and drop into said conveyer, first to take and carry up and then to deliver the hay, substantially as described. 3d, In combination with the carrying teeth that are projected from and drop within the conveyor, the metal bed, g, for guiding and holding the teeth, substantially as described. 21/202 Macmin provide the conveyor for guiding and holding the teeth, substantially as described. 21/202 Macmin provide the conveyor for guiding and holding the teeth, substantially as described. 21/202 Macmin provide the conveyor for guiding and holding the teeth, 21/202 Macmin provide the substantially as described. 21/202 Macmin provide the substantially as described. 21/202 Macmin provide the substantial substantial provide the substantis provide the substantial provide the substantial

Boston, Mass. I claim. ist, Operating the knife by connecting it with the crank, X, in the manner described. 2d, in a paper cutting machine, the combinetic index, t, and graduet I claim. 1st, Operating the knife by connecting it with the crank, X, in the manner described. 2d, In a paper cutting machine, the combination with the gazeof rod, r, index, t, and graduated scale, s, in the manner and for the purpose set forth. 3d, The arrangement of gearing herein described, for regulating the speed of the knife, giving a slow movement on its downward stroke, and a quick movement on its upward stroke, as set forth. 11,794.—CULTIVATOR,—Jared W. Sanford, Byron, Ill. I claim, 1st, The adjustable standards, B, attached to the plow beams. A, and braced by bars, D D', in the manner substantially as and for the purpose herein set forth. 2d. The attaching of the plows, or shares, E, to the standards, B, by having the former at the lower ends of cylindrical rods, c, fitted in stapl, s, d, at the front sldes of the standards, substantially as and for the purpose or the boe, rake, or roller, being used by simply inverting the implement, as set forth. 71,795.—TAG.—Frederick G. Sargeont and Normer U. Benner

forth. 71,795.—TAG.—Frederick G. Sargent and Norman H. Bruce, Graniteville, Mass. We claim the application to the cross metal wire or band, C, or its equiva-lent, of a coating of suitable material for multing such band with the card pa-per of a tag, substantially as described. 71,796.—GRAIN SEPARATOR.—Abram Schenck, Ovid, Mich.

1, 50.—GRAIN SEPARATOR.—ADDAM SCHEMER, OVID, MICH. I claim the combination of the frame, A, with the cross beams, B s, the shaft, , the hubs, D D D, and the wings, I I i, of the ian, the pulley, E, the hoppers, F M1 M2 M3, the flues, N N N, the conductors, O O O, the depressed boxes, K K, the bottom valves, L L L, the weights and cords, J J J, and the valves, 4 G G, or their equivalents, all arranged substantially as described for the unposed designed. Purpose designed. 71,797.—Wooden Wagon Spring.—Anson Searls, San Fran

cisco, Cal. I claim an endless wood spring and perch in combination substantially as

claim an endless wood spring and perch in combination substantially as set forth and described.
71,798.—MACHINE FOR BUNDLING WOOD.—Daniel D. Sherwood, Boston, Mass.
I claim, in combination with the table, c, the hinged jaws, f, having bolts for confining them together, and springs for throwing them apart, arranged substantially as and for the purpose set forth.
Also, the arrangement of the two sets of jaws, with the shelf or shelves, and space between, substantially as and for the purpose set forth.
Also, in combination with the lower jaws and their expanding springs, the treadle, arranged to bring them together, substantially as derived to the more set forth.
Also, in combination with the lower jaws and their expanding springs, the treadle, arranged to bring them together, substantially as derived.
71, 799.—SALIVA PUMP.—A. M. Shurtleff, Boston, Mass.
I claim combination with the such or mouth plece of the saliva cump, an elastic valvular pump or bulk, connected at one end to the mouth plece by a field tube, and having attached to its opposite end a factible pipe feading to the discharge pipe with the saliva reset, by measure at a described.
Also, more more store the pump.
Also, are move enters of the pump.
Also, more movements of the pump.
Also, more the seth or projections on the forward end of the body of the truck.
Also, more provided with the blade, h, the side plece, B, the

I claim, ist, The teeth or projections on the forward end of the body ot the truck. 2d, The adjusting shorel, provided with the blade, h. the side piece, B, the slot, d, the projection, e, the foot guide, a, and the cross bars, c and 1. 3d, The axie or pivot bar, b, when all shall be constructed, combined, arranged and operated as and for the purpose set forth and described. 71,801.—WAGON HUB.—Samuel W. Slocumb, Albany, Ill. I claim, 1st, in combination with the hub, A, formed with an internal an-mular projection, A', two spindles, CC', and the axie, B, when the latteris attached to the spindle in front of their centers, substantially as and for the purpose set forth. 2d, The spindles, C and C', when attached to the axie as set forth and formed with a bearing, D, or friction roller, E, substantially as set fort. 3d, The spindles, C and C', when their sides are constructed with curves of the spurpose set forth. 71, 802.—WAGON BRAKE.—George P. Smith and John Desso,

2.—WAGON BRAKE.—George P. Smith and John Desso, the purp 71,802.-

Lake City, Minn. We claim the bar, G, pivoted to the under side of the front axle and pro vided with a slot for the bolt, J, and a series of holes through which the bars or rods, H and F, connect with it for operating the brake blocks through their bar, J, as and for the purpose set forth. -Low-WATER INDICATOR.-Levi F. Smith, Philadel-71,803.

71,803.—Low-WATER INDICATOR.—Levi F. Smith, Finlauer-phia, P. Iclaim the arrangement of the part, D. recess, a, washer, C, cross bars, e, pipe, A, and whistle, B, substantially as herein set forth. 71,804.—BED BOTTOM.—Samuel A. Smith (assignor to him-self and Edwin E. Woodman), Monroe, Wis. I claim, 1st, The end springs, A A, in combination with rods, C C, sub-stantially as described. 2d, The coil springs, d d, rods, C C, springs, A A, slats, D D, and webbing, ff all combined substantially as specified.

ft, all combined substantially as specified. 71,805.—CARRIAGE.—Ephraim Soyer, New York city. I claim, lst. The front perch, K, secured or swivelled to the top bed and back bar. or either, and pivoted with its rear end or ends to ears, g g, which project from the under side of the carriage body, substantially as herein shown and described. 2d, The combination of the front perch, K, when the same is made and operating substantially as herein shown and detcribed with the ears, g, back bar, J, top bed, F, and C-springs, M, all made and operating substantially as

bar, J, top bed, F, and C-springs, M, all made and operating substantially as set forth. 3d, The king bolt, I, when formed on and suspended from the under side of the upper transome plate, substantially as herein shown and described. 4th, The oil hole, c, in the upper transome plate, when arranged as described, to convey oil to the king bolt which is suspended from and formed on the upper transome plate, substantially as herein shown and described. 7, 806.—BRIDLE BIT.—Jacob Spoonhour, Green Township, and Samuel R. Boyd, Chambersburg, Pa. We claim the eliphical-shaped side plece, marked A, the clasp or bearing, marked B, the roller, marked C, and the screw or rivet, marked D, as represented on the accompanying drawing and hereinbetore explained and set forth.

IOTED. 71,807.—RAILROAD SWITCH.—W. H. Staats, Crescent, N. Y. I claim the combination of the shifting bar, D, and hinged switch bars, C, arranged to operate in relation to the rails of the track and siding, substan-tially as set forth. 71,808.—Spring BED Bottom.—Edward Steinel, Amster

11,000.—DFRING BED BOTTOM.—Edward Steinel, Amster-dam, N.Y. I claim, ist, The bolts, c, and segmental cages, e, in combination with the springs, B, substantially as and for the purpose described. 24, The C-springs, i, and hinged braces, k, in combination with the head plece, H, constructed and operating substantially as and for the purpose de-scribed.

71,809.—Spindle Bolster.—F. A. Sterry, Canton, Mass

71.809.—SPINDLE BOLSTER.—F. A. Sterry, Canton, Mass. I claim, ist, The absorbent or strainer in the bolster, B. consistang of rings fitting snugly around the slotted central part of the bolster and placed in the annular recess, a and of less diameter than said recess, whereby the lubri-cant surrounds the circumference only of the absorbent and is strained through said absorbent to the spindle, as herein shown and described for the purpose specified. 2d, In combination with the absorbent or strainer as described placed in the recess, a, the screw cup, D, fitting air tight upon the top of the bolster, whereby a valy is produced which by screwing up or unscrewing regulates the quantity of oil to be strained through the absorbent to the spindle, as herein setforth for the purpose specified.

herein set 71,810.forth for the purpose specified. -COMPOSITION FOR POLISHING KNIVES.—Aaron W

 71,833.—PORTABLE DERRICK.—Chatham B. Wright, Belmont, Ohio.
 I claim the pawl, Q, and adjustable tripping-block, R, in combination with the revolving detrick, D C H K, and holising rope, J, substantially as herein shown and described, and for the purpose set forth.
 71,834.—CUL/ITVATOR.—Ira Barber, La Porte, Ind.
 I claim the beams, B B, the chain, C, and the pivoted flat bir, D, the double curved shovel, F, and the slotted bar, I I, as substantially as arranged, con nected, and set forth in the annexed and foregoing specification.
 71,835.—HARNESS TRACE.—Thomas S. Judson, Matteawan, New York.
 I claim in combination with a wire interior, the isrplication of cloth and india rubber coatings for forming a trace, when arranged in the manner and for the purposes set forth. Stewart, Middletown, Ohio. I claim the pollshing powder consisting of equal parts of the articles speci-led, when applied and used with the prepared cork, in the manner and for he purposes described.

REISSUES. the purposes described. 71,811.—MILL PICK.—Uzziel Stewart, Berlin, Wis. 1 claim the stock, A, in combination with the grooved pla plate, C, and set screw, B, all constructed and arranged to secur in the stock, substantially as shown and described. Thomas L. Reed (assignor to the Atlantic Tubing Company), Provide R. I. 2,808.-Horse Hoe.-R. B. Dunn, and John C. Flint, Ban-

397

hook, as herein shown and described.
71,820.—DEVICE FOR TRANSMITTING MOTION.—Nathaniel Tbempson, Farmington, Mich.
I claim, 1st, The arrangement of the parts, A B, parallel bars, b b, racks, c c, slide, C, pinion, D, with its shaft, E, plate, F, and rod, k, as herein described.
2d, Giving the lateral oblique movement to the part, B, of the frame by means of the oblique slots, f h, and the bolt, e, and projection, e, working respectively therein, the bar, k, connected with the slile, C, and the projection, g, working respectively therein, the bar, k, connected with the slile, C, and the projection, g, working or applied substantially as shown, to exert a pressure on the bar, k, and the bent rods, o o, arranged in relation with the spring, n, projection, g, and the ends of the oblique slot, h, to relieve the bar k, of the pressure when required.
71, 521.—ADJUSTABLE SEAT FASTENER.—Walter T. Thorn-

k, of the pressure when required. 71,821.—ADJUSTABLE SEAT FASTENER.—Walter T. Thorn-ton (assignor to himself and Alexander D. Wright), Belleville, Mich. I claim the construction of a wagon scat fastening substantially as de-scribed, with plate, A, projections, B B, etc., cap, C, rack, D, provided with scat rest. E, the catch, F, and the spring, G, or their (quivalents, for the pur-pose set forth.

Descent rest. L., use catch, r, and the spring, G, or their (quivalents, for the purpose set forth.
 71,822.—BURGLAR ALARM DOOR LOCK.—Ezekiel Tracy, Kansas City, Mo,
 1 claim the combination of the lever bar. B, and supplementary bolt, Q, when arranged between the mechanism of a lock and a suitable alarm, for operating substantially as and for the purpose described.
 71,823.—FORGE HAMMER.—Benj. Walker, Greenpoint, N. Y. I claim, 1st, The combination with a power hammer having a spring or elastic and faxible device interposed described.
 7. rod, 1. and spring, m, or their equivalents, for changing the position of the fultrum of said flexible device to vary, while at work, the stroke of the hammer without altering its velocity, all constructed and arranged substantially as specified.

mer without altering its velocity, all constructed and arranged substantially as specified. 2d, The arrangement and combination of the lever, K, slide, J, provided with crooked slot, s, rod, t, and bar, u, for action on the friction block, r, substantially as and ior the purpose set forth. 3., The cylinder or chamber, H, with its valve, k, in combination with the hammer stem, all constructed and arranged for operation together substan-tially as and for the purpose specified. 4th, The combination of the screws, v, and bolts, x, with the key or wedge, M, and tongue, w, for holding and adjusting the anvil, as herein set forth. 71,824.—SAFETY HOOK FOR WATCH CHAINS.—Antony Wal-lach (assignor to himself and Adolph Wallach), New York city. I claim the tongue, i, attached to the shank, b, by the pin, o, so as to turn aside from the hook, c, in combination with the nut, d, as and for the pur-poses specified. 71,825.—BRAKE FOR SLEDS.—Samuel H, Wallize, Washing-71.825.—BRAKE FOR SLEDS.—Samuel H. Wallize, Washing-

71,825.—BRAKE FOR SLEDS.—Samuel H. Wallize, Wasning-tonville, Pa.
I claim the construction and arrangement of the levers, H K and M, with their rollers, L and N, when combined with the drag bar, D, and operating the brake, G, as herein described and for the purposes set forth.
71,826.—PLUMBERS' AND PAINTERS' LAMP.—George Wanier (assignor to himself and Franz Wanier), New York city.
I claim, 1st, The lamp vessel, B, provided with a pipe, D, in combination with a lamp, A, and case, C. allarranged and operating substantially as and for the purpose specified.
2d, The lower stand, C, in which the lamp, A, is placed, in combination with the upper stand, C, and vessel, B, constructed and arranged substantially as and for the purpose specified.
3d, An automatic blow pipe, made to blow alcohol or other steam through the fame ot a lamp, the steam being created by the same fame through which it is forced, substantially as herein shown and described.
71,827.—PLOW WHEEL.—J. B. Webster and Robert Baxter, Stockton, Cal.

71,827.—PLOW WHEEL.—J. B. WEUSTEI and RECOVERENT AND RECO

Mich. Iclaim an improved horse hay fork, having a worm screw, A, on a spiral shank, a, in combination with a handle, B, arranged and operating substan-ticilly as herein described. 71,830. — CONCENTRATING CELESTIAL AND TERRESTIAL

GLOBES.—Hugh Williamson, New York city. I claim, ist, The ter restrial globe, G, hung within, and having the same axis and center with the celestial globe, C, in manner substantially as above set

and center with the celestial globe, C, in manner substantially as above set forth and described. 2d, As a new article of manufacture, a transparent celestial globe, made of two holiow hemispheres, C C', having the constellations upon them, and the line, N, of the eluptic, and the equinoctial and solstitial colures, L and M, when such hemispheres are adapted to receive terrestrial globe and univer-sal horizon, and with the line of their junction forming the celestial equator, as herein shown and described. 3d, The universal horizon, H, suspended from the forked arms, I, of the axis, D, in manner and for the purposes substantially as set forth and de-scribed.

scribed. 4tb, The terrestrial globe, G, and universal horizon, H, in combination with the transparent celesual globe, C, in manner and for the purposes substan-tially as above set forth and described. 71,831.—CORN CAKE MOLD.—Benjamin Witherell, Charles-

1, 501.—CORN CAKE MOLD.— Denjamini withereni, Charleston, Mass. I claim the combination and arrangement of the two series of adjustable knives with each other, the flange, G, the platen and its series of followers, provided with springs, asspecified, the whole being to operate with the bed, A, and the frame, B, thereof, substantially in manner and for the purpose as hereinbefore explained. 71,832.—HARVESTER.—W. A. Wood, Hoosick Falls, N. Y. Leistm Lt. Connecting the fingreapher and entiting concentre of a movie.

I claim, ist, Connecting the finger-bar and cutting apparatus of a mowing machine to the main frame thereof by a yielding or spring connection, botted rigidly at one end to the front outer corner of the main frame, and hinged at the other end directly to the shoe piece, which supports the finger bar and cutting apparatus

the other end directly to the snoe piece, which supports the larger data and cutting apparatus. 2d, The use, in a mowing-machine, of a shoe piece or runner, which supports the funger beam and cutting apparatus. When said shoe piece is held in place at its rear end by a stirrup or loop passing over an axie, and is held laterally by a yielding spring connection, hinged at its lower end to the shoe, and bolted at its upper end to the front outer corner of the main frame. 71,833.—PORTABLE DERRICK.—Chatham B. Wright, Belmont Ohio

2,809.-HARVESTING MACHINE.-David J. Marvin, Stockton,

398

Cal. I claim, 1st, In a combined header and thrasher, so pivoting or hinging the cutter frame upon the main axle, a, that it can be moved longitudinally, and also raised or lowered at pleasure, substantially as and for the purpose speci-fied.

The failed of lowered at pleasure, substantially as and for the purpose spec-fied. 2d, In a combined header and thrasher, having its cutter 'frame mounted or hinged as above described, the combination and arrangement of the bar, a', posts, b' b', pulley, d', cord, c', and crank rod, N, substantially as and for the purpose herein set forth. 3d, The arrangemement of the sickle-plate, h, aprons, 2 and 3, corruzate feed roller, B, thrashing cylinder, P, fan, S, inclines, o p, straw-carrier, D, screen, E, conveyor, F, and elevator, G, substantially as described. 4th, In a combined heading and thrashing-machine, as above described, the arrangement of the lever, A, swinging axle, a, and gear wheels, b' Q, for the purpose of throwing the thrashing and cleaning mechanism into or out of gear, substantially in the manner specified.

### DESIGNS.

2,844.-COOK'S STOVE.-Conrad Harris and Paul W. Zoiner Cincinnati, Oho. 2,845.—DECORATING CROQUET-BALLS AND MALLETS.—Chas. Wright Kirby, New York city.

## PENDING APPLICATIONS FOR REISSUES.

Application has been made to the Commissioner of Patents for the Reissue of the following Patents, with new claims as subjoined. Parties who desire to oppose the grant of any of these reissues should immediately address MUNN & Co., 37 Park Row, N. Y.

39,102.—LAMP BURNERS.—Wm. Painter, Baltimore, Md., and Charles Painter, Owing's Mills, Md., assignces of Wm. Painter, aforesaid. Dated June 30, 1863. Application for reissue received and filed Oct. 26, 1867.

We claim having the side pieces, h, and the ends, gg, constructed and arranged in reverse inclined positions, in the manner herein shown and de scribed. The combinetion of the side

scribed. The combination of the attachment above specified with the tubes, F A, the latter being screwed into the fountain or body, B, of the lamp and en-closing the wick adjusting wicels, b, as set forth. Enclosing the wick ratchets, b b, within the tube, A, closed at its upper end to prevent the escape of vapor or odor as set forth. Making the outer case, A, adjustable upon the tube, A, so that the hight of the cap, C, may be regulated as and for the purpose set forth.

### Advertisements.

The value of the SCIENTIFIC AMERICAN as an advertising medium cannot be over-estimated. Its circulation is ten times greater than that of any similar journal now published. It goes into all the States and Territories, and is read in all the principal libraries and reading rooms of the world. We invite the attention of those who wish to make their business known to the annexed rates. A business man wants something more than to see his advertisement in a printed newspaper. He wants circulation. If it is worth 25 cents per line to advertise in a paper of three thousand circulation, it is worth \$2.50 per line to advertise in one of thirty thousand.

### RATES OF ADVERTISING.

Back Page, for engravings......\$1.00 a line. Inside Page......40 cents a line. Inside Page, for engravings.....60 cents a line.

GENTS WANTED-Good Inducements -Please address, with stamp, Box 224, Danbury, Conn. A

CLERGYMEN would find much matter in The Phrenological Journal to befound nowhere else FOR THE BEST FRICTION CLUTCH PULLEY, apply to HUTCHINSON & LAURENCE, SDeystreet, New York. 25 4

 $\begin{array}{c} \hline \\ P_{at} \\ \hline \\ Shop-A Machinist preferred. Address \\ R. D. E., Station C, New York. \end{array}$ 

S MALL STEAM ENGINES, From 2 1-2 to 8 Horse-Power, manufactured and in store sale by D to 8 Horse-Power, manufactured and in store. For sale by JOHN F. C. RIDER, South Newmarket, N. H., or 47 Dey st., New York. 25 17

A LLEN'S PATENT For Preventing and Removing the Scale from Steam Boilers of P Removing the Scale from Steam Boilers, can be used y time while the Envine is working. For particulars ess ALLEN & NEEDLES, 4] 41 South Water street, Philadelphia. at an, address 25 4]

**FOR SALE-A** Paper Mill, complete in manufacturing paper out of rags or straw. Run by a nev-er-failing and abundant supply of water. Address Paper Mill, Box 1055, indianapolis, Ind. 25 tf

DECK'S PATENT DROP PRESS, All Sizes, on hand or made to order at short notice, by thepatentees and sole manufacturers. MILO PECK & CO., 25 18 ] 294 Elm st., New Haven, Conn.

MERCHANTS should Read The Phreno-logical Journal to learn how to select trustyclerks.

DOUGLASS' PATENT SELF-FEED Send for Illustrated Drill. The simplest and best in use. 354 HUTCHINSON & LAURENCE, 8 Dey st.

INVENTORS having Patents to sell will and it to their advantage to visit GEO. M. DANFORTH & CO.'S Inventors' Exchange,

512 Broadway, New York, Opposite St. Nichola

46,219.—FIRE ENGINE.—The Gould Machine Company (as-signees by mense assignments of John N. Dennisson), Newark, N. J. Dated Feb. 7, 1865. Application for reissue received and filed Nov. 22,1867. We claim, ist, A force pump which may be adapted to throw a larger or smaller quantity of water at each stroke by varying the effective area of its piston surface in any manner substantially as herein set forth. 2d. A force pump provided with one or more parts or passages, the openings of which will rehere a part of the piston surface from labor or pressure on the water, so that the whole power of the steam piston can be applied to the water delivered from the pump by the operative parts of the piston. 3d, Increasing or diminishing the effective area of the pump or pumps, by means of a valve placed in the partition between them, or by other means substan Jally the same, so that the quantity of water discharged at a stroke can be increased or diminished at pleasure, without altering the speed of stroke.

an bailing search of diminished at pleasure, without altering the speed or stroke.
69,181.—BUCKLE — Ezra Cole, Fairfield, Mich. Dated Feb. '4,1867. Application for reissue received and filed Nov. 23, 1867.
I claim the buckle constructed as described, consisting of the euryed frame, A, having at one end the plate, C, provided with a downward projection or lug, D, in combination with the ball, E. whose pins, F, rest and slide upon the upper edges of the curved frame, A, as herein described, as and for the purpose specified.
49,799.—PLOWS.—William S. Spratt, West Manchester, Pa.— Dated Sept. 5, 1865. Application for reissue received and filed Nov. 23, 1867. Div. A.
I claim making a mold board for steel plows, with a bed for the plow share, said mold board and share bed, the whole being constructed and arranged aubstantially as herein described and for the purpose set forth.
49,799.—PLOWS.—William S. Spratt, West Manchester, Pa.— Dated Sept. 5, 1865. Application for reissue received and filed Nov. 23, 1867. Div. A.
I claim making a mold board for steel plows, with a bed for the plow share, said mold board and share bed, the whole being constructed and arranged aubstantially as herein described and for the purpose set forth.
49,799.—PLOWS.— William S. Spratt, West Manchester, Pa.— Dated Sept. 5, 1865. Application for reissue received and filed Nov. 23, 1867. Div. B.
I claim making a mold board for steel plows with a bed for the plow share, said mold board and share beel. Being made in one or more parts, with the land dide welded to the share being the superstance and arranged substantially as herein described and for the purpose set forth.
52,297.—ToBACCO PIPE.—Gustav Lauteuschlager, Cincinnati, 192.

52.297.-TOBACCO PIPE.-Gustav Lauteuschlager, Cincinnati, 52,297.—TOBACCO PIPE.—Gustav Lauteuschlager, Cincinnati, Ohio, and George L. Gott, New York city. Dated Jan. 30, 1866. Applica-tion for reissue received and filed Nov. 25, 1867.
We claim a bowl or a nicotin receptacle of a tohacco pipe, made of coal dust mixed with pitch or other suitable cement, and formed substantially as and for the purposes described.
1,493 (Whole No. 32,497).—CORK MACHINE.—Isaac Good-speed, Nor wich, Conn., A. A. Goodspeed, Putnam, Conn., and E. S. Steb-bins, Worcester, Mass. Dated June 4, 1861. Ap plication for reissue re-ceived and filed Nov. 20, 1867.
We claim the following to be the invention of the said Isaac Goodspeed. that is to say.—

525 MILES

OF THE

ARE NOW COMPLETED.

This brings the line to the Eastern base of the Rocky

Mountains, and it is expected that the track will be laid

thirty miles further, to Evans Pass, the highest point on the road, by January. The maximum grade from the

foot of the mountains to the summit is but eighty feet

hundred. Work in the rock cuttings on the western slope

will continue through the winter, and there is now no

reason to doubt that the entire grand line to the Pacific

The means provided for the construction of this Great

National Work are ample. The United States grants its

Six Per Cent Bonds at the rate of from \$16,000 to \$48,000

per mile, for which it takes a second lien as security, and

receives payment to a large if not to the full extent of its claim in services. These Bonds are issued as each twenty

mile section is finished, and after it has been examined

by United States Commissioners and pronounced to be in all respects a first-class road, thoroughly supplied with

depots, repair shops, stations, and all the necessary rolling

The United States also makes a donation of 12,800 acres of land to the mile, which will be a source of large reve-

nue to the Company. Much of this land in the Platte Val

ley is among the most fertile in the world, and other large

portions are covered with heavy pine forests and abound

The Company is also authorized to issue its own First

Mortgage Bonds to an amount equal to the issue of the

Government and no more. Hon. E. D. Morgan and Hon.

Oakes Amesare Trustees for the Bondholders, and deliver

the Bonds to the Company only as the work progresse

so that they always represent an actual and productive

The authorized capital of the Company is One Hundred

Million Dollars, of which over five millions have been

EARNINGS OF THE COMPANY. At present, the profits of the Company are derived only

from its local traffic, but this is already much more than

sufficient to pay the interest on all the Bonds the Compa

na can issue, if not another mile were built. It is not doubted that when the road is completed the through

traffic of the only lineconnecting the Atlantic and Pacific

States will be large beyond precedent, and, as there will be no competition, it can always be done at profitable

It will be noticed that the Union Pacific Railroad is in fact, a Government Work, built under the supervision of Government officers, and, to a large extent, with Govern

ment money, and that its bonds are issued under Govern-

ment direction. It is believed that no similar security is

so carefully guarded, and certainly no other is based upon larger or more valuable property. As the Company's

to the mile, while that of many eastern roads is over

will be open for business in 1870.

stock and other equipments.

in coal of the best quality.

paid in upon the work already done.

value.

cation to

WM. HARSEN, Patentee and Manufacturer, Green-point, L. I. Economy in Steam. Economy in Space. Economy in Cost.

YOUR "Sweetheart," would thank you for The Phrenological Journal. In it she would find the means by which to judge character correctly.

**F**OR SALE CHEAP—A Fine, Large, Com-pound Microscope, in good order, London Make, with a large Magnet and an Artificial Horizon. Apply to J. WOOD, 22 South William st., N. Y. eity.

THE REPEATING LIGHT or POCKET MATCH, at wholesale and retail. Send 55 cents for sample. Address W. H. S., Box 635, Springfield, Mass.

EDITORS should read The Phrenological Journal and learn how to make perfect newspapers.

THE SCIENTIFIC AMERICAN 0 "The health, pleasure, and comfort of the ska teris greatly increased " by the use of the ind

lida

CHEMICAL OR

Ľ HOT SKATE. Ž

Send for Circular and testimonials, or inc 37, and receive by Express "the only comp kate in the world." Liberal d scount to Agents and the Trade. Address res

"HOT SKATE CO.,"

0.," iam st., New York. 35 William st.,

AYLOR'S GROOVING MACHINES-

TAYLOR'S GROUVING BROTHING OF A CONTRACT OF

HOLIDAY PRESENTS.— Kelso's Cyphering Machine (by mail, \$1), beanti-tuily finished in a handsome case, as a Birthday, Christ-mas, or New Years' Present, cannot be beat. Agents wanted. 1; pays. SAMUEL J. KiLSO, 194 Jefferson Avenue. P.O. Box 653, Detroit, Mich. 24 3

RAILROAD, STEAMSHIP, MANUFAC-turers, and Engineer's Supplies, of all kinds, at 24 26] M. T. DAVIDSON & CO.S. 84 John st., N.Y.

WANTED-One or two sets good second hand Woolen Machinery. Those having such for sale will address WM. MOORE, Kokomo, Ind. 24 5\*

WANTED - Sunflower, Pumpkin, and guantity on hand. To be delivered in the city. Lowest cash price. Address 24 S] 70 and 72 Reade st., New York.

SCHOOL TEACHERS should read The Phrenological Journal, and learn to classify their students. Also to govern them wisely, \$3 a year.

We claim the combination composed of one or more cutters, a. tapering ruldes of frustra, be (or the equivalent of the latter), the rotary shaft, d, and mechanism for advancing such cutter, or cutters, with respect to said shaft, while it and the cutter, or cutters, may be in revolution, the whole be-ing to cut a conic frastam for a slab of cork, or other material. We also claim the combination of the same and mechanism for holding the cork slab in phese with respect to and while being cut by the cutters, such mechanism being the bunter, b, and its adjuncts, as bereine one specified. We also claim the combination can be only of our of more cutters, a, a statistic cutter, and the shaft, but a mechanism for remacting the cutter, or cutters, after a cork or stopper may have been formed by them as specified. We also claim the combination of the shaft, d, may be in revolution. 49,165. — CRANK PrN BOXES. — Thomas We lch...—Churchville, N. Y. Dated Aug. 1,1865. Application for reissue received and filed, Nov. 7, 167.

27, 1667. 1st, I claim in combination with adjustable boxes in harvesters, a pitman so unlied therewith that it will move freely, or work independently of the boxes without cramping or binding the parts, for the purpose set forth. 2d, in combination with the adjustable boxes and independently acting pit-man, a set screws, s, for the purposes set forth. 49,183.—HARVESTER.—Thomas Welch, Churchville, N. Y. Dated Aug. 1, 1865. Application for reissue received and filed Nov. 27, 1677. I claim, 1st. Providing the crank at boxes of the purpose of the screws of the screws bar of

Dated Ang. 1, 1865. Application for relastic received and filed Nov. 27, 1867. I claim, ist, Providing the crank pin box of a harvester with an oil reservoir, for the purpose set forth. 2d, The crank pin sto project by or around the end of the crank pin s to project by or around the end of the crank pin s to project by or around the end of the crank pin s to project by or around the end of the crank pin s to project by or around the end of the crank pin s to project by or around the end of the crank pin s to project by or around the end of the crank pin s to project by or around the end of the crank pin s to be filled with an oil reservoir, a screw cap, G, or its equivalent for the purpose of allowing the reservoir to be filled with an and revent the scape of unnecessary oil therefrom. 4th, A spherical taper pin, or conical shaped joint, for connecting the pit-man and knife head of a harvester, when the parts of said joints are held to-gether by means of a bolt passing into or through the knife head, for the pur-pose set forth. 5th, in combination with a spherical taper pin, or conical shaped joint, se-cured by a bolt as above specified, a washer made of leather, iron, inda rub-ber, or any other suitable material, and used upon the said boilf for the pur-pose set forth.

IF NOTE.—The above claims for Reissue are now pending before the Pat ent Office and will not be officially passed upon until the expiration of 30 days from the date of filing the application. All persons who desire to

any of these claims should make immediate appli oppose the grant of

MUNN & CO., Solicitors of Patents, 37 Park Row, N.Y.

YOUR DAUGHTER would thank you for The Phrenological Journal, with its instructions on health and beauty. Only \$3 a year.

PORTABLE STEAM ENGINES, COMbining the maximum of efficiency, durability, and economy with the minimum of weight and price. They are widely and favorably known, more than 600 being in use. All warranted satisfactory or no sale. Descrip-tive circulars sent on application. A ldress J. C. HOADLEY & CO., Lawrence, mass. 1 tf

WOODWORTH PLANING MA-W chines, Molting, Mortising, Tenoning, and Sash Machines, Scroll Saws, Re-Siliting Mills, Circular-Saw Mills, Spoke Lathes, Daniels's, and Gray & Wood Plan-ers, Shafting Fulleys, etc., at reduced prices, Address CHAS. H. SMITH, 24 6] 135 North 3d st., Philadelphia, Pa.

BROWN'S PATENT LOW-WATER RE-porters, a certain preventive from the explosion of Steam Boilers by reason of low water. Warranted the most reliable and most simple low-water indicator ever offered. Sole Agents for New York State. 24 131 34 John st., New York.

WANTED-

VV To make an agreement with some man or com-pany to go to Cahfornia to put up or run machinery. Feels himself fully competent to do or control work, and can give the best references as to ability and morni char-acter. Address "M.L.S.," Box 141, Columbus, Miss.24 2\*

BARREL MACHINERY. — Greenwood's Patent Stave and Heading Machinery, for Tight and Slack Work. Geddis's Fatent Barrel Heaters. G. L. Ben-the Fatent Convex Emery Wheels, for Grumming and Starpening Sawa. JUIN GREENWOOR. Rochester Barrel Machine Works Rochester, N. Y.24 13\*tf

MECHANICS should read The Phrenolog-ical Journal, and learn how to select boys to learn

### For Sale.

A Horizontal High-Pressure Steam Engine, 18-in. cylinder, 2-ft. crank, heavy belt fly wheel, 12 ft. diameter, 20-in. face. Also, one good blower, 8-it. shell 112, in. pipe. One 40-hundred fly wheel, 10-ft. diameter, and several centrifugal power pumps. All the above in good order and belag replaced oy machines of greater capacity. An immediate purchaser can make excellent terms. Address R. N. GERE, President Syracuse Iron Works, Syracuse, N.Y. 24 3

## CAUTION .--

Ż

CAUTION.--We are the Sole Agents. in New York and its vi-vicinity, for the Silver Lake Manufacturing Co.'s Patent Lubricating Packing for Steam nogines, Pumps, etc. All parties are cantioned against the use or sale of any pack-ing made from dry soap stone or other powdered sub-stances used in any fibrons material. M. T. DAVIDSON & CO. 24 13] 81 John st., New York.

A GENTS WANTED-In every County and State of the United States. Men who have a practical knowledge of Flour Milling, or are skilled in other machinery, to sell Teahl's Patent scilt tightening anti-friction Mill Bush. This Bush is gotten up on entire-ly new principles, and, thus far, has no rival to compet e with, and can be sold wherever exhibited to millers. Half of the profits are allowed to good agents. For partice ulars and descriptive circular address. John H. TFAHL, Eberly's Mills, cumberland county, Pa. 24 2\*

SCHLENKER'S PATENT BOLT CUT-ting Machine.-The Best in Market.-Two Sizes, ent-ting bolts from % to 3 inches. Up to 2½ inches, once pass-ing over their on is sufficient for cutting a perfect thread-either V, square, or wood screw. Heads to ät the ordina-ry lathe or other bolt cutting machines, turnished to

STEAM and GAS FITTERS, Also, Plumb-er's Goods, and Tools of all kinds. Quinn's Patent Bolier Ferrule, the only Sure Remedy for a leaky Tube. Also, Steam Gages, Gage Cocks, Water Gages, safety Valves, and Fee i Pumps, for sale oy JOHN F. C. RIDER, 47 Deyst., N. Y. Manufactory at South Newmarket, N. H. 25 17 YOUR SON would be greatly benefitted by reading The Phrenological Journal. He would learn how to make the most of himself. \$8 a year. POSITIVE STEAM PUMP,

**Union Pacific Railroad** Running West from Omaha

ents.

Send for circular to J. W. COLE, Manufacturer's Agent, No. 205 Broadway, New York. 1\* ACROSS THE CONTINENT,

512 Broadway, New York, Opposite St. Micholas Hotel.	TIDOM MODERA CD DONDO	bradenes. The to govern them whelly, we year	either V, square, or wood screw. Heads to fit the ordina-
Refer by Permission to John S. Appleton, of Appleton & Co., Publishers, 445 Broadway, N. Y.; Hon. Jonathan	FIRST MORTGAGE BONDS		ry lathe or other bolt cutting machines, furnished to
& Co., Publishers, 445 Broadway, N. Y.; Hon. Jonathan		CTONE COAL FURNACE	order. Also nut taps furnished to order. Send for cir .
E. Field, Stockbridge, Mass.; Hon. Robt. McClelland, De-	are offered for the present at 90 CENTS ON THE	The best inducements ever offered to parties who	circular. Address R. L. HOWARD, Buffalo, N. Y. 24 8
troit, Mich., formerly Sec. Int., Washington; Hon. A. B.	DOLLAR, they are the cheapest security in the mar-	wish to engage in the manufacture of Iron from Stone	
Olin, Judge Supreme Court, Washington, D. C. 25 4*		Coal. Practical Furnace Men preferable. For further	TANGINE LATURE TOON DIANEDS
	ket, being more than 15 per cent lower than U.S. Stocks.	particulars address LEWIS DAVIS,	ENGINE LATHES, IRON PLANERS, Upright Drills, Bolt Cutters, Compound Planers,
©TEAM ENGINES and BOILERS, Steam	They pay	24 2*] Jackson C. H., Ohio.	Upright Drills, Bolt Cutters, Compound Planers,
Pumps, Engine Lathes, Planers, Shaping Machines,	Lucy puy		Siotters, Shapers, Gear-Cutting Engines, Universal Chuck
Brass Finisher's Tools, and Machinists' Tools of all kinds.	SIX PER CENT IN GOLD.	T TOODING DA ATT N T A D	Twist Drills, Ratchet Drills, etc., at reduced prices. Ad-
Also, Grist Mills, Cotton Gins, Saw Mills, Wheel and Hub	bix i hit ohit in dolla,	<b>E</b> COUNT'S Patent Hollow Lathe Dogs,	dress CHAS. H. SMITH, 24 12] 135 South 3d st., Philadelphia, Pa.
	or over NINE PER CENT upon the investment, Sub-	1 8 Sizes, from 3 to 2 inches	24 12] 135 South 3d st., Philadelphia, Pa.
IOUNE C RIDER'S		12 Sizes, from 3; to 2 inches	
47 Dey st. New York.	scriptionswill be received in New York at the Company's	Improved Machinists Clamps, 5 sizes\$11 (0	Sault's Patent
Manufactory at South Newmarket, N. H. 2517	Office, No. 20 Nassau street, and by	Stout Boiler-makers' Clamps\$ 4 00	
		All with Steel Screws, well litted. Send for circular	TRICTIONLESS Locomotive Valves, easi-
	CONTINENTAL NATIONAL BANK, No. 7 Nassau st.,	16 6eo* C. W. LE COUNT South Norwalk, Ct.	In applied, requires no changes
STEEL CASTINGS.	CLARK, DODGE & CO., Bankers, No. 51 Wall st.		y applied; requires no changes. 24 tf] M. & T. SAULT, New Haven, Conn.
		THE DECEMPTION DOLD TO MEDDI	M. CI. SAULI, New Bayen, Conn.
TTAVING INCREASED OUR FACILI-		THE BEST BOLT CUTTER IS MERRI	
ties, we are now prepared to do Job Steel Castings	and by the Company's advertised Agents throughout the	MAN'S PATENT-Which cuts a full, smooth thread	<b>V</b> TALUABLE TOY PATENT For Sale
of all descriptions, to pattern. Address SCHENECTADY STEEL WORKS,		at once passing over the bolt. The dies revolve, are in-	
SCHENECTADY STEEL WORKS,		stantly adjustable to the slightest variation, and open to	V The Metamorphoscope, Patented Nov. 12th, 1867, is
25 tf ] Schenectady, N. Y.	other funds par in New York, and the bonds w ll be sent	release the bolt. Foreign Patents for sale. Send for cir-	a toy that contains a greater variety of pleasing and in-
	free of charge by return express.	culars. H. B. BROWN & CO.,	teresting features than anything in that line ever invent
	A New Pumphlet and Map, showing the Progress	20 tf] New Haven, Conn.	ed. Through its peculiar but simple combinations, over
THE PHRENOLOGICAL JOURNAL for			four thousand changes of figures are produced, originally numbering but sixteen (usually) caricatures, formingex.
December contains 17 portraits of distinguished men	of the Work, Resources for Construction, and Value of	Wowth Wound Attention !	tremely droll and laughable combinations. We make it
with their biographics:-Geo. Peabody, President Wool-	Bonds, may be obtained at the Company's Offices, or of	Worth Your Attention!	a Spelling Book of thousands of words. Ever varied land-
sey, Elias Howe, Oliver Cromwell, Rev. Drs. Worcester		TE you desire the controlling manufacture of	scapes can be formed by this simple apparatus. Especial
Glies, Silver, Hibbard, Stuart, Ager, Hayden, and others,	its advertised Agents, or will be sent free on application.	F you desire the controlling manufacture of	attention is called to an entirely new and varied panora-
The Sultan of Turkey, and a Glance at his Empire; Our	TATIN T CIRCA Three survey	the best cheap Fruit Box ever invented (a new thing)	ma for public assemblies, that can be produced at a triff-
Social Relations; the late Paris Exposition; Unmarried;	JOHN J. CISCO, Treasurer.	address A. M. WARD, New Britain, Conn. 24 2	ing cost. This extremely valuable feature, combined
What shall we do with Old Maids? History of the New	New York, Nov. 23d, 1867. 25 2		with the Toy, makes the Metamorphoscope a very desir-
Jerusalem, or Swedenborgian Church; Saints and Sin-	New IOFA, NOV. 200, 1001. 20 2	TOUD WIND	able Patent. The whole or State Rights will be sold low.
ners; and much other instructive matter. End of Vol.		<b>VOUR WIFE</b> will thank you for The Phre-	Agents wanted to introduce it. A sample of the Toy fur-
45. A new volume begins with the next number. Now	AWYERS should read The Phrenological	nological Journal, with its suggest ons for training	nished for fifty cents. For further information address
is the time to subscribe-only \$3 a year. Address		children. Only\$3 a year by post. Address	the Patentees and Manufacturers, GOODES, MILLER &
25 2] S. R. WELLS, 389 Broadway, New York,	I Journal, that they may read clients and culprits.	S. R. WELLS, New York.	MORFORD 658 Franklin at Philadelphia. 94 2*

WOODWOR'TH PLANERS A SPE-CIALTY-From new patterns of the most ap-proved style and workmanship. Wood-working Machine-ry generally. Nos. 24 and 26 Central, corner Union street, Worcester, Mass. 12 15\*tf] WITHERBY, RUGG & RICHARDSON. STOCKS, DIES, AND SCREW PLATES, Horton's and other Chucks. JOHN ASHCROFT, 50 John st., New York. 21 12 AMERICAN EMERY. WOODWARD'S ARCHITECTURE WOODWARD'S ARCHITECTURE AND RURAL ART, No. ONE. Iso Designs and Plans for Cottages, Farm Houses, Barns, and Grounds. Postpaid, 81 50. RURAL ART, NO. TWO. Designs for Country and Suburban houses, with examples of French ROOD WARD'S COUNTRY HOMES. 150 Designs and Plans. Postpaid, 150. WHEELER'S RURAL HOMES. Houses for Country Life. Postpaid, 82 00. JACQUES' MANUAL OF THE PROPLE. The Villa, Mansion, and Cottage. Postpaid, 83 00. JACQUES' MANUAL OF THE PROPLE. 120 designs to acale, quarto, postpaid, 81 50. CUMMINGS' ARCHITECTURAL DETAILS. 714 designs to acale, quarto, postpaid, 100 00. GEO. E. WOODWARD, 191 Broadway, New York, 24 3] A RROWSIC EMERY, Manufactured at Bath, Me. All numbers from fourup to one hundred and twenty. The only real mine in the world, excepting in Turkey. For sale in quantifies to suit, at reduced pri-ces, by STANWOOD, McLELLAN & FULLER. 24 Central street, Boston. WIRE ROPE. Manufactured by JOHN A. ROEBLING Trenton, N. J. ROR Inclined Planes, Standing Ship Rig-ging, Bridges, Ferries, Stays or Guys on Derricks and Cranes, Tiller Ropes, Saak Cords of Copper and Iron, Lightning Conductors of Copper. Special attention given to hoisting rope ot all kinds iter Mines and Elevators. Ap-ply for circular, giving price and other information.22184t A SHCROFT'S LOW WATER DETECT-or will insure your Boiler against explosion. JOHN ASHCROFT, 50 John st., New York. 21 12 From Stanly Rule and Level Co., New Britain, Conn. "We have been using some numbers of your Emery on steel, and it groves good satisfaction. If it proves to work as on trial, thus far, we shall use nothing else. For some reason, London emery does not give us good satisfaction on steel. SHEET AND ROLL BRASS, BRASS AND COPPER WIRE, GERMAN SILVER, #TO. Manufactured by the THOMAS MANUFACTURING CO., Bristol, Conn. Thomaston, Conn. Special attention to particular sizes and widths for Type Founders, Machinists, etc. 2 26\* Our men, who work by the job, say your Emery is better than any English or American Emery they ever used. BOILER FELTING SAVES TWENTY-JOHN ASHCROFT, 50 John st., New York. Mackintosh Hemphill Co., Pittsburgh, Pa.: The quality of your Emery Cloth is excellent. 22 9\* 
 PATENT
 SHINGLE,
 STAVE,
 AND

 Barrel Machinery, Comprising Shingle Mills, Head-ing Mills, Stave Cutters, Stave Jointers, Shingle and Heading Jointers, Heading Rounders and Planers, Equal-ting and Cut-off Saws. Send for Illustrated List, FULLER & FORD,

 17
 13\*tf1
 322 and 284 Madison street, Chicago, Ill
 HUTCHINSON & LAURENCE, 8 Dey street, New York. Steam Engines and Bollers, Iron and Wood-working Machinery New and Second-hand, Machinists' Supplies, etc., General Agents for Jud-son's, and other improved Governors. 22 4 SEND FOR A DESCRIPTIVE CATA-IBERAL ARRANGEMENTS WILL BE made with parties who wish to build the Ohio Reap er and Mower, by J. A. SAXTON, Canton, Ohio. 224\* Show & Justice's DEAD STROKE POWER HAMMER, Manufactured and forsale by PHILIP S. JUSTICE. 42 Cliff st., New York, or 14 North 5th st. Philadelphia **PRATT, WHITNEY & CO.,** HARTFORD, CONN. ers, Drills, Screw and Milling Machines, Water Motors, etc., unsurpassed for nice construction, strength, dura-bility, and convenience. 22 13 **PATENT IMPROVED ENDLESS OR** BAND SAW MACHINES, where saw breaking is entirely prevented; they run one-third iaster than any other band saw. Also, a narrowersaw, than usual, can be used and produce from three to five times more work than any of the best up-and-down saws in use; save much pow-erandstock. Refer-neescan be given from almost any part of the country. Machines for cutting hoards are in pro-cess of building. We also manufacture well designedoval and other wood turning lathes, double adjustable spindle boring machines, circular saw mandrik, shafting pulleys, flanges, etc. FIRST & PRYIBIL, 206-] 175 and 177 Hester st, New York city. FOR ENGINE BUILDERS' AND STEAM Fitters' Brass Work, address F. LUNKENHEIMICK, F. LUNKENHEIMICK, Cincinnati Brass Works. ANTI-INCRUSTATION, OR BOILER Powder of H. N. WINANS, 11 Wall st., New York, removes old scale and prevents new deposts. 12 years' use proves it efficient and uninjurious. 24 3\* 10 26\*] G REAT ECONOMY IN FUEL.-WHEELER & WILSON, 625 BROAD-way, N. Y.-Lock-stitch Sewing Machine and But-onhole do. U TREAT ECUNOMY IN FUEL.— The Washington Iron Works' New Steam Righte, with Variable Cut-off, worked by the Governor patented by Wm. Wright, Oct. 1866, is the most perfectly simple and conomical Engine yet introduced, saving 50 per cont in fuel. This engine takes the lead ot all others, and is being public the context of the period of the saving solution delphia, and in the principal manufacturing districts of the context. For information address WASHINGTON 1RON WORKS, Newburgh, N. Y., Or apply at the office of the Company 51 Unerty st. UCIUS W. POND, BALL & CO., SCHOOL STRIET, WORCESTER, MASS., Manufacturers of Woodworth's, Daniel's, and Gray & Wood's Planers, Sash Molding, Tenoning, Mortising, Up-right and Vertical Shaping, Boring Machines, Scroll Sawa wood a variety of other Machines and articles for working wood Iron and Wood Tools, PAT. ERASER PATENT INK ERASER, BURNISHER Newburgh, N. Y., Or apply at the office of the Company, 57 Liberty st New York City. Circulars sent to order. 22 tf And Machinery, wood. Send for our illustrated com-NITRO-GLYCERIN.-NUNITED STATES BLASTING OIL CO.-We are now prepared to fill all orders for Nitro-Glycerin, and re-spectfully invite the attention of Contractors, Miners and Guarrymen to the immense economy in the use of the same. Address orders to JAMES DEVEAU, Sec. 22 Pine street, New York Send for our Illustrated Catalogue. Pencil Sharpener, and Pen Holdyr combined. Sells Asight. Agents wanted. Can make \$50 a week. Sample, post paid, 25 cents, or two styles for 40 cents. MORSE ERASER CO, 22 4] 404 Library st., Philadelphia, Pa, BUERK'S WATCHMAN'S TIME DE-TECTOR.-Important for all large Corporations and Manufacturing concerns-capable of controlling with the utmost accuracy the motion of a watchman or patrolman, as the same reaches different stations of his beat. Send for a Circular. D. B. BUERK, N. B.-This detector is covered by two U. S. patenis. Farties using or selling these instruments without author-ity from me will be dealt with according to law \$19\* TURBINE WATER WHEELS. Works at Worcester, Mass. STEAM AND WATER GAGES, STEAM Whistles, Gage Cocks, and Engineer's Supplies. 21 12] JOHN ASHCROFT, 50 John st., New York. Sale Rooms 85 Liberty st., (2 doors West or Broad 24 ti way), New York. OIL! OIL!! OIL!!! B. Separators, manufactured at. the Rochester Agri-cultural Works, Rochester, N. Y. 21 13\* NDREWS'S PATENT PUMPS, EN-FIRST PREMIUM......PARIS, 1867 THE FUEL SAVING FURNACE CO., No. 205 BROADWAY N. Y. OSCILLATING ENGINES (Double and Single), from WROUGHT-Iron Pipe for Steam Gas and Water; Brass Globe Valves and Stop Cocks, Iron Fittings, etc. JOHN ASHCROFT, 50 John st., N. Y. 21 12 **EXPOSITION UNIVERSELLE!** to 250 horse-power. TUBULAR BOILERS, from 2 to 50 horse-power, con me all smoke. 15 tf PEASE'S IMPROVED OILS! some all smoke. STEAM HOISTERS to raise from ½ to 6 tuns. PORIABLE ENGINES, 2 to 20 horse-power. These machines are all Brst-class and are unsurpassed for compactness, simplicity, durability, and economy of working. For descriptive pamphiets and price list ad dress the manufacturers. W.D. ANDREWS & BRO., 1 ti **EMPLOYMENT!** \$10 a day and Expenses paid. Circulars free. O. T. GAREY, Biddeford, Me **D** BALLAUF, MODEL MAKER, No. Orders for Certified Duplicates of Patent Office Models and Original Models for Inventors. Acknowledged the Best in the World! The Highes Award over all others! ENOIR GAS ENGINES, From half Horse to three Horse-power, for sale at COMPANY'S OFFICE, No. 26 Pine st., Room 8, New York. 22 25\* Grand Silver Medal and Diploma! The Only One to the United States awarded to **B2000** A MONTH IS BEING MADE by Ladies and Gentlemen. Send for our free Catalogue containing Samples and Prices. Address 9 tf-R. S. M. SPENCER & CO., Brattleboro, Vt. F. S. PEASE, For the Greatest Excellence in Oils for Lubricating and Burning. PATENT POWER AND FOOT-PUNCH A RTIFICIAL EARS FOR THE DEAF; Can be Concealed. Send to E. HASLAM, 266 Broadway, New York, for a descriptive pamphlet. 22 4\* ING PRESSES, the best in market, manufactured b N. C. STILES, Middletown, Conn. Cutting ano Stamp ing Dies made to order. Senafor Circulars. 1413\*tr WANTED, an Agent-One chance in each WORLD'S FAIR-TWO PRIZE MEDALS Awarded to F. S. PEASE for Improved Engine, Sig-nai, Lard, and Premium Petroleum, as the Best made FOR FIRST-CLASS SHAFTING WITH Patent Selt-oiling Boxes and adjustable Hangers, also Mill Work and special machinery, suddress I tf BULLARD & PARSONS, Martiord, Conn. **FOR SALE**—Very superior upright Drills New Friction Feed, materials and workmanship inst class. Send for carbon & PARSONS, Hartford, Conn W AIN 1 LD, all Agent—One Chance in each to work, worthy the attention of an active business man, to take the agency for the sale of Bradstreet's Rubber Molding and Weather Strips, applied to the sides, bottom, top, and center of doors and windows. The sale is beyond anything ever offered before to an agent, and from \$10 to \$35 per day can be made. Send for agent's circular. The first who apply secure a bargain. Terns for Molding, cash. J. R. BRADSTREET & CO., Boston, Mass. 16 15 These Improved Olis cost no more than many of the common oils in market, while they are endorsed by the greatest experience and highest authority in the United States and Europe, and offered to the public upon the most thorough, reliable, and practical tests as the Best Olis made tor. TODD & RAFFERTY, Manufacturers and DEALERS IN MACHINERY. Works, Paterson, N. J.; Warerooms, 4 Deyst., New York, Steam Engines and Boil ers, Steam Pumps, Machinists Tools. Also, Flax, Hemp, Tow, and Rope Machinery. Snow's and Judson's Governors, Second-hand Machinery. **DRESSURE BLOWERS**—Equal in Force to Piston Blowers, and a perfect substitute for both fan and Pistons-running more easily than either. Adapt ed for Blast, and Cupola, and Heating Purposes, Forges Steamships, Bollers, Ventilation, etc., etc. Prices accord ing to sizes, ranging from \$25 to \$1,500. Address, for Cr cular B. F. ST URTEVANT, 14 tf 72 Sudbury street, Boston, Mass. **TURBINE WATER WHEELS.**-Railroads, Steamers, and for Machinery and Luther's Direct and Reacting Turbine Wheels man-ufactured and for sale by the NOVELTY IRON WORKS Foot of East 12th st., N.Y. Send for Circular. 13 25\* RailfOaus, Steanlorg, and an Angel Burning. F. S. PEASE, Oll Manutacturer, Nos. 61 and 68 Main street, Buffalo, N. X. N. B.-Reliable orders filled for any part of the world. 10 tf BABCOCK & WILCOX'S PATENT STATIONARY STEAM EN-GINES, Built by the Hope Iron Works, Providence, R. I. Warranted Superior to any other engine in the market, for economy of fuel, regularity of speed, and non-liability to derangement. [17 tt] JOS. F. MANTON, Agt. THE CELEBRATED "SCHENCK" THE THE CEREBISTIAL ED SUBLIVER WOODWORTH PLANERS WITH NEW AND IMPORTANT IMPROVEMENTS, Manufactured by the SCHENCK MACHINE CO., MATTRAWAN, N. I. JOHN B. SCHENCK, President. T. J. B SCHENCK, Treas. 14 tf HARRISON BOILER D<sup>OUGLASS MANUFACTURING CO.</sup> Exclusive Manufacturers of COOK'S PATENT is the only one now offered for sale entirely FREE from HOYT BROTHERS' ed Leather Banding. These Bands are warranted to run straight and maintain a perfect bearing on the pulleys. They are made from the center part, only, of the hide, tan-ned whole for the purpose, in the best of oak bark, and stretched, both wet and dry, by power machines. 12 14\*] HOYT BROTHERS, 28 & 30 Spruce st., N. Y. DESTRUCTIVE EXPLOSION. RON PLANERS, ENGINE LATHES, Drills, and other Machinists' Tools, of Superior Qua ity, on hand and finishing. For Sale Low. for Descrip tion and Price, address NEW HAVEN MANUFA(TUR ING CO., New Haven, Ct. 14 18\* tf BORING IMPLEMENTS. Twenty thousand horse-power have been made and put in operation within the last three years, with a constantly increasing demand. For descriptive circulars and price apply to the Harrison Boller Works, Philadelphia, Pa., or to 19 tf] Offices 9 and 10, No. 119 Broadway, N. Y. Also, a complete assortment of **MECHANICS' TOOLS** Framing Chisels, Socket Firmer Chisels and Gourses, Socket Far-ing Chisels, Drawing Kulves, Screwdrivers Augers and Bits, Bung Borers, Boring Machines, Gimletz, Firmer Chisels and Gouges, Holiow Augers, Cork-screws, etc. Warehouse, 70 Beekman street, New York. 10 tf PHOENIX IRON WORKS-Established 1834. GEO. S. LINCOLN & CO., Iron Founders and Manufacturers of Machinists' Tools 54 to 60 Arch street, Hart.ord, Conn. We are prepared to furnish first-class Machinists' Tools on short notice. Samples may be seen in our Wareroom. Also, we keep constantly on hand our Patent FRICTION PULLET, Counter Shafts for Lathes, etc. 23 tf **FOR SALE**—Mineral Land—Missouri Pine and Mineral Land. For sale, my one-third interest in tract of 4000 acres, with two Steam Saw Wills and Lead Mines now in course of development. Send for descrip-tion and map. THOS. ALLEN, 722 South Fourth street, St. Louis, Missouri. 21 6\* A Combination Tool, embracing four different use-ful implements: easily made, and large margin. Ad-dress Box 827, Worcester, Mass. 24 3-D. You CAN SOLDER your own tin ware without a soldering iron by buying one bottle of of wilson's Prepared Solder. Samples sent on receipt of Scents, with price list. Agents wanted everywhere. Di-rect to WILSON & CO., No. 19 Lindall st., Boston. 24 2D THE AMERICAN TURBINE WATER IR SPRING FORGE HAMMERS ARE THE ADDERICAN TORDINE WAILT WHEEL patented by Stout, Mills, and Temple, pos-sesses new and valuable improvements, and remedies do-defects which exist in all other Turbine wheels. Per cent of power gnaranteed to be equal to any overshot wheel. For descriptive circulars address OLIVER & CO., 23 th Agents, 55 Liberty street, New York. **PORTABLE AND STATIONARY Steam** Engines and Boilers, Circular Saw Mills, Mill Work Cotton Gins and Cotton Gin Materials, manufactured by the ALBERTSON & DOUGLASS MACHINE CO., New London, Conn. 14 U A made by CHAS. MERRILL & SONS, 556 Grand street, New York. They will do more and better work, with less power and repairs, than any other Hammer. Bend for a circular. FOR SALE—One 10-Horse Portable En-gine & Boller, made by the Washington Iron Works, Newburgh, N. Y. It has been used about six weeks and is in perfect order. Price \$850, Address 24 2\*] JNO. C. BEERS, Tarr Farm, Venango Co., Pa. **FOR BRASS LATHES** and all Machinery connected with Brass Finishing and Fitting Line improved Lathes for making large valves, etc. Address Exeter Machine Works, Exeter, N. H. 24 ff A MESSIEURS LES INVENTEURS-Avis important. Les inventeurs non familiers avec la langue Anglake, et qui préférenaent nous communi-quer leurs inventions en Françaispeuvent nous addres-ser dans leur langue nata le. Énvoyez nous an dessin et une description concise pour notre exame.a. Toutes communications serons reçus en confidence. WATER WHEELS.— The Helical Jonval Turbine is manufactured by tf] J. E. STEVENSON, 40 Dey street, New York. PLANER AND MATCHER for \$350, a good, new machine. S. C. HILLS, 12 Platt st. N. Y. MASON'S PATENT FRICTION Beary Machinery, without sudden shock or jar, are man utactured by VOLNEY W. MASON, 14 18\* Froyidence, R. I. CARPENTERS SEND for New Shu Fractical Architectural Works, enclosing stamp, 20 tf) A. J. BICKNELL, Troy, N.Y. JUST PUBLISHED—THE INVENTOR'S and ME&HANIC'S GUIDE.—A new book upon Me-chanics, Patents, and New Inventions. Contailing the U.S. Patent, and New Inventions. Contailing the U.S. Patent Laws, Indes and Directions for doing busi-ness at the Patent office; 112 diagrams of the best me-chenics, Patents, with descriptions; the Condensing states of the patent office; 120 diagrams of the best me-chenics, How to sell Patents; Hints upon the Value of Patents; How to sell Patents; Hints upon the Value of Patents; How to sell Patents; Hints upon the Value of Patents; How to sell Patents; Hints upon the Value of Patents; How to sell Patents; Hints upon the Value of Patents; How to sell Patents; Hints upon the Value of Patents; How to sell Patents; Horns for Assignments; In-formation upon the thems: Forms for Assignments; In-scretchics, Caveats; to scientar a great variety of use-ral information in regard to varenta a great variety of use-tal information in regard to aven the adventions and scientific subjects; with scientific table work. Frice only 25 cents. Address MINN & CO. 37 Patk Row, N. Y. MUNN & CO., cientific American Office, No. 37 Park Row, New York **RICSSON CALORIC ENGINES OF GREATLY IMPROVED CONSTRUCTION.**—Ten years of practical working by the thousands ot these en-gines in use, have demonstrated beyond cavil their supe-riority where less than ten horse-power is required. Portable and Stationary Steam Engines, Grist and Saw Wills, Cotton Gins' Air Pumps, Shatting, Polleys, Gearing Pumps, and General Jobbing. Orders promptly Alled any kind of Machinery. JAMES A. ROBINSON, 1tf-D 164 Duane street, cor. Hudgon. New York. SETS, VOLUMES AND NUMBERS. Bentire sets, volumes and numbers of SCIENTIFIC AMERICAN (Old and New Series) can be supplied by ad-dressing A. B. C., Fox NO. 775, care of MUNN & CO., New Vork. GUN AND SEWING MACHINE Screws the LAMB KNITTING MACHINE MF<sup>3</sup>G CO., Successors to the 25 cow 9\*] Mass. Arms Co., Chicopee Falls, Mass THE BEST HOLIDAY PRES-ENT.-Chase's improved dollar micro-scope, most valuable, amusing, interesting, instructive, and useful thing in the world, for old and young. Adapted for counter-feit money, cloth, flowers, pictures, living insects, etc., etc. Sent by mail on receip of \$1, with "Chase's Descriptive National Bank Note Detector." Agents wanted. Ad-dress O, N. CHASE, 81 Washington st., Bos-ton, or Fowler & Wells, New York 39 4eow MODELS, PATTERNS, EXPERIMENT-office, built to order by HOLSKK MACHINE CO., Nos 258, 550, aud 532 Water street, near Jefferson. Refer to SOURWIFIG AMERICAN Office. 1 tf MPORTANT. ð Bur Beachtung für Sentsche

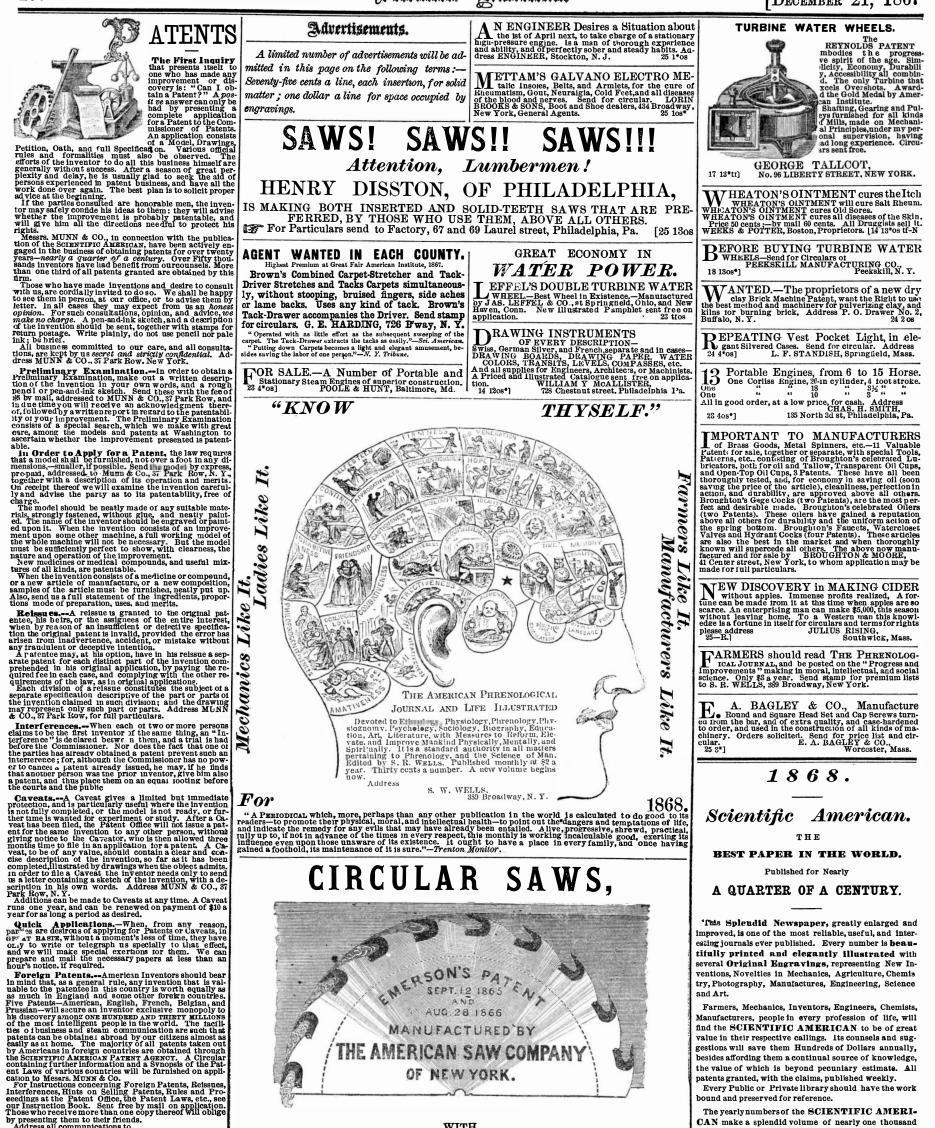
Scientific American.



### 400







Every Public or Private library should have the work bound and preserved for reference.

by presenting them to their friends. Address all communications to

MUNN & CO.,

No. 37 Park Row, New York City. Office in Washington, Cor. F and 7th streets.

Patents are Granted for Seventeen Year the following being a schedule offees:-	- 1
On filing each Caveat	610 815
on insign sector approximation and a sector sector and a sector approximation of the sector approximation of the sector application for Release	20
On granting the Extension	60U I
On filing a Disclaimer On filing application for Design (three and a half years)	610 610
Vear(s)	515 530
taxes. Residents of Canada and Nova Scotia pay \$500 application	on

PATENT CLAIMS .- Persons desiring the claim of any invention, patented within thirty years, can obtain a copy by addressing a note to this office, giving name of patentee and date of patent, when known, and inclosing \$1 as a fee for copying. We can also furnish sketch of any patented machine to accompany the claim at a reasonable additional cost. Address MUNN & CO. Patent Solicitors, No. 37 Park Row, New York.

## WITH EMERSON'S PATENT MOVABLE TEETH.

"These Saws are meeting with UNPRECEDENTED SUCCESS.

GREAT SUPERIORITY OVER EVERY OTHER KIND, Both as to EFFICIENCY AND ECONOMY

Is now fully established.

### Also,

EMERSON'S PATENT PERFORATED CROSS CUTTING, CIRCULAR, AND LONG SAWS. (All Gumming Avoided.) And EMERSON'S PATENT ADJUSTABLE SWAGE,

For Spreading, Sharpening, and Shaping the Teeth of all Splitting Saws. Price \$5. Manufactured by the

AMERICAN SAW COMPANY, Office No. 2 Jacob street, near Ferry street, New York. Send for New Descriptive Pamphlet and Price List. 21 tf

The yearly numbers of the SCIENTIFIC AMERI-CAN make a splendid volume of nearly one thousand quarto pages, equivalent to nearly four thousand ordinary book pages. A New Volume commences January 1, 1868. Published Weekly. Terms : One Year, \$3 ; Half-Year, \$1 50 ; Clubs of Ten Copies for One Year, \$25; Specimen Copies sent gratis. Address

MUNN & CO.,

37 Park Row, New York.

The Publishers of the Scientific American in connection with the publication of the paper, have acted as Solicitors of Patents for twenty-two years. Thirty Thousand Applications for Patents have been made through their Agency. More than One Hundred Thousand Inventors have s the counsel of the Proprietors of the SCIENTIFIC AMERICAN concerning their inventions. Consulta tions and advice to inventors, by mail, free. Pamphlet concerning Patent Laws of all Countries, free.

TA Handsome Bound Volume, containing 150 Mechanical Engravings, and the United States Census by Counties, with Hints and Receipts for Mechanics, mailed on receipt of 25c.