

Improved Rope-Making Machine.

The manufacture of rope by machinery is a great improvement on the old system, not only in the superiority of the article uced but also in the quantity and econo my of labor. The subject of our illustration is a machine for making rope, recently invented by Newton Adams, of Lansingburgh, N. Y., and patented by him August 24, 1858, and it possesses the peculiarity of giving the rope half its twist while in motion toward the receiving reel, thus saving time in the manufacture. A is the framing, and near its back it contains bearings for an upright shaft that corresponds with the main laying spindle of an ordinary sun-and-planet machine, and has secured to it the usual bearings holding the bearings of the strand flyers, O, and bobbins, P. The strands pass from the flyers over small pulleys, N, and over the grooves in the

(t))))

conical cap, M, so that each strand is smoothed | wheel, C, from B, and this finishes the twist | rotated. The twist may be varied by changgether as rope, when passing over the pulley, frame over the pulleys, L K. Motion is given to the central shaft of the

and twisted, before being partially twisted to- of the rope as it comes from the other flyer ing the relation of the motions of the flyerframe and reel, which can be done by shifting the belt on cone-pulleys (not seen in our graving), or by varying the motion of the strand-flyers, making them move faster or slower. The great advantage of this machine is the saving of time, as the rope is being twisted all the while during its motion from the strands to the receiving-reel, and it can be worked at any speed, and constructed of any size for any kind of rope. The reel, E, can of course be arranged horizontally, if desired. The inventor has assigned the patent to himself and Hamilton Arnot, of the same place, and any further information of this truly ingenious and efficient machine may be obtained by addressing the inventor as above, or H. W. Fowler, General Agent,

Je C

The rope passes through a tube in the top flyer frame from the prime mover, by a shaft, of the frame and through the center of B', provided with bevel gearing and driven gearing, J, J', in the cross-piece, A', and over the tension-rollers, H, H', to the reel. either by a crank or belt-wheel, B. The cogwheel, C', is the means by which motion is One of the cog-wheels, J, is connected by a conveyed to the flyer frame. The flyers, tubular shaft with the cog-wheel, I, and this themselves, are rotated inside the rotating rotates the two tension-rollers or grooved frame by a very simple and ingenious device, capstans, H, H', at such a speed, according each flyer being provided with a small belt to the rate at which the machine is working, wheel, and around them all passes the belt, R, as to always keep the cord or rope suffiwhich is secured so as to be incapable of reciently "taut." The rope coming under the volving with the frame, and yet at the same small pulley, a, is taken on to H', thence to H, time hugs the pulleys enough to give them and hence over the pulley, b, and under the tramotion, so that when the flyer frame carries verser, G, that is mounted on a double screwshaft, E, and this gives it the proper lay them round within it, they are also rotated and give the necessary twist to the strand. D upon the reel. This screw-shaft is moved by is another revolving flyer moved by the cog- gearing, S, from the reel, E, which is also Hoosick Falls, N. Y. 210

١Đ



Issued from the United States Patent Office FOR THE WEEK ENDING FEBRUARY 22, 1859.

Reported officially for the Scientific American.]

Circulars giving full particulars of the mode of ap-plying for patents, size of model required, and much other information useful to inventors, may be had gratis by addressing MUNN & CO., Publishers of the SCIENTIFIC AMERICAN, New York.

METHOD OF OPERATING RECIPROCATING SAWS-T. J. Alexander, of Westerville, Ohio: What is here claim-ed is, reciprocating the saw by means of right and left hand rocking levers or drivers, Jointed to, or otherwise connected with, the saw, when said levers are sepa-rately hung or pivoted and geared together for reverse action, and so arranged as to admit of being worked by the hands of the operator, substantially in the manner specified.

specified. **PEEPARATION OF ARTIFICIAL FUEL—Henry Adolphe** Archerau, of Paris, France. Patented in France Aug. 11, 1856 : I claim producing artificial fuel by stirring, mixing, or incorporating coal dust or small coal, pear, turf, lignite, or other combustible substances, with rosin, pitch, tar, or other resinous, bituminous. or car-bonaceous mathers or substances, in any suitable pro-portions, according to the nature of the materials em-ployed, and by causiog steam, hot air, or gases, to pass through the mass during the stirring or mixing opera-tion, or while the carbonaccous and bituminous parti-cles are in motion. I also claim mixing vulcauized carbonaceous matter when the latter are worked up into a frothy state as de-scribed.

APPARATUS FOR DESTRUCTIVE DISTILLATION—Luther Atwood, of Brocklyn, N. Y.: I claim the arrangement aud combination of the combustion tower, distilling tower, and steam blast, or their substantial equiva-lents, in combination, when arranged, combined, and operated su stantially as described.

MACHINE FOR JOINTING STAVES-Henry Benter, of Wheeling, Va : I claim, first, The carriage, C, provided with rollers, i, and used in connection with the adjust-able guides, a b, and rotating cutter head, e, substan-tially as and for the purpose set forth. Second, The adjustable plate, s, in connection with the stationary jaw, j, and sliding jaw, K, attached to the carriage, c, substantially as and for the purpose sepecified.

[By this machine staves may be both dressed and jointed in a very expeditious manner, to suit barrels and casks of various sizes.]

MEASURING FAUCE-Edmund Bigelow, of Spring-field, Mass.: I claim an improved solf-measurin : faucet, whose supply valve is closed and discharge valve open-ed by a single movement, and whose discharge valve open-produced by a spring, and which is supplied with a entry of which its vont pipe is shut off when the fau-cet is to be filled or is standing full, substantially as de-scribed. scribed.

CASTING STEREOTYPE PLATES-William Blanchard, of Washington, D. C.: I do not claim anything now in the method described of fastening the flexible mold plates. I do not claim the casting of stereotype plates for printing, by immersion, as a novelty. But I claim casting stereotype plates for printing by immersing a metallic mold plate with a mold or ma-trix formed upon and adhering to it, substantially as described.

described. I claim the manner of casting any number of stereo-type plates, by immersion, or otherwise, in which each mold plate holds, on one of its sides, a matrix, where-on the face of the stereotype plate is cast, in one com-partment, while its reverse side, in any compartment, is used as a matrix whereon ho cast the back of another stereotype plate, substantially as described.

PROPERLEE FOR CANALS—Benjamin Burling, of Buf-falo, N.Y.: I claim propelling canal boats or other craft by means of a steam tug, B, placed within a well hole, a, at the stern, and connected therewith by the shackle, b, and stancheons, c d, or their equivalents, substantistly as and for the purpose set forth.

[The object of this invention is to apply steam power to the vessel in such a manner that the necessary machinery for effecting the purpose will not be inseparably connected with the vessel, but rendered capable of being readily detached in case of accident, and the propeller will be unaffected by the varying draft of the vessel, so as to act with regularity at all times. This is done by making the canal boat with a rccess at its stern, capable of receiving a steam-tug of proper dimensions.]

WATER WHEEL-N. F. Burnham, of Laurel Factory, Md.: I am aware that the French turbine (Jonval) re-ceives power from the lower part of the bucket the same as mine. I do not claim, therefore, the lower end of the buck-

to how that, and the concave hub as represented, But I claim, first, The concave hub as represented, which in combination with the bucket as represented, which

2

(c)

Geo

use.]

58000

But I claim, net the bucket as represented, which forms the wheel. Second, I claim the chutes or guides in combination with the wheel, by which one-fourth, one-half, three-fourths, or all the water, can be admitted to the wheel, and in each case get the same percentage from the

[This is a very cheap and efficient implement for

slicing vegetables, either for the table or domestic

Prow BEAMS—John S. Hall, of Manchester, Pa.: I do not claim a tubular plow-beam. I claim an iron or steel plow beam, of an inverted U formed throughout its main length, and welded or compressed at its ends, and so made as to be capable of receiving the top of the standard into its hollow por-tion, and be otherwise conveniently connected to or with the other portions of the plow, and so as to make a cheap and efficient junction of the several parts thereof, and produce a cheap, strong and durable plow beam, as set forth. the common chamber, j, as stated. WATCH CASES—Louis Mabille, of New York City: I do not claim the movable plate, D, when applied and fitted to and combined with the case otherwise than as described. But I claim the construction of the case substantially as described, with the front plate, D, fitted to the ring or frame, C. with a projecting rim, e, and bezel, i, all the way round, when combined with an internal cavity, d d, in the back, to receive and contain the said plate, when removed from the front. MACHINE FOR BENDING WOOD-Alonzo Chubb, of Fainesville, Ohio: First, I claim the combination and arrangement of the strap, U, with the guides, M, in the manner and for the purposes set forth. Second, I claim making the guides adjustable by the nse of the slots therein, and of corresponding ones in the bed timbers, as shown, and for the purposes set forth. beam, as set forth. beam, as set forth. MAGRINE FOR CUTTING STEAW AND HAY-W. O. Hickok, of Harrisburgh, Pa.: I do not claim, broadly, connecting the pinion on the cutter shaft with the feed rollers, vibrating in guides. Neither do I claim the arrangement of a shaker be-tween the feed rollers and the cutters. But I claim the arrangement, in combination with the upper or yielding feed roller, E, and the cutter shaft, if of the coupling lever, G, when the said lever, G, connects the said feed roller, E, with the cutter shaft, by having its fulcrum around the said shaft, f, and also carries the pinion, 6, which connects the pin-journals of the feed roller, E, as set forth, the journals of the said feed roller, E, working in grooves, x which are curved, so as to be concentrie with the said cutter shaft, f, as described, the same operating together in the manner and for the purpose set forth and de-scribed. TRIANCULAR STAND FOR FURNITURE-Thomas W. Currier, of Lawrence, Mass. : I claim the arrangement of the triangular plates, B and C, with legs, A, on the axle, E, as and for the purpose specified. [This invention consists in a certain novel construction of what is known as a "magic" watch case, where by extreme simplicity is combined with neatness of ap-VEGETATION OF THE PUPPED SPECTRUM. VEGETATION OF THE PUPPED SPECTRUM. MASS: I do not claim, separately, any of the parts shown and described. But I claim the bed plate, A, having the hopper. D, attached, provided with the follower, E, the vibrating plate lever, B, provided with the double-edged knife, C, and hook, f, and attached to the bed plate, A, the w ole being arranged and combined to operate as and for the purpose set forth. pearance.]

BOOTJACK—Henry N. Degraw, cf Green Island, N. Y.: I am aware that bootjacks with movable jaws have heretofore been constructed. I do not lay claim, there-fore, on this part of my invention. But I claim the arrangement of a guide picce, G, for the purpose of operating the jaws, G, as described, in combination with a swinging platform, D, which rests on pivots, c, at points between its front and back ends, so that it can be operated by throwing more or less weight on the heel or on the toos of the foot placed on the same, substantially in the manner and for the pur-pose specified.

[This invention consists in connecting a swinging platform to two movable jaws by means of a guide piece of such construction that the jaws open and close by

raising or depressing the front end of the platform without the aid of springs, and the requisite degree of pressure can be obtained on the boot by the other foot of the operator.]

 M_{AAT} CUTTER-Benneville Dewalt and Charles E. Schrader, of Reading, Pa.: We claim the arrangement of the knives, D, in a screw form in different direc-tions from the ends of the cylinder, B, to the center thereof, to discharge the meat at the adjustable open-ing, F, in the bottom, in the manner and for the pur-poses described.

CRICKET BATS-M. Doherty, of Boston, Mass.: I claim, first, Constructing the blade of the bat of a wooden shell with a filling of cork, or other materials, substan-tially as described. Second, Constructing the handle of the bat of a wooden tube, with a central strip of whalebone, or other elastic material of similar character, running down into the blade, substantially as described.

[The object of this invention is to construct a cricket bat that will not be indented or bruised by the ball in use, and will not sting or jar the hand in striking the ball, like the common bat, and that, while being lighter, will send a ball a greater distance than the common bat.]

common bat.] MACHINE FOR BENDING AND SETTING SPRINGS— John Evans, of New Haven, Conn. I claim, first, The adjustable or sectional bed, formed of the bars, i, con-nected to the weights, k, and arranged substantially as shown, for the purpose specified. Second, The hadjustable clamps or straighteners, formed of the strips, b e, placed on rails or bars, F G, and arranged as and for the purpose set forth. Third, The adjustable or sectional bed formed of the bars, i, as described, and the adjustable clamps or straighteners, formed of the strips, b e, placed on the rails, F G, in combination with the adjustable dies, M M, arranged to operate as and for the purpose set forth. Third, inconting consist in using in connection with

[This invention consists in using, in connection with

suitable pressure or forming dies, an adjustable bed and side clamps, or straighteners, so constructed and arranged that the form of the bed may be varied to suit the desired shape of the leaf or portion of the spring to be bent or set, and springs of different sizes, and also all the leaves of an elliptic spring, including the plates, bent or set with the greatest facility, and with one and the same machine.]

PTMF-James L. Fagan, of Anaqua, Texas: I do not claim, separately, any of the parts shown and de-scribed, irrespective of their partisicular arrangement and adaptation for a submerged pump, for rotary pumps, or those having a partial rotating reciprocating movement, have been arranged similarly to the de-scribed invention. But I claim the cylinder, A, and hollow shaft, B, con-But I claim the cylinder, A, and hollow shaft, B, con-cylinder is norther to the state and provided with rotar

cylinder is perforated as at h, and provided with valves i, and also provided with the piston. G, with the sta-tionary plate, J, fitted within it, the whole being ar-ranged as and for the purpose set forth.

[This is a simple, but very efficient submerged pump.]

Corres Pors-James H. Freeto, of Wheaton, Ill.: I claim the arrangement of valves, i and l, in the con-densing chamber, H, in connection with the pipes, L and K, whereby the steam which escapes through the valve, i, is carried off and deposited, in a liquid state, into the spout, while at the same time, by the action of the steam, a jet of cold water is admitted into the chamber, H, substantially as and for the purposes spe-cified. cified

Later. I also claim closing the opening, C, through which the spout, D, communicates with the coffee pot, A, by means of a flat valve, E, which is operated by a rod, d, when the same is applied to a coffee pot which is her-metically closed by a gasket, g, in connection with the air tube, o, substantially as and for the purpose speci-fied.

[The object of this invention is to preserve the flavor of the coffee, a great portion of which escapes with the steam when hot water is poured on ground coffee, and this is effected by arranging the valves connected with pipes in a condensing vesse, that the stcam and contained flavor or aroma is condensed and carried back into the coffee.]

MOLDING COVERS OF COOK STOVES- George W. Gar-dener, of Troy, N. Y.: I claim combining with that part of the pattern which gives form to the recess of the cover, the pivoted projections, as and for the pur-poses set forth.

Prows-John M. Hall, of Warrenton, Ga.; I claim the arrangement of the adjustable coulter bar C. point, i', holes, f, shoe, F, mold-baard, E, adjustable serew bolt, D, attachment, Z. pins, g. key, h, bolts, j, and slot in beam, A, operating as described, and for the purposes set forth.

CLOTHES-RACK-Winfield S. Foster, of Marilla, N. Y.: I claim the combination of the rods, B, and heads, A C, with the side piece s of the expanding clothes-rack, in the manner and for the purpose speci ed.

RAILROAD SPLICE FOR RAILROAD TRACK BARS-Charles Hilton, of Albany, N. Y. : I do not claim the use of the plates nor the wedge, broadly. But I claim deep wrought hrow fish-plates secured to the sides of the rails by bolts or keys, and extending downward below the base of the rail, in combination with the gib and wedge, substantially in manner and for the purposes set forth in the specification.

HORSE AND OX SHOES-N. E. Hinds, of Coopers-own, N. Y.: I claim the curved or semi-circular form of the heel calks, with the corners thereof turned in-wards or towards the central part of the shoe.

FOUNTAIN BEDSURS-L. B. Hoit, of New York City: I claim as a new article of manufacture a marking brush, consisting of a cistern, A, which is provided with a stationary valve c, and having the brush attached to a conical tube, G, which fits into a shell, E, and other-wise constructed substantially as described.

[This marking brush is connected to a cistern of narking ink by tubes or passages, and the cistern is provided with a valve, so that the flow of ink can be

regulated as the person using the brush may desire.] HARVESTERS-Moses G. Hubbard, of Penn Yan, N. X.: Iclaim the combination of the curved portion of the finger bar hinged at a, with the spring, of forming a yielding and elastic corner or point of attachment, of sufficient strength to securely connect the cutting ap-paratus thereto, substantially as and for the purposes set forth

paratus set forth set forth. I also claim the auxiliary adjustable spring, H, or its equivalent, substantially as and for the purposes described.

described. STEAN BOILERS-Edward Kendall, of Cambridgeport, Mass. : I claim, first, The arrangement of the water walls, A A B B, the suspended water spaces F F, flues, H H, fire-box, G, lower and upper smoke boxes, J M, and tubes, L L, within the shell of the boiler, substan-tially as set forth. Second, In combination with the described arrange-ment of water spaces and heating surfaces, I claim the arrangement of the hollow fire-bridge, O, the pipes, a a a and b, the cylinder, N, and pipes, c c, the whole op-erating substantially as set forth. Third, The arrangement of the passages for the gas-cous products of combustion, the exhaust steam, and the air in the air-heater, substantially as and for the purpose set forth.

[This invention consists in certain arrangements of water spaces, flues, and heating surfaces, whereby several important advantages are obtained. It also consists in a certain arrangement of passages for the air, the escaping gaseous products of combustion, and the exhaust steam in a heater for heating air to supply the furnace.]

PACENCE BAR LEAD-Zebulon Kinsey, of Dubuque, Iowa : I claim the use of the bar or bolt, B, made sub-stantial y as described, when inserted in perforations made in bars or ingots, and clenched or fastened in the manner substantially and for the purpose aforesaid.

manner substantially and for the purpose aforesaid. STEAM PRESSURE GAGE-Thomas W. Lane, of Mere-dith, N. H.: I claim so combining the indicating tube with the pipe through which the pressure within the boiler is transmitted to the gaze, that the length of tube in either direction from its junction with the pipe shall not exceed a semi-circle, and placing the tube in such a position that it shall descend at every point to-wards its junction with and drain back into the pipe. Second, I claim joining the pipe from the boiler with the indicating tube at a point between its two ends, and bending the latter as set forth, so that the ends of the tube islall be nearly over the points where its two branches are rigidly supported, whereby the tube is rendered less sensitive to the vertical shocks to which Tund, I claim tenanty over the point so discould only the two extremities of the tube with the lever, i, as set forth, for the purpose of preventing the horizontal vi-brations of the tube from being transmitted to the in-dex hand. Fourth, I claim pivoting the lever, i, to the indicat-ing tube without attachment to the case, for the pur-pose specified. Hose COUPLING-Robert B. Lawton and W ur bins of Vacuut.

pose specified. HOSE COUPLING-Robert B. Lawton and W. H. Biks, of Newport, R. I.: We do not claim connecting the two parts or thimbles, C D, together, by means of a screw or pin passing through one thimble and fitting in a groove in the other, for such coupling or connec-tion is well known and has been used, if not for the same, for analogous purposes. But we claim the shimble, C D, being provided with the shoulder, b, and ground seat or packing, c, and the thimble, D, provided with the groove, c, with inclined sides and fitted within thimble, C, the above parts be-ing used in connection with the conical roller or rollers g, fitted in the screw caps, i, and the whole arranged to operate as and for the Purpose set forth.

The object of this invention is to connect hose to gether in such a manner that a swivel joint will be attained, and at the same time certain provision made for compensating for the wear attending such connection, so that the coupling may always be kept watertight by the mere act of adjusting or connecting the varts together.]

parts together.] Fins-Piurge-Joseph L. Lowry, of Pittsburgh, Pa.: I Glaim, first, Making a single chamber serve the purpose of a cross-pipe, when each main leading into said chamber, is furnished with its own stop cock, and ac-cess is had to each stop cock through said chamber for repairs, &c., thus making one chamber and one cover common to two, three, four, or more mains, substan-tiany as set forth. I also claim arranging the fire-plug immediately over the chamber, for the purpose of effecting a circula-tion of the water in the pipe between the main and the fire-plug to prevent its freezing, as stated. I also claim in combination with the valve, v, and its wing, w, as described, the hollow set screws, s, for wast-ing the water from the fire-plug when said valve is closed, substantially as described. I also claim the cromovable gasket, c, in the ends of the valves, b, when necessary, without disturbing the main or stop cock, access to these gaskets being through the common chamber, j, as stated. WATCH CASES-Louis Mabille, of New York City : I

But I claim operating the valve, d, of an alarm gage to produce the alarm, when necessary, by means of a cam or wiper, h, on a valve stem, D, and a stationary inclined projection, g, on the zocket or tuber A, or its equivalent, the several parts being arrange d and ap-plied in combination with a float attached to the stem, substantially as set forth.

CO Rays

a

33 Q

[An engraving of this invention was published on page 157. present volume of the SCIENTIFIC AMERI-CAN.]

CORRECATED IRON PAVEMENTS—James Montgomery, of New York, N. Y.: I claim, First, The arrangement and combination, substantially as described, of the un-qual risk, or corrugations, A and B, for the purposes set forth. Second, The described form and application of the laterally projecting spurs, C, for the purposes ex-plained. Third, The dove-tailed groove shown applied to me-tallic paving, and employed as set forth, to retain within it concrete and other matter.

GRAIN SEPARATORS—Henry Montgomery and Simeon Howes, of Silver Creek, N. Y.: The aperture, U, when situated immediately below the inclined board, S, and in combination therewith, for the purpose specified.

In comonation therewith, for the purpose specified. Locks-L. F. Munger, of Rochester, N. Y.; I am aware that sliding-tumblers have been previouued, and also saw-plate, or thin, figt keys provid with notches of varying depths, corresponding with the varying positions of the slots in the tumblers; I there-fore do not claim separately these parts. But I claim the arrangement and combination of the knob, E, with the tumblers, C, and bolt, B, the said knob having stude, g, and h, out of line with each other, one stud, l, being in line with the bolt, and the other stud, g, being in line with the tumblers; is o that when the keys G is inserted, one of the studs, g, shall pass by the tumblers, while the bolt, B, is shot out by the other studs, h, and when the key, G, is withdrawn, and the knob, E, reversed the stud, g, shall lift the tumblers, and thus prevent bicking of the lock by the inser-tion of a key, all as shown and described, for the pur-pose set forth.

[This invention relates to an improvement in that class of locks that are provided with tumblers, and more especially designed for fire-proof safes, bank doors and other places where great security is required. The invention consists in the employment or use series of tumblers arranged relatively with a bolt and key-hole or socket, and used in connection with knobbits, whereby the lock is rendered unpickable by a very simple arrangement of means and all the advantages of more complicated locks obtained.]

SCREW-PLATE-Putnam D. Nichols, of Hartford, Conn.: I do not claim as new the circular dics. I claim the adjusting steady pins and set-screws, with the sliding-plate, K, attached to the regulating-rod and screw. G, H, in the manner as described in combina-tion with the method of adjusting and regulating the dies for operation, in the manner substantially as set forth.

BROOGHES, EAR-BINGS, &c.—Henry Oliver, of Phila-delphia, Pa.: I am aware that sun pictures have been produced upon the inner surfaces of planes of transpa-rent material, and that temporary concave fields have been suggested to overcome the spherical aberration of the lenses, in the production of pictures having a plane surface.

surface. But I claim photographic or sun-pictures having a plane cave surfaces of glass, and backing them up with ce-ment, in the manner and for the purpose working as specified.

as specified. BLINF FASTENING_Rufus Porter, of Washington, D. BLINF FASTENING_Rufus Porter, of Washington, D. the elevated finger-socket, file Whole Gommany or was single plate, which is so formed, that while the estch-end thereof is horizontal, and constitutes rish and left estches, and is connected to the bottom of the shut-ter, the opposite end is vertical, and is connected to the face of the shutter at some distance above the bot-tom thereof, and constitutes a finger-socket or hook hard beinged odge of the shutter, to be drawn back by a finger for the purpose of unfastening the shutter, when open, and closing the same as herein described.

LAMPS-Charles W, Richter, Sr., of Madison, Geo.: I elaim the combination of chamber, D, and tubes, I, I, T, with the non-conducting medium, C, above plate, P, the arrangement being substantially as de-corribud

scribed. A scheme of the substantially as de-scribed. I also claim the manner of moving the wick within the tube, T, in combination with the construction de-scribed.

STALLS FOR HOBGES ON SHIPBOARD—Samuel Sam-uels, of Brooklyn, N. Y.: I claim suspending a horse-box on board of a ship or other vessel, on pivots or centere, having their axis arranged transversely to the box, and parallel or thereabouts with the length of the vessel, substantially as and for the purpose set forth. And I also claim combining a series of two or more so-suspended boxes, substantially as and for the purpose drasmined. described.

[In the transportation of horses by sea they have always, previous to this invention, been liable to much injury from the motion-particularly the rolling of the vessels on board of which they are carried, as they have always been placed in fixed boxes or stalls, and the only means adopted for their protection has been the padding of the insides of their boxes or stalls, and the placing of broad slings under their bellies to relieve their legs. This invention is intended to enable them to be carried without such injury, and consists in suspending a horse-box on board of a ship or other vessel, on pivots or centers, which are arranged transversely to the box itself, but parallel or thereabouts with the length of the vessel, and in such manner that the box will, by the force of gravitation, remain with its bottom or floor in a horizontal or nearly horizontal position, notwithstanding the most violent rolling of the vessel, and thus in a great measure prevent the horse being thrown against its ends or sides. It further consists in combining a series of two or more so-suspended boxes by arranging them side by side with their suspending pivots in line with each other, and fastening them to gether, so that all will remain stationary or swing simultaneously, and the weight of the several boxes and of the horses in all but the one will tend to prevent any swinging movement being produced by the sudden movements of the horse in any one of the series.]

Scientific American.

CUBTAIN LOOK FOR CAR IAGES-Samuel Marshall, of Wilmington, Del.: I claim the employment of the two metal plates, constructed as described, in combination with the button and button-hole of the carriage and curtain, and with the spring fastering, the whole being arranged and used in the manner and for the purposes set forth. rranged et forth.

WATER GAGE FOR STEAM BOILERS-Alexander Mil-ler, of Cleveland, Ohio: I do not claim, broadly, at-taching an index to the stem of the alarm valve of an alarm water gage.

SEAL-PRESSES—Joseph Saxton, of Washingtor, D. C.: I claim, First, A scaling-press, operated by a lever, to which the stamp is attached by an adjustable joint, the whole being adapted to the purpose of scaling with fusible metal or alloy substantially as described. Second, The guard for retaining the excess of metal driven off from the scal, in the act of making the im-pression.

CURTAIN FIXTURES-Henry C. Spalding, of Brook-yn, N. Y.: I claim, First, The narrow rim, f, in com-CURTAIN FIXTERES—Henry C. Spalding, or Brock-lyn, N. Y.: I claim, First, The narrow ring, f, in com-bination with a roller having end play, as described. Second, The combination of the roller, flange and cord, as set forth. Third, The combination of the two hangers with the roller, the cord and the rack, constructed substantially as described, and oper rac in the manner set forth.

6

75

0

Scientific American.

TREADLE-STAND-Henry C. Spalding, of Brooklyn, N.Y.: I claim a new and improved article of manu-facture, a solf-sustaining skeleton treadle-frame, com-posed of sections secured together at right angles, sub-stantially as described, so that the frame is self-braced crosswise, and lengthwise with the table which it sup-ports.

K DO

Color Color

AFFARATUS FOR VENTILATING RAILBOAD CAES-Robert 'Taylor, of Reading, Pa.: I do not desire to claim, broadly, the foreing of air into rail-way cars by a blowing apparatus operating by the axies, as such a device is described in the patents of R. Cook, August 19th, 1851, and J. H. Taylor, October 30th, 1855, nor do I claim an air-pumps, or air-pumps, operated by the axies, as they have been heretofore used in connection with pneumatic car-springs. I also disclaim the rotating, ventilating valves, M, the same or their equivalents having been heretofore used.

the same of then equivalent many set one of the used. But I claim the blowing cylinder, G, hung to one of the trucks of the car, and operated from one of the axles by means of an eccentric, D, or other equivalent device, in combination with the flexible or self-accommodating inlet and discharge-pipes I and H and the distributing-pipes, K, the whole being arranged substantially as and for the purpose set forth.

CHUCK FOR WATCHMAKERS' LATHES-G. H. Waldin Of Burlington, Jowa I claim the use of the cylin-drical core, or spindle, C, in connection with the thimble, d, for containing scaling-wax or its equiva-lent, the whole constructed and operated as specified.

CEMENTING ROOFS-J. L. G. Ward, of Adrian, Mich. I do not claim, broadly, the use of alkaline sili-cates, applied as a protection to the walls or other parts of buildings; but I claim the covering of roofs of buildiness by laying bricks or tiles, or slabs of other material, in a bed of cement consisting of an alkaline silicate, and subsequently treating the surface of said cement with an acid which combines with the alkaline thereof, and leaves a surface of pure silica, substan-tially as desc. bed.

[This invention consists in the covering of roofs by burying bricks or tiles in a cement consisting of an alkaline silicate, and subsequently treating the surface of such cement with an acid which combines with the alkali of the cement and forms a salt which when washed away leaves a surface of pure silica that is unpervious to water, thus producing a weather-proof roof of a very superior character.

PESSARUS—Francis F. Wells, of Texana, Texas: I claim the combination with the ring, Δ , of the hinge-jointed and slotted standing supports, c, c, and their stern, d, the hinged sliding-support, z, the hinged arm, i, the collar, m, or its equivalent, and the plate, B, the whole applied and operating in relation to each other, substantially as set forth.

FBv this invention what is known as the ring-pessary is supported upon the exterior of the body, thus avoid ing all except the requisite internal pressure or support.

APPARATUS FOR HANDLING HIDES-Charles Weston. of Sulem, Mass.: I claim the apparatus described, for keeping hides in motion, while exposed to the action of the taming liquid, the same consisting of parts con-structed and arranged, in relation to each other, as described, so as to operate substantially in the manner and for the purposes set forth.

FERDING MEDIANISM FOR SAWING MACHINES-Philip P. Weis and F. Schutte, of Philadelphia, Pa.: We claim the adjustable frame, N. with its rollers, it, the pressure-frame, P. with its rollers, i, and the feeding-serews, M. in combination, the whole being arranged substantially as and for the purpose specified.

KEY-BOLT FOR ATTACHING CARELAGE TUILLS-G. P. Wilhelm, of Bridgeport, Pa.: I do not claim as new of themselves either the key-bolt or the spiral spring, but I claim the manuer described of fastening shafts and poles to carriages by the ar-rangement of the bolt B, b, spiral spring, c, and clips, c, arranged and operating as set forth.

HARVESTERS-Walter A. Wood, of Hoosick Falls, N. Y.: I claim, First, Connecting the bent bar, J, to the axle, and allowing its other end free vertical mo-tion between guides, substantially in the manner described.

scribed. I also claim, in combination with the bent bar, J, for sustaining the finger and cutter bars, the continu-ation of the finger-bar, and its attachment to the main frame, substantially in the manner and for the pur-pose set forth.

MOWING-MAOHINES--Walter A. Wood, of Hoosick Falls, N. Y.: I claim connecting the bent-bar that car-ries the finger and cutter-bar to the main frame by the spring-plate, M and to the axle by the loop, d, so that the finger-bar may rise and fall independently of the wheel or main frame, or the main frame independent-ly of the finger-bar, substantially as described.

MACHINES FOR CORKING BOTTLES-Lewis L. Chickes-ter, of New York, N. Y., (assignor to David L. Win-thringham), of Jersey City, N. J.: I do not claim, broadly, the employment or use of toggles for opera-ting the bar, F., for they are a well-known mechanical device, and have been used for analogous purposes; but I claim the toggles, E. E. frame, G, and bar, F. pro-vided with the plungers, d, in connection with an ad-justable bottle-stand, K, and bar, C. provided with the tubes, a, a', a,'' for the purpose specified. If arther claim the particular manner of adjusting the bottle-stand, K, to wit: attaching the same to the frame, G, by means of the lever, I. bar, J, arms k, k, cross-hars, m, and plates, I, substantially as shown and desribed.

[In this invention toggles are employed, connected with a lever-frame and driving-bar in conncition with an adjustable bottle-stand, so that corks may be driven into bottles with great facility, and the same machine rendered capable of corking different sized bottles. and also of driving the corks a greater or less distance into the necks of the bottles.

CATAMENIAL BANDAGES Charles E. C.

KU BOO

STRAW-CUTTERS-William Hinds, (assignor to Je-rome Hinds), of Little Falls, N. Y.: I claim the ar-rangement of the cutters, c. c. in combination with the cutter, n, fig. 1, constructed substantially as and for the purpose set forth,

MACHINE FOR FINISHING CARBOYS-Lyman Hyde, of Ellenville, N.Y., (assignor to the Ellenville Glass Company): I do not claim the shears or formers, C, for they have been previously used, but I claim the shears, C, treadle, F, or its equivalent, mandrel b, and furnace, B, placed within a suitable frame, A. and ar-ranged for joint operation, substantially as and for the purpose set forth.

The object of this invention is to enableheads similar to those on the necks of bottles and small glass vessels to be formed on the ends of the necks of carboys and other large glass vessels of similar or approximate

form. Large vessels of this sort have hitherto been " unfinished." as it is technically termed. that is to say, the ends of the necks have been left plain without a head or finish, in consequence of the inability of the workman to reach the neck of the carboy and perform the necessary work; the finish on the vessels being hitherto done exclusively by manual labor, This invention performs the operation perfectly by mechanical means.]

BED-BOTTOM-A. W. Morse, (assignor to himself and R. B. Robie), of Eaton, N. Y.: 1 claim the combina-tion and arrangement of the rods, B. gear-wheels, A. staples, G. pins, H. wircs, C. or their equivalents, lever, F. ratchet roller, D. pawl, E. for the purpose of giving the proper tension lengthways and sideways simultaneously, substantially as set forth.

ELACKING-L. R. Rockwood, (assignor to J. L. Clough), of Worcester, Mass.: I claim edge blacking, when composed of the mentioned materials in the proportions and manner substantially as set forth and described.

RE-ISSUE.

EXTENSION FINGER-RINGS-Samuel Friend and George Seiler, of New York, N. Y. Patented Decem-ber 31, 1856: We claim a divided springing-ring con-structed substantially in the manner and for the pur-poses specified, where by the springing of the ring per-mits the same to pass the joints as set forth.

DESIGN.

STEREOSCOPE CASES-William Loyd, of Philadelphia, Pa.

ADDITIONAL IMPROVEMENT.

IMPROVEMENT IN SPRING-BED BOTTONS-Henry F, Smith, of Washington, D. C. Patented October 6, 1857: I claim the supporting the fixed cut of the lon-gitudinal slats in spring-bottom bedsteads by means of longitudinal spring-bara, substantially as described, so that the elasticity or yielding of both ends of the slats may be equalized for the purpose set forth.

INVENTIONS EXAMINED at the Patent Office, and advice given as to the patentability of inventions, before the expense of an application is incurred. This service is carefully performed by Editors of this Journal, through their Branch Office at Washington, for the small fee of \$5. A sketch and description of the vention only are wanted to enable them to make the examination. Address MUNN & COMPANY.

No. 37 Park-row, New York. -------

American Influence Abroad.

Virgil, in his day, sang song; and lauded high arms and prowess, deeds of heroism and martial glory, and it has long been an established idea that the greatness and the glory of a nation which hand it down to posterity are deeds upon the battle-field, and honors won by human bloodshed. This idea is false -a slander on mankind-a disgrace to the race. All the nations and cities of antiquity are preserved in our memories more by the works of their artisans and artists, than by their conquests or heroes. Who but the deep student knows aught of Babylonish arms? but every one is familiar with the hanging gardens of that famous city. The history of the early rulers of Egypt is shrouded in mystery; but the Lake of Meros, the Pyramids, and her excavated sepulchres remain as testimonials of her greatness. Greece, Rome, and the early Germanic Empire have all left their mark upon succeeding ages, by real work that was done in them, and the skill which their artificers possessed.

And so it is with us. The value of labor and its productions is daily becoming more felt, and hourly receiving a wider acknowledgement. Though we have few conquests

securing in foreign countries-a number which is daily on the increase ; and a few important ones, recently secured in England through the Scientific American Patent Agency, we will now proceed to notice :---

Stephen D. Carpenter, of Madison, Wis. has patented an improvement in operating railway brakes by electro-magnets. The mechanism employed is rendered very simple, and facility is afforded for graduating the pressure of the brakes upon the wheels. The brakes are attached to horizontal bars placed before and behind the wheels, and are suspended from centers above the wheels, Electro-magnets are adapted to the brakebars by means of links and screw bolts, so as to admit of adjustment when required. The electro-magnets are supported in a horizontal position by means of pendant springs or arms, which will allow them to move a sufficient distance in a horizontal direction to bring the brakes against the peripheries of the wheels. The electro-magnets are connected by means of suitable wires with a battery, and when the circuit is closed, they will be attracted towards each other, and will then draw up the brakes against the wheels, and retard the carriages.

William Clemson, of East Woburn, Mass., has patented an improved method of grinding circular saws. The object of this invention is to grind these articles to a uniform thickness, and with their faces perfectly even or free from the wavy appearan e so frequently produced by some of the methods of grinding generally practised, and to finish them perfectly from the center or eye. One of the improvements consists in grinding one side of a saw at a time, while its opposite side is supported by a roll, which has a rotary motion at the requisite speed for the purpose of causing the saw to rotate at the speed desired. Another improvement consists in the employment of a rotating clamp applied to the saw during the grinding process, in such a manner that it derives rotary motion from the saw through the agency of friction, and by the momentum acquired by such rotary motion is caused to control and render uniform, or nearly so, the velocity of the rotation of the saw, notwithstanding any differences of thickness of the saw-plate, and consequent tendency to variation in the action of the feed roll or other feeding contrivance upon the thicker and thinner portions of the plate. The spindle which carries the saw is, together with the friction clamp, mounted in a movable or traveling frame, whereby the saw may be moved up to the grinding surface as the grinding operation proceeds. The saw is also arranged to rotate in and during the grinding process upon a flat pivot, which is of sufficient width in one direction to fill the eve of the saw and steady the saw as it rotates, and is thin enough in a transverse direction to permit the grindstone to operate over the whole surface of the saw.

Edward Dugdale, of Burlington, N. J., has patented an improved method of constructing grates for furnaces, locomotives, stoves, &c., which consists in the employment of a series of flexible bars, composed of chains, metal rope, or linked rods, arranged side by side, completed early this month. It is contem-

ents which our countrymen are continually | be sewed, whether one or two threads be employed. This part of the invention consists in the employment of a pair of elastic nippers applied on the opposite side of the cloth or material to that on which the needle enters it. and operating in combination with the needle to seize the thread as it is protruded through the cloth, and draw it away from the needle in such a direction and to such a distance as to leave plenty of room for the passage, between it and the needle, of the looper, shuttle or other contrivance operating in combination with the needle to effect the enchaining of the single thread or the interlacing of the two threads, thereby preventing the failure of the looper, shuttle, or equivalent to enter the loop, and the consequent missing or dropping of stitches. A second part of the invention consists in a looper of novel description, operating in combination with a needle having an eye near the point to sew with a single thread in what is known as the chain and tambour stitch.

Messrs. Lindsay & Geddes, of Westville, Conn., have obtained a patent for some improvements in the machinery employed in the manufacture of paper. The invention is, in making the "lip" or basin which conducts the pulp from the vat to the endless wire apron of two parts, and in connecting these parts with the "deckles," which, as well as the "deckle straps," are, by a novel mechanism, rendered susceptible of lateral adjustment. The "deckles" determine the width of the pulp on the endless wire apron, and consequently also that of the paper, and as the two parts of the "lip" or basin which conducts the pulp to the apron are connected to the "deckles," one to each, the said two parts of the "lip" or basin will be moved simultaneously with the "deckles," and consequently the "lip" or basin will expand or contract in width, so as to correspond with the width or space between the "deckles." The machine is also provided with a novel way of adjusting the usual gage employed for the even distribution of the pulp on the endless wire apron.

Such inventions as these, useful and new, are the best means we can adopt to keep our place in the ranks of the nations; and we hope that our citizens will ever be sending their improvements across the sea.

Steam Traveling on Ice.

A very novel steamer is now being constructed at Prairie du Chien, on the Upper Mississippi, by Norman Wiard, of that place. It is designed for traveling on the ice, and making rapid journeys on the frozen rivers and lakes of the north-western territories. It is 70 feet long, 12 feet beam, and is supported on a pair of large skate runners, like a common ice-boat. The bottom of the hull and part of the sides are of iron; it is to have a driving wheel at the stern, operated by two locomotive engines and will be enclosed like a railroad car. It is to be steered by a griping rudder, and will have a steam brake of great power. A speed of 40 miles per hour is expected to be attained by it on smooth ice : and it will also dash through snow three and four feet in depth. There are 40 mechanics now engaged upon it and it is expected to be carry the mails and 75 Upper Mississippi from

211

C (I)

60/00	arranged together and with the septum, and provided with means of supplying them with air, and discharg- it therefrom, substantially as specified. ELECTRO-MAGNETIO FIRE-ALARM APPARATUS-Moses G. Farmer, of Salem, Mass. (assignor to William F. Channing), of Boston, Mass. (assignor to William E. Channing), of Boston, Mass. 1 claim the com- bination of two or more key-boards or fire-alarm strikers, constructed and operating substantially as described, with one or more electro-telegraphic alarm- mechines, in the same closed electric circuit or inde- pendent closed electric circuits by means of a mecha- nism that will make and break a circuit, as shown and described. RAILROAD CAR SEATS AND COUCHES-Jonathan Good, (assignor to himself and B. L. H. Dabbs), of Philadel- phia, Pa.: I claim the arrangement and combination of the pivoted horizontally and vertically-moving plate, C, curved ratchet plates, J, rack extension, D, and plainon, C, as and for the purpose shown and de- scribed.	we have no long line of ancestral greatness to look back to; yet we have educated labor to be proud of, and skilled work that is winning for America a name among the nations of the world of more value to real progress than con- quest, shrines or ancestry. Americans, by their mechanical skill, are contesting in the glorious field of the liberal arts, and are gaining peaceful victories on the continent of Europe of more importance to the world than Austerlitz or Waterloo. Reaping machines are greater civilizers than swords, and Yankee unpickable locks greater securities to property than jails or gallows. We are led	back and front or sides of the fire-box or fur- nace, with sufficient slackness to permit them to swing or be shaken, either by the move- ment of the furnace, as in the running of a locomotive, or by suitable mechanical means, for the purpose of causing them to work against or relatively to each other in such a manner as to prevent the adhesion of "clink- ers" to them, and to cause the ashes and dirt from the fire to work down between and through them, and thus make their escape from the fire. Martial Dimock, of Mansfield Center, Ct., has patented an improvement in sewing ma-	one day. If this steam-ice-boat is successful it will introduce a new era in winter travel- ing in the north. FIRE-FROOF PAINT.—At a recent fire in Flushing, L. I. some canvas roofing was found to be nearly fire-proof; in a few places the canvas was destroyed, leaving a shell of paint perfectly untouched, and with few ex- ceptions the whole roofing was untouched by fire. The Flushing <i>Journal</i> informs us that the canvas had been painted with fire-proof paint by Mr. Quarterman, of 114 John St., this city, and we take great pleasure in re-
P				

fire-proof; in a few places troyed, leaving a shell of ouched, and with few exroofing was untouched by g Journal informs us that en painted with fire-proof terman, of 114 John St., ake great pleasure in re-

Hew Inbentions.

212

Lake and Ocean Navigation.

A firm in the city of Detroit advertise for no less than twenty first-class vessels, to sail from lake ports through the chain of lakes and St. Lawrence, thence across the ocean to Europe. Their cargoes will be staves, choice timber, and flour. A large trade between the interior of our continent and Europe will soon be established; and much of the produce that was at one period sent from the West by canal to New York to be re-shipped, will be forwarded direct to Europe.

Boilers of Steamboats.

The Board of Steamboat Inspectors of Buffalo have issued a new order, intended to secure the greater safety of passengers on Lake steamers. Hereafter no new boiler intended to generate steam in passenger steamers will be passed by this Board unless the same shall be submitted to their inspection without any coating of paint, or other substance calculated to cover up the marks or any imperfections in the iron of which the same shall have been manufactured.

To Rescue Persons on Fire.

Several deaths have recently taken place by the light dresses of ladies and children catching fire, and for the want of sensible means employed to extinguish the flames. The first thing a lady should do, in case her clothes take fire, is to lie down on the floor, roll over and over, and shout "Fire !" "Help !" If a second person is at hand, and witness such an accident, he or she should at once lay the unfortunate person on the floor and roll her over in the carpet or whatever can be most promptly used to exclude the air from the flames.

Facts about Cotton.

The quantity of cotton-wool consumed in 1850 by the chief cotton manufacturers of the world was 795,000,000lbs., more than half of which was used up in Great Britain. The total value of the latter, when manufactured, has been stated by Mr. Henry Ashworth to be \$307,400,000, of which only about one-third may be estimated as the value of the raw material-the cost of labor, machinery, and profits being estimated at about \$187,500,000. The effect of a temporary cessation of the wonted supplies of cotton would be to throw hundreds of thousands into beggary; and all the landed property in the north of England would soon soon be swallowed up to maintain the population thus thrown upon the poor-rates for support.

New Slitting Machine.


It is scarcely necessary to inform the readers of the Scientific American for what purpose this invention is designed, as there are few of them who are not daily associated with band wheels, cog wheels, or wheels of some kind, that have to be mounted on an arbor, and they well know the use of the slit; but for the benefit of the few who do not, we will give a brief explanation, and then describe this machine. It is seldom that a wheel and shaft can be cast together, and as the shaft is round, the center of the wheel is bored round too, in order that it may easily slide on to take its proper position on the shaft. The wheel, however, has to be rotated by the shaft, and to accomplish that against any resistance, a portion of the shaft is filed flat, and a small slit is cut in the internal round portion of the wheel, so that when the slit in the wheel is brought over the square portion of the shaft, a key can be driven in, which will hold them tight to the shaft, arbor, or pinion. This slit is also called a "key-way." The machine which is the subject of our illustration is the invention of T. R. Bailey and G. W. Hildreth, of Lockport, N. Y., and it is designed to cut the key-way in wheels.

band wheel, A, or crank handle, and by a B. To this crank, C, a connecting rod is at- | The wheel lies on a table, H, and it can be

Being mounted in a suitable frame, power | tached, that is also connected to a cross-head, is received from any convenient motor by the | E, which it moves up and down in guides or ways, F. To the cross-head, E, is secured cog wheel on the end of the shaft of A, the | the saw, G, which passes through the center crank, C, is put in motion by the cog wheel, | of the wheel, I, in which the slot is to be cut.

HILDRETH & BAILEY'S SLITTING MACHINE.

Scientific American.



ecured to it by clamps passing through the i tightened by a screw, a. This is a remarkatable itself, as well as by a permanent clamp, J, that is held down on the wheel by the screws, d, and nuts, c. The saw, G, works up and down in a slot in J, and it is pressed against the inner periphery, or provided with | further particulars upon being addressed as the requisite feed by a spring, a, that can be above.

bly simple machine, and at the same time a very efficient one, as it cuts the key-way perfectly true, and very quick.

The inventors will be happy to furnish any

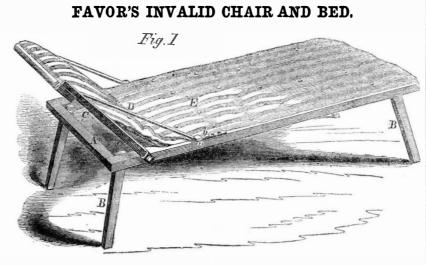



Fig. 1 represents an invalid bed which is also suitable for the camp or the emigrant. A rectangular frame, A, is supported by four short but strong legs, B, which are secured to A by a pin, and they can be folded inside, or kept firmly in the position shown by **a** small catch. The head-board, C, is pivoted to the frame, and the sacking or mattress, E, is attached to its top rail, so that the elevation of the head-board forms a pillow of any hight, thus raising the body to that angle at which the person can secure the most rest, or at which the greatest comfort is obtained.

The proper angle of the head-board is arranged by having it supported by two straps or cords, D, attached to its upper end, one on each side. The other end of these cords or straps has a metal strip secured to it, and this strip is perforated by a number of holes, which, passing over a stud, b, in the frame, A, hold the head-board in any desired position. The strap passes also through a guide, a, to hold it in the proper line. The sacking can be attached by ropes and slats, or by ropes alone, or nailed to the frame, as may be most convenient, and it forms one of the best invalid couches which we have ever seen.



The chair, which can also be made into a couch, and is for the invalid a truly easy chair, is represented in Fig. 2; and it will be seen at a glance that its construction is essentially the same as the couch, the back, C, being placed instead of a head-board, and the cushion, E, replacing the mattress. There is one use to which we think these couches and beds are especially adapted, and that is for the country surgeon or druggist; they take up so little room and are so easily and quickly fixed, that they are the very thing for accidental sufferers who may chance to be brought in, and require an operation or amputation before they can be removed with safety; but everywhere and anywhere they will be found convenient and comfortable, and, as we before remarked, cheap.

They were patented April 20, 1858, by Z. C. Favor, of Chicago, Ill. Any further information can be obtained from the agent, E', H. Brown, of the same city.

ICE-CREAM .- I. S. Clough, of this city tells us that he has discovered a new method of making this luxury, the only fault being that it can only be made in winter, and when the principal ingredient of his mixture-icy snow-is on the ground few persons want a cooling drink. But here is the recipe :- Take a tumbler full of clear icy snow, place a teaspoonful of white sugar on it, and add a little milk : mix them with a spoon and eat it

Among "the ills which flesh is heir to," the "drowsy god" under the benign shade of there are very many, the radical cure of which a stone wall. But when sickness has wasted is only to be effected by rest. The poet has the "human form divine," and weak inanation called it "Nature's sweet restorer," and sleep, preys upon the mind and body of a poor sufthe acme of all rest, Shakespeare has defined ferer, some truly comfortable and simple deas "Nature's soft nurse." So we have poetic vice must be had recourse to, in order that a as well as medical authority for making the change of position may be easily effected assertion. When in a state of health a man without disturbing the patient. This device can sleep anywhere and on anything, if tired; should be cheap, portable, and simple, and some can even fall into the "arms of Morsuch a one is found in the subject of our enpheus "leaning against a tree, and others court gravings.

as a tonic for bad spirits.

The hardness of a lobster shell resists expansion; but to provide for the growth of the fish at certain seasons of the year, the shell becomes soft, the animal then swells its body. and by a tremendous motion casts it off; in this defenseless state it retires into holes in the rocks; in the space of forty-eight hours a new concretion is formed.

A piece of pine wood forced down into the sea to the depth of 200 fathoms, becomes so compressed, that when drawn up again, it is found to be so heavy as to sink like a stone when thrown into the water.

6

Scientific American.

Scientific American.

NEW YORK, MARCH 5, 1859.

REMOVAL.

The Scientific American Office has removed from its old location, 128 Fulton st. (Sun Building), to No. 37 Park Row (Park Building), where all letters, packages, and models should hereafter be addressed. Entrance is had to the office also at No. 145 Nassau st. Munn & Co.'s American and European Patent Agency is at the above office.

Is Electricity Hydrogen or Iron?

Our attention has been called to an article which appeared in the N.Y. Tribune. of the 15th ult., by E. F. Barnes. Its object is to adduce what is supposed to be some proof in favor of the hypothesis that hydrogen is iron in a gaseous state, and that electricity is hydrogen plus heat. We will endeavor to present the substance of the article briefly, and then point out the defective character of the proofs and conclusions advanced in support of such a theory.

In Groves' battery the nitric acid contained in the porous cup soon turns blue in color. This effect suggested to Mr. Barnes that there must be copper present to cause this; and upon a test being made, he found this was the case. The wire between the two poles was copper ; when an iron wire was used for the same purposes there was no such effect. As is well known, the copper was carried by the electric current, however mysterious the action, through the porous cup into the nitric acid. From this it is concluded by Mr. Barnes, that iron is electricity, but he does not state whether he tested the nitric acid for iron as he had for copper; and as the nitrate of iron is an amber color, the same as the acid itself, while the nitrate of copper is blue, he in all likelihood was deceived by appearances.

He says, it is well-known that an iron wire heated to redness and plunged into a vessel of oxygen gas will burn rapidly, and the product of such combustion is water. Water is composed of hydrogen and oxygen. Is iron therefore solidified hydrogen in whole (if a simple is claimed), or in part if a compound. The late Prof. T. Spencer, in his chemistry of common life, claims to have demonstrated that electricity is hydrogen plus heat.

"Here is a field for the scientific and curious. I should be pleased to see the subject commented upon by others."

From some of the characteristics of hydrogen, the base of it has been supposed by chemists to be a metal, but as yet this is mere supposition. To found such a theory on the above would be erroneous. The only data for such a conclusion, as it regards hydrogen being iron in a gaseous state, is based upon the statement that when a red-hot iron wire is plunged into a vessel containing oxygen gas, it is consumed, the iron disappears, and nothing is left but water. Were this true, the conclusion would be inevitable that hydrogen was iron in a solid condition; but it it is not true, and we cannot conceive whence Mr. Barnes derived such information. When an iron wire is burned in a vessel containing oxygen gas, neither water nor a gas is the result of this action, but a solid which is common rust-the oxyd of iron. And it is found to be just so much heavier than the original iron wire, as the amount of oxygen which united with it; there is not an atom of hydrogen present. There is no metal further removed, apparently, from hydrogen than iron. In commerce there is not a pound of this metal obtained pure; that which is called iron is an alloy of carbon, silicon and iron. To obtain it pure for experimental purposes in the laboratory, it is fused in burning hydrogen, which removes all the impurities and leaves pure iron as the result. This fact | can, therefore, look at these questions from

ා

should convince any person that the hypothe- an unselfish point of view. We know nothing sis advanced by the writer in the Tribune, that iron is the base of hydrogen, is destitute of the least foundation in chemical science. -+0+-

Young's Coal Oil Patent.

The specification of James Young's patent for making coal oil, published on page 116, present volume of the SCIENTIFIC AMERICAN. has attracted considerable attention, and many letters have been addressed to us in reference to it. One party admits that it is a broad patent, covering, abstractly, the manufacture of oil from bituminous coals, but asserts that it does not apply to bituminous shales. Now we confess we do not see the force of this position. It is our opinion that Young's patent covers the manufacture of oil from bituminous shales, as well as coals. In his specification he speaks of the "treatment of certain bituminous mineral substances," specifying three as best fitted for the purpose, and particularly refers to some of them as containing a larger amount of mineral matters, but as not materially interfering with the performance of his process. Now if oil can be obtained from shales by the process described and claimed in Young's patent, it will not be easy for parties to dispose of it by mere words; they must upset his patent, else they may find themselves in an uncomfortable box.

The following letter will show how the subject strikes one who is engaged in the business :-

MESSRS. EDITORS-In reading over your last number, I remark a description of Mr. James Young's patent for the manufacture of coal oil by the distillation of coal in retorts. His claim (the distillation of oil from coal by heating it, and then condensing the rising vapors in a cooling worm) covers the whole ground ; all coal oil manufacturers are eventually infringing upon Mr. Young's patent, and the gentlemen interested in the same should not lose time to cash their fees. In the year 1842 I lived in Austria, and witnessed the process of distilling oil from cannel coal; it was put into an iron vessel, and distilled through a condensing worm. These facts could be identified, if important, provided the costs were paid. Mr. Young's patent is rather lengthy. What American manufacturer will not get frightened at the idea of keeping coal cil a whole week at 100° Fah.? Why, it must take nearly three weeks to bring the oils into marketable condition. Does Mr. Young really use red litmus paper, as stated in your journal? If so, it would give a good patent claim; we have enough blue papers in this country, a little red would be a change.

Please, Messrs. Editors, do not frighten our capitalists. There are now a great many ready to engage in the manufacture of coal oil and the mining of cannel coal. Tell them that there are better and much quicker processes of manufacturing coal oil and paraffine, all invented in this country, and which can be secured at less cost than those of English importation. A. L. FLEURY. Baltimore, Feb. 10, 1859.

Our correspondent treats this matter rather flippantly. Supposing he did see oil extracted from coal in Austria seventeen years ago, it would not affect the question of the validity of Young's patent. If the process of making it had not been published, nor the manufacture of it introduced into our country until the patent referred to was secured, our law would protect the patentee. Our correspondent cautions us not to frighten our capitalists, who are ready to engage in the business of manufacturing coal oil. We have no desire to frighten any one; but we consider it our duty, as faithful journalists, to spread before our readers correct information upon all subjects within our legitimate sphere. The advantage of our position is that we have no pecuniary interests, directly or indirectly, in the business of coal oil making, and governments as worthy of adoption.

of Mr. Young, or of the parties interested with him; but he is a patentee, under our laws, and whether imported or domestic, his rights are the same to us, and also to our laws.

Our correspondent thinks that American manufacturers of coal oil would never have the patience to wait on a process three weeks in order to bring the oil into a marketable condition. We are not blind to the fact that our people are of the go-ahead stamp, and as there is a great deal of complaint against much of the coal oil vended in the market, it might serve the consumers interest, and possibly the makers, in a long run, if the latter would but exercise a little more patienceeven to keep, if need be, the coal oil a whole week at 100° Fah.

Cocoa Oil.

If the fruit of the cocoa-nut is grated down finely, then boiled for half an hour in a considerable quantity of water, and allowed to stand for a few hours afterwards, until it becomes quite cool, a thinstratum of oil will be found floating on the surface. It is devoid of smell, is clear as water, is excellent for burns, and it also makes a good toilet oil, if kept in close bottles. In the island of Ceylon, the oil of the cocoa-nut is used for burning in lamps, and in England great quantities are employed in making soap. When the oil is made in large quantities, the nuts are rasped in a mill, then placed in coarse bags, and submitted to severe pressure in powerful presses. A considerable amount of moisture is extracted with the oil, but this is all dispelled by boiling, and the oil obtained is of very good quality. Ten nuts yield about one pound of oil.

A cosmetic called "cocoaine," because it is of a white, milky appearance, is sold at pretty high prices. Such preparations are very deceptive; their names afford no reliable data for judging of their composition. A milk-white preparation resembling it can be made by dissolving olive oil in a weak solution of pearl ash and a little ether, and it can be scented with bergamot, oil of cinnamon, or any other perfume.

0-4**()**+ Canals versus Railroads.

In Indiana, the canals seem to be dying out. The receipts of the Wabash and Erie Canal, in that State, were no less than \$193,000 in 1852 (the year when railroads began to compete with it), but since that peried they have fallen off so rapidly that in 1858 they only amounted to a little over \$60,000-an amount which really does not cover its working expenses. Unless the State grants money to maintain this canal in working order, it will have to be abandoned at no distant day. This would prove very detrimental to the interests of those who dwell in the towns and villages through which it passes, and also to the farmers in the vicinity. The only remedy which we can recommend is to adopt steam as the propelling agent, so as to enable the boats to compete on more favorable terms with the railroads. Let the commissioners or trustees who have the superintendence of this canal endeavor to galvanize some steam life into it.

Museum of V

The Atlantic Cable Again. By recent accounts from Europe, we learn that Mr. Henley has been sent out to Newfoundland, to try and galvanize some life into the Atlantic cable at this end. He might as well try to resuscitate a dead whale. A banquet was recently given to Professor Thomson, in Glasgow, in honor of his abilities and the services which he rendered without fee or reward in laying the Atlantic cable. The only signals of reliable character ever sent through it were transmitted by his instruments, which are simple, delicate signalling galvanometers. He is of the opinion that another cable of superior construction will be laid in the Atlantic at no distant day, but he has no hopes of the present one ever being able to convey messages.

It has been announced that a fresh company has been organized in London for laying a new cable, constructed in a totally different manner from the last. Its whole strength is to be placed in the conducting wire inside, and no outside spiral shield is to be used.

Constantinople Enlightened

Istamboul-the City of the Sultan-is fast becoming infide1, and it promises at an early date to be illumined with a stream of light from Christendom. Gas pipes are now being laid down, by the order of the municipal council, in its streets which, heretofore, have been been almost impassable after dark. Knowledge and science are bound by no conservative prejudices on national peculiarities. They attend the footsteps of the enterprising in all ages, and desert the laggards. in the progress of civilization. Athens, once the school and center of the world's civilization in arts and sciences, has lately been illumined with gas by English mechanics; and Constantinople, once the focus of eastern learning, is now seeking light from the same source. Schools of philosophy and art flourished at Athens and Constantinople, when the people of England lived in caves and had no wriften history. Rome--the Imperial City-once mistress of the world, has also lately been receiving gas light from England, once her furthest and most insignificant colony.

Another Turn in our History.

The period has again arrived for many of our readers to renew their half-yearly subscriptions for the SCIENTIFIC AMERICAN; we believe they have only to be reminded of this, and they will do so with their usual promptness. None should neglect to secure all the numbers of every volume, as a single number forgotten or overlooked may contain the very information which a reader has been in search of, for years. Money cannot be invested to a better purpose by our inventors, mechanics, and artisans. As heretofore, all their wants shall be consulted by us, and endeavors made to supply them from every reliable source. Our readers have a great advantage over others engaged in the same pursuits, as they acquire a knowledge of all the new improvements of the day, and such information as cannot be otherwise obtained.

We wish it to be distinctly understood that the engravings which illustrate the columns of the SCIENTIFIC AMERICAN are executed expressly for this paper, and that whatever the reader finds, from week to week, illustrated therein, he can depend upon as being original, having never been printed in any other paper

213

A new room has recently been opened to the public in the British Museum, London, or magazine. for the above purpose. It contains sections of trunks of trees, showing their structure ;

also specimens of wood in a polished and unpolished condition, from every part of the world. It seems that a large collection of California woods has already been secured in London, and some of these are very beautiful for cabinet-work. There could not be a more useful room of a museum established in any part of our country than one containing specimens of all our native woods, in the rough, and also in a polished state. We recommend it to the attention of our State

It costs but four cents a week to ensure the weekly visit of the SCIENTIFIC AMERICAN; for so small a sum, then, who can afford to be without it? We again urge upon ourfriends to procure new subscribers, and also send us the names of those most likely to take the SCIENTIFIC AMERICAN.

White partridges have appeared in considerable numbers, about Quebec, this winter. They are seldom found so far south, their habitat being in the cold polar regions. They are thickly feathered down to the talons, and are said to be very beautiful birds.

214

Scientific American.

An Interesting Relic.

In 1851, a Frenchman, Mons. J. Worms, received an American patent for a very ingenious improvement in printing presses, by which both sides of the sheet were printed in succession before issuing from the machine. A folding apparatus and other useful devices were also attached. Recently, in the course of certain examinations at the Patent Office in Washington, we came across the original drawings of M. Worms, and found attached thereto a fine specimen of the printing done by his improvement. It was a small folio sheet, printed in English, but with the quaintfaced type common to France. The subject matter of the impression is a dedication of the improvement to the memory of the immortal Franklin; and to us it presents a peculiar interest, as being a tribute of France to the memory of a brother inventor in America. We subjoin a copy of the specimen :--

HOMAGE TO FRANKLIN.

The inventor of the rotary press and cylindrical stereotype from which this little sheet is printed, feels it his duty to dedicate the first labor of the model destined for the Patent Office of the United States to the memory of Franklin:

To the memory of the printer, who, by the exercise of industry, frugality, and virtue, raised himself to that eminent position at which his influence over others was only equaled by their respect and admiration for him; to the memory of the man who, having faith in the triumph of truth, sought always to enlighten his countrymen; to the memory of him who established the first paper-mill in that great country to which those who suffer in Europe now look with hope; of him who there-by the newspapers which he published, by the ten thousand copies of his almanac which he annually circulated, by the corps of excellent printers which he formed-aided so much to build up that public spirit which carried America happily through the struggles of war, and the greater difficulties of a firm republican organization.

When the news of his death arrived in France, the Constituent Assembly was in the midst of its arduous labors. On the 11th of June, 1790, Mirabeau, the great orator of the Assembly—and on this occasion the eloquent interpreter of its grief—took the floor, and spoke as follows :—

"Franklin is dead! The genius which enfranchised America, and shed upon Europe floods of light, has returned to the bosom of its Maker. The sage whom both hemispheres reclaim, the man whom both science and history stand forward to honor, held, it cannot be denied, one of the highest of earthly ranks.

Long enough have European cabinets notified to each other the death of princes, great only in their funeral eulogies; long enough has the etiquette of courts proclaimed hypocritical mourning. Nations should weep only the loss of their benefactors; the representatives of nations should recommend to their homage only the heroes of humanity.

Congress has ordered, in the fourteen States of the Confederation, a general mourning of two months for the death of Franklin; and America at this moment is acquitting her debt of veneration for one of the fathers o her Constitution. Would it not be to our honor, gentlemen, to unite in this religious act-to participate in this homage rendered in the face of the universe to the philosopher who, more than any other, has contributed to secure throughout the earth the peaceful triumph of the rights of humanity? Antiquity would have raised altars to this vast and powerful genius, who, for the benefit of mankind, grasping by his mighty intellect not the earth alone, wrenched from the lightning its mysterious perils, and from the tyrant's hand struck down his sceptre.

Liberty. I propose that the National Assembly go into mourning for the death of Benjamin Franklin."

This proposition, seconded by the Duke of La Rochefoucald, and supported by Lafayette, was unanimously adopted.

May this press serve to spread more widely those principles, devotion to which has made the name of Franklin immortal ! May this press aid in the diffusion of Virtue, Science, Liberty, Truth ! J. WORMS. Paris, July, 1850.

Paris: printed by Firman Didot frères, Jacob street, 56, on the newly-invented rotary press.

Something Useful about Clay.

Of the various substance on the face of the earth few, if any, are so generally useful to man as clay. It is more than probable that the first substance which man began to fashion, to shape, or mold, was clay. The inspired writers repeatedly use the word clay in a figurative sense in reference to the shaping of the body. "Thou hast made me as the clay; your bodies are as the bodies of clay' (Job x., 9; xii., 12). Whether the clay was burned as bricks, or not, cannot be positively decided; but reference is directly made to "them that dwell in houses of clay " at that time. More than 1500 years B.C. "the potter's power over the clay " was perfectly familiar; so that by analogy we may fairly reason that the clay for houses may have been hardened by fire. As far as we can ascertain, pottery is one of the most ancient of arts. Man having obtained "power over the clay," he began to get power over the metals. This early adaptation of clay to domestic wants arose from the intrinsic merits of the clay itself. Its property to harden from mere exposure to the air and sun, was quite enough to render it serviceable; but when it was ascertained that fire turned it into a more durable material than stone, it gave of course great impetus to its workers. The potter's wheel or tool for fashioning clay is the same now that was used three thousand years ago. Clay is not only useful in pottery, but is applied in many of the arts, such as dyeing, where alum (a compound of clay) is extensively used for fixing colors, in preparing leather, and many other arts and manufactures. "But what is clay?" many will ask; and the laboratorian chemist replies "It is the rust of a beautiful metal Not many years ago all the fashionable world of London flocked to Albermarle Street to see young Humphrey Davy produce metals from earth. Prior to this all earths, clays in particular, were considered primitive and unchangeable bodies; his genius, however, penetrated these mysteries, and the result was that we now know that all earthy bodies are but metallic rusts of one kind and another. Sir Humphrey Davy merely showed the world that the earthy bodies were of a metallic origin. M. Deville, of Paris, under the patronage of the present Emperor, has separated the metallic base of clay to such an extent that it is

an article of commerce. Aluminium is now used for jewelry, especially bracelets, pins, and combs; in cabinet-making it is excellent for inlaid work; its lightness renders it extremely convenient for pencil-holders, thimseals, small statues, medallions. and the like; for spectaclos also, as it does not blacken the skin like silver. But one of its most useful applications consists in using it for reflectors of gas lamps, since it resists the effects of sulphurous emanations, which silver and brass do not. The chemical name of clay is alumina, and the metal obtained from it aluminium. Most metals are characteristic of being very heavy; but aluminium is remarkably light; and though it has a silvery white metallic lustre, yet such is its lightness, that one can scarcely believe it to be a metal; but it assuredly is so. Beautiful spoons and forks are made with it, and at no distant period it will become as common as zinc,

well of us, it is in this case. It has now taught us that the very walls of our houses and the tiles of their roofs teem with a brilliant metal which we can turn to useful purposes. Some metals, such as iron, rust or become earthy very rapidly; but aluminium does not do so; yet it can be rusted, and the result is, that the earth clay is produced. All these facts prove that what was thought to testify figuratively the value of clay by the writers of the Scriptures is now known to be truth in its real and intrinsic sense. Thus every experiment in the laboratory tends to illustrate the sublime truth of every assertion in the Holy Volume. Within the outward earthy body of clay there is an effulgent metallic spirit .- Septimus Piesse.

Fael for Locomotives.

The Philadelphia Ledger publishes some valuable statistics; now first made public by John C. Cresson, President of the Minehill and Skuylkill Haven Railroad, in regard to the use of anthracite coal on the locomotives of that road. Experiments have been made with this fuel on various classes of engines, and of 25 locomotives using it, two have run for ten years without a removal of their fireboxes, and their boilers appear to be in good condition yet. In this time they have done an immense amount of duty. "The engines upon this road have nothing to distinguish them from wood-burners, except that the fire-box is larger in area and less in depth. The light trains vary from 100 to 140 cars, and the loaded trains from 100 to 250 cars. the ordinary work of a thirty-tun engine is a train of 140 cars taken from Skuylkill Haven to the summit of Broad Mountain, and returned loaded ; the distance run in doing the work is about 65 miles, and the quantity of coal consumed is about four tuns. The total rise in the road is over 900 feet. Mr. Cresson further states that these results have been obtained by a few slight changes of construction in the boiler furnace, and proper care in the management of the fire. A large area of grate, wide wate space around the furnace of $3\frac{1}{2}$ to 4 inches; a shallow fire-place and a large opening of exhaust nozzles so as to diminish the violence of the blast. To these have been added several auxiliary contrivances, one for varying the effect of the exhaust blast by having the smoke pipe to slide telescopically, under control of the fireman; another, for stirring the fire by a regular motion derived from the engine axle and thrown into action at will; a third to heae the feed-water and regulate its admission in such a way that it may be kept on at all times, in quantity adjustable to the wants of the engine."

Evaporation and Decomposition of Water.

MESSES. EDITORS—There was a lecturer on science at this place lately, who asserted that a large portion of the vapor arising from the ocean was decomposed into its elements (oxygen and hydrogen), and that these were caused to unite again by electrical discharges, and come down as rain in thunderstorms. This theory was new to me; and I should like to know if scientific men believe in it. P. C.

East Randolph, Vt., Feb., 1859.

[No such theory is entertained by scientific men. Not a particle of evidence has ever



* PERSONS who write to us, expecting replies through this column, and those who may desire to make contributions to it of brief interesting facts, must always observe the strict rule, viz., to furnish their names, otherwise we cannot place confidence in their communications.

WE are unable to supply several numbers of this volume; therefore, when our subcribers order missing numbers and do not receive them promptly, they may reasonably conclude that we cannot supply them.

H. P. J., of Conn,-Wrought iron pipe of half an inch bore costs four times less than lead pipe of the same size; but it is not adapted for conveying water under ground, as it soon rusts out.

P. W., of N. Y.—The prize cssay upon canal navigation to which you refer is not to be found in this city, so far as we know.

R. S., of N. Y.—A paddle-wheel with self-regulating vertical buckets is not new, and therefore not patentable. Several wheels of this character have been patented.

J. J., of Maine.—The two models of your aquatic porcupine have arrived. They beat the whole tribe of stickle-backs, devil-fish, sea serpent, grumpus and walrus "all hollow." Yoked to a pair of overgrown turtles, they would make a splendid submarine voyage to Biddeford in the course of a couple of centuries.

G. A. B., of Dacotah Ter.—The specimen you sent us is galena, or sulphide of lead; it is a very good specimen, and valuable. W. J. McC., of Tenn.—If your mill-picks are made

W. J. McC., of Tenn.-If your mill-picks are made of bad steel, you cannot make them work well by any tempering process. If the steel is good, dip them into molten lead until they are heated equally throughout, then plunge them suddenly into cold water.

P. J. C., of S. C.—If a newspaper is sent to your address and you take it out of the Post-office, you are responsible for the subscription. There is no get-away from this. Furthermore, so long as you owe the publisher for back subscription, he can continue to send the paper to you, and you will be obliged by law to pay for it. Our practice is, not to send the paper unless the subscription is paid in advance, and to discontinue it whenever the term runs out. This proves the most satisfactory rule.

YULE LOG.—A correspondent says he has observed this curious title applied to a recent book for children, and would like to know what it signifies. Yule is a name given to Christmas by the ancients; and on the night before Christmas, our English ancestors were wont to light up candles of an uncommon size, called "Christmas candles," and lay a log of wood upon the fire, called a "Yule log," or "Christmas block," to illuminate the house, and, as it were, to turn night into day. This custom, is, in some measure, still kept up in England to this day, and awakens many a joyous and happy thought of other days.

D. E. R., of Mich.—American patents are not granted for the application of old devices to new purposes, except as new combinations. If an inventor secures a patent for a certain device, it covers its application to all purposes.

W. G., of Vt.—If you have any collected experiments regarding the quantity of water which flows over high and low falls, we should like to see them. In calculating the power of waterfalls, no more allowance is made for water passing over a high than a low fall; the top of the water sheet, in both cases, is held to be zero. You did not state the cause of the locomotive boiler forcing out a blast of air. Were the feed pumps worked as air pumps ?

W. H. J., of Mass.—To blue steel, first polish it bright, then heat it in a clear fire until it assumes a blue color, when it must be taken out, and plunged into a bath of cold water containing a little oil floating on the surface. This color is easily rubbed off. You may cover steel with a lac varnish, colored blue with ultramarine; or you may coat it with a blue enamel, consisting of ground glass, ultramarine, and borax, reduced to a paste, then laid on the steel, and fused in a fire; this is very permanent.

M. B., of Ky.—The best cement which you can apply externally to stop the leak of water in your pine cistern, is a mixture of white lead and fine ground sand or ground glass. It will be very difficult to stop leaks from the outside without caulking the cistern. You should endeavor to apply the above cement to the inside, where it will certainly stop the leak, and last for a bundred was

a hundred years. Dr. W., of Pa.—We are aware that many eminent physicians have doubted the action of sarsaparilla, but Dr. Bocker was the first to prove it satisfactorily by a

France owes, at least, her testimony of forks are made with it, and at no distant tions are grief for the loss of one of the greatest of men period it will become as common as zinc, though of more value. If chemistry deserves court.

(c)

been produced to prove that hydrogen exists in a free state in the atmosphere, which it must do to fulfil the conditions of the above theory.—EDS.

Sewing Machine Patent Cases.

On the 15th ult., Judge Ingersoll, in the United States Circuit Court, this city, granted preliminary injunctions against fifteen sewing machine companies, to restrain them from infringing the patents of A. B. Wilson on the feed-motion. The defendants, we understand, were not prepared to go into the trial at present; they can move to have the injunctions removed at any subsequent period, and bring the cases to a full consideration of the

series of experiments. We do not consider it of any value as a remedial agent.

J. G. G., of Ark.—The draft of a chimney is increased by its hight, because the pressure at the top, when the air is once expelled, is much less than at the bottom. The number of square inches contained in a circle is found by multiplying half the circumference into half the diameter.

T. H., of N. Y.-A self-loading hay-wagon would be of great service to farmers; but unless it is made simple and moderately cheap, it never could come into general use. Farmers want tools capable of being repaired without the necessity of having a blacksmith attached to the farm.

W. M. E., of Pa.—A strong solution of pure isinglass is excellent for joining the ends of leather belts before they are riveted together. About 25 per cent of thick mastic varnish added increases its adhesiveness and ability to resist the action of moisture.

A B., of Texas.—How a bird can sail in the quiet air without moving its wings has puzzled more persons than you, and we have often been struck with the fact our-

Scientific American.

selves. We are, however, inclined to think that the impetus of the last flap of their wings is the cause, combined with a rapid but short motion of the tail.

10

J. C, of Dayton, O .- We have tried your specimen of coal oil with a clean lamp and wick; it burns with a clear and beautiful flame, but it has a strong carbonic odor. The color is just the thing required. The next specimen which you send, we hope, will have less of this objectionable smell. Some kerosenes surpass it for absence of odor, but not for any other quality.

W. A. G., of Va.-We are surprised that you could have had the least doubt of the meaning of the article on the expansive power of hot air, as being fifteen lbs. above atmospheric pressure when heated in a "close" vessel to 491° Fah., as mentioned. Construe it in any manner, it could mean nothing else. In reference to pressure in a steam boiler, it is always understood as being above that of the atmosphere.

R. M. S. of N. C .- Mr. Graham, of Appleton's Building, this city, will give you any phonographic information that you may require. The center of the earth is no doubt in a molten condition, and the matter it contains feeds the volcanoes, but it is not the grand source of electricity. E.W., of N. Y.-India-rubber cement is made by

dissolving the caoutchouc cut into fine shreds in turpentine kept warm in a close vessel for some days. Naphtha will also dissolve the gum and make it into a cement. Two sheets of india-rubber may be cemented together with it. J. D., of Fla.—The specimens of ore which you have

sent us are pyrites of no value, as they contain but a very small quantity of metal.

J. B., of R. I.-Very few painters are acquainted with the effects of different paints as applied to iron. A series of experiments were made several years ago in Europe by engineers to test the effects of different paints upon iron for ships, and red lead was stated to be the most durable when used with boiled oil.

Money received at the Scientific American Office on account of Patent Office business, for the week ending Saturday, February 26, 1859 :--

H. S. C., of Pa., \$25; S. F. J., of Ind., \$25; G. C. S., f Ga., \$35; F. J. G., of N. C., \$30; R. L. B., of Mich., \$30; W. P. C., of -, \$25; J. C., of N. J., \$25; E. I., of Conn., \$50; J. D. B., of Vt., \$30; W. H. & G. Y., of N. Y., \$30; T. P., of N. Y., \$30; E. D., of Ark., \$15; A. C. L., of Pa., \$30; M. B., of N. Y., \$25; J. B., of N. J., \$30; A. P. T., of Pa., \$30; H. H. L., of Ill., \$25; R. & S., of Ohio, \$20; D. L. H., of Conn., \$30; A. O. H. P. S., of Tenn., \$30; J. M. W., of Pa., \$30; H. & B., of N. J., \$20; G. D. F., of Conn., \$30; B. B. & Co., of Ill., \$30; A. B., of N. Y., \$100; G. B., of N. J., \$25; W. M. M., of N. Y., \$29. H. C., of Pa., \$25; W. H. G., of N. H., \$10; D. A. W., of N. Y., \$30; H. A. G., of Ind., \$30; J. F. H., of Ill., \$30; A. E. P., of Ill., \$30; W. H. R., of N. Y., \$55; P. M., of N. Y., \$30; A. W., of N. Y., \$100; W. J. H., of Md, \$250; W. A., of N. Y., \$39; H. H. E., of Ill, \$20; R. T. W., of N. Y., \$25; T. & T., of N. Y., \$25: W. L. W., of N. Y., \$35; A. B., of N. Y., \$110; J. R. C., of N. J., \$80; C. S., of N. Y., \$10.

Specifications and drawings belonging to paries with the following initials have been forwarded to the Patent Office during the week ending Saturday, February 26, 1859 :---

H. S. C., of Pa ; F. P. C., of N. C.; J. C. S., of Mass., (two cases); S. F. J., of Ind., J. C., of N. J.; M. B., of N. Y.; M. H., of Conn.; E. B., of N. Y.; R. & S., of Ohio; H. H. L., of Ill.; R. T. W., of N. Y.; T. P., of N. Y.; T. & T., of N. Y.; H. C., of Pa.; W. L. W., of N. Y. (two cases); A. B., of N. Y. (two cases); W. B., of N. Y.

IMPORTANT TO INVENTORS.

IMPORTANT TO INVENTORS. MICRICAN AND FOREIGN PATENT SOLICITORS.-Messus MUNN& CO., Proprie-tors of the SOLENTIFO AMERICAN, continue to procure productives on the most liberal terms. Our experience is of thirteen years' standing, and our facilities are un-equaled by any other agency in the world. The long experience we have had in preparing specifications and drawings has rendered usperfectly conversant with the notice, and with most of the inventions which have been patented. Information concerning the patentability of inventions is freely given, without charge, on sending andel or drawing and description to this office. 37 Park Kow. New York. We established, over a year of the orener of F and Seventh streets, opposite the inted States Patent Office. This office is inder the patented. Diffee in the Ching of Chine is inder the patented of the inventions while be given at the patented office to all such cases as may require it. Inventors and personal attendion with the firm, and is in patent office to all such cases as may require it. Inventors and personal attendion with the termination office in New patent office to all such cases as may require it. Inventors and personal attendions are contained to the patent office to all such cases as may require it. Inventors and personal attendions are contained to patent office to all such cases as may require it. Inventors and personal attendions are contained to the such or solution with the principal office in New patent office to all such cases as may require it. Inventors and personal attendions are contained to and correct office. This office is inder the patent office to all such cases as may require it. Inventors and personal attendions are contained to be attended to and security of patents (office) and security invited to and security office to all such cases as may require it. Inventors and personal office is under the patent office to all such cases as may require it. Inventors and personal office is and the presented to be a such

TERMS OF ADVERTISING.

Twenty-five cents per line each insertion. We re pectfully request that our patrons will make their advertisements as short as possible. Engravings cannot be admitted into the advertising columns.

*** All advertisements must be paid for before in serting

IMPROVED CIRCULAR SAW-MILL-Patented by Philander Egcleston, of Mobile, Ala., March, 1857. It is considered, by thoss who have seen it in operation, to be one of the greatest improvements of the age. The rapidity with which it turns out the lumber, with true and even surface, is truly astonish-ing. This mill has many advantages over the common Circular Saw Mill in use. It has its in construction two saws, one cutting on each side of the log at the same time; therefore it cuts two planks each time the log passes through between the saws. This mode of cutting plank from each side of the log at the same time, pre-vents the log from springing, and the saws from crowd-ing or warping. The two saws are made simultane-ously to approach or recede from each other any re-qui ed distance by one movement of the hand. The whole arrangement is simple, easily kept in order, and requires no more hands to attend it than the single cir-cular saw-mill now in use, and it cuts, at the same time, more thand bolle the quantity of lumber. Address, M. D. HARMAN, 1^t

DOLE'S PATENT SAW GUMMERS-Adapted to gumming all kinds of saws; a good article. Price \$20; extra heavy muchine, \$25. A liberal discomt to dealers. Orders solicited. Address DOLE & SILVER, Salem, Ohio. 26 2*

SAVE YOUR STEAM-OUR STEAM TRAP (illustrated in the COLENTIFIC AMERICAN of July 24, 1559) for relieving steam pipes of condensed water and keeping back all the steam, is fast superseding everything used. We have more than five hundred of them in operation. It cannot freeze up, it keeps up the boiler pressure, maintains the full heat, and in many cases will save its cost in a few weeks' use. For the Traps or an illustrated circular, apply to IIOARD & WIGGIN, Providence, R. I. 1*

MATHEMATICAL INSTRUMENTS – A complete assortment for engineers and machin-ists, in cases or separate pieces. Also echool apparatus, as Globes, Maxie Lanterns, &c. A priced and illustra-ted catalogue furnished gratis. JAMES W. QUEEN & CO., 26 3* No. 924 Chestnut st. Philadelphia, Pa.

PERIODICALS FOR 1859-THE BUILDER, A Journal for the architect, engineer, operative, and artist (aonthly); \$6 per year. The Mechanics' Magazine, journal of engineering, agricultural machin-ery, manufactures, and ship-building; greatly enlarged to 4to size (monthly); \$7 per year. The Practical Me-chanic's Journal (monthly); \$3 per year. The Civil Engineer and Architect's Journal (monthly); \$7 per year. The Artizan, a monthly record of the progress of civil and mechanical engineering, &c.; \$4 per year. The above are regularly imported and promptly sup-plied (utberriptions to be paid invariably in advance) by WILEY & HALSTED, 351 Broadway, New York. The above will be charged as four.

FOR SALE – PATENT RIGHTS FOR THE following articles: — The best Scale for Detecting Spurious Coin: the best Cultivator Tooth; the best Rice-pounder; the best Chlurn and Butter-worker; the best Canteen, and several patentable inventions. Ad-dress J. DENNIS, JR., Washington, D. C., enclosing a stamp. 26 a stamp

A GREAT CHANCE TO MAKE MONEY on a small investment. -The patent right for the United States for one of the best Corn-Husking Ma-chines ever invented, at a very low price. Illustrated in No. 31, Vol. XIII, Sci. AM. For particulars ad-dress A. R. HURST, Chambersburg, Pa. 1

J. F. B. FLAGG, RESIDING IN PHILADEL-I. phia in 1849, and who secured a patent for an arrangement for turning curves on railroads, will favor the advertiser by sending his address to Box 773, New York Post-office.

THE PRACTICAL SURVEYOR'S GUIDE T — Containing the necessary information to make any person of common capacity a finishe 1 land-sur-veyor, without the aid of a teacher. By Andrew Dun-can, Land-Surveyor and Civil Engineer. With nu-merous illustrations. 12mo. Price 75 cents. Sent by mail free of postage. HENRY CAREY BAIRD, Publisher, 25 3 Philadelphia, Pa.

A RARE OPPORTUNITY FOR MEN OF Enterprize-The county and State rights for that popular and highly useful invention, Johnson's Patent Sash Balance," can be had (upon early application) at the following very reduced rates .=For all counties, &c., containing (according to the census of 1850) less than 5,000 inhabitants, 85. For all containing over 5,000 and less than 15,000 \$15. &c. Sond for activate. and less than 15,000, \$15, &c. Send for a circu dress ROSS JOHNSON, Frederick City, Md.

FOR SALE OR TO LET ON REASONABLE Terms-A Car Wheel Foundry, with a complete set of modern fixtures, including patterns, suitable for making fifty wheels per day. Located in Newburgh, N. Y. Apply to J. STANTON & CO., Newburch, N. Y.

H ARRISON'S GRIST MILLS-20, 30, 36 AND 48 inches diameter, at \$100, \$200, \$500 and \$400, with all the modern improvements. Also, Portable and Stationary Steam Engines of all sizes, suitable for said Milla. Also, Bolters, Elevators, Belting, &c., &c. Apply to S. C. HILLS, 12 Platt st., New York.

GROVER & BAKER'S CELEBRATED Family Sewing Machines_495 Broadway, New York; 18 Summerst., Boston; 730 Chestnut st., Phila-delphia; 137 Baltimore st., Baltimore; 56 West Fourth st., Cincinnati. A new siyle-price 550. This machine sews from two spools, as purchased from the store, re quiring no re-winding of thread. It hems, fells, gathers and stitches in a superior style, finishing each seam by its own operation, without recourse to the hand-needle, as is required by other machines. It will do better and cheaper sewing than a seamstress can, even if she works for one cent an hour. For Send for a circular. 19 13

WROUGHT IRON PIPE FROM ½ OF AN inch to six inches hore; Galvanized Iron Pipe (a substitute for lcad), Steam Whistles, Stop Valves and Cocks, and a great variety of fittings and fixtures for steam, cas, and water, sold at wholesale and retail. Store and Manufactory 76 John, and 29, 31 and 33 Platt st., New York. JAMES O. MORSE & CO. 18 13

WATER WHEELS—BALDWIN'S "UNIVER-SAL TURBINE" gives better satisfaction than any other water wheel, the overshot not excepted. It gives a higher percentage, with a partially raised gate, than any other. It gives from 75 to 97 per cent, ac-ording to the size of wheel and head applied. When you would save money, as the best is always cheapest in the end, and you will have to make no changes. For further information address, S. K. BALDWIN, Laconia, N. H. "We have examined a model and drawings of the Universal Turbine,' and believe it to be a scientific water wheel, and one calculated to give the greatest amount of power from a limited quantity of water."

-Munn & Co.

SECOND-HAND MACHINERY AT VERY low prices for eash. —Steam Engines, Slide Lathes, Planing Machines, Drills, Slotting Machines, &cc, also a variety of Mortising, Tenoning, and Sush Machines, &c. all warranted in cood running order. Address CHARLES G. WILLCOX, 135 North Third st., Phila-delphia, Pa. 23 6*

BUTCHER'S IMPERIAL CAST STEEL FILES—The subscribers keep constantly on hand a very large assortment of the above celebrated files, which are acknowledged to be unequaled in quality, and to which the attention of railroad companies, en-gineers, and machinists is invited. BARTON & SCOTT,

25 26	No. 18 Cliff st., New York.

CLAY RETORTS-THOS. HOADLEY, PAT-entee of the Patent Pyro-clay Gas Retorts-manu-factory Nos. 32 and 34 Front st., Cleveland, O. 24 12*

CROSSETT'S PATENT STAVE CUTTER-CROSSETT'S PATENT STAVE CUTTER-Patented July 1, 1844; re-issued March 2, 1868; renewed and extended June 26, 1858. The above-men-tioned machine is warranted to cut more and better staves than any other machine in the United States, and is the wost simple, clean, and durable. I hereby cuttion all persons against using and vending said ma-chine (the main features of which consist in the station-ary knife and vibratory bed-piece) without the legal tright to do so. Offenders will be dealt with according to law. All persons wishing an interest in the extend-ed term of said patent can obtain it by addressing the undersigned at Joliet, III. 21 7* GEO. I. CROSSETT, Assignee.

WOODWORKING MACHINERY-WOOD-worth's Daniels' and Gray & Woods' planing machines. Sash molding, tenoning and mortising machines. Scroll saws, arbors, &c., made of good ma-terials, and by experienced workmen, at Worcester, Mass., by BALL & WILLIAMS. 22 10*

STEAM ENGINES, SLIDE LATHES, Planing Machines, Drills, &c.—Orders taken for all descriptions of machines for working in wood or iron. Address CHARLES H. SMITH, Machinery Depot, No. 135 North Third st., Phila delphia. 23 6*

PHOTOGRAPHING ON WOOD - GREAT Improvement in Wood-cut Illustrations. The The subscribers are prepared to execute Wood Engravings at the shottest notice, with accuracy, and much less expense than by the old tedious method of hand-draw-ing. They photograph (by Price's patent process) the object or picture directly on the block of wood from which to be engraved, thus insuring a perfect repre-sentation, and at much loss expense. WATERS & TILTON, Photographers and Engravers, 23 5* No. 90 Fulton st., New York.

CALIFORNIA AGENCY FOR PATENTS-WETHERED & TIFFANY, San Francisco, will attend to the sale of patent rights for the Pacific coast. References:-Messrs. Tiffany & Co., New York; Wethered, Brothers, Baltimore; George W. Ponds & Co., Boston. 23 13*

SCREW BOLTS-WITH SQUARE, ROUND, or Countersumk Heads, Bolt-ends, Turn Buckles, Square-bead Wood Screws, Tap Bolts, Macinie Screws, Ratchet and Breast Drills, Carriage Bolts, Nuts, Wash-ers, &c., for sale by CHARLES MERRILL & SONS, No. 556 Grand st., New York. 24 5

HYDRAULIC JACKS OF 15, 20, AND 25 Turns power-Prices, \$100, \$115 and \$130 each. Hydraulic Presses of 15 turns power, price \$150. For sale by JAMES O. MORSE & CO., 76 John and 29, 31 and 33 Plattets., New York. 25 3mos

SECOND-HAND STEAM ENGINE AND D Boilers, 100-horse power, in good order, for sale-separate or together-for less than half their value, to close a concern. For particulars, address N. JOHN-SON, 490 Hudson st., New York. 25 2*

CORLISS' PATENT STEAM ENGINES-On application, pamphlets will be sent by mail containing statements from responsible manufacturing companies where these engines have been furnished, for the saving of fuel, in periode varying from 2% to 5 vears. (The "James' Steam Mills," Newburyport, Mass, paid \$19,574 22, as the amount saved in fuel d'ur-ing five years. The cash price for the new engine and boilers was but \$10,500.) These engines give a perfect-ly uniform motion under all possible variations of re-sistance. Two handred and fifty, varying from about 20 to 500-horse power, are now in operation. Boilers, shafting, and gearing. CORLISS STEAM ENGINE CO., 15 26⁴ Providence, R. I.

Howe's weighting scales-strong class premiums from the Vermont State Fair, New York State Fair, Virginia State Central Fair, United States Fair, Virginia State Central Fair, New Jon vite the public to examine our large stock of scales of every variety, and also to test the principle of a six-tun scale, set up on the floor of our store, as well as to ex-amine certificates of their superforing from many of our leading louses. FRANK E. HOWE, No. 438 Broome st., first door from Broadway, New York. 18 13* JOHN HOWE, JR., Brandon, Vt.

BOILER FLUES FROM 1 ½ INCH TO SEVEN inches outside diameter, cut to any length de-D inches outside diameter, cut to any length de-sired, promptly furnished by JAMES O. MORSE & CO., 76 John st., New York. 18 13

OIL: OIL: OUL:-FOR RAILROADS, STEAM-DERS, and for machinery and burning. Pease's Improved Machinery and Burning Oil will save fify per cent., and will not gum. This oil possessees qual-tics vitally essential for lubricating and burning, and found in no other oil. It is offered to the public upon the most skillful engineers and machinists pronounce it superior and cheaper than any other, and the only oil that is in all cases reliable and will not gum. The Scientific American, after several tests, pronounced it "superior to any other they have ever used for ma-chinery." For sale only by the inventor and manufac-turer, P. S. PEASE, 6i Main st., Buffalo, N. Y. N.B.-Reliable orders filled for any part of the United States and Europe. 14 13

STEAM ENGINES, STEAM BOILERS, Steam Pumps, Saw and Griet Mills, Marble Mills, Rice Mills, Quartz Mills for gold quartz, Sugar Milla, Water Wheels, Shafting and Pulleys. The largest as-sortment of the above in the country, kept constantiy on hand by WM. BUILDON, 103 Front street, Brooklyn, N. Y. 126

HARRISON'S 20 AND 30 INCH GRAIN Mills constantly on hand. Address New Haven Manufacturing Co., New Haven, Conn. 14 13

MACHINE BELTING, STEAM PACKING, MESGINE HOSE, -The superiority of these arti-les, manufactured of vulcanized rubbor, is established. Every belt will be warranted superior to leather, at one-third less price. The Steam Packing is made in every variety, and warranted to etaud 309 degs. of heat. The hose never needs oiling, and is warranted to risnd any required pressure; together with all varieties of rubber adapted to mechanical purposes. Directions, prices, &c., can be obtained by mail or otherwise, at our warehouse. NEW YORK BELTING AND PACKING COMPANY. JOHN H. CHEEVER, Treasurer. Ncs. 87 and 38 Park Row, New York. 14 18

HOYT BROTHERS, MANUFACTURERS OF patent-stretched, patent-riveted, patent-jointed, Oak Leather Belting; Store, 28 and 20 Spruce street. Manufactory, 210, 212, 214 and 216 Eldridge st. New York. A "Treatise on Machinery Belting" is turnish-ed on application, by mail or otherwise-gratis. 16 12*

PAGE'S PERPETUAL LIME KILN-PAT-ented 1854, 1857, and 1859-will burn 100 barrels of lime every 24 hours, with three cords of wood. or 154 tuns of coal, not mixed with lime rock. Will burn every variety of lime rock, marl, or shells. Rights for sale. 21 8* C. D. PAGE, Rochester, N. Y.

CARY'S CELEBRATED DIRECT ACTING Self-Adjusting Rotary Force Pump, unequalled in the world for the purpose of raising and forcing water, or any obler fluid. Minufactured and sold by CARY & BRAINARD, Brockport, N. Y. Also for sale by J. C. CARY, 240 Broadway, New York City. 12 tf

House the second second

FELT FOR STEAM BOILERS, PIPES, Ship-sheatbing, and all varieties of felting manu-Snip-sneathing, and all varieties of feiting manufactured to order by JOHN H. BACON, Winchester, Mass. 14 18³

1 RON PLANERS AND ENGINE LATHES of all sizes, also Hand Lathes, Drills, Bolt Cut-

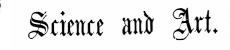
0

215

Ć



216



New Patent Lock.

The inventor of this lock-O, B. Thompson, of Hudson, Ohio-has endeavored to produce (and has succeeded in so doing) a simple lock, that will be burglar-proof, and capable of permutation.

In our engravings, Fig. 1 is a view of the lock with the front removed, and Fig. 2 is a view of the back of the bolt detached. Fig. 3 is the key, which folds (as seen) into a little box. Fig. 4 is part of the case of the lock, carrying a small pin, e, the use of which we shall shortly describe. Fig. 5 is a detached view of a tumbler.

A is the case, which is of the usual form, constructed of any metal now used for such a purpose. B is the bolt, fitted in the case, A, so that it may slide freely in it in the usual way. To the back side of the bolt, B (Fig. 2), a tumbler, C, is attached by a pivot, Q, this tumbler having a small plate, b, extending to the inner end of the bolt. The tumbler has three slots, c d d, made through it. e (Fig. 4) is a pin, which is attached permanently to the case, A, and prevents the casual movement of the bolt when locked or unlocked, by fitting into one of the slots, d d. Within the case, A, a recess, D, is formed, which contains a series of tumblers, f, and guards, g, that work on a shaft, h. The tumblers, below their axis, h, are curved toward the front of the lock, h', and slotted downwards at the other end, as seen at f'. The The guards, g, are similar in shape to the tumblers, f, and are formed of metal plate doubled or bent so as to form a sheath to receive the tumblers, which are fitted snugly in the sheaths, but still a lowed to move therein. The shaft, h, being the common axis for both. To the outer edge of each guard a small bar is attached, the lower ends of which project a trifle below the guards, and the upper ends of the guards project a little above the slotted ends of the tumblers. The slots, f', are made in the tumblers at varying distances apart.

Below the tumbler box, D, there is a chamber, E, in which a series of sliders, j, are placed, which work in proper grooves, and have a vertical projection at their inner ends, that tends upward into the lower part of the tumbler box, D. At the back part of the chamber, E, there is placed a short metal plate, and behind it a piece of leather, or other suitable yielding or elastic substance, to serve as a buffer, is placed. Against the outer edge of each guard, g, a spring bears, which has a tendency to keep the lower ends of the bars of the guards against the projections of the sliders, j. The outer ends of these slides are exposed at the front side of the case, and a key, F (Fig. 3), which is formed by having a series of bits, p, screwed into a plate, q, the bits, p, being of varying lengths, corresponding to the varying positions of the slots, f', in the tumblers. The plate, q, may be hinged to a case or box, r, so that the bits may be enclosed therein for convenience of carrying it.

G represents the knob arbor, which passes nto the case, A, and has a bit, T, attached to its inner end, and also an eccentric boss, S, the form of which is clearly shown in Fig. 1. H is a bar, one end of which is secured by a pivot, n, in the case, A. This bar, when not otherwise acted upon, presses against a ledge or strip in the tumbler box, D. The bolt tumbler, C, has a spring, a , bearing upon its upper surface, as shown clearly in Fig. 2. From the above description of parts it will be seen that when the pin, e, is in the back or inner slot, d, of the bolt tumbler, C, the bolt, B, cannot be thrown back; and it will also be seen that when the plate, b, rests on the tops of the tumblers, the bolt tumbler will be retained in such position as to cause the pin, e, to be in said slot. In order, therefore, to

90

6

3

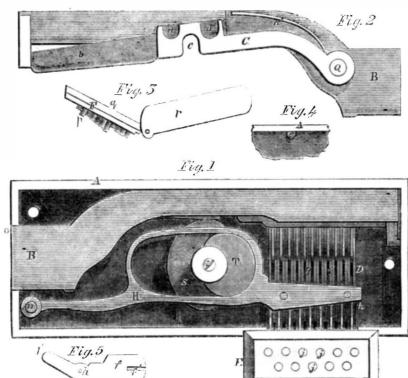
OF

Scientific American.

unlock the lock, the plate, b, must be allowed to fall, so that the pin, e, may be out of slot, d. This is effected as follows :- The knob, G, is so turned that the eccentric boss, S, will throw up the bolt tumbler and plate, b, the latter being, by this means, moved above the upper ends of the guards, g, and allowing the same to be shoved towards the front part of the case. When the plate, b, is raised, the bits, p, of the key are pressed against the outer ends of the slides, j, and the latter pressed inwards, so that their projections will actuate the guards, a, and the latter by friction move the tumblers, f, against a plate; and as the bits, p, of the key are made of varying lengths, corresponding to the varying

ter of course, that the guards, g, will be pressed or forced over the tumblers, f, a distance corresponding to the lengths of the bits, p, that actuate them, and by withdrawing the key, the springs will force back the guards, the guards carrying the tumblers, f, with them, and bringing the slots, y', in line. so that the plate, b, may descend therein, and bring a pin upon T into slot, c, of the tumbler, C. By turning the knob, G, therefore, after the key, F, is withdrawn, the bit, T, of the knob arbor will enter the recess, c, of the tumbler bolt, and throw back the bolt. When the bolt is shoved forward again and the lock locked, the bit, T, depresses the bar, H, which acts against the parts, h', of the tumpositions of the slots, f', it follows, as a mat- | blers, and throws them into their former po-

THOMPSON'S LOCK.



sitions, so that the slots, f', will be out of line with each other, the eccentric boss. S, previously raising the plate, b.

The changes or permutations may be made at any time by removing the front plate, and placing the tumblers and guards differently on the shaft, h, the bits, p, of the key, F, being correspondently changed. The bits, p, and tumblers are numbered so as to always secure a correct adjustment. In case either of the slides, j, become fixed or wedged tightly, in consequence of burglars tampering with them, the slide may be driven inward


Experiments with Belting.

It has long been a question of great interest to all who use belting to drive machinery, whether leather or vulcanized rubber hugged the pulley the best, and hence was less liable to slip. The manufacturers of both articles have been in the habit of talking "considerable high " on this subject, each, of course, making it as "clear as mud" to the intelligent listener, that their own particular manufacture was an illimitable number per cent better than any one else's. To satisfactorily decide this point, J. H. Cheever, Treasurer of the New York Belting and Packing Co., Park Building, this city, made a series of experiments, which we had the pleasure to witness, by the aid of the simple device that we have illustrated. It consists of three pulleys mounted on an axle or shaft in a frame, A. Pulley B was covered with rubber, C was a polished iron pulley, such as is ordinarily used in machine shops, and D was covered with leather. In the first experiment, a leather belt of good quality, three inches in diameter and seven feet long, was placed over the pulley, with 32 pounds suspended from each end. Weights were

so as to loosen the slides, the plate at their back and buffer preventing the slides from being injured by the pounding. By this invention the tumblers, f, cannot be operated upon as usual, and there is no positive connection between the slides, j, and the tumblers, f, and consequently there cannot be any certain operation, in a pickable point of view.

It was patented November 2, 1858, and the inventor, a student at Western Reserve College, having no opportunity to introduce the invention himself, will be happy to furnish any particulars upon being addressed as above.

over the pulley, and the results were as follows :-



A three-ply belt of the same diameter, length, and thickness as the leather one, was chosen, and being loaded with 32 pounds to keep it "taut," weights were added, as in the former instance, and the result was as follows :---

Rubber belt on iron pulley slipped at 90 lbs. " " leather " 128 lbs. " " " rabber " " 183 lbs.

The pulleys were held fast by having the axle or shaft clamped to the frame. The experiment was then tried in another way. One end of the belt was secured to a staple. I. in a cross-piece, and the other being thrown over the pulley, B, was weighted with 32 pounds. A rope was passed round the pulley, D, and secured to it, and the free end of the rope weighted. The results were the same ; and it took nearly the same weight to rotate the pulleys under the belt as it did to slip the belt over the pulley.

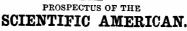
As any one who has occasion to use belting can make these comparative experiments for themselves, it is needless for us to make any comments on them.

EXCITING HEAT .- The facilities which nature has placed within our reach, for the purpose of exciting heat, are worthy of notice. By concentration of the sun's rays any combustible material may be inflamed, even the brilliant can thus be burned. By the compression of air in a small cylinder of glass or metal, we may ignite a piece of phosphorus. By pouring concentrated nitric acid on oil of turpentine, by directing a small stream of hydrogen on small particles of spongy platina, by the flint and steel which our forefathers of many generations have used, &c., we may encite a flame. The products of the vegetable world, both in a fossil and recent state, are destined for the important purpose of maintaining heat.



INVENTORS, MILLWRIGHTS. FARMERS AND MANUFACTURERS.

FOURTEENTH YEAR



This valuable and widely circulated journal entcred aponits FOURTEENTH YEAR on the 11th of Sep-

It is an Illustrated Periodical, devoted to the promulgation of information relating to the various MEGHANI-CAL and CHEMICAL ARTS, MANUFACTURES, AGRICULTURE, PATENTS, INVENTIONS, ENGINEERING, MILL WORK, and all interests which the light of PEACTICAL SCIENCE is calculated to advance.

All the most valuable patented discoveries are delineated and described in its issues, so that, as respects inventions, it may be justly regarded as an *Illustrated* Repertory, w here the inventor may learn what has been done before him in the same field which he is exploring, and where he may publish to the world a knowledge of his own achievements.

Reports of American Patents granted are also published every week, including of cial copies of all the PATENT CLAIMS. These Patent Claims are furnished from the Patent Office Records expressly for this paper, and published in the SCIENTIFIC AMERICAN in advance of all other publications.

Mechanics, Inventors, Engineers, Chemists, Manufacturers, Agriculturists, and people in every profession of life, will find the SCIENTIFIC AMERICAN to be cfgreat valuein their respective callings. Its co and suggestions will save them hundreds of dollars an nually, besides affording them a continual source of knowledge, the value of which is beyond pecuniary

Leather belt on iron pulley slipped at 48 lbs. " " 64 lbs. " leather " " " rubber " " " 128 lbs. This arrangement is shown by E F G. The then added at one side until it began to slip next experiment was with vulcanized rubber.

TERMS OF SUBSCRIPTION-Two Dollarsa Year, or One Dollar for Six Months

CLUB RAT ES. Five Copies, for Six Months...... Ten Copies, for Twelve Months..... Fifteen Copies, for Twelve Months... Twenty Copies, for Twelve Months... .\$15 .\$22 .\$28 Southern, Western and Canadian money or Post office stamps, taken at par for subscriptions. Canadian subscribers will please to remit twenty-six cents extra on each year's subscription, to pre-pay postage.

For all clubs of Twenty and over, the yearly sub scription is only \$1 40. Names can be sent in at different times and from different Post Offices. Specimen copies will be sent gratis to any part of the

6

MUNN & CO., Publishers and Patent Agents, No. 37 Park-row, New York