THE ADVOCATE OF INDUSTRY, AND JOURNAL OF SCIENTIFIC, MECHANICAL, AND OTHER IMPROVEMENTS.

VOLUME X.]

NEW-YORK, SEPTEMBER 8, 1855.

NUMBER 52.

### Scientific American,

PUBLISHED WEEKLY At 128 Fulton Street, N. Y. (Sun Buildings.)
BY MUNN & COMPANY.

MUNN, S. H. WALES, A. E. BEACH

Federhen & Co., Boston Agents.

Dextor & Bro., New Yo.

A. Winch, Philadelphia.

E. E. Fuller, Halifax, N.

A. G. Courtenay, Charleston.

Avery, Beliford & Co., London MM. Gardissal & Co., Pa Responsible Agents may also be found in all the princi pal cities and towns in the United States.

Single copies of the paper are on sale at all the periodical stores in this city, Brooklyn, and Jersey City. TERMS-82 a year,-81 in advance and the remain der in six months.


#### Sawing Machinery.

This figure is a perspective view of the machine of Benjn. Fulgham, of Richmond, Ind. for sawing out boards, scantling, laths, stuff for hoe and broom handles, &c., direct from the log, or from bolts.

As here represented, it combines improvements for which two patents have been granted, and it is very perfect in its operations. The first patent was obtained on the 19th of Sep., 1854, and illustrated on page 76, this volume SCIENTIFIC AMERICAN. It embraces the features for sawing out stuff by both the forward and backward motions of the saw carriage.-The second patent was granted on the 24th of July last, and its claim, published on page 370, embraces an ingenious method of self-feeding the log to the saws.

A represents a rectangular frame, at the upper part of which is a transverse shaft, B. On this shaft there is hung a vibrating frame, C, on the outer end of which there is hung a counterpoise weighted box, D. To its inner end there is hung the pendant frame, • E, which has a saw shaft at its lower end, the said shaft passing through the saw carriage, G, and working in suitable guides attached to the feed frame, G'. The shaft, F, secures the lower end of the pendant frame, E, to the frame, G. The vertical circular saw, H, is secured to one end of this shaft, and to one end of frame, G, is secured a vertical shaft, I, having a horizontal circular saw, J, secured on its lower end. From pulley K, on shaft B, a band, a, passes around pulley L, on shaft M. From another pulley on said shaft, a band, b, passes around a pulley (hid from view) on the saw shaft, F. This pulley has also a belt, c, passing from it around a small drum near the back end of the carriage; another crossed belt, d, passes around this drum and a horizontal pulley on the saw shaft I. On the off end of shaft B, there is a pulley from which a belt, e, passes around a pulley, T, on shaft, S, at top and front end of the frame, A. There are two other pulleys, U, on the nigh end of shaft, S, from which a cross belt, f, and a straight belt, g, proceed, and pass over two loose pulleys, h h, on the shaft, V, at the front end of the frame. Between the two pulleys, h h, there is a clutch, indicated by i, but hidden, which is operated by the backward and forward movements of the saw carriage, to throw these pulleys alternately into and out of gear with shaft V, around which of the frame. A, to reverse the motion of the shaft, Y, and thus make the saw carriage traverse alternately back and forth. This is done by having dogs on the side of the frame, G. which strike studs on the vibrating long rod w, when the carriage has moved to each end; to rod, w, is connected a shipper (hid from view,) which operates clutch i, and the pulleys, h, reverses the motion of shaft, V, and the saw carriage alternately, continually back and forth. The studs on rod w can be set to give the carriage a shorter or longer traverse, as may be desired. The vibrating frame, C, allows the pendant frame to travel or oscillate perfectly taut all the time. This is a very through a cross piece or bolster at the front and passing into frame, G'.

MACHINE FOR SAWING BOARDS, SCANTLING, &c., DIRECT FROM THE LOG.



log horizontally, the other, H, vertically, so as to cut out a complete board, or plank, or slat, or strip for a hoe or other handle, at each movement of the carriage. The method of operating the saws and the carriage to cut during quently, as they are moved in one direction, both motions of the carriage, is embraced in they will feed down or lower the saw frame a the first patent of Mr. Fulgham. The method of feeding and cutting from the log is that embraced in the second. This is accomplished by feeding the saw frame down the requisite this we will now describe:

inner end. This bevel pinion gears into a corscrew shaft, C', which has a bevel wheel, D' G'. The lower part of lever M', is provided

the opposite end. The screw shaft, J', passes of frame G'. These screw shafts, C' J', work in nuts in the frame, G', and support it, consecertain distance, to make the saws take a cut into each rew layer of the log.

The mode of feeding down the saw frame a bar, s, attached to it by a pivot, t. This bar In the permanent frame, A, are two spindles has an inclined recess, s', cut in it, in which the or shafts, x x, between which the log, y, to be rim of the wheel, K', fits. The plate of this sawed is secured, and receives a proper inter- bar has a spring, w, attached to it, which keeps mittent rotary motion for every new board or the edges of the inclined recess binding on the strip to be sawed off. To the outer end of periphery of the wheel, K'. The upper end of one shaft there is attached a pinion, m, which bar s, passes through a socket, v, on the outer gears into a pinion, n, attached to the frame, end of a small arm, the inner end of which is A. The pinion, n, gears into a smaller one, o, attached by a pivot to the upright vibrating attached to the end of another shaft (hidden lever, M'. The upper end of this lever, M', from view,) which has a bevel pinion on its passes through and works in a V-shaped slot in a plate, N', which is attached to the end of responding one on the upper end of a vertical the longitudinal rod, O, fitted in guides in frame,

ingenious arrangement. The saws cut while part of the frame, G'. The bevel wheel, D', OPERATION—The log, y, is centered between

their carriage is traveling back and forth in gears into another, E', at the end of shaft, F', the shafts, x x. Motion is then given to shaft both directions. The one saw, J, cuts in the which has a corresponding gearing, H', I', at B, by a band passing over pulley, R, from a water wheel or steam engine, and the saws, H into a cross piece or bolster at the back part | J, are rotated, and the saw frame or carriage, G, drawn along between guides in the frame, G', and the saws cut a strip out of the log leaving a vertical shoulder on it. When the saws in their carriage have reached the end of the log, the clutch, i, is operated as has been described, and the carriage moves back, the saws cutting a strip on the return movement is ingenious and peculiar. To the outer end of also. Just before the return motion of the distance at the end of every traverse of the the shaft of the cog wheel, o, there is secured a saw caraiage, G, the plate, N, is shifted forcarriage, also to move the log a proper distance wheel, K', having a smooth rim, and adjoining ward by a dog on the frame, G, striking a stud passes the cord over pulleys from end to end so as to take a new cut. The method of doing it on the off side there is placed a plate having on the rod as the carriage is moving. The plate N' will then push the rod, M', in the Vshaped slot, and make it vibrate, thereby moving the bar, s, and the wheel, K', when the log will be turned round a suitable distance on its centers, and the frame, G', which sustains the carriage, G', will be lowered a small distance by the bevel gearing operating the screw rods, C' J', which sustain the frame, and which work in nuts in the bolsters of it. These movements -the log partially round and the frame, G', slightly lowered—feed the log to the saws for the succeeding cut. This causes the log to be sawed in a spiral form from the circumference to the center. The lowering of the frame, G', with the carriage, so as to retain the belt, b, at its lower end. This screw shaft, C', Freses with a slot, z, through which a pin is inserted, at every traverse of the carriage, G, determines the width of the stuff to be sawed. Various kinds of stuff, therefore, can be sawed in the

machine by varying these movements. As ent fanciful positions from that shown and yet hung in the same manner. Their advantages mental character, and as substitutes, at least, being the smaller, cannot pass through so much pearance as common blinds, the frames being in constructing them. They are of an orna-iN. H. space with the same amount of its shaft's rotation. This is provided for by the lever, M' passing through the slotted plate, N', which is attached to the frame, G', and of course as this frame is depressed, every stroke of the plate, N', will increase the movement of bar s and give it a longer stroke, like a ratchet, to give a greater amount of motion to the shaft of the log and frame, G'. A square bolt may be placed in a frame made for the purpose, and sawed into strips like the log, only it has to be shifted crosswise under the saws, when a series of strips or boards are cut down vertically through it by the depression of frame, G'.

In this machine, laths, hoe, and broom handle stuff, &c., as well as boards, scantling, &c. may be sawn out directly from the log, requiring no re-sawing. The machine is very compact, as it cuts both ways, consequently its carriage is only half the length of those which cut by the log instead of the saw moving. It is self-acting, and can be so arranged by a cutoff plate for the slot in plate N', as to shorten the stroke of the lever, M', for any width of stuff to be sawed. It will be understood that the rod, O O, and plate, N', on it, are operated by dogs striking studs during every traverse of the saw carriage. It is certainly a labor-saving sawing machine, as the log or bolt, y, has but to be centered in it, and the machine set in motion, when it will work away until the entire log is cut up, without any handling or work by the operator. We have seen a large working model of one of these machines in operation in this city, and was pleased with its performance. It will be on exhibition at the Fair of the American Institute, to be held in of which is attached to the framing. The this city in the early part of next October, where all interested in valuable and new improvements in sawing machinery will have an opportunity of witnessing its operations.

More information respecting it may be obtained by letter addressed to J. M. Hutton, Richmond, Indiana.

Chase's Fancy Window Blinds.

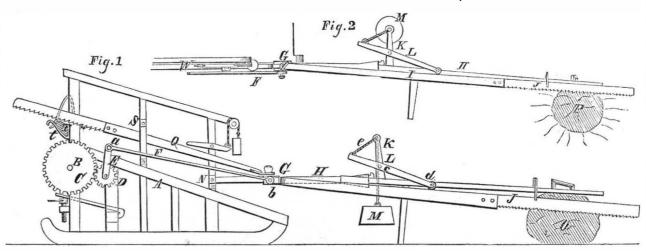
The accompanying figures represent the fancv window blind of Frank Chase, of South Sutton, New Hampshire, for which a patent was granted to him on the 17th of July last.

Fig. 1 is a front view of a pair of blinds, and fig. 2 is a transverse section or edge view. A rectangular frame, c c c c, for each blind is ng side stiles to the top and bot tom rails in any common way. To one side of the frame a series of oblique slats. a, are nailed as shown, leaving spaces between them. On the slats, a. All these slats are nailed in at one piece. Secondly, in combination with the correspond with the teeth in the breaker, c, the same angle, and as each series is secured | foregoing, a lever in two parts, attached to an forming together an effective crusher for the on the opposite sides of the frame, they allow the air to pass through the spaces between them-which are equal to the thickness of the stiles-but will prevent the direct rays of the sun penetrating into the room, and yet will adare cast in one piece. Upon a flange project-moved when required) a flat ring of steel or mit reflected light between the spaces nameu. ing from the lower edge of the bed plate, a, is hardened iron, m, with grinding teeth on its this description, which allow the meal to fall and not the same as the vibrating ones of ve- has an outlet at f. Between the top of the preferable for crushing or coarse grinding, to information may be obtained by letter addressed

the saws approach the center of the log, maintain the same characteristics, such as ra- consist in being easily made, and at a small for shutters, their advantages are evident. the feed motion necessarily must be increased diating from a center, forming a star, or nailed expense, and in being strong and durable. No to saw stuff of an equal thickness, as the log, horizontally, to present nearly the same ap- tennons, mortises, rods, or wires, are required addressed to the patentee, at South Sutton,

More information may be obtained by letter

### MACHINE FOR SAWING DOWNSTANDING TREES, AND LOGS.



chine, and fig. 2 is a top view of it, shown in a letters refer to like parts.

A, fig. 1, represents a suitable framing on which an ordinary inclined horse power is placed, to operate the machine. B represents the shaft of the upper roller of the endless belt, having on one end a toothed wheel, C, which gears into a smaller toothed wheel, D, the axis toothed wheel, D, has a crank arm, E, attached to it. To the end of the crank arm there is attached by a pivot, a, one end of a connecting rod, F. The opposite end of this connecting rod is attached by a screw, b, to a sleeve, G. This sleeve is of a rectangular form, and is

The accompanying engravings are views of or to the standing tree to be sawed down, as saw is produced by means of the revolution o new machine for sawing down standing trees | will be presently shown. I represents a bar, the crank arm, E, the sleeve, G, working back or logs, for which a patent was granted to one end of which is attached to the sleeve, G, Matthew Ludwig, of Boston, Mass., on the 17th and the opposite end is attached to a saw, J. of July last. Fig. 1 is a side view of the ma- | To the bar, H, there is attached an arm, K, which has a lever, L, secured to it by a screw different position from that of fig. 1. Similar or pivot, c. The inner end of this lever, L, is provided with a friction roller which bears against the bar. I, and the opposite end of the lever has a cord attached to it, said cord passing through a hole in the outer end of the arm, K, and having a weight, M, attached to its lower end. The inner end of the bar, H, is fitted in a socket, N, attached to the framing, A, so that said bar may be detached from the frame and turned or reversed.

If logs are to be sawed for firewood, the outer end of the bar, H, is clamped in any proper manner to the log represented by O, the log set in a horizontal position. In this case the arm, K, is in an upright position, and fitted loosely on a rectangular bar, H, one end | the friction roller of the lever, L, bears upon of which is secured to the framing. The ep- the bar, I, and consequently keeps the saw to posite end of the bar, H, is attached to the log its work. The reciprocating motion of the

and forth on the bar, H.

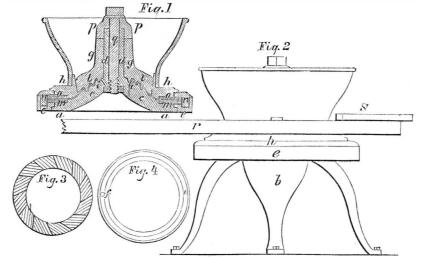
In order to saw down standing trees, the bar. H, is withdrawn from the socket, N, turned, and replaced in the socket. In this case the bar, I, and saw, J, rest upon the bar, H fig. 2, but the friction roller of the lever. L. still bears against the bar, I, and keeps the saw to its work, the saw, of course, cutting in a horizontal direction. The outer end of the bar, H, is clamped to the side of the tree, P.

In order to re-saw the wood into short lengths, another bar, Q, and saw may be attached to the sleeve, G, as in fig. 1, the bar, Q, working in a suitable guide, S, attached to the framing. The lengths of wood represented by T, while being sawed, may rest in suitable hooks, U, at the front of the framing.

This machine is simple, and easily construct-

More information may be obtained by letter addressed to the patentee, No. 484 Washington street, Boston, Mass.

## LEAVITT'S PORTABLE GRAIN MILL.



The accompanying figures represent an im- | nular groove, i, with an outlet at the bottom

external revolving concave, constructed and corn and cob when ground together. In the

breaker, c, and vertical main pivot, or journal, d, by bolts (in such a manner as to be readily renitian blinds. They may be put on in differ- breaker, c, and the base of the pivot is an an- use teeth, the transverse section of which pre- to the patentee at his residence in Illinois.

proved portable grain mill, for which a patent thereof, for the purpose of collecting and diswas granted to Charles Leavitt, of the city of charging the oil from the pivot, d, and prevent-Quincy, Ill., on the 27th of last February. Fig. ing it from mixing with the meal. A sleeve, g, 1 is a vertical section of the mill, fig. 2 is an fits upon the pivot, d, and revolves thereon, its rings, and fig. 4 is a plan view of the annular groove, i. A top plate or cover, h, having a cirarranged substantially as hereinafter described. space between the base of the breaker, c, and

sents one side inclined and the other vertical. The mill is run in such a direction that the vertical sides of the upper and lower grinding surfaces shall meet each other. In a groove in the upper plate, h, is placed another ring, o, of the same size, material, and form as m, with the teeth of the same form, and arranged as before described; this is also removed when required. Between the ring, o, and the central opening, is a circle of large teeth inclined to the rear, and vertical to the front, and bevelled upwards on their inner edges for the purpose of forcing or crowding the grain on to the rings. It is preferable in grinding fine meal to run the grinding surfaces in such a direction as to oppose the inclined sides of the teeth in one ring to the inclined sides of the teeth of the other; and with that view another pair of rings are made to fit in the same places as the others, with the inclined sides of the teeth reversed. —Upon the top of the pivot, d, is a cap, p, which rests on the sleeve, g. Through the cap, pivot, and bed plate, a screw, q, passes, having its nut at the bottom; the object of this screw is to regulate the mill by pressing the grinding surfaces together. Upon a flange on the edge of the central opening is a suitable elevation, fig. 3 is a plan view of the movable lower edge resting upon the bottom of the hopper. Upon each side of the hopper, resting upon the top plate, h, and secured thereto by conductor. Similar letters refer to like parts. | cular opening in its center a little less than the | bolts, is placed a piece of scantling extending The nature of the invention consists in ap- base of the breaker, c, is joined to the sleeve, g, to about twelve feet from the center of the plying to a portable Corn Mill, (in which the by four strong arms, l. The plate, h, extends mill, they there meet at a very acute angle, external portion or concave revolves upon a to the outer edge of the conductor, e, and carries forming a lever secured to a bolt by which the fixed cone) the following improvements: First, on its underside, square, projecting scrapers, n, horses are attached. A board, s, extends from the other or back side of the frame, a series of the combination of the bed plate, legs or sup-which fit in the conductor and revolve therein. one of the ends of the scantling to the other, slats, b, are nailed opposite the spaces between ports, the breaker, and the main pivot, cast in The arms, l, are toothed on their under sides to upon which a man can stand to feed the mill.

This mill is best adapted for crushing and grinding corn and cob together, or by using the rings which present the inclined sides of their teeth to one another for fine meal, &c. If the The bed plate, a, legs or supports, b, ogee the inner edge of the conductor, e, are secured | teeth should wear out or break, fresh rings can be put in at a trifling expense. The annular conductor is a good improvement upon mills of These slats, ab, it will be understood, are fixed placed an annular grooved conductor, e, which upper side, of any convenient form; but it is from all parts of the base of the concave. More

# Scientific American.

NEW-YORK, SEPTEMBER 8, 1855.

#### The End of our Year.

With this number we close the tenth volume of the Scientific American, and drop the curtain upon the professional labors of an entire vear. To one and all of many thousands of kind readers and friends, we return our sincere thanks for the aid they have lent us in sustaining our work during the past, and for the encouragement they have so nobly proffered, to increase our efforts in the future. They may rest assured that nothing within the reach of our humble capacities will be spared in order that we may merit the continuance of their generous patronage and approbation.

Set out in the size and form of an ordinary book, the contents of our last years' volume would cover hardly less than two thousand pages, with near five hundred fresh, original engravings. No expense or pains have been omitted to render our work, in a measure, complete in all its divisions. The world of discovery and knowledge has been watched and ransacked, and its various departments made to contribute, in some degree, to the wants and interests of the great family of minds within

In compensation for these outlays and labors we have levied a tax upon our subscribers of two-thirds of a centper diem from each,-the sum they pay for our paper at the subscription price of \$2 a year. When we reflect that the ordinary cost of a good Enclyclopædia is seldom less than ten dollars, and that such a work touches not a tithe of the subjects which come within the range of a single volume of the Scientific American, we think none of our readers will be apt to regard the levy we make as very extravagant. On the contrary, they cannot fail to be impressed with the extraordinary cheapness of our publication, while they feel that its circulation ought to be extended to the highest possible degree. We ask, this year, that each of our subscribers will act under the impulse of such thoughts; that he will use a little personal exertion to increase the number of subscribers to our work; that he will endeavor, for once, to gladden our hearts, and also contribute his mite towards the spread of sound and useful information, by endeavoring to send us at least one new name, with his own, on the renewal of his subscription.

### More About Lightning and its Conductors.

Lightning rods do not attract electricity, nor is that their object; they are simple conductors of the electric fluid, and are erected higher than the other parts of buildings so as to act as highways for the fluid from the cloud to the earth.

The great number of houses, towers, and ships without rods that have been struck with lightning, afford evidence that it always selects the nearest object from a surcharged cloud to reach the earth. With respect to lightning and its action. Sir Snow Harris, who has perhaps written most ably on the subject, says: "lightning is the evidence of some occult power of nature forcing a path through substances which offer greater or less resistance to its progress, such as atmospheric air, vitreous and dry vegetable substances, and the like. In the case of such bodies, a powerful evolution of light and heat attends its course, together with an irresistible and disruptive force, by which compact substances are rent asunder, whereas it finds an easy path through some substances which offer but little resistance, such as copper, iron, &c." By good metallic conductors, then, lightning becomes transformed into an unseen harmless current, hence the great benefit of and necessity for the use of such protectives in all countries subject to severe thunder storms. A lightning rod, to be effective, must be of such a capacity as to conduct all the electric current unfused, and the current will discharge itself ways be continuous, and terminate in some moist part of the earth, to conduct it away and dissipate it in the mass below. The larger the electric conductor, the better, for it gines and firemen was \$13,185,67, (5 29-100

and carry destruction in their course, but if its banks are high and spacious they confine the water, and protect the surrounding vales; it is the same with electric conductors. If all houses were built of metal, such as cast iron, they would be perfectly free from danger by lightning, as great masses of conducting material obviate all danger. We have seen many lightning conductors put up too small to be of any great value, and others erected displaying equal ignorance of the nature of lightning .-Thus, some rods are made to terminate in a dry sandy soil and others in ground which becomes hard, dry, and caked in summer.-The effect of such methods of terminating the conducting rods is like raising a dam to obstruct the progress of a swollen river. Conductors shall always terminate in moist earth, or in water.

For the central tower, 150 feet above the roof of the new House of Parliament in London, Sir Snow Harris recommends a capacious conductor of a copper tube two inches in diameter and one-eighth of an inch thick, and conducted to the earth in as straight a direction as possible, and also connected to all other metal tubing in the building, for the purpose of spreading the electric current through numer ous channels, and thus weaken its force.

Sheet copper for conductors 5 inches wide and 3-8ths thick, is sold at 31 1-2 cents per foot. Such strips of copper have proven to be safe conductors for ships, and they will make most beautiful ones for houses. As conductors require to be large—possess mass—according to their length, those for houses need not be so broad as those for ships. Such copper sheets cut into ribbons 2 1-2 inches wide, would embrace a solid capacity of nearly half a cubic inch of metal, costing not quite 16 cents per foot. How easily these can be laid along the crowns of roofs, and up the sides of gables and chimneys. It would be well to have a point extending above every chimney in a house, and all of them perfectly connected to the copper strips, and the latter terminating by a suitable rod in the earth. Copper is eight times a better conductor than iron, and not so subject to oxydation.

We have lately seenlightning conductors composed of copper and iron wires, twisted together and connected at the foot in the ground with a cylinder of zinc. The object of this combination is to prevent—as we have been assured it would—the iron being coated with an oxyd, which impairs its conducting qualities. Sir Humphrey Davy noticed that substances would only combine chemically when in different electrical states, and that by bringing a body naturally positive into an artificially negative state, its usual powers of combination were destroyed. Copper is a metal but slightly positive, and by bringing it in contact with another, to render it slightly negative, the decomposing action of moisture and air are rendered null. He therefore attached a piece of zinc about an inch square to a plate of copper, and immersed it in sea water, and the result was that the zinc preserved fifty square inches of the copper from corrosion. An iron nail secured to the copper plate produced the same results. The copper was preserved, but the iron and zinc slowly corroded. If a cheap lightning conductor, composed of iron and copper wire, can be preserved from corrosion by a small zinc cylinder in the ground -which can be renewed often at but little expense—then an object of some importance is accomplished, but this is a question which only | importance, to the free and unrestrained operarelates to the preservation from oxydation of tion of the United States Patent Office-that the conductors.

#### Statistics of the New York and Erie Railroad for July.

We are indebted to the General Superintendent, D. C. McCallum, Esq., for statistics of the work done and expenses of all the divisions of the above railroad during the month of July seen to the earth, for if too small it may be last. These are embraced in tables, showing the amount of miles run by each engine (with through other parts of a building. It must al- its number pointed out,) the load carried, and the whole expenses for fuel, oil, tallow, waste, repairs, wages, &c. The number of miles run on the whole lines, 249,470; the cost for enpossesses the greater capacity to conduct the cts. per mile;) the miles run to one pint of oil, current with safety and ease. If the bed of a 15 53-100; the cost per mile for waste, tallow,

accumulated waters, they overflow its banks engines per mile, 5 72-100; the cost of fuel it moved cautiously on its way for about three (wood) per mile, 11 12-100 cents-31 38-100 miles run with one cord. The total cost, \$58, 469,92 (23 44-100 cents per mile.) These tables are prepared for the benefit of the employees, and since the commencement of their publication, there has been a considerable reduction of expenses. In the month of May, the total cost per mile was 25 49-100 cents; in June, 24 30-100; in July, 23 44-100amounting to 2 05-100 per mile, thus ssving more than the expense for oil, waste, and tallow. The greatest constant expense for any one item is that of fuel, it amounts to more than double the expense for repairs of engines. Improvements for reducing the cost by the use of coal, or some other means are much wanted.

#### Alarming Encroachment on the Patent Office.

An esteemed correspondent, resident in Washington, informs us that the Secretary of the Interior has just issued a command directing the immediate surrender of one entire floor of the new Patent Office building, to the uses of the Indian Department. In less than a week's time, he presumes that an army of scribbling clerks, will occupy the noble halls, which wise consecrated to the promotion of American ge-

We can regard this action as little better than an official outrage, which, if left to reach a full consummation, will result in evils of a very serious nature. It is, we fear, but the beginning of a sad retrogression in the affairs of the Patent Office, consequent upon the want of a vigorous and determined chief.

When the Hon. Charles Mason occupied the Commissionership, he resisted, successfully, all such attempts to abridge the usefulness of the Patent Office. He saw how the interests of inventors had suffered-and through them the whole country-by reason of the crowded and pinched space then allowed. Models had to be heaped up in promiscuous piles, never to be got at when wanted. Drawings and matters for immediate reference were deposited. some in one room and some in another. Every thing was confused and inconvenient, to such a degree, that labors which are now done promptly in an hour's time, were then dragged along for days and week's, nay even months. Our readers are familiar with the history of his reformatory operations; they know how he gradually rescued the department from its deplorable condition, infused new life apparently into the entire patent system, put an end to those deadly delays in the issue of patents which had so long disheartened inventors, increased the business and revenues, and then, to the regret of all,-left office.

No sooner is his back turned than the insidious efforts of politicians are put to work, again to undermine and cripple the efficiency of this noble branch of the public service. Unless something is soon done to arrest the new encroachment, inventors may expect, ere long, to be compelled to await the action of the government upon their patent cases by the year, instead of by the week, as at present.

The Secretary of the Interior will add nothing to his reputation for sagacity and statesmanship by this uncalled-for thrust into the vitals of the Patent Office. Instead of retarding and reducing the Department, it should be his highest study to promote its convenience and extend the sphere of its usefulness. We are surprised that he should regard the personal comfort of his Indian clerks, as superior, in glorious institution through whose instrumentality the long catalogue of splendid inventions and discoveries, which now help to prosper our country and give her a name throughout the world, have been called into existence.

### Shocking Railroad Accident.

A most lamentable railroad accident occurred on the Camden and Amboy Railroad, N. J., on the 29th ult. by which three passenger cars were smashed to atoms, twenty of the passengers killed, and seventy wounded.

The 10 o'clock train from Philadelphia had arrived at Burlington on its way to New York, somewhat behind its usual time, and was obliged to wait there ten minutes for the 8 o'clock train from New York, which was also stream is too narrow to allow the passage of and oil, 1 31-100 cents; the cost for repairs of behind time. Having waited the required time

miles, when it was discovered that the New York train had arrived first at the half-way post, and was, by the rules of the road, entitled to the track. It then backed at the rate of twenty miles per hour, when it came into collision, on a crossing, with the horses attached to the light pleasure wagon of a Dr. Heineken, about half a mile from Burlington. The horses were killed instantaneously, one being thrown forty yards from the track.

The scene was horrible. The cars were piled upon each other, and numbers of human beings were lying among the ruins-some dead. some dying, some shricking from pain. Thos saved in the train, and the passengers on the down train, aided by citizens of Burlington, who were quickly informed of the terrible accident, went to work to rescue the wounded and dying from the ruins. As soon as taken out they were conveyed to Burlington, where many private houses were thrown open to the admission of the wounded. The coroner's jury has been employed since in investigating the causes of this terrible catastrophe. These appear to be transparent; the fault lies entirely, we think, with the managers of the railroad. statesmen of former days, had set aside and If the road had a double track, the accident would not have taken place. For years we have advocated double tracks, well fenced in, with gates at all the crossings. If such improvements were made on all our railroads, no collisions would ever take place. There is less excuse for this old, wealthy railroad corporation not having these improvements, than any other in our country.

#### Van Amringe's Fire Ladder.

A trial of Van Amringe's Fire Ladder was made at Cincinnati a few days since, with complete success. The machine is mounted upon wheels, and the ladder proper consists of four spars, forty-five feet long, each springing from a corner of the bed, which is ten feet by fifteen. When not in use, the spars are lowered past each other, and rest upon supports at each end of the bed, so that one pair projects over the horses, and the other "astern." The affair looked heavy and cumbersome, but upon its arrival upon the ground it was erected, by means of a rope attached to the top of one pair of spars, and run over a sheave on the other to a windlass on the bed, in forty-five seconds. Several lines of hose had been attached to the gallery previous to erection, and before the horses were unhitched four men were upon the highest gallery, fifty feet from the ground, and coupling their hose pipes. It was afterwards drawn along the street with five men in the highest gallery, and six men in the lower ones, of which there are four, corresponding in hight with windows in different stories of houses.

Altogether, it is a plain, common sense invention, which relieves firemen from the dangerous duty of clambering over slippery roofs, blinded by smoke and glare, and in constant dread of falling walls and roofs, while the force required to work it effectually is but four men and two horses. Measures have been taken to secure a patent.

INVENTIVE ACTIVITY-111 applications for home and foreign patents were made through the Scientific American Agency last month.

### SPLENDID CASH PRIZES!

The proprietors of the Scientific American will pay in cash the following splendid prizes for the fourteen largest list of subscribers sent in between the present time and the 1st of Jan-

uary, 1890; to wit:					
For the largest List	-	-	-	<b>§100</b>	
For the 2d largest List -	-	-	-	-	75
For the 3d largest List -	-	-	-		65
For the 4th largest List		-	_	-	55
For the 5th largest List	-	-	-	-	50
For the 6th largest List	-	-	-	-	45
For the 7th largest List	-	-	-		40
For the 8th largest List	-	-	-	-	35
For the 9th largest List	-	-	-	-	30
Eor the 10th largest List	_	_	-	_	25
For the 11th largest List	-	-	-	-	20
For the 12th largest List	-	_	-	-	15
For the 13th largest List	-		-	-	10
					_

For the 14th largest List Names can be sent in at different times, and from different Post Offices. The cash will be paid to the order of the successful competitor immediately after the 1st of January, 1856 .-Southern, Western, and Canada money taken for subscriptions. Post-pay all letters, and di-

MUNN & CO 128 Fulton st., New York. See prospectus on the last page.



[Reported Officially for the Scientific American.] LIST OF PATENT CLAIMS Issued from the United States Patent Office,

FOR THE WEEK ENDING AUG. 28, 1855.

TRAPS FOR CATCHING ANIMALS.—L. B. Bradley, of Watertown, Ct.: I claim the application of the ratchet bar, I, and pawl. J. to the trap, for the purpose of render ing it capable of confining the animal, after being caught under the drop or fall, as set forth.

[This patent is for an improvement on the rat trap patented by Mr. Bradley in May last, and noticed by us at that time. The present invention consists of a slight but ingenious addition, which renders the apparatus perfectly effective for the catching of wolves, foxes, woodchucks, and other species of game. We do not know of a cheaper or better trap for the purposes named than the above.— When set, it lays "as flat as a board," so that the whole concern except the bait may be covered up in the sand. entirely out of sight. Many a wary fox whose superior cunning had hitherto enabled him, on all occasions, to outwit his old enemy, man, has since ascertained by the sudden forfeit of his life, that the inventor of this contrivance is a step or two in advance of his neighbors in the way of ingenuity. Reynard is at last come up with. This is a good patent, and so is the other to which we have alluded. Both will be serviceable to the country, for they are want ed every where.]

Corron Gin Saws—A. D. Brown, of Columbus, Ga., assignor to Margaret L. Brown, of Opalika, Ala. I am aware that cotton gin saws have previously been constructed in segments of circles, but I regard that as a totally different arrangement, as the teeth are arranged in the same circle, and I do not claim any such arrangement,

But I claim arranging the teeth in a series of curves, b, eccentric to the axis of the saws, or what is equivalent, in a series of tangential lines, substantially as set forth.

[This invention consists in arranging the teeth of the saws in a series of curves eccentric to their axis, or, what is equivalent, in a series of tangential lines. By this means, with a proper arrangement of the saws relatively to each other, it is rendered impossible for any two saws to catch the same fiber across a rib, and thereby cut or break it, while a peculiar degree of facility is provided for the clearing of the saws by the brush. It is one of the most ingenious and excellent improvements in its class that we have seen for a long time. Its general introduction will tend to improve the value of our cotton staple. No one can fail to see that cotton, which comes to the manufacturer with its fibers evenly preserved to their natural length, is worth considerably more to him than where it is all broken and cut up. The expense of gins made according to this patent is no greater than those in ordinary use; white, as we have shown, the cotton comes out equally as well cleaned, and otherwise in a far supe rior state. The amount of work done is also the same a in other gins of like capacity. These striking facts can-not fail to bring Mr. Brown's invention to the notice of planters and others. The improvement seems destined to take a high rank among the improved labor-saving ma chines of the day. The patent we regard as one of importance and value.]

SPLITTING FIREWOOD—W. O. Bisbee, of Camden, N. J.: I wish it to be distinctly understood that I do not wish to confine myself to the exact form or method described, of operating the machine, or to the exact number of vertical knives shown.

But I claim the vertical knives, G, as arranged, with their edges a distance in advance of each other, and their sides at different angles, so as to act effectually as a means of rifting wood, as described.

or rifting wood, as described.

PREPARATIONS OF WOOL OIL—Thos. Barrows, of Dedham, Mass.: In basing my claim of invention or improvement, on the use of mucilaginous matter, I do not include aluminous or gelatinous matter of animal origin, nor ammoniacal or other alkaline emulsions which have been before used: but restrict myself to the use of those watery solutions of mucilage from plants and seeds, where muculent character is distinguished from the gum or glue-like character of those substances heretofore used, by not drying out from the mixture with the oil, when on the fibers of the wool I use any of the oils, adapted to oiling wool, in mixture with mucilage, although such mixture, by rest, for a longer or a shorter time, will become separated into oil, which floats, and mucilage which subsides; but prefer the prepared oleic acid or olein mixture, as it often remains uniform several days. I however, lay no claim to the application of oleic, as described.

But I claim, for the treatment and imbuing of wool, during or previous to its manufacture into yarn or cloth, the application thereto, of mucilage, possessing an attraction for water, such being found in sea mosses and allied vegetable productions, or in various seeds, such as flax seed, it being used either alone or in mixture with an oil, or some other material.

Carriages—J. L. Clico, of Xenia, O.: I claim the ap-

CARRIAGES—J. L. Cisco, of Xenia, O.: I claim the application of the apparatus described, in turning carriages short, consisting of the half circle bars or plates, and sliding bar attached to the running gear, as described, in connection with the fifth wheels, by which, in turning short, the body is carried out of the way of the wheels, in manner substantially as described, or any other apparatus, substantially the same, producing the same effect.

FACILITATING THE REMOVAL OF INCRUSTATION FROM STEAM BOILERS—F. P. Dimpfel, of Philadelphia. Pa.: I claim the method substantially as described, of facilitating the removal of incrustation in steam boilers, by inducing breaks in the circle of the incrustation, in the manner described.

manner descrited.

HARVESTER RAKES—O. C. Green, of Belleville, Ill. I am aware that the delivery of grain at right angles to the line of draft of the team, has been accomplished by maans of a rake traveling across the platform, in conjunction with a second rake, turning in a segment of a circle, and therefore I do not claim the described delivery of grain, irrespective of the means by which it is accomplished.

But I claim in rakes to harvesters, the combination of the rake, I, sliding head, G, way or guide, b, fender board, L, and incline plane, M, or severally of their equivalents, operating in the manner and for the purpose set forth, so that with a single rake I accomplish the raking of grain across the platform, and the delivery thereof, in the manner substantially as set forth.

Sash Fasteners.—Asahel Gilbert, Jr., of Lowell, Mass.: I claim the hinged cross bars, cc, having split knob handles, serving to disengage the fastening in both sides of the sash, and to raise and lower the sash.

the sash, and to raise and lower the sash.

ROTARY WOOD SPLITTING MACHINE—G. W. B. Gedney, of New York City: I claim the machine described for splitting wood, consisting of the V-grooved knives, acting upon the wood as described, having openings in their apex to receive the clearers, substantially as specified, and in combination therewith the fingers for holding down the rear end of the wood to be split.

I also claim the mode of attaching the knives by the groove, e, at their back, and an over-reaching flanch e2, by which the resisting strain tends to hold the knife in place, as specified, without bringing the strain upon the bolt, by which it is fastened.

VISE—Robt. W. and Daniel Davis, of Yellow Springs, Ohio: We are aware that parallel vises have been heretofore constructed with cross levers and ratchet movement, and do not claim merely such as our invention.
But we claim our improved arrangement of the sliding
ratch beam, C. pawl, M., and the detachable weighted
key, P. and the cam. E. all constructed and operated substantially as described.

[In the construction of this vise the movable jaw i ed, near its base, with a guide piece, which passes through a slot in the fixed jaw: the latter also as a guide which passes through the movable jaw. Between, and attached to these guide-pieces are a pair of cross levers, or connecting rods, so pivoted and arranged that when the which operates the vise is turned, the movable jaw will always retain a position exactly perpendicular to that of the fixed jaw. All mechanics know the import ance of keeping the two jaws thus in agreement. It allows a firmer hold to be taken on any substance placed between, relieves the screw of friction, and prevents the tendency of the vise to become weakened or soon to wear out. There are several different kinds of vises arranged with a view to accomplish the above purposes. The invention of the Messrs. Davis is intended to be considera ole cheaper in construction, and, if possible, more effect tive in its operations than any of them. Only one screw is employed, and no nut is required to be sunk in the movable jaw. In other ways, also, the construction is cheapened. We regard the invention as a very excellent

Prows—J. L. Gill, of Columbus, O.: I am aware that a combined steel and cast-iron mold board has been used; and also, that a cast standard has been used; these I do not claim.

Neither do I claim any of the parts used, separately; but I claim a plow composed of a steel mold-board, castiron share, sheath, and landside, when the several parts are arranged as set forth.

LIME KILMS—Danl. Herr Pequea, of Lancaster, Pa.: I claim making the arch of kiln, with two series of arched chambered ribs, so arranged that the outer ribs shall extend over and across the spaces left between the inner ribs, and at the same time leave sufficient space between the out and inner ribs, for the fire and heat to pass into the lime stone, whereby the fragments and loose lime are all prevented from failing into the fire, and are conducted down the channels into the proper receptacle below.

HAND STAMP—Horace Holt, of Winchester, Mass.: I claim a hand stamp in which the stamp is inked, and the impression effected by the movement of the stamp in one vertical plane, the ink being arranged directly under the stamp, and provided with a cover which can be moved away from or upon the said pan, or fountain, that by sewing, both as a cover to the ink receptacle, and as a platen to the article to be printed.

SCYTHE FASTENING—B. F. Josleyn, of Worcester, Mass.: I claim the arrangement of the lever, D, as applied to a hoop, e, as set forth, as a means of securing the shank of the scythe, to the end of the snath.

Shank of the scythe, to the end of the shath.

Weighing Scales—J. L. McPherson, of New Vienna, Ohio: I am aware that various things have been made tubular, or hollow, for the purposes of strength with lightness of metal. This I do not claim.

But I claim, in combination with the shafts, H, the fifth or guard fulcra, c, which prevents the platform from careening, should the weight be unequally distributed on said platform, without in the least impairing its correct weighing, as set forth.

RECULATING VALVE FOR STEAM ENGINES—E. G. Russell, of Ravenna, O.: I do not claim to be the first inventor of a regulating valve, the area of whose opening is increased or diminished by any tendency of increased or diminished velocity.

But I claim the hollow cylindrical valve, D, open at one end and closed at the other, fitted in a cylindrical seat with its closed end on the inlet side of the sald seat, and provided with a slot at one side, near the closed end, to allow the steam to pass through lie interior, anchaving a spring applied, to balance the excess of pressure on the inlet side, and to give a tendency to open the valve, the whole operating as described.

[Cut-off valves for steam engines, arranged so as to be olf-acting, and thus in a measure to serve have long been known. They are generally made to op erate by means of a spring, so placed as to press open the valve with a given degree of strength; but when the pressure of the steam is greater than that of the valve the latter closes. It is obvious that such valves, if they could always be made to work with efficiency and certainty would be very valuable auxiliaries to the steam engine since they would tend greatly to simplify the mechanism and cheapen the cost. Mr. Russell's improvement consists in a peculiar form and arrangement of the valve and spring, whereby the difficulties which have hitherto attended the operation of self-acting steam valves generally, are believed to have been entirely overcome. The improved parts are pretty clearly set for h in the claims. The invention is one of ingenuity and importance. We commend it to the attention of all engineers.]

SEWING MACHINE CASES—F. A. Ross & Wm. H. Marshall, of New York City: We claim the making the case in the form of a cabinet, which, when opened, will afford space for operating the machine by the treddles, and will form a table for the work, by raising the leaves and supporting them ly the doors of the cabinet, when thrown open in the manner described.

We also claim the construction of the folding top, which when open, furnishes drawers and shelf, for the convenience of the operator, as described.

SHUTTERS OR BLINDS FOR STORES—David Rohan, of Cincinnati, Ohio: I claim hinging the shutters together, by mitered joints, so that when closed the joint or hinges may be concealed.

I also claim, in connection with the mitered shutters, B C, the hinged piece, G, which serves the double purpose of a post, against which said shutters abut, and to which they may be locked, when the front is closed, and also as a finish to one of the shutters, when it is run back, as represented.

TRIMMING BOOKS—M. Riehl, of Cincinnati, O.: Iclaim hanging or attaching the knife, H. to the cross-piece, B. of the uprights, A. A. by the arms, a a, as shown, whereby a drawing or oblique cut of the knife, is obtained, and operating the knife, by means of the worm wheel, E, screw, F, and connecting bar, D.

[Few substances are more difficult to cut, with a smooth, true edge, than sheets of paper, laid together in quantities. Printers and bookbinders have always experienced the truth of the fact, although many an inventor has studied hard to relieve their troubles from this cause. Complete success, however, has never been reached. Many ingenious devices have been made, but nearly all of them fall short of the mark, in one way or another. Mr. Riehl claims a priority of excellence in the device now patented. The sheets of paper to be severed are laid on a table; the knife is attached to a crank arrangement and pitman, in such a manner that by turning the crank the knife edge is forcibly drawn across the paper and the cutting thus effected. This drawing movement of the knife is the peculiar feature. For the purposes intended it is certainly The invention is simple an admirable arrangement. cheap in construction and effective.

BREECH-LOADING FIRE ARMS—B. F. Joslyn, of Worcester, Mass.: I claim the combining of the cone-headed pin, F., and two or more expanding rings, 6 and H, with the radial breech, C, of breech-loading fire-arms.

GRAIN AND GRASS HARVESTERS—Jio. Thompson, of Cliffon, N. Y.: I claim discharging the grain from the platform, between the platform and the driving wheel and under its axle, when the same is done, in connection with a pair of wheels, whose axle extends across the machine, as described.

BRICK MACHINES—Levi Till, of Sandusky, Ohio: I claim, first, the use of the air pump, in combination with the perforated pressers, by which the air is exhausted from the clay, while under pressure, as stated, and not other-

wise.

Second, I claim the device of the diagonal slots, m fig.

3, in combination with alternating with the pressers, by which all the excess of clay may escape, and is discharged on one side, and not on both, of the machine.

which all the excess of clay may escape, and is discharged on one side, and not on both, of the machine.

Wagons—James Parsons, of Dublin, Ind. First, I claim the arrangement of the side pieces or ways, A A, resting upon the elevating blocks, n n, near the outer end of the bolster, C, thereby gaining a greater width between them than is attained in other wagons constructed for similar purposes, thus giving space for loading, if raised on a plank or platform, to raise partly above and between them, if necessary to clear the ground, in hauling; also the manner of their connection between the fow ward and hind wheels by passing or sliding through the brace bands, e.e., of the mortises or slots, oo, of the arch.

Second, I claim the structure of cast arch, the open mortise or slots, and their uses, that when the arch, F F, and wrought arletree combined, as represented in fig. 2, when supported by the hind wheels, the mortises or slots, oo, will be brought nearly or quite in a horizontal position for the reception of the side pieces or ways, as described, thus serving the purposes of coupling the wagon, long or short, to suit circumstances.

Third, I also claim the peculiar adaptation of the oblocks being held in their proper position, by the bands, e.e., dropping into the notches, if, of elevating blocks, D.D., thus giving them the sliding motion upon the side pieces or ways, and the sliding motion upon the side pieces or ways, and the side pieces or ways are permitted to slide freely through them and under the blocks, and from them they form a connection with the cast arch and wrought axletree, by a stirrup firmly binding them together.

Fourth, I also claim the bears, so, on opposite sides, thus redwing blocks, D.D, as to give them the sliding principle, as described, and the ears, so, on opposite sides, thus redwing blocks, D.D, as to give them the sliding principle, as described, and the ears, so, on opposite sides, thus redwing blocks, as at c c, as described and shown.

Changing Harvesters From Realers to Mow

CHANGING HARVESTERS FROM REAPERS TO MOWERS

—Robt Beans, of Johnsonville, Pa.: I claim the combination of the lever, O, and connecting rod, P, with any
means of altering the hight of the frame, above the cutter bar, for the purpose of retaining the same relations
between the stoke of the knives and the teeth or fingers,
although the distance between the head of the cutter bar
and the crank, be varied in so doing, as set forth.

CUTTING STANDING COTTON STALKS—S. Bowerman, f Detroit, Mich.: I claim the combination of the block, f, kmife, G, rods, HH, springs, II, rack, X, and cog wheel, when arranged for the purposes specified and shown.

[In the Southern latitudes of this country, where con ton is extensively grown, the removal of the stalks prior to the preparation of the land for new planting, is a slow and laborious operation, for it is usually done by hand .-The negro seizes hold of the stalk and bends it with one hand, while with the other he cuts it off at the root by means of a heavy cleaver.

Mr. Bowerman's invention consists of a cart which is driven through the stalks in order to bend them down close to the ground. At the rear part of the vehicle a large horizontal knife is arranged to move vertically between suitable slides. Motion is given to the knife by means of gearing on the wheels of the vehicle. As the cart advances the stalks bend, the knife is elevated and then suddenly discharged, to fall upon the base of the bent stalks, and clip them in a twinkling. Springs are employed to give additional force to the knife as it de scends. Every one will see at a glance how much superior this mechanism is to hand labor.]

SHIPS WINDLASSES—James Emerson, of Worcester, Mass.: I claim the gearing, C D L M, and the ratches, N, and O, on the shaft, I, when arranged substantially as shown, for the purpose of operating the shaft, I, of the windlass, with a quick or slower, or vibrating motion, and with a corresponding degree of power; one set of gear wheels, C L, being independent of the other set, D M, and allowing the windlass, in case of the breaking of one, to be operated by the other.

[The above is a highly valuable improvement. Without increasing the cost of the windlass, it affords much greater power, is more convenient, stronger, and less like ly to get out of order than almost any of the other patent ed improvements of its class. We have in preparation ome engravings illustrative of this invention, which will shortly be published, when the good qualities of the invention will be made to speak for themselves. Foreign patents have been taken out through the Scientific American Patent Agency.]

CUTTING IRREGULAR FORMS—P. H. Wait, of Barkersville, N. Y.: I do not claim the pattern, H, or the means of turning irregular formed articles by means of a pattern, for this has been previously done in various ways. But I claim the employment or use of two vibrating or oscillating frames, placed upon a rod or shaft, B, and operated by means of the pattern, H, bearing against the sliding rollers or disks, C, said pattern, as it rotates, moving the stuff at the upper parts of the frames, towards and from the cutter disk, L, the cutter disk and rollers or disks being moved by means of the screw rod or shaft, G, and nut, F, as shown.

[This is an improvement upon Blanchard's well-known turning lathe-the first automatic machine ever made which was capable of producing an exact copy of an irregular pattern. The frame of Mr. Wait's machine looks somewhat like a saw-horse, for it consists of four arms crossed and hung on a central shaft. The upper ends of the arms are furnished with revolving cutters, which bear against the stuff to be turned. The lower ends of the arms are made to embrace the pattern between them, being pressed up against it by means of springs. It should be observed that the frame does not revolve, but the arms move on the shaft, which serves as a pivot. When the pattern is made to revolve, the lower ends of the arms follow its irregularities, and thus correspondingly move the cutters to or from the stuff to be turned. There are two sets of cutters, and consequently two copies of the pattern are simultaneously turned.

The chief advantages of this machine over Blanchard's and other lathes for turning irregular forms consist, first, in causing the guide arms or pattern followers to embrace the pattern, so that no matter how long and slender the nattern may be, it can never give way or hend. Second. in producing two copies of the patternat once; or, in other words, doubling the quantity of work produced without any additional complication of the machine. We might mention other advantages, but the two features named are sufficient to indicate the great importance and value of the invention. That it will find a very exten sive introduction we cannot doubt.]

REAPING AND MOWING MACHINES.—Henry Waterman, of Williamsburgh, N. Y.: I do not claim the advancing and retreating curvilinear motion of the cutter bar.

bar.

But I claim the combination of the two sets of knives described, with the curvilinear motion of the cutter bar. I claim the elastic fingers, in combination with the curvilinear motion of the cutter bar.

I claim collecting and depositing the grain by the revolving cradles, by the weight of the grain laid upon them by the real.

INESTANDS—Albert Bingham, (assignor to himself, and Andrew J. Bailey.) of Boston, Mass.: I claim arranging and combining with the hinged cover G, of the pen-port, B, substantially as described, the bow lever, H, whereby the cover may be raised, under circumstances and in the manner specified.

Collapsible Boat—Nathan Thompson, Jr., of Wliliamsburgh, N. Y. Patented in England Feb. 23, 1855:

liamsburgh, N. Y. Patented in England Feb. 23, 1855; 'claim, first, the combination of hinged flaps, or bottom pieces, with elastic or flexible sides, in the manner and for the purpose specified.

Second, the combination of hinged flaps with a center keelson and flexible or elastic sides, as set forth.

Third, I claim either of these combinations in connection with water-proof fabric, for closing and securing the joints between the several parts, applied substantially as specified.

specified. Fourth, I claim a hinged swinging brace in combina-tion with a hinged thwart thereto attached. Lastly, I claim the sliding joint, in combination with the bow and stern hinges, whereby the effective length of a keelson or flaps, may be altered so as to suit the expanded and collapsed states of the boat.

S TRAW CUTTERS—J. A. Thompson, of Cayuga, N. Y. I claim giving the cutting disk of a straw cutter, a combined rotary and reciprocating motion, in the manner set forth.

FLASK FOR MOLDING BATH TUBS—Jno. Demarest, assignor to "the J. L. Mott Iron Works," of Mott Haven, N. Y.: I claim connecting, by means of a brace or braces, the sides of the drag or first section, and of the cope or third section of flasks, for casting bath tubs or other large and thin hollow vessels, substantially as described, in combination with the clamps and adjusting screws, or their equivalents, which embrace and act upon the sides of the cheek or second section of the flask.

And I also claim recessing the upper edge of the wings on the inside of the cheek, or second section of the flask, back of the inner edge, as specified.

back of the inner edge, as specified.

VAULT LIGHTS—Wm. P. Walter and Jacob Green, of Philadelphia, Pa.: We are aware that it is a very common device to avail one's self of the expansive and contracting properties of metal, in fitting metal rings tightly around various articles; and we are also aware that it is not a new device to unite silicious compounds to metal by casting the former in a molten state about the latter, as, for instance, in the manufacture of porcelain or glass door knobs, with metal shanks; we therefore disclaim both of these as broad devices.

But we claim the described improvement in the construction of vault lights, viz., casting the moltenglass directly into the metal frame, while in a heated state, said metal frame being groved internally, so that when it contracts on cooling, and contracting as it does, more than the plass place and so retain it.

RE-ISSUES.

HINGES—Chas. Parker, of Meriden, Ct., assignee of Wm Baker, of Utica, N. Y.—Originally patented April 13, 1862. I do not claim as new, simply constructing the window blind hinge, with his screw plate so arranged as to be screwed to the back of the blind, and the outside of the

screwed to the back of the blind, and the outside of the window-casing.

But I claim the bridge, or inclined plane, at the base of the pin, and the corresponding elongation of the eye, operating, and in connection with the hook and catch, attached and connected in the manner described.

I also claim the elongated or enlarged eye, independently of its combination with the bridge, for giving the lateral motion to the blind, to effect the disengagement of the lower catch, as described.

I also claim, so placing the catches on the two parts of the hinge, as to cause the strains produced by the wind, or otherwise, to act directly upon the screws, whereby the pin and eye are relieved, as described.

STOVES AND FIRE PLACES—Winslow Ames, of Nashua, N.H.

COOKING STOVES—Russel Wheeler and Stephen A. Bailey, of Utica, N. Y.

PORTABLE FIRE PLACES—Winslow Ames, of Nashua, N. H.

COOKING STOVES—Conrad Harris, and Paul Wm. Join-r. of Cincinnati, O., assignors to A. Bradley, of Pitts-

#### Great Trial of Agricultural Machines in France. America Victorious.

On the 14th of last mouth the great finishing trial of agricultural implements and machines on exhibition at Paris took place before the Grand Jury on the farm of the Postmaster General, M. Dailly, at La Trappes. Almost all the great men of France were present, as were many eminent Americans-ex-President Fillmore among the number-Germans, and British. The fields were smooth and beautiful, and the experiments consisted of drainage machines plows, thrashers, sowing machines, reapers and

Hundreds of machines were tested, and for the minor ones, the English carried off twothirds of the honors; but the great interest was riveted on the reapers and thrashers. The contest with the former was among the Americans; they had the whole field to themselves. Manny's, Wright's (Adkin's Automaton Raker,) Hussey's and McCormick's reapers, were tested together, and the latter came off the victor. From the description given of the trial, much seems to be due to the able management of Mc-Kenzie, the agent of McCormick: Four thrashing machines were tried, and six men with flails, to test the difference of the labor. Pitt's American thrasher "bore the bell" among them all. The six men thrashed 60 litres of wheat in thirty minutes, Pitt's machine 740 litres, the English machine 410, the French machine, 250, the Belgian machine 150. In these trials of reaping and thrashing machines America stood singularly pre-eminent, and the effect upon the thousands who witnessed their operations was most happy. The practical and useful character of our inventions is now highly appreciated by the most distinguished men

### Submarine Telegraph Cable Lost.

News has been received by telegraph in this city, that the submarine cable for connecting Newfoundland with Cape Breton by telegraph was lost by some mismanagement "when forty miles out." The intelligence is indefinite as to the cause of the loss. It was seventy miles long, and made in England. We hope it can be "fished up," as its entire loss will prevent the completion of the telegraph line to Newfoundland, for at least another year.

#### Important Items.

BACK NUMBERS AND VOLUMES-We have the followin which we can supply at the annexed prices:-Of Vol ume 5, 40 numbers, bound, \$1,75. Of Volume 6, all,—price in sheets, \$2; bound, \$2,75. Of Volume 8, none complete, but about 30 numbers in sheets, which will be sold at 50 cents per set. Of Volume 9, bound, \$2,75. Of Volume 10. all except Nos. 17, 25, 26, 27, 28, 29, 30, 40, 41, and at the subscription price. Complete Volumes will be ready for delivery in about two weeks. Price \$2.75 bound: \$2 in sheets

Models—We are receiving almost daily, models of in ventions which have not the names of their inventors marked upon them. This usually prevents us from taking any notice of them whatever. We shall esteem it a great favor if inventors will always attach their names to such models as they send us. It will save us much trouble, and sometimes prevent the model from being mislaid.

RECEIPTS—When money is paid at the office for subscrip tion, a receipt for it will always be given; but when sub scribers remit their money by mail, they may consider the arrival of the first paper a bona fide acknowledg ment of the receipt of their funds.

IVE INTELLIGIBLE DIRECTIONS—We often receive let ters with money enclosed, requesting the paper sent for the amount of the enclosure but no name of State given and often with the name of the post office also omitted Persons should be careful to write their names plainly when they address publishers, and to name the post office at which they wish to receive their paper, and the

State in which the post office is located.

BINDING—We would suggest to those who desire to have their volumes bound, that they had better send their numbers to this office, and have them executed in a uni form style with their previous volumes. ing 75 cents

to stop sending the paper when the time for which is was prepaid has expired, and the publishers will not deviate from that standing rule in any instance.

patrons are solicited to compete with our citizents for the valuable prizes offered on the next volume. [It is important that all who reside out of the States should remember to send 25 cents additional to the published rates for each yearly subscriber-that amount we are obliged to pre-pay on postage.]

Money received at the SCIENTIFIC AMERICAN Office on count of Patent Office business for the week ending

Saturday, Sep. 1, 1855:— I. F.B., of Ga., \$30; N. & S., of L. I., \$30; W. C. W of Mass., \$10; F. & P., of N. Y., \$30; J. S. B., of O., \$30 H. & R. S., of Ga., \$25: N. W., of Ala., \$25; A. W. W., of Miss., \$20; W. N. M., of Mass., \$30; C.L. N., of N. Y. \$55 · E G. of N J \$25 : J. H. S., of Mich., \$55 : N. S. W., of N. Y., \$458; C. W. B., of Ct., \$10; J. S. T., of N, Y., \$30; I. J., O., of N, Y., \$30; S. A. H., of Mass., \$55; B. & H., of N. Y., \$25; J. G. K., of N. J., \$30; T. P., of Md., \$30; T. A. A. B., of Ga., \$50; H. H. F., of Miss., \$50; J. N., of N. Y., \$20; C. T. W., of Mass., \$30; J. K., of N. Y., \$15; P. V. W., of N. Y., \$30; S. P. B., of N. Y., \$55;

Foreign Subscribers—Our Canada and Nova Scotia | J. W. H., of N. Y., \$30; H. B. W., of Ct., \$30; C. L., of O., \$30 A. M. B., of N. Y., \$10; J. S. R., of Cala., \$35; M. & A., of N. Y., \$25; R. S. P., of N. Y., \$25; E. A. C.; of Ct., \$30; J. C. S., of Mass., \$25: D. W., of N. Y., \$20; M. P. D., of N. Y., \$30; J. S. A., of Mass., \$55; T. G., of

Specifications and drawings belonging to parties with the following initials have been forwarded to the Patent Office during the week ending Saturday, Sept. 1st

C & W., of Tenn.: R. P., of London, Eng.; E. G., of N. J.; J. S. B., of O.; T. G., of N. Y.; N. W., of Ala.; H. & R. S. S., of Ga.; A. W. W., of Miss.; S. G., Jr., of N. Y.; R. W. B., of Mo.; O. W. M., of Ct.; A. F., of Mass.; C. L. N. of N. Y.; B. & H., of N. Y.; D. W., of N. Y.; J. H., Jr. of N. Y.; J. S. R., of Cal.; S. F. P., of N. J.; H. B. W.; of Ct.; M. & A., of N. Y.; J. C. S. of Mass.; R. S. P., of N. Y.; H. S., of Mich.; N. & S., of L. I.; J. S. A., of Mass.

To Correspondents—Our notices to correspondents are necessarily omitted this week.



Agricultural Implements, Great Trial of 412 of 412 Ants, To Destroy 3, 222, 275 Apple Parer, Browne's, 2 figs. 380 Augers, Hoagland's, 1 fig. 296

В Ballast Trimming for Steamboats Sedgwick's, 2 fig. 332 Balsam, Styptic 161 Barrel Head Machine, Osborn's, 1 fig.

Barrel Head Machine, Heacock's, 1 fi Beans for soup 209
Beans for soup 209
Bedsteads, Wardrobe, Hegeman's 44
Bedsteads, Invalid, Daniels', 1 fig. 356
Bevel Plane, Wheeler's, 2 figs. 309
Bit, Expansible, Gale's, 3 figs. 34
Bit, Fastening, Streeter's, 3 figs. 320
Bit, Fastening, Streeter's, 3 figs. 330
Bit, Fastening, Streeter's, 3 figs. 336
Blacking, Waterproof 248, 347
Blackberry Cordial 330, 300
Blind Slat Machine, Sweet & Noyes'
28

Bind Slat Machine, Sweet & Noyes' 28
Blind Slat Machine, Hastings' 116
Boilers, Steam, Bird's, 2 figs. 12
Boilers, To prevent incrustations in,
Weissenborn's 98
Boot Supporter, Dick's, 2 figs. 188, 228
Boot and Shoe Stretcher, Holden's 276
Boot Crimping Machine, Horton's, 2
figs. 352
Borting Machine, White's 258
Bottles, New, Brown & Bloeklen's, 2
figs. 16

Boring Machine, White's 258
Bottles, New, Brown & Bloeklen's, 2
figs. 16
Brake, Car, Rice's, 68
Brake, Car, Rice's, 68
Brake, Car, Loughin's 100
Brake, Car, Loughin's 100
Brake, Car, Loughin's 100
Brass Formed by Galvanic Agency 160
Brass Formed by Galvanic Agency 160
Brass Formed by Galvanic Agency 160
Brass Fettle Machine, Camp's, 164
Bridges, Tubular 72
Bridge, Wire Suspension, Yandell &
Johnson's, 3 figs. 105
Bridge, R. R., Gamble's, 3 figs. 408
Brick Kini, Speight's, 2 figs. 3
Brick Machine, Young's 160
Brick and Brick Work, Wire 390
Brick, Patent, Till's, 6 figs. 440
Broth for Sick Persons 155
Bucket for Chain Pumps, Morris', 2
figs. 244
Bullets, Extracting 186
Bullet, Rifle, 2 figs. 245
Bullet Mold, Ashton's 276
Butter Worker, Gore's, 1 fig. 44

Calf, Mechanical 388
Camphor, 406
Candles, Palm Oil 72
Candles, Lard 208
Capstan Slapp, Holme's, 2 figs. 385
Cars, Bridge, Holme's, 2 figs. 385
Cars, Railroad, Wright's 100
Car Ventilator, Marvin's 124
Car Ventilator, Marvin's 124
Car Ventilator, Dabbitt's, 3 figs. 273
Car Coupling, Hopkin's, 3 figs. 273
Car Coupling, Skelly's, 2 figs. 348
Carriage maesure, Coburn's, 4 figs. 348
Carriage Wheels, Skelly's, 2 figs. 348
Carriage Wheels, Skelly's, 2 figs. 348
Carriage Wheels, Skelly's, 2 figs. 386
Cart, Self-loading, Z. C. Butt's 218
Carving Machine, Allen's 68
Casters, Furniture, Roux's, 2 figs. 208
Casters, Furniture, Roux's, 2 figs. 208
Casters, Furniture, Roux's, 2 figs. 208
Caments, 56, 157
Chain Hook, Straw's, 1 fig. 21
Chain Link Machine, Wyckoff's, 3 figs. 122
Chain, Cabin, Thomas's 252
Cheese, Making 62
Chickens, Remedy for the gapes in 313
Chisel, Mortising, Williams' 124
Chimney Safe, Clark's 196
Chicroform, Counteracted 139
Clamp, Board, Devine's 52
Clasp for Weavers' Harness, Copeland's, 3 figs. 108
Clay Kneading Machine, Thayer's, 2 figs. 376
Cloth Stretcher, Hilliard's 106
Clothes Drying Machine, Higgin's, 1 Calf, Mechanical 388 cont. Stretcher, Hilliard's 106
Cloth Stretcher, Hilliard's 106
Clothes Drying Machine, Higgin's, 1
fig. 180
Clothes Pin Machine, Blake's 276
Clover Gatherer, Gage's 26
Coal Ash Syliter, Sickle's, 2 figs. 60
Coal Hod, Martin's, 1 fig. 109
Cockroaches, to get rid of, 60
Cochoeles, to get rid of, 60
Cochineal, 238
Color and Dress 144
Compound Interest, 82, 90, 98
Condensers of Steam Engines 114
Corks, securing in bottles, Ashburner's, 3 figs. 260
Corn Planter, Redick's, 3 figs. 120
Corn Planter, Barnhart's, 3 figs. 260,
204
Corn Planter, Bornden & McLean's 244
Corn Planter, Bornden & McLean's 244
Corn Planter, Bornden & McLean's 244 corn Planter, Barnhart's, 3 figs. 260, 204
Corn Planter, Borden & McLean's 244
Cotton Heckler, Crenshaw's 60
Cotton, Sea Island 258
Cotton Gin, Fultz's 273
Cotton Press, Dederick's, 1 fig. 300
Cramp Carriage, Sandford's 83
Cream of Almonds, 186
Croup, Cure for 139, 202
Cultivator, Lie htenthaler's, 1 fig. 4
Cultivator, Lie htenthaler's, 1 fig. 257
Cutters, Cider Mill, Zeigler's, 2 figs. 20
Cutting Shavings for Upholsterers,
Smith's 106
Baguerreotypes Without a Camera 251

aguerreotypes Without a Camera 251

D Damper for Chimneys, Fisher's, 124
Deck and Saloon Cabin for Steamboats, Jackson's, 2 figs. 343
Deodorizing Putrid Matter for Manure
272
Desks for Schools, Woodcock's, 1 fig. Lessis for Schools, Woodcock's, 1 fig. 20, 220
Directory for R. R. Stations, Richardson's, 236
Distinector, Cheap 396
Distances, Measuring by Sound 350
Dock, Sectional Floating, Everson & Ricard's 12
Document Holder, Woodbury's, 1 fig. 60

Doors, Weather Strip for, Croke's, 2 figs. 388 figs. 388
Dredging Machine, Howard's 24
Drill, Rock, Dunham's, 3 figs. 161
Drill, Hand, Harris', 1 fig. 36
Driving Wheels, C hase's, 3 figs. 225
Dunb Waiter, Murtanh's, 244
Dyeing, Art of 122, 130, 133, 146, 154, 162,
170, 178, 185, 194, 202, 210, 218, 226, 234, 242, 259, 258, 236, 274, 282, 290, 304, 312, 320, 323, 336, 344, 352, 360, 368, 376, 384, 392, 400, 408

E

Elbows and Stove Pipes to cut by Rule, 2 figs. 50, 66 Electuary, Castor Oil 194 Elevator, Otis', 1 fig. 85 Emery Paper 115 Eng ines, Hot Air, Napier & Rankin's 1 fig. 19

Emery Faper 105
Englines, Hot Air. Napier & Rankin's
1 fig. 19
Englines, Steam and Ether 24
Englines, Re-acting Spring for 49
Englines, Coscillating, Wood's, 6 figs.
217, 164
Englines, Fire, Arlams, 2 figs. 315, 276
Englines, Rotary, Thomas, 2 figs. 260, 316
Eric R.R. Statistics 411
Escape from Houses on Fire 321
Escape from Houses on Fire 321
Escaper, Manure, Hurst's, 1 fig. 132
Excavator, Manure, Williams' 244

 $\mathbf{F}$ Faucet, Self-closing, Butler's 20 Faucet for Water Pipes, Fowler's 28 Feeder for Steam Boilers, Bee's, 3 figs

Fedure for Steam Bollers, Bee's, Jags. 297
Fellies, Machine for Dressing, Wyatt's 108
Felons, Cure for 115, 131, 203
Fence, Field, Prindle's, 4 figs. 73
Fence, Wire 130
Ferry Bridge, Lawrence's 228
Filter, Water, Saulay's 83
Fires, Ertinguishing, Loughridge's 260 Filter, Water, Saulsy's 83
Fires, Extinguishing, Loughridge's 250
Fire Arms, Neil's 44
Fire Arms, Newton's, 3 figs. 220
Fire Arms, Perry's, 3 figs. 304
Fire Alarm, Van Amringe's 411
Fish Hook, Cook's, 3 figs. 396
Flour Bolting Machinery, Hunt's' 2
figs. 190 484, 44
Flour Bolting Machinery, Taggart'

Flour Bolting Machinery, Stouffer's, 2 Flour Bolting Machinery, Stouffer's, 2 figs. 302
Flour Barrel, Pearsall's, 2 figs. 240
Fog Signals, &c. 3 figs. 312
Foot Rot in Sheep, Remedy for 179
Forging the Byes of Suspension Rods, 5 figs. 232
Fork Bending Machine, Brand's 68
Freeing Steam Bollers of Sediment, Strait's, 2 figs. 252
Freeing Canal Boats from Water, Loughridge's, 1 fig. 148
Fruit Case, Rood's 4
Fruinace, Hot Air, Carton & Briggs', 1 fig. 12
Furnace, Hot Air, Bartlett's, 1 fig. 193, 91
Furnace, Hot Water, Tasker's, 2 figs. Furnace, Hot Water, Tasker's, 2 figs. Furnaces, Regulating the Draft of, Mc Donell 150 Donell 150
Furnaces, Air Heating, Sutton's, 2 figs. 305, 218
Furnace, Charcoal, McNeill's 234
Furnace for Making Iron, Bell & Leatt's 2 figs. 280

Fuse, Tape, Bacon's 283 G

Galvanic Battery, Chester's, 2 figs. 329
Gas, Wood 50
Gas Generator, Porter's, 1 fig. 37
Gas Regulator, Dodge's, 2 figs. 108
Gas Regulator, Parham's 60
Gas Regulator, Woodruff & Palmer's
233

Gas Regulator, Woodruff & Palmer's
283
Gas Apparatus, Benzole, Mace's, 3 figs.
205, 154
Gas Cooking Stoves, Mayer's 260
Gates, Self-opening and closing, Philips', 2 figs. 44
Gates, Circular, Thompson's, 1 fig. 393
Gates Farm, Lum's, 1 fig. 383
Gates of Water Wheels, Todd's 196
Gauge for slitting lumber, Hart's, 3
figs. 394
Geology, Gold 51
Glass, American Plate 285
Glue for Plants 299
Governor for Steam Engines, Elliott's
226
Crain Cleaning, Shearman's, 1 fig. 26

236 Grain, Cleaning, Shearman's, 1 fig. 26 Grain Cleaning, Leach's 226 Grain, Drill, Palmer's, 2 figs. 328 Grain Mill, Leavitt's, 2 figs. 410

Granaries, Ford's, 2 figs. 216 Grease, Feeder, Sutton's 83 Guano, Substitute for 283 Gum, Mezquite 88 Gun for firing chain shot, Wolter's 226 Gyroscope, 138

H

Hair Wash 231
Hair Tonic 290
Hair Oil 347
Ham Baking 257
Hammer, Nail, Noyes's, 3 fig. 34
Hammer, Nail, Noyes's, 3 fig. 34
Hammer, Atmospheric, Hughes's, 3 fig. 65
Hanger for Shafting, Peal's 20
Harrow Teeth, Securing, Hagar's, 1 fig. 149, 20
Harness, Saddle and Trees, Selleck's, 4 fig. 164
Harvester, Lupton's 234
Hat Body Machine, Boynton's, 1 fig. 41, 2 fig. 90
Hat Felting Machine, Fuzzard's 186
Hay Press, Manny's, 2 figs. 392
Hemp and Flax Breaker, Hughes's 160, 160

Hemp and Flax Breaker, Hughes's 150
Hinge Machine, Miller's 204
Hog Pen, Hoffer's 114
Hog Pen, Abbe's, 1 fig. 308
Hominy Mill, Bridendolph's, 2 figs. 268
Horse Shoeing Apparatus, Warlick's, 3 figs. 44
Horse Bit, Titus & Fenwick's 188
Horse Collar Block, Van Benschoten's, 1 fig. 404
Horse Power, Russel's 276
Horse Power, Fultz's, 1 fig. 335
Houses, Painting 90
Hub Boring Machine, Dole's 20
Hub Boring Machine, Casselman's, 3 figs. 89
Hydrodynamics 211
Hydrophobia 305

Ι Ice Cream Freezer, Powell's, 1 fig. lce Uream Freeze, 1 Consulty 292

Lce House, Parker's, 2 figs. 366

Lce Pitcher, Eakins's, 3 figs. 380

Implement for Boring the Earth, Adams' 172

Indigo, Forida 266

Infernal Machine, Russian, 4 figs. 368.

**J** Journal, Globular, Gill'sl24

L

Lamp, Camphene, Bennett's 148
Lancaster Guns, 1 fig. 182, 168
Lantern, Morley's, 1 fig. 28
Lathe, Cahoon & Ross's 68
Lathe, Wentworth's 83
Lathe, Tugnot's 91
Lathe, Stephens's, 2 figs. 234, 194
Lathe, Bottum's 218
Lathe, Bottum's 218
Lathe, Machine for cutting, Hathe &Churchill's, 12
Lemons, To Keep Fresh 25
Life Boat, Hodgson's 21
Life Boat, Hodgson's 21
Life Boat, Smith's, 204
Life Boat, Smith's, 204
Life Boat, Allen's 210
Life Preserving Doors, &c., Pheatt's
260
Lift Lift Jack, Carpenter & Powers'
100
Lightning and its Conductors 411

Lightning and its Conductors 411
Lightning Conductor, Lyon's, 3 figs

Lightning Conductor, Lyon's, 3 figs 38
Liniment, Lethean 161
Lock, Yale's, 4 figs. 337
Locomotive, Dutcher's 253
Loom, Bag, Copeland's 33
Loom, Pates and Clayton's, 2 figs. 91
Lubricator, Regester's, 2 figs. 165
Lubricator, Sutton's, 2 figs. 201, 172
Lubricator, Dixon's 308

Manure, Artificial 280
Maple Sugar, Clarifying 197
Match Making Machine, Adler's, 2

figs. 114
Match Box Machine, Hawes's 163
Meat Biscuit, Borden's 157
Medical Inspirator, Tighlman's, 2 figs. Medical Inspirator, Tighiman's, 2 figs.

283
Melodeon, Carhart's 260
Metal, Uniting Plates of, Carhart's 4
Metal Bending Machine, Cumberland's 114
Microscope, Cheap 64
Milk Preserving 3.3, 64
Milk, Artificial 395
Mill, Flouring, Yulee's 54
Mill, Grinding, Felton's 100
Mill Grinding, Felton's 100
Mill Grinding, Weigles's, 5 figs. 225
Mills, Fanning, Keach & Stillwell's, 1
fig. 384
Mill Spindle, Naracon's, 1 fig. 213
Mineral, Valuable 64
Minie Ball, 163
Miter Box, Spear's, 1 fig. 227
Modding, 11 figs. 192
Mortising Machine, Benton's 83
Moth Preventive, 290
Motive Agent, New 332
Mowing Machine, Palmer's, 1 fig. 328
Mowing Machine, Trial of, 338, 345, 365
Muntz Metal, for Bolts 187

N & 0 Nail Machinery, 100 Odometer, Thompson's, 3 figs. 134,27 Oils, Testing Lubricating 237 Ointment and Oil Elder flower 160 Ores, Treatment of 99

P Paddle Wheels, Champion's, 2 figs. 8
Paddle Wheels, Wallis', 3 fig. 281, 28
Paddle Wheels, Wallis', 3 fig. 281, 28
Paddle Wheels, Dehart's, 1 fig. 372
Painting 131
Paper Store Weeker, Cure for 130
Paper from Wood Byooman's, 1 fig. 43
Paper Feeder, for Frinting Presses,
Baldwin's 156
Papering Machine, Baker's, 1 fig. 181
Paper Stock, Machine for Washing,
Peaslee's, 1 fig. 285
Paper Rulling Machine, Baldwin's, 268
Paste for Envelopes 235
Patent Safe Game, 2 figs. 381
Pavement Cast Iron 242
Peat Fuel 80
Pen, Glover's, 3 figs. 29
Pen, McClelland's, 266
Pendulum Detachment, Brown's, 2 figs. 176
Percussion Powder 224
Perfume of Flowers, to collect 249
Perfume for the Handkerchief 264
Penfung for the Handkerchief 264
Penfung for the Handkerchief 264
Penfunger of Flowers, to collect 249
Perfume for the Handkerchief 264
Perfume for the Handkerchief 264
Perfume for the Handkerchief 264
Pintosgraphy 275
Philosophical Experiment, 1 fig. 272
Pinent Bar, Coles' 1 fig. 73
Pinions, Safe ty, Shand's 28
Pipes. Metal Cutting, Brighton's 106
Pistol, Repeating, Beal's 2 figs. 404
Planing and Matching Machines,
Morse's, 1 fig. 33
Plow, Ditching, Lyon's 1 fig. 166
Plow, Warlick 244
Plow, Planting, Snell's, 1 fig. 280
Plow, Warlick 244
Plow, Planting, Snell's, 1 fig. 324
Plow, Gang, Hildreth's, 1 fig. 324
Plow, Gang, Hildreth's, 2 figs. 243
Plow, Chestore 299
Preparation for Boots and Shoes 166
Press for Printing Colors, Brown's 156
Press, Hay, Manny's 206
Preparation for Boots and Shoes 166
Press for Printing Colors, Brown's 156
Press, Hay, Manny's 206
Preparation for Boots and Shoes 166
Press for Printing Colors, Brown's 156
Press, Hay, Manny's 206
Preparation for Boots and Shoes 166
Press for Printing Colors, Brown's 156
Press, Hay, Manny's 206
Preparation for Boots and Shoes 166
Press for Printing Colors, Brown's 156
Press, Hay, Manny's 206
Preparation for Boots and Shoes 166
Press for Printing Colors, Brown's 156
Press, Hay, Manny's 206
Preparation for Boots and Shoes 166
Press for Printing Colors, Brown's 156
Press, Hay, Manny's

Q Quercitrine 155

R
Railway Chain Plate, Strait's, 2 figs.52
Railroad's, Improvement in 100
Railroad Tracks, Eakin's : 26
Reaping Machines, History of, 59 figs.
24, 32, 40, 48, 56, 64, 72, 80, 88, 56, 104, 112, 120, 128, 136, 144, 152, 150, 168, 176, 176, 184, 192, 200, 208, 216, 224, 234, 240, 248, 256, 264, 272
Report of the Commissioner of Patents 110, 347
Refort of the Commissioner of Patents 10, 347
Rock Blasting Implement, Brown's, 2 figs. 125
Roller and Harrow, Hill's, 1 fig. 20
Rope Machine Robinson's, 4 fig. 17
Ross Bugs, to Destroy 297
Rotary Motion, Amadon's 20
Rule for Calculating the Weight of a C asting 243

S Safes, Chimney, Clark's, 2 figs. 268 Salt, Manufactured of 114 Salt, Manufactured of Salt, Purifying 139 Saleratus in Bread 165 Sanatory Substances, 301
Sash Fastener, Tyrrell's 52
Sash Fastener, Thomas' 124
Sash Fastener, Rode's 283
Sash and Molding Mill, Morse's, 1 fig.

Sash and Molding Mill, Morse's, 1 fig. 249
Sashes, Adjusting, Payne's 283
Sashes, Stuffer, Battle's 124
Saws, Cylindrical, Hays's 52
Saws, Hanging, Chapman's 68
Saws, Hanging, Chapman's 68
Saws, Grinding, Clemson's 63
Saws, Reciprocating Ketcham's 124
Saws, Circular 379
Saw Mills, Andrew's, 2 figs. 66
Saw Mills, Brown's, 1 fig. 292
Sawing Down Standing Trees, Ludwig's, 2 figs. 410
Saw Mill Dogs, Russell's, 1 fig. 132
Sawing Firewood, Efferem's, 1 fig. 9
Sawing Machine, Young's, 3 figs. 212, 28
Sawing Machine, Fulgum's, 1 fig. 76
Sawing Machines, Wicks', 1 fig. 77
Sawing Machines, Wicks', 1 fig. 97

409 Sawing Machines, Wicks', 1 fig. 97 Sawing Machine, Squire's, 4 figs. 129 Sawing Mackine, Fox's 2 figs. 401

Sawing Piles under water, Palen's, 2 figs. 116 Sag. 116 Scaffold Bracketts, Dixon, 5 figs. 124 Scaffold Bracketts, Dixon, 5 figs. 124 Scales, McPherson's, 2 figs. 221, 166 Scrofula, Cure for 166 Seed Planter, Andrews, 2 figs. 252 Seed Planter, Wakefield's, 2 figs. 369 Seed Ticks 55 Seeding Machine, Brown's 172 Separation, Grain, Barker's 4 Separation, Grain, Mackey & Smith's, I fig. 188 Separation Grain, Bedwell's, 2 figs.

. 100 ation Grain, Bedwell's, 2 figs Separation, Grain, Bowon's, 1 fig. 201 Separation, Gold, Addison's 164 Sewing Machine, Van Gelson's 98 Shaving and Felly Cutting Machine, Smith & Cowle's, 2 figs. 228 Shears Blade's, Welding Steel on 10 Sheep Shearing Machine, Lancas-ter's, 1 fig. 344, 266 Shingle Machine, Speed & Bailey's, 28

28
Shingle Machine, Conrod's, 1 fig. 180
Shot Explosive, Tibbal's, 44
Shoal Alarm, forships, Devlin's 124
Shoat Alarm, forships, Devlin's 123
Shutter, Iron, Mettam's, 68
Shuttle Guard for Looms, Harris', 234
Shuttle Improvement, Marble's, 276
Shuttle Improvement, Litchfield's, 276

Shuttle Improvement, Marble's, 276
Shuttle Improvement, Litchfield's, 276
Shuttle Improvement, Litchfield's, 276
Skates, Sanford's 196
Silk Manufacture in England 91
Silver Plate to Clean 16
Silvering Looking Glasses, Webster's, 283
Slate Frame, Young's, 12
Slate Cutting Machinery, Keyes', 1
fig. 172
Slate Quarrying, Brunner's, 5 figs. 204
Slide Rest, Van Horn's, 266
Slide Rost, Van Horn's, 268
Smoothing Irons, Heating, Boynton's, 3 figs. 109
Snails, Use of 195
Snake Bites, Cure for 147
Soldering Machine, Stevenson's 164
Spark Arrester, Richard's 284
Spirit Level, Evan's, 2 figs. 265
Spokes, Tenoning, Sibbett's, 3 figs. 52
Sportsmen, And Receipt for 267
Spring Balances, Beckwith's, 140
Spring Carrirge, Murgatroyd's 268
Spy Glass, Stationary, 1 fig. 101
Staging, Portable, Goolman & Morris', 141
Statistics of Patents in 1853 267
Statistics of Patents in 1853 267
Statistics of Coffins 267

Siaging, Portable, Goolman & Morris', 1 fig. 340
Statistics of Patents in 1853 267
Statistics of Coffins 267
Stave Machine, Hotboon's, 2 figs. 17
Stave Machine, Hotbinson's, 3 figs.41
Steam Navigation, American 51
Steam Gauge, Beaumont, 2 figs. 92
Steam and Steam Boilers274, 282
Steam and Steam Boilers274, 282
Steam and Steam Apparatus, Wethered's, 1 fig. 45
Steam Boilers, Champion's, 2 figs. 353
Steol, Manufacturing of, 3 figs. 403
Steol Goods, to keep from rusting 262
Stereoscopic Medallion, Mascher's, 1
Fig. 189
Stone Dressing Machine, Porter's, 2
figs. 57
Little D Stone Dressing machine, 2 figs. 57
Stone Drilling, Davison's, 2 figs. 145

ngs. 5/
Stone Drilling, Davison's, 2 figs. 145
Stone, Artificial 208
Stone Dressing Machine, Dickson's, 2
figs. 141
Stop Cock, Coffin's, 2 figs. 200
Stove, Smoke Consuming, Hill's, 3
figs. 92
Stoves, Cleaning flues of Costley's 124
Straw Cutter, Gale's, 2 figs. 80
Straw Cutter, Gale's, 2 figs. 80
Straw Cutter, Gale's, 2 figs. 80
Straw Cutter, Bennett, 196
Straw Cutter, Bennett, 196
Straw Cutter, Simonton & Wicks', 2
figs. 388
Stud Fastener, Hopkins' 260
Stump Extractor, Vaughn's 83
Sugar Manufacture of France 281
Supplying Locomotives with Water,
McDonald's, 2 figs. 127

 $\mathbf{T}$ Tanning, New Process, Enos's, 6
Tank, Locomotive, Collin's 12
Tape Worm Trap, Myer's, 2 figs. 384
Tea and Coffee Pot, McGregor's, 1 fig. 229 Tenoning Machine, Wardwell's, 1 fig. 345 Ticket Register, Apperley's, 1 fig. 316, 276
Tiles, Drain, Hill's 103
Toothache, Cure for 368
Treenail Wedges, Jones & King's 202
Truck, Hand, Hutchins', 2 figs. 183, 182
Truss for Rupture, Marsh's 124
Turn Table, Robie's, 3 figs. 1
Turning the Leaves of Books, Bridgham & Stewart's, 3 figs. 76
Turning the Leaves of Books, Gallup's 260
Turning the Leaves of Books, Gallup's 260
Turpentine Distilling Apparatus, 2660
Turpentine Distilling Apparatus,
Blount's 284
Turpee, Kellogg's 123
Type Setting Machine, Bowerman's
113

V Valves, Steam Engine, Bates's 12 Valves Steam Engine, Tremper's 186

Valves Steam Engine, Bloomfield's, 2 figs. 122 Valves Steam Engine, Guild & Garri-Valves Steam Engine, Goodman's, 3 figs. 329, 244
Valves Steam Engine, Goodman's, 3 figs. 329, 244
Valves Steam Engines, Dubois's 108
Valves, Slide, Hick's, 1 fig. 196
Valves Slide, Bartholomew's, 1 fig. 264
Valve Hydraulic Ram, Webb's, 2 figs. 337 Valve Motion, Hubbard & Conant's 91 Varnishes 128, 208, 234

Washing Machine, Worgan's 218
Water Pipe in Philadelphia, 1 fig 61
Waterprofing Process, 170
Water Gate, Todd's, 1 fig. 230
Water Wheels, Howard's, 2 figs. 372
Water Wheels, Howard's, 2 figs. 372
Water Wheels, Today Can

321
Weights French, Reduced to English
50
Wheat, an article for food, 3 figs. 131
Windmills, Halladay's, 2 figs. 25
Windmills, Curtis's, 2 figs. 156
Windmills, Curtis's, 2 figs. 156
Windmills, Curtis's, 2 figs. 361
Window Shades, Grant's, 106
Window Blinds, Fancy, Chase's, 2
figs. 410
Window Blinds, Fancy, Chase's, 2
figs. 410
Window Blinds, Blakesly's, 163
Window Blinds, Blakesly's, 163
Window Blinds, Blakesly's, 163
Window Screen, Webster's, 2 figs. 237
Windlasses, Ships. Emerson's 258
Winding up Lines, &c., Boardman & Sweet's, 152
Wood Bearings for Shafts, 1 fig. 333, 369
Wrench, Hyde's, 226
Wrench, Hyde's, 226
Wrench, Everett's, 2 figs. 296
Wrench, Bristol's, 2 figs. 396

Y Yoke, Ox; Hammond's, 8 figs. 100 Yoke, Ox, Quimby's, 124

### Patent Claims. A

Accordeons, Tuning 322
Adding Numbers, Machine for 30
Adjusting Vessels upon the Keel
Blocks of Docks 86
Alarm, Burglars 70 [2], 142, 182, 346,
40c)
Anchor Tripper 206
Anchor Tripper 206
Anglers, Float and Sinker combined

Annunciators, Hotel 206
Apparatus to indicate the Locality of Sunken Vessels 402
Apparatus for Determining the weight of Cargoes in Vessels 14
Apple Faring Machine 254
Applying Heat to dilate Gases to Elevate Water 14
Argangement of Wheels, Axles, &c.,

Augers 174, 230 Augers 174, 230 Augers, Turning the lips of 230 Augers, Expanding 362 Auger Handle Fastening 214, 238 Axlee Box Rollers 182 Axles, Car 70 Axles, Attaching Hubs to 294

В Bag Machine, Paper 306 [2],
Balances, Spring 158
Balances, For Time-keepers 142
Barrel Machinery 78
Barrel Hads, Cutting 206, 230
Bathing 1 ubs 395
Bath Tubs, Flask for Molding 412
Bats for making Seamless Felt Garments 30 ments 30
Bearings, Compensation 262
Bedsteads 246, 322, 362 [3], 306, [2],
Bedstead Rails, Cutting Screws on 298,
354

Bedstead Kalis, Cutting Screws on 288, 354
Bedstead Fastening 30, 245
Bed Bottoms, Spring 125, 346
Bee Hives 22
Beef Spreader 150
Bells, Alarm 46
Bells, Mode of Hanging 330
Bench Rest 314
Bench Plane 153
Be nzole Vapor Apparatus 222
Bill Holder 238
Bits, Bridle 190
Bleaching Apparatus 262, 299, 314
Blinds, Venetian 254
Blinds, Mortising 254, 362
Blind Adjuster 338
Blinds, Doors, &c. 338, 362 [2], 370, 386
Blinds, Doors, &c. 338, 362 [2], 370, 386
Blinds, Doors, &c. 388, 362 [2], 370, 386
Block for Horse Collars 300, 338, 346
Boots, Gutta Percha 370
Boats, Gutta Percha 370
Boats, Gutta Percha 370
Booter, Double Cylinder 36
Boilers, Sugar 46
Boilers, Steam 102, 110, 182, 254 [2], 298, 380, 336, 364, 394
Boilers, Feeding Water to 370
Boiler Alarm 110
Boilers, Water Gauge for 378
Boilers, Removing Incrustations 412 ead Fastening 30, 245

Bolt Machine 286, 364
Bolts, Dies for making 158
Bombs, Shells, 8cc. 78
Books, Paging 30, 306, 402
Books, Rounding the Backstof 110
Books, Trimming 412
Book Clasp 346
Boot Jacks 314
Boot Crimping Machine 126, 278, 286, 314

314 Boot Forms 254
Boot Forms 254
Boots and Shoes 14, 238
Boot and Shoe Soles, Machine for cutting 124, 322 [2], 330, 370
Boot and Shoe Soles, Gutta Percha 322

Boot and Shoe Soles, Gutta Percha 322
Boot and Shoe Soles, Polishing 294
Boots and Shoes, Pegging 338
Boring Posts, &c. 34
Boring Sosts, &c. 34
Boring and Turning Wood 346
Boring and Planing Metal Machine 142
Boring Machine 118, 206, 278
Bottle Fastening 362, 370
Bottles, Forming Screw Threads in the neck 97386
Boxes, Paper 158
Boxes, Cylindrical 174
Boxes, Wooden 142
Boxes, Sheet metal 94
Brace Bits securing in sockets 294;
Brace for supporting garments 314
Brace for Plano Frames 143
Brackets 70
Braiding Machine 336
Brake for Vehicles 330, 230
Brakes, Car 46, 78, 86, 110, 142, 158, 230, 254
Brace Rolocks for R. R. Cars 158

Brake for Vehicles 330, 230
Brakes, Car 46, 78, 86, 110, 142, 158, 230, 254
Brake Blocks for R. R. Cars 158
Bread, Process for making 214
Brick Kinis, 222
Brick, Manufacture of 230, 330, 322
Brick Machines 6, 33 [3], 54, 70, 338
[2], 314 [2], 412
Brick Molds 94
Brick Press 334, 298, Brick Burning 314
Bridges, Swing 306
Bridges 402
Bridges 402
Bridges 402
Bridges 402
Bridges 401
Broom Corn, Cleaning 214
Brushes, 110, 143, 174
Buckles 78, 354
Buckets for Fumps 166
Buckets for Fumps 166
Buckets for Pumps 166
Buckets for Paddle Wheels 322
Bullet Mold 193, 278
Bumpers for R. R Cars 322
Bunning Fluid 393, 306
Burners Fluid 193
Butt Hinge Machine 206
Butter Cooler 294
Butter Worker 182

Butter Cooler 294 Butter Worker 182

Cabins, Floating 314
Cable Stoppers 174
Caldron and Furnace Combined 182
Calorifers 46
Cans, Self-sealing 142, 362, 402
Cans, Soldering 160
Cans for holding liquids 46
Cannon, Breech Loading 14, 166
Candlesticks 206, 402
Candle Mold Machine 150, 214, 370
Capstans for Ships 362
Car Ceupling 362 [2],
Car Ventilator 334, 174, 230
Car Seats 330, 22, 30, 46, 110, 246, 402
Car, Dumping 38
Car, Self-sealing 142
Cars, Running Gear of 110
Cars, Retaining on the track 182, 330
Cars, Excluding dust from 378
Cars, Apparatus for starting 33
Cars, Excluding dust from 378
Cars, Apparatus for starting 33
Cars, Explaing on the track 394
Carriages 186, 370, 412
Carriage Seats 166
Carriage Wheels 174 [2], 2, 3
Carriage Bodies, Hangi g 118
Carriage Goupling 114
Carriage Grops, Setting Bows to 346
Carriage Grops, Setting Bows to 346
Carriage for Ste am Fire Engine 298
Carpets and Russ 62, 383
Carpets, Securing to floors 118
Carriages for Ste am Fire Engine 298
Card Extension 18
Carts, Self-loading, &c., 222, 230, 278
Cartiridges 70, 230, 306
Carding, Machine 206
Cards, Cleaning 94
Card Fxhilion 254
Chair and Crib combined 182
Chairs, Latin 193
Chairs, Lonits 306, 386
Chairs, Loatin 254
Chair and Crib combined 182
Chair shall Road 46, 142, 62
Chair and Crib combined 182
Chairs, Rail Road 46, 142, 62
Chair and Crib combined 182
Chairs, Rail Road 46, 142, 62
Chair and Crib combined 182
Chairs, Rail Road 46, 142, 62
Chair and Crib combined 182
Chairs, Rail Road 46, 142, 62
Chair and Crib combined 182
Chairs, Cabin 254
Chimney Safes 193
Chimney Safes 193
Chimney Fates 193
Chimck for turning Elliptical Cylinders 142 46
Chuck for turning Eccentrics 330
Chuck for turning Elliptical Cylinder 142 Churns 110, 142, 182, 190, 333, 362, 394 Cider Mills 306 Clay Pulverizer 354 Clay Kneading Machine 314 Clamp, Clothes 94 Clamp for lumber jointing Machine 233

Clamp for lumber jointing Machine 238
Clocks, Callender 22 [2], 371
Clocks, Electric 30
Clock Fronts, 54, 236
Cloth, Drying 38, 36
Clothes, Urnamental Felt 314
Clothes Drying Apparatus 94
Clothes Prying Apparatus 94
Clothes Prin Machine 273
Clover Huller 102, 174, 190
Clover Seed Cleaner 206
Coal Distilling 378
Coal Cars, Hoisting and Dumping 246
Coal Establish 26
Coal Holes 246
Coal Holes, Covers for 246 [2],
Coffice Roasters 395
Code Oven 151
Composition for treating Rubber and
Gutta Percha 394 Coke Oven 150
Composition for treating Rubber and Gruta Percha 394
Cone Valves, Two motion 330
Condensers for Steam Engines 14, 70, 118, 126, 245
Condensers for Fibrous materials 294
Cord, Plating and Twisting 206, 285
Cord was Machinery 347
Corn Plating and Twisting 206, 386
Cord Machinery 347
Corn Plating 147
Corn Plating 147
Corn Phallage 147
Corn Shallage 147
Corn S 394 Corn Shellers 14, 78 (2), 206, 333, 346 Corn and Cob Crusher 132, 306, 402 Cotton Thread, Covering with Wool 110

Cotton Thread, Covering with Wool
110
Cotton Gins 142, 190, 26, 293, 338, 394
Cotton Gin Saws 412
Cotton, Ginning and Cleaning 46, 62;
126
Cotton Picker 70
Cotton Seed Planter 294
Cotton Seed Planter 292
Coupling Machine 22
Coupling Machine 22
Coupling for Organs, &c. 322
Gacker Machine 190
Cramp, Carriage 150
Crank Connection 142
C reasingthe edges of Leather Straps
294
Craing Sheet Metal Pipes 306
Cross Head Attachment 302
Crowbar166

Cultivators 86 (2), 142, 198, 214, 222, 230, 233 (3), 246, 254, 262 (201tivator, Teeth 174 (2014) Curbs for Water Wheels 298 (2014) Curbs for Water Wheels 298 (2014) Curbs for Water Wheels 298 (2014) 202 (2014) Curbs for Rotary Disks 330 (2014) Cutting Rags for making Paper 70 (2014) Rags for making Paper 70 (2014) Cutting Cavities 346 (2014) Cutting Cavities 346

Daguerreotype Cases 38, 206, 386
Daguerreotype Plates, Polishing 22, 230
Daguerreotype Plate Holder 182, 254
Daguerreotype Mats, Beveling, &c. 346
Damper for Ovens 46
Damper for Ovens 46
Derricks 362
Desks for School Rooms 214
Dies for Copper Tube Machine 174
Dies for Bolt Forging 262
Disk Machine 222
Dock Holders for Horses 118
Doors 330
Doors for Baggage Cars 6 Dock Holders for Horses 118
Doors 320
Doors for Baggage Cars 6
Door Fasteners 0, 254
Door Knobs 158, 402
Dough, Machine for Kneading 150
Dove-Tailing Machine 142
Drawbridge, R. R
Drawbridge, R. R
Drawbridge and Switch Telegraph 38
Draft in Locomotives 354
Drains for Sewers 314
Dredging Machine 150, 262
Dressing Conical Surfaces 346
Drills, Rock 46
Drills, Pawl 46
Drills, Pawl 46
Drills for Artesian Wells 254
Drill Machine 336
Dry Docks 118 32
Duster, Bran 62
Duster, Bran 62
Dynamometers, Registering 126

Ear Trumpet 306
Egg Holder 394
Elastic Goods 30
Engines, Air 22, 378
Engines, Air 23, 378
Engines, Fire 14, 102 (2), 166 (2), 206
(2), 273
Engines, Gas 262
Engines, Hydropneumatic 254
Engines, Locomotive 30
Engines, Exhaust Pipes in Locomotive 214
Engines, Oscillating 14, 118, 150, 166, 298
Engines, Rotary 62, 78, 262 (2), 330
Engines, Rotary 62, 78, 262 (2), 330
Engines, Vapor 306
Engraving, Calico Printers Rollers 402
Entry Lights 150
Evaporating Apparatus 222
Excavators 86 (2), 246, 298, 354, 352
Excluding Dirt from R. R. Rails 222

Fabrics Printing Textile 386
Facing Bed for Grinding Granite 286
Fans, Revolving 126
Fans, New 1822
Fan Blower 380, 362, 378
Fatty Bodies, Purifying 38
Faucets 286 (2), 306, 322, 394
Feed Motion for Sawing Lumber 118
Feedding Water to Steam Boilers 314
Feilles, Dressing 118
Feilt Goods, Manufacturing 182
Fences 293
Fermes 193
Fermenting Tuns for Beer 142
Ferry Boats, Guard for 123
File Cutting 370
Filter 322 (4),
Filtering Apparatus for Steam Boilers 158
Filtering Apparatus for Steam Boilers 158

Filtering Apparatus for Steam Boilers

158
Fire Arms 22 (3), 30, 46, 62, 70, 78, 86
102 (2), 142, 105 (6), 171, 200 (5), 722
(3), 230 (2), 246 (4), 254, 256, 295, 322,
346, 362 (3), 378, 402, 412
Fire Extinguisher 110, 232
Fire Proof Floer and Ceiling 246
Fireplaces 70, 214, 378
Fish Hook 339
Fish Hook 339
Fish Hook 330
Fish Granure, &c. 214
Flags, Signal 142
Flags, Signal 142
Flag Dresser 6
Flax and Hemp Breaker 6
Flocks, Prepared 385
Flour Bolt 6, 182, 198
Flour Packing Machine 126
Flore, Drying and Cooling 347
Fluids, Distributing 14
Flyers 118
Forceps, Surgical 94
Forging Machine 303, 394 Flyers 118
Forceps, Surgical 94
Forging Machine 305, 394
Forks and Spoons 230, 246
Forks for Gold Diggers 206
Freeing Steam Boilers from Sedim-

246
Freezers, Ice Cream 6
Friction Rollers 254 Friction Rollers 254 Fruit Dryers 142 Fuel, Artificial 142, 322 (2), 286 Fuol. Artificial 142, 322 (2), 286
Furnaces 91
Furnaces 94
Furnaces Hot Air 30, 33, 62, 118, 166, 174, 205, 294, 293, 322, 330, 378, Furnaces, Soldering 70
Furnaces, Soldering 70
Furnaces, Foreing Fuel to 230
Furnaces, Jinc White 174, 370
Furnaces, Feeding Fuel to 230
Furnaces Feeding Fuel to 230
Furnaces for Heating Buildings 78,314, 394 (2)
Furnaces for Burning Wet Fuel 254
Furnaces for Durning Wet Fuel 254
Furnaces for Locomotives 278
Furnaces, Steam Boiler 335
Fuse Tape 236
Fuse Stock for Bomb Shells 338

Galvanic Battery 294 Garments, Fastening for 38, 46 Gas Generators 30, 262 Gas from Wood 30 Gas Retort 33, 262 tas Retort 55, 202
(fas Meter 38
Cas Heater 166
Gas Purif ing 214
Gas Regulator 222, 254, 286, 306, 314, 354, 331, 394 334, 335, 394
Gas Burners, Valves for 222, 338
Gas Burners, Regulators for 14
Gas Lighter 338
Gas Burning Gridirons 362
Gates, Farn 78, 278, 298
Gates, Self-regulating Water 198
Gates, Opening and Closing 246, 298, 395, 402 Gates, Opening and Closing 246, 298, 399, 492
Gates, Balance Water 370
Gates Cicular 3:22
Gauge, Steam 33, 402
Gauge, Steam 38, 402
Gauge, Stair Rails 254
Generators, Steam 182, 254
Glass Toilet, Joint for 54
Glass Manufacture of Plate 354, 387
Glue, Clarifying 174
Gold Collector 118
Gold Wacher 185
Governors, Combination of 238
Governors, Combination of 238
Governors for Marine Engines 357, 394
Grangins 62 Granaries 52 Granin Mill 200 Grain Mill 200 Grain Delaner 222, 246, 322 Grain Prying 298 Grain, Measuring and Weighing 336 Grain Drills 315 Grate Bars 70, 224, 306 Griddle 198 Grist Mill 14

Handles, Turning Fancy 150
Hand Rails for Stairs 166
Hanging Plane Stocks, &c. 346
Hammers, Forge 270
Hammers, Forge 270
Hammers, Forge 270
Hammers, Trip 346
Harness, Saddle Trees 214
Harness, Saddle Trees 214
Harness, Saddle Trees 214
Harness, Saddle Trees 218
Harness, Clasp for Looms 30
Harness for Looms 30
Harness for Looms 38
Harrows 118, 198, 241, 254, 372
Harvesters 22 (2) 30, 54, 86, 110, 126
(2), 142 (2), 143 [77, 150, 158, 174 (3), 132 (2), 190, 214 (4), 230, 235, 246, 254, 262 (3), 270 (3), 256 (2), 294, 293, 306, 314, 322, 346 (2), 354, 362, 370, 394, 402
412
Harvester Rakes, Motion, of 330
Harvester, Attaching Rakers Seat to 338
Harvesters, Guard Fingers of 338
Harvesters, Guard Fingers of 338
Harvesters, Guard Fingers of 338
Harvester Rakes 70, 94, 412
Harvesters, Changing from Reapers to Mowers 412
Hats, Ventilating 378
Hats, Manufacture of 142, 314 (2)
Hat Bodies, Making 33, 46, 78
Hats and Bonnets, Pressing 182
Haty Making Machine 106, 292
Hat Bodies, Fitims 370
Hat Bodies, Fitims 370
Hat Bodies, Making 38, 46, 78
Hat Bodies, Machine 106, 292
Heat Guard Supporters for R. R. Cars 190
Heater, Air 193
Heating Wrought Iron Wheels for Forging 322
Heating Feed Water to Steam Boilers 346, 362
Heels for India Rubber Soles 363
Hemp Rotting Process 94
Hemp Cutters 402
Hides. Unharing 142

Hemp Rotting Process Hemp Cutters 402 Hides, Unhairing 142 Hinges 412 Hinges of Rolling Iron Shutters 270 Hinges, Spring 294, 371 Hods, Coal 78

Hods, Goal 10 Hoes 118 Hogs, Machine for Slaughtering 190 Holding Yessels in Docks 125 (2) Hominy Machine 294 Hones, Metallic 262 Hooks and Eyes, Attaching to cards

Hooks and Eyes, Attaching to car 386
Hoops, Manufacturing 198
Hoops, Qutting Locks of &c., 330
Hoop Jacks for Sailing Vessels 222
Hop Extracting Apparatus 150
Hop Frames 190
Horn, Splitting 41
Horse Poen Machine 126
Horse Collars, Stuffing 214
Horse Power 252, 278, 299, 346, 355
Hose Coupling 246, 293, 330
Hot Water Apparatus 395
Hubs, Turning 46
Hubs, Boring 254, 370
Hub Band for Carriages 118
Hub and Axle Fastening 396
Hullers, Buckwheat 298
Huller, Cotton Seed 370

I

Lee House 330
Lee Pitcher 338
Inhaling Apparatus 94
India Rubber Cloth 142, 174
India Rubber, De-vulcanizing 306
Intstand 285, 412
India Property 320
Instrument for Cutting out Stone 166
Iron Beams, Forming Flanges on 142
Iron Building 54, 142, 386
Iron Enamelling 54
Iron Wrought from the Ore 62
Iron Smelting 370
Iron Compressing 378
Iron Railing 402
Irregular Forms, Cutting 412

Joints for Stove Pipes 330
Joints of Pipes for Artesian Wells 330
Journal Boxes for Carriagas 142
Journal Boxes, Packing for :38
Journal Boxes, Alloys for :78, 394, 402
(.),
Journal Boxes, Glass 402

70 Knobs for Curtains, &c. 230 Knitting Machine 30, 38, 102, 110, 298 (2), 346, 362

Lables for Bottles, &c. 337
Ladder, Fire Escape 246
Lamps 6, 22, 30, 46, 94, 222, 230, 286, 346, 36;
Lamp Caps 86, 190
Lamp Shades 153
Lamp Slade Protector 246
Lauterns 62 (2), 174 (2), 102, 150, 16.4
362 (2), 402
Lancet 746
Lathes 46, 102, 254 (2), 124 (2), 124
Lathes 46, 102, 254 (2), 262 (2), 194
Lathes for Doors 174, 346
Leather Banding 78
Leather Splitting Machine 126, 190, 337
Leather, Splitting Machine 176, 190, 337
Leather, Composition for Pressine 14:
Leather Extractive Tann n froml 42, 1
Leather Extractive Tann n froml 42, 1
Leather, Elacahing 162
Leather, Bleaching 163
Leather, Bleaching 163
Leather, Strapper, Shecoring 106 Leather, Bleaching for Leather, Poishing '78 Leather Poishing '78 Legs, Artificial 378, 386 Legs for Pianos, &c. 336 Life Boats 14 '.190, '14, 230 Life Pre-serving Seats, &c. 126, 142, 150, 138, 306, '202 Lightning Rods, Attachment for 346 Lifting Jacks '78 166, 132 Lights, Vaults 47 Lime Kilns 158, 419 Loading Rifled Cannon 246 Locks 78 (.), 118, 158, 198, 222, '246, 322, 198, 306 Locks for Fire Arms 142 Locks, Alarm for 78

Locks for Fire Arms 142 Locks, Alarm for 78 Logs, Controlling in Saw Mills 86 (2) Looms 33, 46, 54 (.), 62, 86, 10°, 113, 142, 180 (2°, 156 (2°, 106, 230, 238 (2), 246, 270, 306 (2°, 314 (2), 344 (2), 354, 35., 571, 386 Loom Beams 73 Loom Beams73
Looms Operating by Electricity 118
Looms, Temple for 16%, 94, 337
Looms, Shuttle Motion of 393
Lubricators 153, 338, 378, 294
Lubricating Compounds 162, 298, 396, 354
Lubricating Cylinder of Steam Engines 94, 110
Lumber Dressing 371
Lumber Sawing 335

Mandrel for Holding Carriage Hubs 206
Mandrel for Cutting Tapering Sticks
28
Marquetry 166
Mat Hoops 70
Match Frames, Filling 70
Match Frames, Filling 70
Match Machine 166
Measures for Tailors 70 (2),
Meat Chopping Machine 190
Metal Chopping Machine 190
Metal Bars, Straightening 126
Metal Bars, Straightening 126
Metal Bars, Reducing 294
Metal Bars, Reducing 294
Metal Bars, Reducing 294
Metal Supplying Furnaces 166
Metal Tubes, Rollers for making 262
Metal Supplying Furnaces 166
Metal Tubes, Rollers for making 262
Metals, Scraping 118
Metals, Burnishing 278
Meter, Water 54, 70, 158, 370
Meter, Fluid 29
Meter, Fluid 29
Mills 62, 10, 126, 143, 150, 182, 347, 394
Mills, Grinding Surface in 54
Mill Bushes 62, 322
Mill Stones, Dressing 6, 14, 22, 94, 198,
330
Mill Stones, Dressing 6, 14, 22, 94, 198,
Mill Stones, Hanging 386
Will Stones, Hanging 386
Will Stones, Hanging 386
Will Stones, Hanging 386

mill Stones, Dressing 6, 14, 22, 94, 198, 330
Mill Stones, Hanging 386
Mill Stones, Hanging 386
Mill Stop 346
Miter Box 102, 278
Miter Machine 214, 306
Miter and Bevol Square 338, 294
Mitering Printers Rules 346
Minerals, Machine for Crushing, &c. 18
Molds for Pressing Bonnet Frames 102
(2)
Mortising and Tenoning achine 230, 346
Mortising Machine, Feeding 166
Mosquito Curtain 38
Motion, Converting Reciprocating into Rotary 102
Moving Stere oscopic Pictures 330
Mowing Machine 206, 230, 306, 314, 346, 412
Multe, Self-acting 38
Multigrad Iron Fence 86
Musical Instruments 6, 86, 378
Music, Composing 314

Nail Machine 126 Needles, Sewing 38 Nozzle for Hose Pipes 286 Nut Machine 150, 331 [2], 362

Obstetrical Extractor 402
Odometer 70 [2]
Oils, Factitious 2246
Oil Cloth, Printing 314
Oil Dippers 386
Omnibus Register 86
Ordnance 222, 362
Ore, Machine for Crushing 110, 150
Ore, Working Franklinite 174
Ore, Cleaning 333
Ovens for Baking 110, 378
Oven for Cooking Kange 126
Overshoes, India Rubber 86

Packing for Stuffing Boxes 333
Paddie Wheels 33, 166, 206, 246, 246, 346
Paddie Wheels 33, 166, 206, 246, 346
Paddie Wheels 4, Feathering 102
Padlock, 143
Pads for Trusses 306
Paging Machine 36, 370, 378
Paint Mill 193, 254
Palate for Artificial Teeth 14
Paper, Polishing 62
Paper Making Machine 110 [2]
Paper Stock, Washing 166
Paper from Bark 193
Paper Feeder for Printing Presses 6, 142, 198, 246, 254, 370, 346, 270
Paper Box Machine 222
Paper Ruling Machine 252
Paper Box Machine 222
Paper Buling Machine 262
Paper Box Machine 262
Paper Box Machine 262
Paper Box Machine 306
Papering Walls, Machine 674
Parel and Bow 30
Pavements, Cast fron 142 [2], 262
Pegging Machine 306
Pendulum for Time Pieces 150
Penmanship, Teaching 190
Pen Fountain 166, 252
Pen Holder 62, 251, 242
Pencil Sharpener 262
Pianoforte Stools 38
Pin Sticking Machine 306
Pile Driving, Atmospheric 142
Pill Making Machine 306
Pinsewing 38
Pin Sticking Machine 306
Pinses Shoemakers 54
Pitchers, Molasses 356
Plane Stock Hench 273
Planing Machine, Cutter Heads for 33
Planing Machine, Lutter Heads for 37
Planing Machine, Presser Bar for 94
Planing Machine, Cutter Heads for 37
Planing Machine, Feeding Planks to 373
Planing Machine, Hanging the Knife in 142
Planing Machine, Feeding Planks to 373
Planing Machine, Hanging the Knife in 142
Planing Machine, Hanging the Knife in 142
Planing Machine, Janing Machine 150
Planing Machine 30, 242
Plows Steel Mold Board for 354
Plugs for Lubricating Axles 155
Polishing Machine 33, 222
Proy 23915 115 [2]
Prox. Steel 28, 158, 174 [2], 190 [3], 246
[2], 278, 28, 36, 30, 366, 212
Presses, Printing 38, 143 [2], 230 [2], 232, 370, 394
Presses, Hay and Cotton 102, 246, 394
Presses, Hay and Cotton 102, 246, 394
Presses, Hay and Cotton 102, 246, 394

Presses, Choese 371
Presses, Choese 371
Presses, Course 322, 345, 363
Preparing Liquids for Aiding Digestion 286
Printing Blocks 86
Printing Blocks 86
Printing From Engraved Plates 150
Propellers Railway 339
Projectiles, Molds for 155
Propellers, Railway 339
Projectiles, Press for making 230
Projectiles, Press for Barbar 6
Pulleys, Bearings for 62
Punnys 14, 22, 48, 110, 125, 150, 174 [2], 136 [2], 214, 230 [2], 235 [2], 246 [3], 378, 02
Punnys, Piston for 14, 216, 370

Quartz Crusher 110, 299

 $\mathbf{R}$ K Rails, Rolling R. R. 296 Rakes 142, 190, 262 Rakes and Elevators 230,246 Railway Chairs 370 Rams, Hydraulic 22, 110 Rattan Machine 118, 142, 378 Refrigerators 150, 370 Refining Jewellers Scraps 238 Regulating Furnaces of Hot Water Apparatus 110, 118 Regulators for Steam Engines 118, 314 Ritling Machinery for Worming 6 Riffing Machine 166
Rigging Machinery for Worming 6
River Machine 346
River Machine 346
River Machine 346
Roads, Repairing 182
Rods and Tubes, Metal 102
Roller Catch in Self-Acting Mule 62
Roller Catch in Self-Acting Mule 62
Rollers, for Pattern Chains for Looms
86
Rollers for Corrugating Sheet Metal
166
Rolls and Drier for Paper Making
206 206
Rope and Cordage Machine 46, 70, 102, 354, 370
Roving Regulating the size of 142
Rubber Compounds, Re-working 150

Saddle Trees 252, 298, 364
Saies 62, 233, 294
Sail, Manufacture of 46
Sailnes. Process of Treating 118
Sand Paper Cutting Machine 346
Sand Washer 346
Sash Fastener 126, 222, 252, 294, 412
Sash Sathstener 126, 222, 252, 294, 412
Sash Supporter 278, 236
Sash Clamping Machine 278
Sashes, Window 256, 322, 338, 394
Sausage Stuffers 22
Saws, Cotton Gin 412
Saw Frames 33
Saw Gummer 46
Saw Plates 214
Saw Pates 214
Saw Pates 214
Saw Pates 214
Saw Spindles 254
Saw Shone 38, 236
Saws, Flattening and Tempering 70
Saws, Bett 162
Saw, Stone 38, 236
Saws, Hand 337
Saws, Gircular 78, 142, 150
Saws, Straining 394
Sa

Sewing Bird 305 Shafts, Arranging at an angle 278 Shafts, Wrought Iron 371 Shears, Tailors 14

sewing bird 306
Shafts, Arranging at an angle 278
Shafts, Wroughs from 371
Shears, Tailors 14
Sheep She aring Machine 270
Sheep Metal Folding Machine 322
Ships, Construction of 46
Ships, Ventilator for 314
Ships Itiding list 246
Ships, Ventilator for 314
Ships Iron 382
Shingle Machine 22, 46 [21, 70, 86, 94, 126, 142, 151, 239, 246, 346, 402
Shovel Handle Machine 78, 330
Shoef for Grain Mills 306
Shuttle for Looms 278 [21, 371
Shutters, Metallic Slat 14
Shutters, Wetallic Slat 14
Shutters, Wetallic Slat 14
Shutters, Chelling Iron 155, 294, 412
Siff, ing and Bolting Machine 62
Signals R.R., 354, 383
Silleria, Dissolving 285
Slater Frame 73
Slate Machinery 142
Slate Pencils 270
Sleigh 222, 294
Slivers, Cutting Wood into 198
Smut Machines 45, 54, 62, 85, 182, 286
Soap Making 142
Soape Cutting Wood into 198
Smut Machines 45, 54, 62, 85, 182, 286
Soap Making 142
Soape Cutting Wood into 198
Smut Machines 46, 54, 62, 85, 182, 298, 354
Spack Handles for 17018 333
Soda Water Apparatus 214 (21, 322
Spark Arresters 70, 153, 286, 294, 298, 354
Spale Plows 206
Spikes 228
Spinning Machine 294
Spinner to Catch Fish 322
Spiral Wheel for Replacing Cars on the 17ack 254
Spoits Piece for Railways 254
Spoke Machine 14, 286, 387
Spring, Metallic 198, 294
Springs, India Rubber 252
Springs, Carriage 270, 294

Spring, Meganic 198, 294
Spring Wagon 214
Springs, India Rubber 262
Springs, Carriage 270, 294
Springs for Hinges 330
Springs, Pheumatic 344
Springs, Rollers for Curtains 278, 294
[22] Spurs 174

Spurs 174
Square, Scale, Level and Bevel 62
Staff Screws for Ship Carponters 174
Staging, Portable22
Stages, Portable
Stalk Gutter 412
Stalk Gatherer 394
Stalk In America 370
Stamp, Hand 296, 370, 492, 412
Starch Apparatus 236, 371
Statue, Bolts for 73
Staves, Bolts for 73
Stave Machine 189, 298, 322 [3], 354
Stays for Dresses 194
Steam, Regulating Discharge of 278
Steam, Regulating Discharge of 278 Stave Magnine 19, 200 Stays for Dresses 194 Steam Machinery 156 Steam, Regulating Discharge of 278 Steering Apparatus 110, 158, 214 Stereoscopic Case 205 Stereoscopic Medallion 155 Stereoscopic Medallion 254 Storeo Polithing Mechine 28, 78, 371 Stone Pressing Machine 28 Stone Polithing 78, 270 Stone Carving Machine 33 Stone Pasteboard 222 Stone, Machine for Raising 254 Stone, Artificial 330 Stopers of Bottles 78, 150, 222 Stock Cock 150, 402 Stop Water for Ships 354

Stoves and Rrnges 14, 33, 54 [3], 62, 78 [2], 102 [3], 110, 118, 143 [4], 166 [3], 190, 198, 206, 214, 230, 270, 236 [2], 306 [3], 346 [2], 370, 395 Stoves, Gas Cooking 206, 262 Stove Pipe Tube 246 Stove Pipe Tube 246 Stove Pipe 338, 395 Stove Pipe Tube 246
Stove Pipes 333, 359
Straw Cutters 14, 30, 158, 174, 198, 254
[5] 306, 338, 354, 338, 412
Streete Sweeping Machine 182
Stretcher for Boots and Shoes 278
Stud and Button Fastening 262
Stump Extractor 214, 222, 330
Sugar Making Apparatus 46
Sugar Moids 126
Sugar Moids 126
Sugar Melting 262
Sugar President 306
Sugar Melting 262
Sugar Foreing 364
Sugar President 306
Sugar Melting 262
Sugar President 306
Sugar Melting 262
Sug

Tables 6, 230
Table Leaves, Supporting 238
Table Leaves, Supporting 230
Table and Desk combined 270
Tacks, Leathering 298
Tanks for Supplying Locomotives 102
Tannin, Composition for 126, 394
Tannin Processes 112, 388
Teapots, Casting Spouts of 118
Teeth 142
Teapots, Casting Spouts of 118 Tannin Processes 112, 386 f
Teapots, Casting Spouts of 113
Teeth 142
Teeth 142
Telegraphic Keys 22, 298
Telegraphic Apparatus 386
Tenoning Machine 198, 206, 322
Tenoning Tool 294
Thrashers and Cleaners of Grain 190
Thread Dressing 294
Thrashers and Cleaners of Grain 190
Thread Dressing 294
Thrashers and Cleaners of Grain 190
Thread Twisting 362
Throstles for Spinning Cotton 118
Ticket Register 278
Tidal Alarm Apparatus 338
Tile Machine 362
Time Keepers 402
Tires, Securing to Wheels 386
Tobacco, Substitute for 198
Tobacco, Pressing in Plugs 322
Tool for Grooving Moldings 298
Toobacto, Pressing in Plugs 322
Tool for Grooving Moldings 298
Toonguing and Grooving Machine 142
Tops for Cutriages 202
Topsails, Reefing 6, 110, 306
Towel or Clothes Horse 102
Trap, Mole 14
Trap for Animals 78, 142, 412
Trap, Tape Worm 86 [2]
Trap, Rat 293
Trees, Sawing 286, 362
Treenail Machine 298, 362

Trap. Rat 293
Trees, Sawing 286, 362
Treenail Machine 298, 362
Truck. Hand 183
Truck. Locomotive 182
Trusses 14, 166, 384
Trussing Yards to Vessels' Masts 113
Tubes, Roving 54
Tubes, Metal 180, 362
Turning the Leaves of Books 14, 262
Turning Boring and Slotting Machine
222
Turning Diagrams

222 Turpentine, Distilling 286 Type Casting 86

Umbrellas 298 Uterine Supporters 306

Valves, Steam Engine 78, 190, 222, 230, 233, 246, 234, 375 [2]
Valve Side 86, 94, 102, 142, 150 [2]
Valve Pump 193
Valve Gear 94, 202, 370
Valve for Hydraulic Rams 230
Valve for Hydraulic Rams 230
Valve for Wind Instruments 246
Vapor Apparatus 314
Vats in Tanneries 182
Vault Lights 22, 233, 378
Vegetable Custer 165
Vehicles 306, 334
Ventilating 3hip's Timbers 14
Ventilating and Cooling Apparatus 294
Ventilators, Operating 222
Ventilators, Car 236 [2]
Vermin, Destroying 118
Vessels For Holding Liquids 54
Vessels, Fonstructing 142, 183
Vessels, Exhausting and Sealing 370
Vessels, Exhausting and Sealing 370
Vessels, Exhausting and Sealing 370
Vessels, Raising Sunken 206
Vessels, Pumping Water out of 206
Vessels, Adjustable 382, 412
Votes, Machine for Taking 294, 254

Wagons 371, 412
Wagon Wheels 314
Warming and Ventilating Buildings 395
Warming Houses by Steam 33
Walls, Framing for Concrete 254
Warps, Sizing and Dressing 376
Warming Houses by Steam 38
Walls, Framing for Concrete 254
Warps, Sizing and Dressing 376
Warming Houses by Steam 37
Warning Machines 30 [2], 102, 222, 246, 222, 346, 324, 334, 335, 337
Washing Machines 30 [2], 102, 222, 246, 226, 344, 334, 337
Washing Machines 30 [2], 102, 222, 246, 226, 346, 305, 302 [2], 402
Washbards for Walls 314
Water Meels 73, 123, 132, 198, 230, 238, 346, 305, 302 [2], 402
Water Power 273
Water Meels 73, 123, 132, 198, 230, 238, 346, 305, 302 [2], 402
Water Fower 273
Water Cooler 236, 29
Wells, Implement for Boring 174, 254
Wells, Drawing Water from 394
Weather Strip for Doors 190, 338
Warf Joan 190
Wheat, Cleansing and Purifying 278
Wheels for Locomotives 6
Whiffletrees 90, 70, 238, 306
Whigh, Polishing Hide 54
Whiches, Ships 386
Windlasses, Ships 386
Windlasses, Ships 102, 118, 159, 262, 322, 346, 334, 212, 362 [27, 394, 412
Window Shades 402
Window Shinds, Iron 142, 163
Window Blinds, Iron 142, 163
Window Blinds, Iron 142, 163
Window Washer 174
Window Washer 174
Window Washer 174
Window for Lines 254, 51, 19, 264 Window Blinds, Iron 142, 163
Window Washer 174
Window for Carriages 193
Winding up Lines 294
Window for Carriages 193
Winding up Lines 294
Wine Song 94
Wire Rope 94
Wood, Splitting 294, 412
Wood for Paper Pulp 306
Wooden Warca 30
Wool, Cleaning 14
Wool Old 141:
Wool, Spinning 222, 238
Wool, Brunding 275
Wool, Treating 354
Wool, Brunding 275
Wool, Treating 354
Wool, Encountry 238
Wrother Song 238
Wrenches, 150, 198, 222, 238, 298, 338, 354, 365, 302, 306, 402
Wristbands for Shirts 298
Wrought Iron Beams and Girders 314

Y & Z

Yokes, Neck 30
Yokes, Ox 112, 293
Yokes of Shirts 174
Yokes, Horse 402
Zinc White, Separating 193
Zinc White, Manufacturing of 233, 394
[2]